# Dracut Housing Authority Annual Plan for Fiscal Year 2021 For State-Aided Public Housing

The Annual Plan is a document compiled by housing authority staff in advance of each new fiscal year. The plan serves as both a tool for the Local Housing Authority (LHA) to reflect upon the prior fiscal year, and as an opportunity to develop a clear and transparent plan that builds on successes, identifies needs, and corrects any issues that have arisen in prior years. Additionally, the Annual Plan is an important tool for tenants, who may use the document to better understand the operations and needs of their housing authority, advocate for changes to policies and procedures, access data about the housing authority, and participate in their housing authority's governance.

In addition to the physical document, the Annual Plan is also a process of public engagement. Throughout the Annual Plan process, the LHA executive director or their designee will be expected to review the Plan with any Local Tenant Organizations (LTO's) and Resident Advisory Board (RAB) before the LHA presents the plan to the Board; make a draft available for review to all residents and the general public; post on the website and make a copy available to each LTO at least 30 business days before the public hearing; hold a hearing on the document; and collect, integrate, and report back on substantive comments. Additionally, the Local Housing Authority Board of Commissioners will read, offer recommendations, and approve the Annual Plan in advance of its submission to DHCD.

The law that mandates the Annual Plan is An Act Relative to Local Housing Authorities, Massachusetts General Laws, Chapter 121B Section 28A. The regulation that expands upon Section 28A is 760 CMR 4.16. The regulations that address Local Tenant Organization (LTO) and resident participation in the Annual Plan are 760 CMR 6.09 (3)(h) and 760 CMR 6.09(4)(a)(4).

### **Overview and Certification**

The Dracut Housing Authority's Annual Plan for their 2021 fiscal year includes the following components:

- 1. Overview and Certification
- 2. Capital Improvement Plan (CIP)
- 3. Maintenance and Repair Plan
- 4. Operating Budget
- 5. Narrative responses to Performance Management Review (PMR) findings
- 6. Policies
- 7. Waivers
- 8. Glossary
- 9. Other Elements
  - a. The Dracut Housing Authority does not have any Tenant Organizations. There were no residents or members of the general public who called in to the Annual Plan Hearing. The Annual Plan Hearing took place on 7/29/2020 at 10:00 a.m.
  - b. Tenant Satisfaction Survey
  - c. Performance Management Review
  - d. Management and Occupancy Review for Hanson Glen

### **State-Aided Public Housing Developments**

The following table identifies the state-aided public housing units with developments of more than 8 units listed separately. Units in developments of 8 or fewer units are aggregated as noted. Units that the LHA provides to assist clients of the Department of Mental Health (DMH), the Department of Developmental Services (DDS), or other agencies are also aggregated separately.

| Dev No | Туре    | Development Name                     | Num<br>Bldgs | Year<br>Built | Dwelling<br>Units |
|--------|---------|--------------------------------------|--------------|---------------|-------------------|
| 667-2A | Elderly | Mammoth Rd 667-2A                    | 1            | 1991          | 18                |
| 667-2C | Elderly | Parker Avenue 667-2C                 | 1            | 1991          | 20                |
| 705-03 | Family  | Perron Lane Family Housing 705-03    | 12           | 1990          | 19                |
| 667-2B | Elderly | Pleasant St (condos) 667-2B          | 8            | 1987          | 15                |
|        | Family  | Family units in smaller developments | 11           |               | 17                |
|        | Other   | Special Occupancy units              | 2            |               | 8                 |
| Total  |         |                                      | 35           |               | 97                |

The following development(s) operate under a combination of state and federal requirements, including HUD's Section 8 New Construction and Substantial Rehabilitation Program (see the Glossary for a program description).

| Dev No | Type    | Development Name   | Num<br>Bldgs | Year<br>Built | Dwelling<br>Units |
|--------|---------|--------------------|--------------|---------------|-------------------|
| 667-01 | Elderly | HANSON GLEN 667-01 | 12           | 1980          | 80                |

# **Federally Assisted Developments**

Dracut Housing Authority also manages Federally-assisted public housing developments and/or federal rental subsidy vouchers serving 112 households.

# **LHA Central Office**

Dracut Housing Authority 971 Mammoth Road, Dracut, MA, 01826 Mary Karabatsos, Executive Director

Phone: 978-957-3515 Email: drahouse@aol.com

# **LHA Board of Commissioners**

|                    | <u>Role</u> | <u>Category</u> | <u>From</u> | <u>To</u>  |
|--------------------|-------------|-----------------|-------------|------------|
| Debra DeWitt Ahern | Vice-Chair  |                 | 05/01/2017  | 05/01/2022 |
| Charles Kanavos    | Member      |                 | 05/01/2019  | 05/01/2024 |
| George Nangle      | Treasurer   |                 | 05/01/2018  | 05/01/2023 |
| Matthew Sheehan    |             | State Appointee | 01/01/2015  | 01/01/2020 |
| Russell Taylor     | Chair       |                 | 05/01/2015  | 05/01/2020 |

# **Plan History**

The following required actions have taken place on the dates indicated.

| REQ | UIREMENT  | DATE       |  |
|-----|---|------------|--|
|     |   | COMPLETED  |  |
| A.  | Advertise the public hearing on the LHA website.              | 06/08/2020 |  |
| В.  | Advertise the public hearing in public postings.              | 06/10/2020 |  |
| C.  | Notify all LTO's of the hearing and provide access to the     | NI/A       |  |
|     | Proposed Annual Plan.   |            |  |
| D.  | Post draft AP for tenant and public viewing.                  | 06/10/2020 |  |
| E.  | Hold quarterly meeting with LTO to review the draft AP. (Must | NI/A       |  |
|     | occur before the LHA Board reviews the Annual Plan.)          | N/A        |  |
| F.  | Annual Plan Hearing. Hosted by the LHA Board, with a quorum   | 07/20/2020 |  |
|     | of members present.   | 07/29/2020 |  |
| G.  | Executive Director presents the Annual Plan to the Board.     | 08/17/2020 |  |
| H.  | Board votes to approve the AP.                                | 08/17/2020 |  |

### **Certification**

#### CERTIFICATION FOR SUBMISSION OF THE ANNUAL PLAN

I, Mary Karabatsos, Executive DirectorDR of the Dracut Housing Authority, certify on behalf of the Housing Authority that: a) the above actions all took place on the dates listed above; b) all facts and information contained in this Annual Plan are true, correct and complete to the best of my knowledge and belief and c) that the Annual Plan was prepared in accordance with and meets the requirements of the regulations at 760 CMR 4.16 and 6.09.

Date of certification: 08/26/2020

The Department of Housing and Community Development (DHCD) completed its review of this Annual Plan (AP) on September 10, 2020. Review comments have been inserted into the plan.

# Annual Plan Capital Improvement Plan (CIP)

### **Capital Improvement Plan**

#### **DHCD Description of CIPs:**

The Capital Improvement Plan (CIP) is a five year plan which identifies capital projects, provides a planning scope, schedule and budget for each capital project and identifies options for financing and implementing the plan. The CIP identifies anticipated spending for each Department of Housing and Community Development (DHCD) fiscal year (July 1 to June 30) based on the project schedules.

Local Housing Authorities (LHAs) receive yearly awards from DHCD (Formula Funding Awards) which they target to their most urgent capital needs in their CIP. They may also receive special awards from DHCD for specific projects which meet specific criteria. Special awards may be given for certain emergency, regulation compliance, energy and water conservation, and other projects. The first three years of the CIP are based on actual awards made to the LHA, while years four and five are based on estimated planning amounts, not actual awards.

LHAs may sometimes secure other sources of funding and assistance that you will note in their CIP, such as: Community Preservation Act (CPA) funding, Community Development Block Grant (CDBG) funding, Local Affordable Housing Trust Funds (AHTF), HOME grants, income from leasing a cell tower on their property, savings from net meter credit contracts with solar developers, utility rebates and contracted work from utility providers, and Sheriff's Department work crews. However, not all of these funding sources are available every year, or in all communities.

The CIP includes the following parts:

- A table of available funding sources and amounts
- A list of planned capital projects showing spending per fiscal year
- A table showing special awards and other funding for targeted projects, if any, which supplements Formula Funding awarded to the LHA
- A 'narrative' with a variety of additional information.

### **Capital Improvement Plan (CIP)**

# Aggregate Funding Available for Projects in the First Three Years of the CIP:

| Category of Funds                                 | Allocation | Planned  | Description  |
|---|------------|----------|--|
| Balance of Formula<br>Funding (FF)                | \$0.00     | Spending | Total of all FF awards minus prior FF spending   |
| LHA Emergency Reserve                             | \$0.00     |          | Amount to reserve for emergencies  |
| Net FF Funds (First 3<br>Years of the CIP)        | \$0.00     |          | Funds to plan & amount actually planned in the first 3 years of the CIP                            |
| ADA Set-aside                                     | \$0.00     | \$0.00   | Accessibility projects   |
| DMH Set-aside                                     | \$0.00     | \$0.00   | Dept. of Mental Health facility  |
| DDS Set-aside                                     | \$0.00     | \$0.00   | Dept. of Developmental Services facility   |
| Unrestricted Formula<br>Funding (FF)              | \$0.00     | \$0.00   | Funds awarded by DHCD to be used on projects selected by the LHA and approved by DHCD.             |
| Special DHCD Funding                              | \$0.00     | \$0.00   | Targeted awards from DHCD  |
| Community Development<br>Block Grant (CDBG) Funds | \$0.00     | \$0.00   | Federal funds awarded by a city or town for specific projects.                                     |
| Community Preservation Act (CPA) Funds            | \$0.00     | \$0.00   | Community Preservation Act funds awarded by a city of town for specific projects.                  |
| Operating Reserve(OR) Funds                       | \$0.00     | \$0.00   | Funds from the LHA's operating budget.   |
| Other Funds                                       | \$0.00     | \$0.00   | Funds other than those in the above categories. See explanation below.                             |
| Total funds and planned spending                  | \$0.00     | \$0.00   | Total of all anticipated funding available for planned projects and the total of planned spending. |

#### Capital Improvement Plan (CIP)

#### **CIP Definitions:**

**ADA Set-aside** is funding allocated within the Formula Funding (FF) for use on projects that improve accessibility for people with disabilities. 10% of FF awards are designated for this purpose.

**Available State Bond Funding** is the amount of State Bond Funding available to the LHA for the first three years of the CIP. It is calculated by totaling all of FF and Special Awards granted to the LHA through the end of the third year of the plan and subtracting the amount of these funds spent prior to July 1 of the first year of the plan.

**Amount spent prior to the plan** is the total amount of Formula Funding (FF) and Special Awards spent prior to July 1 of the first year of the plan.

**Capital project** is a project that adds significant value to an asset or replaces building systems or components. Project cost must be greater than \$1000.

CDBG stands for Community Development Block Grant, a potential source of project funds.

CPA stands for Community Preservation Act, a potential source of project funds.

**CapHub Project Number** is the number given to projects entered into DHCD's project management system known as CapHub.

**DMH Set-aside** is funding allocated within the Formula Funding (FF) for use on facilities leased to the Department of Mental Health (DMH) program vendors, if any exist at this LHA.

**DDS Set-aside** is funding allocated within the Formula Funding (FF) for use on facilities leased to the Department of Developmental Services (DDS) program vendors, if any exist at this LHA.

**Formula Funding** (FF) is an allocation of state bond funds to each LHA according to the condition (needs) of its portfolio in comparison to the entire state-aided public housing portfolio.

**Operating Reserve** is an account, funded from the LHA operating budget, primarily used for unexpected operating costs, including certain extraordinary maintenance or capital projects.

**Other Funds** could include other funding by the city or town or from other sources.

**Special Awards** are DHCD awards targeted to specific projects. Award programs include funds for emergencies beyond what an LHA can fund, for complying with regulatory requirements, for projects that will save water or energy use, and various other programs the department may run from time to time.

**Total Cost** is the sum of investigation, design, administration, permitting, and construction costs for a project

**Unrestricted Formula Funding (FF)** is money awarded to the LHA by DHCD under the Formula Funding program other than amounts set aside (restricted) for accessibility improvements or for facilities operated by DMH or DDS.

# Annual Plan Capital Improvement Plan (CIP)

#### **Regional Capital Assistance Team**

Dracut Housing Authority participates in the Regional Capital Assistance Team (RCAT) program and project implementation responsibilities are as follows:

o For projects with construction cost under \$10,000, the LHA has the sole responsibility to initiate, implement and manage the project. RCAT offers technical assistance upon request.

o For projects with construction cost between \$10,000 and \$100,000 the RCAT will have lead responsibility to initiate, implement and manage the project with both DHCD and LHA involvement and oversight throughout the process. For projects in this range, the LHA will work with the RCAT Project Manager who will contact the LHA to initiate projects.

o For projects with construction cost over \$100,000, or projects below that threshold that are complex or have a subsequent phase that exceeds \$100,000 construction cost, DHCD will take the lead and draft a WO or RFS to hire a designer to prepare plans and specs. RCAT will not be involved in the implementation of projects in this range and the LHA will continue to work directly with the DHCD Project Manager and DHCD design staff.

### **Capital Improvement Plan (CIP)**

Formula Funding and Special DHCD Award Planned Spending - Other funding not included

| Cap Hub<br>Project<br>Number | Project Name  | Development(s)                           | Total<br>Cost | Amount<br>Spent<br>Prior to<br>Plan | fy2021<br>Spent | fy2021<br>Planned | fy2022 | fy2023   | fy2024 | fy2025 |
|------------------------------|---|--|---------------|-------------------------------------|-----------------|-------------------|--------|----------|--------|--------|
| 079078                       | Roof Repair   | Perron Lane                              | \$121,000     | \$0                                 | \$0             | \$121,000         | \$0    | \$0      | \$0    | \$0    |
|                              | FF: Congregate<br>bathroom<br>upgrades (2)            | Mammoth Rd<br>667-2A                     | \$51,617      | \$4,700                             | \$0             | \$46,917          | \$0    | \$0      | \$0    | \$0    |
|                              | FF: Kitchen<br>modernization, 1<br>unit (on turnover) | Pleasant St<br>(condos) 667-2B           | \$18,000      | \$2,098                             | \$0             | \$15,902          | \$0    | \$0      | \$0    | \$0    |
| 079083                       | FF: Address<br>Flooding Issues -<br>Basement          | SCATTERED SITE-<br>HILDRETH ST<br>705-C6 | \$12,000      | \$0                                 | \$0             | \$12,000          | \$0    | \$0      | \$0    | \$0    |
| 079085                       | Roof<br>replacement                                   | Mammoth Rd<br>667-2A                     | \$39,874      | \$0                                 | \$0             | \$39,874          | \$0    | \$0      | \$0    | \$0    |
| 079087                       | Bathroom<br>modernization -<br>Bld 6 - Unit 4         | Pleasant St<br>(condos) 667-2B           | \$9,177       | \$0                                 | \$0             | \$8,164           | \$0    | \$0      | \$0    | \$0    |
| 079088                       | Kitchen<br>modernization, 1<br>unit (on turnover)     | Pleasant St<br>(condos) 667-2B           | \$18,000      | \$0                                 | \$0             | \$18,000          | \$0    | \$0      | \$0    | \$0    |
| 079089                       | Install New<br>Generator -<br>Community<br>Center     | Parker Avenue<br>667-2C                  | \$53,750      | \$0                                 | \$0             | \$53,750          | \$0    | \$0      | \$0    | \$0    |
| 079090                       | Replace Sliding<br>Glass Doors -<br>Pleasant          | Pleasant St<br>(condos) 667-2B           | \$17,400      | \$6,300                             | \$0             | \$0               | \$0    | \$11,100 | \$0    | \$0    |
| 079091                       | Bathroom Floor<br>Tile Replacement                    | Perron Lane                              | \$6,229       | \$6,229                             | \$0             | \$0               | \$0    | \$0      | \$0    | \$0    |
| 079092                       | Replace Heat<br>Detectors &<br>Smoke Detectors        | Mammoth Rd<br>667-2A                     | \$5,500       | \$0                                 | \$0             | \$5,500           | \$0    | \$0      | \$0    | \$0    |

### **Capital Improvement Plan (CIP)**

Formula Funding and Special DHCD Award Planned Spending - Other funding not included

| Cap Hub<br>Project<br>Number | Project Name  | Development(s)                           | Total<br>Cost | Amount<br>Spent<br>Prior to<br>Plan | fy2021<br>Spent | fy2021<br>Planned | fy2022   | fy2023   | fy2024   | fy2025   |
|------------------------------|---|--|---------------|-------------------------------------|-----------------|-------------------|----------|----------|----------|----------|
| 079093                       | Replace rugs<br>with VCT in<br>common areas of<br>Congregate. | Mammoth Rd<br>667-2A                     | \$5,625       | \$0                                 | \$0             | \$5,625           | \$0      | \$0      | \$0      | \$0      |
| •                            | Congregate<br>kitchen<br>modernization                        | Mammoth Rd<br>667-2A                     | \$21,624      | \$0                                 | \$0             | \$0               | \$0      | \$0      | \$21,624 | \$0      |
| •                            | Install New<br>Generator -<br>Congregate                      | Mammoth Rd<br>667-2A                     | \$53,320      | \$0                                 | \$0             | \$0               | \$10,944 | \$42,377 | \$0      | \$0      |
| •                            | Parker Ave Roof replacement                                   | Parker Avenue<br>667-2C                  | \$79,662      | \$0                                 | \$0             | \$0               | \$0      | \$2,446  | \$77,217 | \$0      |
| •                            | Kitchen<br>modernization,<br>partial                          | Parker Avenue<br>667-2C                  | \$190,820     | \$0                                 | \$0             | \$0               | \$0      | \$0      | \$0      | \$39,776 |
| •                            | Kitchen & Bath<br>Upgrades -<br>Perron                        | Perron Lane Family<br>Housing 705-03     | \$20,000      | \$0                                 | \$0             | \$0               | \$0      | \$0      | \$20,000 | \$0      |
| •                            | Bathroom<br>modernization -<br>Bld 10, Unit A1                | Pleasant St<br>(condos) 705-C0<br>705-C0 | \$8,644       | \$0                                 | \$0             | \$0               | \$8,644  | \$0      | \$0      | \$0      |
| •                            | Bathroom<br>modernization -<br>Bldg 12, Unit A6               | Pleasant St<br>(condos) 705-C0<br>705-C0 | \$9,695       | \$0                                 | \$0             | \$0               | \$9,695  | \$0      | \$0      | \$0      |
| •                            | Kitchen & Bath<br>Modernization                               | SCATTERED SITE-<br>SLADEN 705-C7         | \$52,287      | \$0                                 | \$0             | \$0               | \$52,287 | \$0      | \$0      | \$0      |
| •                            | Replace Siding -<br>125 Sladen                                | SCATTERED SITE-<br>SLADEN 705-C7         | \$12,155      | \$0                                 | \$0             | \$0               | \$12,155 | \$0      | \$0      | \$0      |
| •                            | Replace Exterior doors, windows, land siding                  | SCATTERED SITE-<br>BOLTON AVE<br>705-C8  | \$47,368      | \$0                                 | \$0             | \$0               | \$0      | \$0      | \$0      | \$47,368 |

### **Capital Improvement Plan (CIP)**

### Formula Funding and Special DHCD Award Planned Spending - Other funding not included

| Cap Hub<br>Project<br>Number | Project Name | Development(s) | Total<br>Cost | Amount<br>Spent<br>Prior to<br>Plan | fy2021<br>Spent | fy2021<br>Planned | fy2022   | fy2023   | fy2024    | fy2025   |
|------------------------------|--------------|----------------|---------------|-------------------------------------|-----------------|-------------------|----------|----------|-----------|----------|
| TOTALS                       |              |                | \$853,747     | \$19,327                            | \$0             | \$326,732         | \$93,725 | \$55,922 | \$118,841 | \$87,144 |

### FUNDS IN ADDITION TO ANNUAL FORMULA FUNDING AWARD

| Cap Hub<br>Project | Project Name  | DHCD Special<br>Award  |                      | Special DHCD Awards   |                     | Other Funding      |            |            |                      |                |
|--------------------|---|--|----------------------|-----------------------|---------------------|--------------------|------------|------------|----------------------|----------------|
| Number             |   | Comment  | Emergency<br>Reserve | Compliance<br>Reserve | Sustain-<br>ability | Special<br>Awards  | CDBG       | СРА        | Operating<br>Reserve | Other<br>Funds |
| 079093             | Replace Heat Detectors & Smoke Detectors Replace rugs with VCT in common areas of | H&S FY20: Replace<br>Heat Detectors &<br>Smoke Detectors<br>H&S FY20: Replace<br>rugs with VCT in<br>common areas of | \$0<br>\$0           | \$0<br>\$0            | \$0<br>\$0          | \$5,500<br>\$5,625 | \$0<br>\$0 | \$0<br>\$0 | \$0<br>\$0           | \$0<br>\$0     |
| TOTALS             | Congregate.   | Congregate.  | \$0                  | \$0                   | \$0                 | \$11,125           | \$0        | \$0        | \$0                  | \$0            |

### **Capital Improvement Plan (CIP) Narrative**

### **Including Requests to DHCD & Supporting Statements**

#### 1. Request for increased spending flexibility.

DHCD designates a spending target (cap share) and an allowable spending range for each year of the CIP. A Housing Authority may request to shift the cap shares of the first three years in order to increase scheduling flexibility. A CIP utilizing this flexibility is called an Alternate CIP. The total spending over three years and over five years must continue to meet the limits set by DHCD. DHCD will approve an Alternate CIP only with acceptable justification and only if funding is available.

Dracut Housing Authority has not submitted an Alternate CIP.

### 2. Request for additional funding.

A Housing Authority may request additional funding from DHCD for projects that qualify as emergencies, required legal compliance upgrades, or sustainability improvements.

Dracut Housing Authority has not requested additional funding.

### 3. Overall goals of the Housing Authority's CIP

The Dracut Housing Authority's goals are to begin working on large capital projects that have not been done in the past 25 - 30 years. Our goal is to replace the roofs on our elderly and family sites. The roofs are approximately 28 years old. We also will be installing a generator in the community room at one of our elderly sites. This plan will also allow us to update kitchen/bathrooms upon turnover at our elderly sites.

#### 4. Changes from the Housing Authority's previous CIP

Every new CIP differs from the previous CIP because projects have been completed and a new year has been added with new projects. These changes and other significant changes to the content of the CIP are highlighted below:

The Dracut Housing Authority's new CIP will allow us to focus on large capital projects, mainly roofs, that will prevent future deterioration at a 19 unit (duplex) family development and one elderly

site.

#### 5. Requirements of previous CIP approval

There were no special conditions attached to the approval of our previous CIP.

# Annual Plan Capital Improvement Plan

Prepared for Submittal to DHCD

#### 6. Quarterly capital reports

Our most recent quarterly capital report (form 80 and 90) was submitted on 05/04/2020.

### 7. Capital Planning System (CPS) updates

Our CPS facility data has been updated with current condition information, including changes resulting from projects completed in the past year, as of 05/14/2020.

### 8. Project priorities

All the projects in our CIP are high priority (Priority 1 and 2 projects).

### 9. High priority deficiencies

We have included all of our high priority (CPS priority 1 and 2) projects in our CIP.

#### 10. Accessibility

We are not aware of any accessibility deficiencies in our portfolio.

#### 11. Special needs development

Dracut Housing Authority has one or more special needs (167 or 689 programs) development. We have completed the service provider input process according to the required procedures detailed in the lease agreement and held an annual meeting with the service provider staff at all special needs developments as of 01/14/2020.

#### 12. Energy and water consumption

Our 12 most recent monthly energy reports are for months 4/2019 to 3/2020.

The following table lists the DHCD thresholds for Per Unit Monthly (PUM) expense for electricity, natural gas, oil, and water use and the developments at the Housing Authority that have expenses in excess of the thresholds, if any.

|                | Electric        | Gas             | Oil             | Water           |  |
|----------------|-----------------|-----------------|-----------------|-----------------|--|
|                | PUM > Threshold | PUM > Threshold | PUM > Threshold | PUM > Threshold |  |
| Threshold PUM: | \$100           | \$80            | \$50            | \$60            |  |

No developments exceed threshold values.

# Annual Plan Capital Improvement Plan

Prepared for Submittal to DHCD

### 13. Energy or water saving initiatives

Dracut Housing Authority is not currently pursuing any energy or water-saving audits or grants that could affect CIP project scope, costs or timing of projects.

#### 14. Vacancy rate

Our unadjusted vacancy rate reported to DHCD is as follows. (The unadjusted vacancy rate captured in these figures is the percentage of ALL housing units that are vacant, including both offline units being used for other purposes and units with DHCD vacancy waivers.)

0% c. 667 (DHCD Goal 2%)

0% c. 200 (DHCD Goal 2%)

0% c. 705 (DHCD Goal 2%)

Dracut Housing Authority will address the excess vacancies in the following manner: Unit will be leased up in two weeks.

#### 15. Vacancies

Dracut Housing Authority has no units listed as vacant, proposed to be vacant, or at risk of becoming vacant.

#### 16. Other comments

The Dracut Housing Authority's goal is to implement capital projects that allow elderly residents to safely age in place and to create a healthy environment for our families.

# **CIP Approval For Dracut Housing Authority for FY 2021**

Formula Funding Capital Improvement Plan (CIP), WorkPlan 5001

9/10/2020

Congratulations! The CIP-2021 submitted by Dracut Housing Authority is approved, subject to the following conditions:

- Note from Sustainability Reviewer: The Dracut Housing Authority (DHA) should hold off on their generator replacement project until a solar PV + battery storage option can be evaluated. In addition, The DHA should contact LEAN to insulate their attics ASAP. The Facilities Condition Assessment (FCA) data indicates that the attics are very underinsulated, such that LEAN is likely to improve them. If LEAN is unable to do so, DHCD sustainability funding can help fund these projects. Lastly, please ensure that there is code-level insulation in the roof and siding replacement projects, along with proper air-sealing.
- Your LHA participates in the Regional Capital Assistance Team (RCAT) program and project implementation responsibilities are as follows:
  - o For projects with construction cost under \$10,000, the LHA has the sole responsibility to initiate, implement and manage the project. RCAT will offer technical assistance upon your request. DHCD recently revised the Small Project Guide to address statutory and policy changes. It is available on the web at <a href="http://www.mass.gov/hed/docs/dhcd/ph/small-projects/dhcdsmallprojectsguide.pdf">http://www.mass.gov/hed/docs/dhcd/ph/small-projects/dhcdsmallprojectsguide.pdf</a>. The Guide contains step-by-step instructions to help you make sure that your projects are done efficiently, cost-effectively and according to applicable statutes, rules and regulations. Please be sure to complete projects in accordance with the requirements and procedures described in the Guide.
  - o For projects with construction cost between \$10,000 and \$100,000 the RCAT will have lead responsibility to initiate, implement and manage the project with LHA involvement and oversight throughout the process. If you have projects in this range, you will be working with your RCAT Project Manager who will contact you to initiate your project (s). Please note that DHCD has increased the threshold for independent implementation to \$100,000 construction cost in response to the passage of Chapter 218. Projects with an estimated Construction cost greater than \$25,000 still require soliciting the professional services of an architect or engineer. (See DHCD Small Project guide "When to Hire a Designer" (http://www.mass.gov/hed/docs/dhcd/ph/small-projects/dhcdsmallprojectsguide.pdf ). The RCAT may be able to provide "In House" specifications with an estimated construction cost greater than \$25,000, but requires the approval of DHCD before proceeding.
  - o For projects with construction cost over \$100,000, or projects below that threshold that are complex or have a subsequent phase that exceeds \$100,000 construction cost, DHCD will take the lead and draft a WO or RFS to hire a designer to prepare plans and specs. At this point, RCAT will not be involved in the implementation of projects in this range and you will continue to work directly with your DHCD Project Manager and DHCD design staff.

Dracut Housing Authority is authorized to proceed on the following projects, which are to be managed with the LHA or RCAT as the Primary PM\*\*:

| CPS Number             | FISH#  | Project Name                                 | TDC Amount  | Primary PM | Project Year |
|------------------------|--------|--|-------------|------------|--------------|
| 079-705-C0-0-10-503    | 079095 | Bathroom modernization - Bld 10,<br>Unit A1  | \$8,644.00  | LHA        | 2021         |
| 079-705-C0-0-10-504    | 079096 | Bathroom modernization - Bldg<br>12, Unit A6 | \$9,695.00  | LHA        | 2021         |
| 079-705-C7-001-07-8318 | 079097 | Replace Siding - 125 Sladen                  | \$12,155.00 | RCAT       | 2021         |
| 079-705-C7-0-13-2386   | 079098 | Kitchen & Bath Modernization                 | \$52,287.00 | RCAT       | 2022         |

Construction cost for FY 2021 projects is to be incurred by June 30, 2021. Construction cost for FY 2022 projects is to be incurred between July 1, 2021 and June 30, 2022. Pre-construction costs may be incurred in FY 2021.

There are no large or complex projects to be managed by DHCD.

Going forward, if you need to add a project that is not in your approved CIP you will need to submit a revision through CIMS. Instructions for revising your CIP can be found on the CIMS Forms menu.

Details of the Approved CIP can be found at the link to 'Approved & Active CIP Reports' on the CIMS forms page in the CIP Reports section. Projects may utilize funding from multiple sources. The 'Original Approved' report details the proposed funding as submitted by the LHA. Please feel free to call DHCD Project Manager Linda Katsudas at (617) 573-1240 with any questions.

\*\*'Primary PM' is used to identify the agency responsible for updating a project's budget and schedule. This document was created on 9/10/2020 by Linda Katsudas, Project Manager

### Maintenance and Repair Plan

### **Maintenance Objective**

The goal of good property maintenance at a public housing authority is to serve the residents by assuring that the homes in which they live are decent, safe, and sanitary.

### **About This Maintenance and Repair Plan**

This Maintenance & Repair Plan consists of several subsections describing maintenance systems followed by charts showing typical preventive maintenance, routine maintenance, and unit inspection tasks and schedules. These subsections are:

- a. Classification and Prioritization of Maintenance Tasks Defines and prioritizes types of work to be accomplished by maintenance staff and vendors. Explains how the housing authority is expected to respond to work orders (tasks or requests) based on the work order classification.
- b. **Emergency Response System** Defines what constitutes an emergency and how to notify staff of an emergency.
- c. **Normal Maintenance Response System** How to contact the maintenance staff for a non-emergency request.
- d. **Work Order Management** Description of the housing authority's system for managing work orders (tasks and requests).
- e. **Maintenance Plan Narrative & Policy Statement** Self-assessment, basic information, and goals for the coming year, along with a description of the housing authority's maintenance program.
- f. **Preventive Maintenance Schedule** A listing and schedule of tasks designed to keep systems and equipment operating properly, to extend the life these systems and equipment, and to avoid unexpected breakdowns.
- g. **Routine Maintenance Schedule** A listing and schedule of ordinary maintenance tasks such as mopping, mowing, raking, and trash collection required to keep the facilities in good condition.
- h. **Unit Inspections** Scheduling of annual unit inspections.

#### **Classification and Prioritization of Maintenance Tasks**

Maintenance items are tracked as "work orders" and are classified in the following categories. They are prioritized in the order listed. The following classifications and prioritization are required by the Department of Housing and Community Development (DHCD).

- I. **Emergencies** Emergencies are only those conditions which are **immediately threatening** to the life or safety of our residents, staff, or structures.
  - Goal: initiated with 24 to 48 hours.
- II. Vacancy Refurbishment Work necessary to make empty units ready for new tenants.
  - After emergencies, the refurbishment of vacancies for immediate re-occupancy
    has the highest priority for staff assignments. Everyday a unit is vacant is a day of
    lost rent.
  - Goal: vacancy work orders are completed within 30 calendar days or if not completed within that timeframe, LHA has a waiver.
- III. **Preventive Maintenance** Work which must be done to **preserve and extend the useful life** of various elements of your physical property and avoid emergency situations.
  - A thorough Preventive Maintenance Program and Schedule that deals with all elements of the physical property is provided later in the document.
  - The Preventive Maintenance Program is reviewed and updated annually and as new systems and facilities are installed.
- IV. Programmed Maintenance Work which is important and is completed to the greatest extent possible within time and budget constraints. Programmed maintenance is grouped and scheduled to make its completion as efficient as possible. Sources of programmed maintenance include:
  - Routine Work includes those tasks that need to be done on a regular basis to keep our physical property in good shape. (Mopping, Mowing, Raking, Trash, etc.)
  - Inspections are the other source of programmed maintenance.
    - o Inspections are visual and operational examinations of parts of our property to determine their condition.
    - o All dwelling units, buildings and sites must be inspected at least annually.
    - O Goal: Inspection-generated work orders are completed within 30 calendar days from the date of inspection, OR if cannot be completed within 30 calendar days, are added to the Deferred Maintenance Plan or the Capital Improvement Plan in the case of qualifying capital repairs (unless health/safety issue).
- V. **Requested Maintenance** Work which is requested by residents or others, does not fall into any category above, and should be accomplished as time and funds are available.
  - Requests from residents or others for maintenance work which does not fall into one of the other categories has the lowest priority for staff assignment.
  - Goal: Requested work orders are completed in 14 calendar days from the date
    of tenant request or if not completed within that timeframe (and not a health or
    safety issue), the task is added and completed in a timely manner as a part of
    the Deferred Maintenance Plan and/or CIP.

### **Emergency Request System**

For emergency requests call the numbers listed here. Qualifying emergency work requests are listed below.

| METHOD                   | CONTACT INFO. | TIMES                   |  |
|--------------------------|---------------|-------------------------|--|
| Call Answering Service   | 978-957-3515  | Any time (day or night) |  |
| Call LHA at Phone Number | 978-957-3515  | Any time (day or night) |  |

Residents have been notified that they should call 911 in emergency situations. Fires, gas leaks/odor and electric hazards should be phoned in to 911.

List of Emergencies - Emergencies are those conditions which are immediately threatening to the life or safety of our residents, staff, or structures. The following is a list of typical conditions that warrant an emergency response. If there is an emergency condition whether or not enumerated on this list please notify the office or answering service at the numbers listed above. If you have any questions regarding this list or other matters that may constitute an emergency, please contact the Dracut Housing Authority main office.

| QUALIFYING EMERGENCY WORK REQUESTS                 |
|--|
| Fires of any kind (Call 911)                       |
| Gas leaks/ Gas odor (Call 911)                     |
| No electric power in unit                          |
| Electrical hazards, sparking outlets               |
| Broken water pipes, flood                          |
| No water/ unsafe water                             |
| Sewer or toilet blockage                           |
| Roof leak  |
| Lock outs  |
| Door or window lock failure                        |
| No heat  |
| No hot water                                       |
| Snow or ice hazard condition                       |
| Dangerous structural defects                       |
| Inoperable smoke/CO detectors, beeping or chirping |
| Wellness check                                     |

### **Normal Maintenance Request Process**

Make normal (non-emergency) maintenance requests using the following methods:

| METHOD                        | CONTACT INFO.           | TIMES                           |  |  |
|-------------------------------|-------------------------|---------------------------------|--|--|
| Text Phone Number             |                         |                                 |  |  |
| Call Answering Service        | 978-957-3515            | 5:00 pm to 8:30 a.m. & weekends |  |  |
| Call Housing Authority Office | 978-957-3515            | 8:30 am - 5:00 pm Mon - Friday. |  |  |
| Submit Online at Website      |                         |                                 |  |  |
| Email to Following Email      | mkarabatsos@dracutha.co | All times.                      |  |  |
| Other                         |                         |                                 |  |  |

### **Work Order Management**

A. DHCD review of this housing authority's operations shows that the authority uses the following system for tracking work orders:

Type of work order system: Paper

Work order classification used:

| Emergency                   | ✓        |
|-----------------------------|----------|
| Vacancy                     | <b>✓</b> |
| Preventative<br>Maintenance | ✓        |
| Routine                     | ✓        |
| Inspections                 | <b>✓</b> |
| Tenant Requests             | <b>√</b> |

B. We also track deferred maintenance tasks in our work order system.

C. Our work order process includes the following steps:

| Step | Description   | Checked<br>steps are<br>used by LHA |
|------|---|-------------------------------------|
| 1    | Maintenance Request taken/submitted per the standard procedures listed above for the Emergency Request System and the Normal Maintenance Request Process. | <b>V</b>                            |
| 2    | Maintenance Requests logged into the work system  | $\checkmark$                        |
| 3    | Work Orders generated   | $\checkmark$                        |
| 4    | Work Orders assigned  | <b>✓</b>                            |
| 5    | Work Orders tracked   | <b>✓</b>                            |
| 6    | Work Orders completed/closed out  | <b>✓</b>                            |
| 7    | Maintenance Reports or Lists generated  | $\checkmark$                        |

D. Additional comments by the LHA regarding work order management:

Deferred work orders are also a classification that we use.

#### **Maintenance Plan Narrative**

Following are Dracut Housing Authority's answers to questions posed by DHCD.

A. Narrative Question #1: How would you assess your Maintenance Operations based on feedback you've received from staff, tenants, DHCD's Performance Management Review (PMR) & Agreed Upon Procedures (AUP), and any other sources?

The Dracut Housing Authority works very hard to complete work orders in a timely fashion. Residents are very pleased and have given accolades at our monthly Board Meetings. 100% of inspection work orders were generated. Current PMR and AUP reflect that work orders are correctly classified and in a timely manner.

B. Narrative Question #2: What changes have you made to maintenance operations in the past year?

We have not had to change any of our maintenance operations. The process we have in place has been working efficiently. I have an end of day meeting with Maintenance to ensure that all Maintenance staff communicate with other Maintenance staff and give updates on work orders and developments.

C. Narrative Question #3: What are your maintenance goals for this coming year?

Due to the Coronavirus Maintenance has been consistently working on the grounds of our developments. Our goals will be to begin working on the interior of units. Also, work on interior common areas will also be a goal.

### D. Maintenance Budget Summary

The budget numbers shown below are for the consolidated budget only. They do not include values from supplemental budgets, if any.

|                                  | Total Regular Maintenance<br>Budget | Extraordinary<br>Maintenance Budget |
|----------------------------------|-------------------------------------|-------------------------------------|
| Last Fiscal Year Budget          | \$217,481.00                        | \$33,500.00                         |
| Last Fiscal Year Actual Spending | \$219,255.00                        | \$29,069.00                         |
| Current Fiscal Year<br>Budget    | \$224,225.00                        | \$54,600.00                         |

### E. Unit Turnover Summary

| # Turnovers Last Fiscal Year      | 13      |
|-----------------------------------|---------|
| Average time from date vacated to |         |
| make Unit "Maintenance Ready"     | 26 days |
| Average time from date vacated to |         |
| lease up of unit                  | 32 days |

#### F. Anything else to say regarding the Maintenance Plan Narrative?

Dracut Housing Authority pays strict attention to the priorities of work orders. Obviously an emergency is taken care of immediately. Vacant turnovers are also a priority and is done so in an ex

#### **Attachments**

These items have been prepared by the Dracut Housing Authority and appear on the following pages:

<u>Preventive Maintenance Schedule</u> - a table of preventive maintenance items showing specific tasks, who is responsible (staff or vendor), and the month(s) they are scheduled

<u>Deferred Maintenance Schedule</u> - a table of maintenance items which have been deferred due to lack of resources.

# DRACUT HOUSING AUTHORITY PREVENTATIVE MAINTENANCE POLICY

# APPROVED BY THE BOARD OF COMMISSIONERS ON JANUARY 29, 2018.

Preventive maintenance is work undertaken according to a schedule to prevent breakdown of major mechanical systems and equipment, and to prevent the deterioration of apartments and equipment. The DHA Preventive Maintenance Program will include regular comprehensive inspections and repairs of all units, equipment, buildings, and common areas. Identifying these maintenance needs will help the authority reduce the frequency and severity of breakdowns and service interruptions. These inspections will include checking, measuring, observing, and correcting deficiencies found in the units, major mechanical systems, equipment/vehicles, exterior of units, and grounds.

The DHA Preventive Maintenance Program will be the key to achieving control of maintenance. It will reduce resident-generated work orders to a manageable level, speed up vacancy turnaround since units will be generally in better condition upon a vacate, and provide information to management for follow-up with regard to care of the unit by the occupant.

The Maintenance Department will have more control over the scheduling of Preventive Maintenance than it has over routine corrective or emergency maintenance. Repair needs caught early will prevent emergencies, save dollars later, and substantially reduce resident generated work-orders. The Preventive Maintenance inspections and work also will help establish a record of deterioration which may signal modernization needs that can be systematically planned and scheduled. This maintenance will avoid waiting for a major crisis to occur before addressing a predictable problem.

The DHA Preventive Maintenance Schedule will identify when tasks need to be completed. The system in place will record the date each inspection was conducted; who did it, and a process for ensuring that needed work is completed. This process will assign accountability to inspectors, and provides a sense of responsibility for their work.

When the Preventive Maintenance Program requires work that is predictable and repetitive (such as cleaning burners or replacing filters), maintenance staff will tend to work from a schedule. If inspections identify a need for unanticipated repairs, or replacements, the staff will generate work orders. If work orders are generated, they will be identified as routine or emergency and will follow the work assignment process. A schedule of unit inspections will be prepared at the beginning of each calendar year and monitored each month to ensure that all units are inspected at least annually.

The systems covered by the preventive maintenance program include but are not limited to:

### 1. HVAC SYSTEMS

- Boilers
- Circulators
- Domestic hot water tanks

### 2. **SECURITY SYSTEMS**

- Exterior lighting
- Public hallway lighting
- Building doors and locks

### 3. FIRE AND LIFE SAFETY SYSTEMS

- Emergency generators
- Fire extinguishers
- Emergency lighting/exit lights
- Sprinkler systems
- Fire alarm systems

### 4. ROOFS

- Roof inspection
- Gutter cleaning

### 5. PLUMBING

- Catch basins
- Sanitary drains

### 6. <u>VEHICLES</u>

- Safety inspection
- Tune up
- Fluid check

### 7. ANNUAL INSPECTIONS

- Dwelling units
- Site
- Building systems
- Common areas

# 8. MECHANICAL EQUIPMENT

• Sump pumps

### 9. **COMMON AREAS**

- Grounds
- Hallways and stairwells
- Community rooms and rest rooms

# 10. PEST CONTROL

### The following preventative maintenance should be done monthly.

# 1. Vehicle Inspection:

- Check all fluid levels: crank case, transmission, etc..
- Check antifreeze, radiator rust inhibiter and thermostat
- Check windshield washer fluid
- Check belts and hoses
- Check plugs, wiring, battery, clean and grease terminals
- Clean out air cleaner
- Check wheel alignment and tire balance
- Check heater and defroster
- Check wiper blades for wear
- Check underbody for corrosion and hose off

# 2. Check smoke detectors and carbon monoxide detectors during annual inspections.

- 3. Unit inspections schedule to complete 100 each year.
  - It is required that inspections be completed annually by an administrative staff member, the executive director, maintenance staff employee or hired agency.
     This will ensure that the authority becomes aware of the property conditions and any lease enforcement issues.
- 4. Inventory of supplies and small parts.
- 5. Clean storage rooms and maintenance areas.

6. Clean/disinfect dumpster areas.

### January Preventative Maintenance Tasks

- 1. Monitor and issue on-going snow removal work orders.
- 2. Hot air furnace/Boiler winter maintenance.
- 3. Oil circulator pumps.
- 4. Clean dryer vents.
- 5. Inventory tools, equipment, refrigerators and stoves in stock.
- 6. Keep all chimneys, exhaust and intake vents free of snow throughout the winter season and keep dryer exhaust vents free of snow throughout the winter season. Blocked chimneys, exhaust vents and intake vents could result in carbon monoxide poisoning and can affect the performance of the furnace.

### **February Preventative Maintenance Tasks**

- 1. Monitor and issue on going snow removal work orders.
- 2. A/C, heat and air handler filter change.
- 3. Clean sanitary systems, lubricate valves and pumps.
- 4. Clean and lubricate trash chutes and doors.
- 5. Strip, wax and buff vinyl composite tile and linoleum flooring if appropriate.
- 6. Clear common hallways and stairs free from all obstructions. According to the State Sanitary code 105 CMR 410.451 No person shall obstruct any exist or passageway. The owner is responsible for maintaining free from obstruction every exit used or intended for use by occupants of more than one dwelling unit or rooming unit. The occupant shall be responsible for maintaining free from obstruction all means of exit leading from his unit and not common to the exit of any other unit.
- 7. Keep all chimneys, exhaust and intake vents free of snow throughout the winter season and keep dryer exhaust vents free of snow throughout the winter season. Blocked chimneys, exhaust vents and intake vents could result in carbon monoxide poisoning and can affect the performance of the furnace.

# **March Preventative Maintenance Tasks**

- 1. Re-set light timers and clocks for daylight saving time.
- 2. Monitor and issue on-going snow removal work orders.
- 3. Touch up all common area paint.
- 4. Clean heater vents in all common areas.
- 5. Lease enforcement: Furniture, trash and debris free from exteriors

6. Keep all chimneys, exhaust and intake vents free of snow throughout the winter season and keep dryer exhaust vents free of snow throughout the winter season. Blocked chimneys, exhaust vents and intake vents could result in carbon monoxide poisoning and can affect the performance of the furnace.

# **April Preventative Maintenance Tasks**

- 1. Inspect all entry doors.
- 2. Clean dryer vents, exhaust vents and roof vent motors.
- 3. Service lawn equipment.
- 4. Inspect roofs and siding.
- 5. Clean common area flooring and carpeting.
- 6. Cleaning of parking areas, roadways, driveways, walkways and storm drains.
- 7. Inspect trees and trim as needed.
- 8. Check smoke detectors and carbon monoxide detectors during annual inspections.
- 9. Check for proper AC installations.

### **May Preventative Maintenance Tasks**

- 1. Clean all manholes.
- 2. Emergency generator PM.
- 3. Clean A/C condensers.
- 4. Sidewalk and parking lot crack and crevice sealing and repair.
- 5. Weed treatment at all sites.
- 6. Edge and mulch all planting beds.
- 7. Prune/trim all shrubs and bushes away from buildings.
- 8. Fertilize lawns.
- 9. Lease enforcement: Cooking grills and fire pits. DHCD recommends the ban of fire pits on all public housing property. There is extreme risk to life and safety with the unsupervised use of fire pits.
- 10. All cooking grills should be used at a minimum of 10 feet from all structures.

# June Preventative Maintenance Tasks

- Summer boiler shut-down and PM service (non-heating season June 16<sup>th</sup> to September 14<sup>th</sup>).
- 2. Change A/C, heat and air handler filters.
- 3. Check interior emergency lighting.
- 4. Weed and edge all planting beds every two weeks.
- 5. Inspect site railings, walkways and stairs for potential hazards. Identify and repair, as needed.
- 6. Edge and mulch all planting beds.
- 7. Check flags and replace as needed.

8. Furniture, trash and debris free from exterior.

### **July Preventative Maintenance Tasks**

- 1. Clean dryer vents, exhaust vents and roof vents motors.
- 2. Inspect gutters, downspouts and splash blocks, repair as needed.
- 3. Inspect common area windows.
- 4. Inspect and repair site fencing.

# **August Preventative Maintenance Tasks**

- 1. Strip, wax and buff VCT and linoleum flooring.
- 2. Lease enforcement: Common hallways and stairs free from all obstructions. According to the State Sanitary code 105 CMR 410.451 – No person shall obstruct any exit or passageway. The owner is responsible for maintaining free from obstruction every exit used or intended for use by occupants of more than one dwelling or rooming unit. The occupant shall be responsible for maintaining free from obstruction all means of exit leading from his unit and not common to the exit of any other unit.

# **September Preventative Maintenance Tasks**

- 1. Check electrical panels in boiler rooms and all common areas.
- 2. Domestic hot water systems.
- 3. Boiler tune up.
- 4. Clean storage rooms and maintenance areas.
- 5. Touch up all common area paint.
- 6. Clean heater vents in all common areas.
- 7. Removal of all ACs.

# **October Preventative Maintenance Tasks**

- 1. October 7<sup>th</sup> October 13<sup>th</sup>- Fire Prevention Month. Schedule fire systems annual inspections and upgrades.
- 2. Boiler tune up.
- 3. Change a/c, heat and air handler filters.
- 4. Annual cleaning of all gutters.
- 5. Leaf removal.
- 6. Prune and trim all shrubs and bushes.

- 7. Fertilize lawns.
- 8. Buy and stock ice melt for winter.
- 9. Clean dryer vents, exhaust vents and roof vent motors.
- 10. Service snow blowers/plows, etc.
- 11. Cleaning of parking\ areas, roadways, driveways, walkways and storm drains, if applicable.
- 12. Clean, service, and store lawn equipment.

# **November Preventative Maintenance Tasks**

- 1. Reset light timers and clocks back 1 hour for daylight saving time.
- 2. Inspect trees and trim as needed.
- 3. Clean common area carpets and flooring.
- 4. Check on blocked egresses from community buildings.
- 5. Keep all chimneys, exhaust and intake vents free of snow throughout the winter season and keep dryer exhaust vents free of snow throughout the winter season. Blocked chimneys, exhaust vents and intake vents could result in carbon monoxide poisoning and can affect the performance of the furnace.

### **December Preventative Maintenance Tasks**

- 1. Monitor and issue on-going snow removal work orders.
- 2. Check and replace flags as needed.
- Keep all chimneys, exhaust and intake vents free of snow throughout the winter season and keep dryer exhaust vents free of snow throughout the winter season.
   Blocked chimneys, exhaust vents and intake vents could result in carbon monoxide poisoning and can affect the performance of the furnace.

### DRACUT HOUSING AUTHORITY'S DEFERRED MAINTENANCE POLICY

If during annual inspections or any other inspect6ion of property or report to the authority, routine work items are identified but the work items are not detrimental to the health and safety of the residents, the work item may be considered "deferred". Examples of such deferred work items may include but not be limited to:

- Replacement of countertops
- Replacement of worn flooring
- Tub to be bonded etc...

The Dracut Housing Authority may choose to defer work items due to budget and man power restraints.

The Executive Director and Deputy Director can determine if a maintenance work item may be deferred. If the determination is made to defer a work item, a work order is generated for that item and the item is marked "deferred". No work item will be deferred if the work is determined necessary for decent, safe and sanitary housing standards.

Deferred maintenance item reports will be reviewed by the Executive Director, Deputy Director and Maintenance Staff on a quarterly basis.

The deferred maintenance items will be reviewed prior to capital improvement planning and prior to submission of the budget on an annual basis to determine if the work items need to be grouped and considered for larger modernization projects. Deferred maintenance work items will be kept in an "open" classification until the work is completed.

Adopted by the DHA Board of Commissioners - October 16, 2017

# Annual Plan 2021 Annual Operating Budget

### **Operating Budget**

The tables on the following pages show the approved budget and actual income and spending per budget account (row) for the fiscal year ending 09/30/2019. It also shows the approved budget for the current year (2020) if there is one, and the percent change from last year's spending to this year's approved budget. The final column shows the current approved amount for each account divided by the number of housing units and by 12 months to show the amount per unit per month (PUM). The chart does not show a draft budget for the coming fiscal year as that will typically be developed in the final month of the fiscal year.

The budget format and accounts are mandated by the Department of Housing and Community Development (DHCD). For a better understanding of the accounts and discussion of special situations see the notes following the budget tables and the "Definitions of Accounts" at the end of this section.

The LHA maintains a consolidated budget (400-1) for all state-aided 667 (Elderly), 200 (family), and 705 (scattered site family) developments owned by the LHA. It does not maintain separate budgets for each development, except as noted in the list of budgets below.

Budgets included in this Annual Plan:

- 1.Consolidated Budget (400-1) for all state-aided 667 (Elderly), 200 (family), and 705 (scattered site family) developments owned by Dracut Housing Authority, except as noted for separate budgets on the following pages.
  - 2.Hanson Glen

# Annual Plan 2021 Annual Operating Budget

#### **Operating Reserve**

The LHA's operating reserve is the amount of funds that an LHA sets aside to sustain itself during lean years, or to remedy urgent health and safety concern or address deferred maintenance items. In addition, while DHCD approves a fixed non-utility operating budget level for every LHA (called the Allowable Non-Utility Expense Level, or ANUEL), LHAs can propose a budget that exceeds that level, with the additional cost to be funded from the Operating Reserve, as long as the reserve will still remain above the minimum threshold set by DHCD.

DHCD defines a full (100%) Operating Reserve (OR) amount to be equal to one-half of the previous year's operating expenses and requires LHAs to maintain a minimum OR of 35% of this amount to cover any unplanned but urgent needs that may arise during the year and that can't be funded by the operating budget. If the reserve is between 20% and 35% of the full level, the LHA must obtain prior written approval from DHCD to spend reserve funds, unless the expense is to resolve a health and safety issue. If the reserve is below the 20% level, the LHA can only spend OR funds on health and safety issues. In both cases, the LHA should address the health and safety issue immediately but must retroactively inform DHCD and obtain its approval.

The Dracut Housing Authority operating reserve at the end of fiscal year 2019 was \$147,492.00, which is 54.3% of the full reserve amount defined above.

# Annual Plan 2021 Annual Operating Budget

Consolidated Budget (400-1) for all state-aided 667 (Elderly), 200 (family), and 705 (scattered site family) developments owned by Dracut Housing Authority, except as noted for separate budgets on the following pages.

| owned by Dracut Housing Authority, except as noted for separate budgets on the following pages. |   |                                       |                                    |                                       |   |  |
|---|---|---------------------------------------|------------------------------------|---------------------------------------|---|--|
| REVENUE   |   |                                       |                                    |                                       |   |  |
| Account<br>Number   | Account Class                                 | 2019<br>Approved<br>Revenue<br>Budget | 2019 Actual<br>Amounts<br>Received | 2020<br>Approved<br>Revenue<br>Budget | % Change<br>from 2019<br>Actual to<br>2020 Budget | 2020 Dollars Budgeted per Unit per Month |
| 3110  | Shelter Rent - Tenants                        | \$476,628.00                          | \$483,893.00                       | \$483,468.00                          | -0.1%   | \$452.69                                 |
| 3111  | Shelter Rent - Tenants -<br>Fraud/Retroactive | \$0.00                                |                                    |                                       |   | \$0.00                                   |
| 3115  | Shelter Rent - Federal Section 8              | \$0.00                                | \$0.00                             | \$0.00                                | 0%  | \$0.00                                   |
| 3190  | Nondwelling Rentals                           | \$0.00                                | \$0.00                             | \$0.00                                | 0%  | \$0.00                                   |
| 3400  | Administrative Fee - MRVP                     | \$0.00                                | \$0.00                             | \$0.00                                | 0%  | \$0.00                                   |
| 3610  | Interest on Investments -<br>Unrestricted     | \$350.00                              | \$433.00                           | \$400.00                              | -7.6%   | \$0.37                                   |
| 3611  | Interest on Investments - Restricted          | \$0.00                                | \$0.00                             | \$0.00                                | 0%  | \$0.00                                   |
| 3690  | Other Revenue                                 | \$2,700.00                            | \$2,727.00                         | \$2,800.00                            | 2.7%  | \$2.62                                   |
| 3691  | Other Revenue - Retained                      | \$7,000.00                            | \$13,330.00                        | \$13,000.00                           | -2.5%   | \$12.17                                  |
| 3692  | Other Revenue - Operating Reserves            | \$0.00                                | \$0.00                             | \$0.00                                | 0%  | \$0.00                                   |
| 3693  | Other Revenue - Energy Net Meter              | \$0.00                                | \$0.00                             | \$0.00                                | 0%  | \$0.00                                   |
| 3801  | Operating Subsidy - DHCD (4001)               | \$71,275.00                           | \$58,976.00                        | \$130,879.00                          | 121.9%  | \$122.55                                 |
| 3802  | Operating Subsidy - MRVP Landlords            | \$0.00                                | \$0.00                             | \$0.00                                | 0%  | \$0.00                                   |
| 3803  | Restricted Grants Received                    | \$0.00                                | \$0.00                             | \$0.00                                | 0%  | \$0.00                                   |
| 3920  | Gain/Loss From Sale/Disp. of Prop.            | \$0.00                                | \$0.00                             | \$0.00                                | 0%  | \$0.00                                   |
| 3000  | TOTAL REVENUE                                 | \$557,953.00                          | \$561,307.00                       | \$630,547.00                          | 12.3%   | \$590.40                                 |

Consolidated Budget (400-1) for all state-aided 667 (Elderly), 200 (family), and 705 (scattered site family) developments owned by Dracut Housing Authority, except as noted for separate budgets on the following pages.

### **EXPENSES**

| EXPENSES          | )<br>                                      | 1                                     | 1                               | 1                                     | 1  |  |
|-------------------|--|---------------------------------------|---------------------------------|---------------------------------------|--|--|
| Account<br>Number | Account Class                              | 2019<br>Approved<br>Expense<br>Budget | 2019 Actual<br>Amounts<br>Spent | 2020<br>Approved<br>Expense<br>Budget | % Change<br>from 2019<br>Actual to<br>2020 Budget. | 2020 Dollars Budgeted per Unit per Month |
| 4110              | Administrative Salaries                    | \$56,799.00                           | \$56,417.00                     | \$58,528.00                           | 3.7%   | \$54.80                                  |
| 4120              | Compensated Absences                       | \$0.00                                | \$1,558.00                      | \$0.00                                | -100%  | \$0.00                                   |
| 4130              | Legal                                      | \$7,500.00                            | \$1,298.00                      | \$7,500.00                            | 477.8%   | \$7.02                                   |
| 4140              | Members Compensation                       | \$0.00                                | \$0.00                          | \$0.00                                | 0%   | \$0.00                                   |
| 4150              | Travel & Related Expenses                  | \$1,231.00                            | \$656.00                        | \$923.00                              | 40.7%  | \$0.86                                   |
| 4170              | Accounting Services                        | \$7,239.00                            | \$7,336.00                      | \$7,588.00                            | 3.4%   | \$7.10                                   |
| 4171              | Audit Costs                                | \$5,250.00                            | \$6,267.00                      | \$5,250.00                            | -16.2%   | \$4.92                                   |
| 4180              | Penalties & Interest                       | \$0.00                                | \$0.00                          | \$0.00                                | 0%   | \$0.00                                   |
| 4190              | Administrative Other                       | \$20,075.00                           | \$19,413.00                     | \$20,966.00                           | 8%   | \$19.63                                  |
| 4191              | Tenant Organization                        | \$0.00                                | \$0.00                          | \$0.00                                | 0%   | \$0.00                                   |
| 4100              | TOTAL ADMINISTRATION                       | \$98,094.00                           | \$92,945.00                     | \$100,755.00                          | 8.4%   | \$94.34                                  |
| 4310              | Water                                      | \$50,000.00                           | \$45,172.00                     | \$50,000.00                           | 10.7%  | \$46.82                                  |
| 4320              | Electricity                                | \$34,000.00                           | \$30,600.00                     | \$34,000.00                           | 11.1%  | \$31.84                                  |
| 4330              | Gas  | \$12,000.00                           | \$13,407.00                     | \$13,001.00                           | -3%  | \$12.17                                  |
| 4340              | Fuel                                       | \$500.00                              | \$0.00                          | \$2,500.00                            | 100%   | \$2.34                                   |
| 4360              | Energy Conservation                        | \$0.00                                | \$0.00                          | \$0.00                                | 0%   | \$0.00                                   |
| 4390              | Other                                      | \$0.00                                | \$2,397.00                      | \$0.00                                | -100%  | \$0.00                                   |
| 4391              | Solar Operator Costs                       | \$10,000.00                           | \$9,461.00                      | \$7,000.00                            | -26%   | \$6.55                                   |
| 4392              | Net Meter Utility Credit (Negative Amount) | \$-10,000.00                          |                                 |                                       |  | ·  |
| 4300              | TOTAL UTILITIES                            | \$96,500.00                           | \$91,576.00                     | \$99,501.00                           | 8.7%   | \$93.16                                  |

Consolidated Budget (400-1) for all state-aided 667 (Elderly), 200 (family), and 705 (scattered site family) developments owned by Dracut Housing Authority, except as noted for separate budgets on the following pages.

## **EXPENSES**

| LAFLINGLS | 1                                   | 1            | <u> </u>     |              |             | 2222 - 11    |
|-----------|-------------------------------------|--------------|--------------|--------------|-------------|--------------|
|           |                                     | 2019         | 2019 Actual  | 2020         | % Change    | 2020 Dollars |
|           |                                     | Approved     | Amounts      | Approved     | from 2019   | Budgeted per |
| Account   |                                     | Expense      | Spent        | Expense      | Actual to   | Unit per     |
| Number    | Account Class                       | Budget       |              | Budget       | 2020 Budget | Month        |
| 4410      | Maintenance Labor                   | \$75,481.00  | \$80,745.00  | \$77,225.00  | -4.4%       | \$72.31      |
| 4420      | Materials & Supplies                | \$17,000.00  | \$19,305.00  | \$22,000.00  | 14%         | \$20.60      |
| 4430      | Contract Costs                      | \$125,000.00 | \$119,205.00 | \$125,000.00 | 4.9%        | \$117.04     |
| 4400      | TOTAL MAINTENANCE                   | \$217,481.00 | \$219,255.00 | \$224,225.00 | 2.3%        | \$209.95     |
| 4510      | Insurance                           | \$15,369.00  | \$15,169.00  | \$17,347.00  | 14.4%       | \$16.24      |
| 4520      | Payment in Lieu of Taxes            | \$10,700.00  | \$10,700.00  | \$10,700.00  | 0%          | \$10.02      |
| 4540      | Employee Benefits                   | \$71,667.00  | \$71,931.00  | \$79,953.00  | 11.2%       | \$74.86      |
| 4541      | Employee Benefits - GASB 45         | \$0.00       | \$-3,808.00  | \$0.00       | -100%       | \$0.00       |
| 4542      | Pension Expense - GASB 68           | \$0.00       | \$0.00       | \$0.00       | 0%          | \$0.00       |
| 4570      | Collection Loss                     | \$0.00       | \$8,689.00   | \$0.00       | -100%       | \$0.00       |
| 4571      | Collection Loss - Fraud/Retroactive | \$0.00       | \$1,948.00   | \$0.00       | -100%       | \$0.00       |
| 4580      | Interest Expense                    | \$0.00       | \$0.00       | \$0.00       | 0%          | \$0.00       |
| 4590      | Other General Expense               | \$0.00       | \$0.00       | \$0.00       | 0%          | \$0.00       |
| 4500      | TOTAL GENERAL EXPENSES              | \$97,736.00  | \$104,629.00 | \$108,000.00 | 3.2%        | \$101.12     |
| 4610      | Extraordinary Maintenance           | \$33,500.00  | \$29,069.00  | \$54,600.00  | 87.8%       | \$51.12      |
| 4611      | Equipment Purchases - Non           | \$4,000.00   | \$1,996.00   | \$9,000.00   | 350.9%      | \$8.43       |
|           | Capitalized                         |              |              |              |             |              |
| 4612      | Restricted Reserve Expenditures     | \$0.00       | \$0.00       | \$0.00       | 0%          | \$0.00       |
| 4715      | Housing Assistance Payments         | \$0.00       | \$0.00       | \$0.00       | 0%          | \$0.00       |
| 4801      | Depreciation Expense                | \$0.00       | \$179,490.00 | \$0.00       | -100%       | \$0.00       |
| 4600      | TOTAL OTHER EXPENSES                | \$37,500.00  | \$210,555.00 | \$63,600.00  | -69.8%      | \$59.55      |
| 4000      | TOTAL EXPENSES                      | \$545,222.00 | \$718,960.00 | \$596,080.00 | -17.1%      | \$558.13     |

Consolidated Budget (400-1) for all state-aided 667 (Elderly), 200 (family), and 705 (scattered site family) developments owned by Dracut Housing Authority, except as noted for separate budgets on the following pages.

#### SUMMARY

| SUIVIIVIAKI       | <u> </u>                              |                            |                        |                            |   |  |
|-------------------|---------------------------------------|----------------------------|------------------------|----------------------------|---|--|
| Account<br>Number | Account Class                         | 2019<br>Approved<br>Budget | 2019 Actual<br>Amounts | 2020<br>Approved<br>Budget | % Change<br>from 2019<br>Actual to<br>2020 Budget | 2020 Dollars Budgeted per Unit per Month |
| 3000              | TOTAL REVENUE                         | \$557,953.00               | \$561,307.00           | \$630,547.00               | 12.3%   | \$590.40                                 |
| 4000              | TOTAL EXPENSES                        | \$545,222.00               | \$718,960.00           | \$596,080.00               | -17.1%  | \$558.13                                 |
| 2700              | NET INCOME (DEFICIT)                  | \$12,731.00                | \$-157,653.00          | \$34,467.00                | -121.9%   | \$32.27                                  |
| 7520              | Replacements of Equip Capitalized     | \$0.00                     | \$0.00                 | \$0.00                     | 0%  | \$0.00                                   |
| 7540              | Betterments & Additions - Capitalized | \$0.00                     | \$0.00                 | \$0.00                     | 0%  | \$0.00                                   |
| 7500              | TOTAL NONOPERATING EXPENDITURES       | \$0.00                     | \$0.00                 | \$0.00                     | 0%  | \$0.00                                   |
| 7600              | EXCESS REVENUE OVER EXPENSES          | \$12,731.00                | \$-157,653.00          | \$34,467.00                | -121.9%   | \$32.27                                  |

|         | Hanson Glen                          |              |              |              |             |              |
|---------|--------------------------------------|--------------|--------------|--------------|-------------|--------------|
| REVENUE |                                      |              |              |              |             |              |
|         |                                      | 2019         |              | 2020         | % Change    | 2020 Dollars |
|         |                                      | Approved     | 2019 Actual  | Approved     | from 2019   | Budgeted per |
| Account |                                      | Revenue      | Amounts      | Revenue      | Actual to   | Unit per     |
| Number  | Account Class                        | Budget       | Received     | Budget       | 2020 Budget | Month        |
| 3110    | Shelter Rent - Tenants               | \$432,564.00 | \$439,250.00 | \$453,924.00 | 3.3%        | \$472.84     |
| 3111    | Shelter Rent - Tenants -             | \$0.00       | \$0.00       | \$0.00       | 0%          | \$0.00       |
|         | Fraud/Retroactive                    |              |              |              |             |              |
| 3115    | Shelter Rent - Federal Section 8     | \$328,716.00 | \$314,595.00 | \$306,396.00 | -2.6%       | \$319.16     |
| 3190    | Nondwelling Rentals                  | \$0.00       | \$0.00       | \$0.00       | 0%          | \$0.00       |
| 3400    | Administrative Fee - MRVP            | \$0.00       | \$0.00       | \$0.00       | 0%          | \$0.00       |
| 3610    | Interest on Investments -            | \$3,700.00   | \$4,114.00   | \$4,000.00   | -2.8%       | \$4.17       |
|         | Unrestricted                         |              |              |              |             |              |
| 3611    | Interest on Investments - Restricted | \$0.00       | \$0.00       | \$0.00       | 0%          | \$0.00       |
| 3690    | Other Revenue                        | \$2,500.00   | \$2,671.00   | \$3,000.00   | 12.3%       | \$3.13       |
| 3691    | Other Revenue - Retained             | \$37,000.00  | \$49,598.00  | \$46,000.00  | -7.3%       | \$47.92      |
| 3692    | Other Revenue - Operating Reserves   | \$0.00       | \$0.00       | \$0.00       | 0%          | \$0.00       |
| 3693    | Other Revenue - Energy Net Meter     | \$0.00       | \$0.00       | \$0.00       | 0%          | \$0.00       |
| 3801    | Operating Subsidy - DHCD (4001)      | \$0.00       | \$0.00       | \$0.00       | 0%          | \$0.00       |
| 3802    | Operating Subsidy - MRVP Landlords   | \$0.00       | \$0.00       | \$0.00       | 0%          | \$0.00       |
| 3803    | Restricted Grants Received           | \$0.00       | \$0.00       | \$0.00       | 0%          | \$0.00       |
| 3920    | Gain/Loss From Sale/Disp. of Prop.   | \$0.00       | \$0.00       | \$0.00       | 0%          | \$0.00       |
| 3000    | TOTAL REVENUE                        | \$804,480.00 | \$810,228.00 | \$813,320.00 | 0.4%        | \$847.21     |

|          | Hanson Glen                        |              |              |              |             |              |
|----------|------------------------------------|--------------|--------------|--------------|-------------|--------------|
| EXPENSES | <b>5</b>                           | _            |              |              |             |              |
|          |                                    | 2019         | 2019 Actual  | 2020         | % Change    | 2020 Dollars |
|          |                                    | Approved     | Amounts      | Approved     | from 2019   | Budgeted per |
| Account  |                                    | Expense      | Spent        | Expense      | Actual to   | Unit per     |
| Number   | Account Class                      | Budget       |              | Budget       | 2020 Budget | Month        |
| 4110     | Administrative Salaries            | \$94,616.00  | \$96,856.00  | \$96.618.00  | -0.2%       | \$100.64     |
| 4120     | Compensated Absences               | \$0.00       | \$3,269.00   | \$0.00       | -100%       | \$0.00       |
| 4130     | Legal                              | \$7,000.00   | \$1,166.00   | \$7.000.00   | 500.3%      | \$7.29       |
| 4140     | Members Compensation               | \$0.00       | \$0.00       | \$0.00       | 0%          | \$0.00       |
| 4150     | Travel & Related Expenses          | \$1,107.00   | \$413.00     | \$830.00     | 101%        | \$0.86       |
| 4170     | Accounting Services                | \$6,440.00   | \$6,529.00   | \$6.752.00   | 3.4%        | \$7.03       |
| 4171     | Audit Costs                        | \$5,950.00   | \$2,621.00   | \$5.950.00   | 127%        | \$6.20       |
| 4180     | Penalties & Interest               | \$0.00       | \$0.00       | \$0.00       | 0%          | \$0.00       |
| 4190     | Administrative Other               | \$16,151.00  | \$15,129.00  | \$16.954.00  | 12.1%       | \$17.66      |
| 4191     | Tenant Organization                | \$250.00     | \$150.00     | \$0.00       | -100%       | \$0.00       |
| 4100     | TOTAL ADMINISTRATION               | \$131,514.00 | \$126,133.00 | \$134,104.00 | 6.3%        | \$139.69     |
| 4310     | Water                              | \$30,000.00  | \$30,341.00  | \$32,000.00  | 5.5%        | \$33.33      |
| 4320     | Electricity                        | \$180,000.00 | \$172,860.00 | \$180,000.00 | 4.1%        | \$187.50     |
| 4330     | Gas                                | \$0.00       | \$0.00       | \$0.00       | 0%          | \$0.00       |
| 4340     | Fuel                               | \$0.00       | \$0.00       | \$0.00       | 0%          | \$0.00       |
| 4360     | Energy Conservation                | \$0.00       | \$0.00       | \$0.00       | 0%          | \$0.00       |
| 4390     | Other                              | \$0.00       | \$70.00      | \$0.00       | -100%       | \$0.00       |
| 4391     | Solar Operator Costs               | \$51,000.00  | \$64,489.00  | \$51,000.00  | -20.9%      | \$53.13      |
| 4392     | Net Meter Utility Credit (Negative | \$-51,000.00 | \$-64,489.00 | \$-51,000.00 | -20.9%      | \$-53.12     |
|          | Amount)                            |              |              |              |             |              |
| 4300     | TOTAL UTILITIES                    | \$210,000.00 | \$203.271.00 | \$212,000.00 | 4.3%        | \$220.83     |

|          | Hanson Glen                              |              |              |              |            |                          |
|----------|--|--------------|--------------|--------------|------------|--------------------------|
| EXPENSES | 3  |              |              |              |            |                          |
|          |  | 2019         | 2019 Actual  | 2020         | % Change   | 2020 Dollars<br>Budgeted |
|          |  | Approved     | Amounts      | Approved     | from 2019  | per Unit per             |
| Account  |  | Expense      | Spent        | Expense      | Actual to  | Month                    |
| Number   | Account Class                            | Budget       |              | Budget       | 2020 Spent |                          |
| 4410     | Maintenance Labor                        | \$67,354.00  | \$72.670.00  | \$70.023.00  | -3.6%      | \$72.94                  |
| 4420     | Materials & Supplies                     | \$16,000.00  | \$17.320.00  | \$20,000.00  | 15.5%      | \$20.83                  |
| 4430     | Contract Costs                           | \$60,000.00  | \$49.086.00  | \$60,000.00  | 22.2%      | \$62.50                  |
| 4400     | TOTAL MAINTENANCE                        | \$143,005.00 | \$139.076.00 | \$150.023.00 | 7.9%       | \$156.28                 |
| 4510     | Insurance                                | \$15,363.00  | \$15,694.00  | \$16,877.00  | 7.5%       | \$17.58                  |
| 4520     | Payment in Lieu of Taxes                 | \$0.00       | \$0.00       | \$0.00       | 0%         | \$0.00                   |
| 4540     | Employee Benefits                        | \$90,789.00  | \$89.763.00  | \$98,143.00  | 9.3%       | \$102.23                 |
| 4541     | Employee Benefits - GASB 45              | \$0.00       | \$-4.663.00  | \$0.00       | -100%      | \$0.00                   |
| 4542     | Pension Expense - GASB 68                | \$0.00       | \$0.00       | \$0.00       | 0%         | \$0.00                   |
| 4570     | Collection Loss                          | \$0.00       | \$0.00       | \$0.00       | 0%         | \$0.00                   |
| 4571     | Collection Loss - Fraud/Retroactive      | \$0.00       | \$0.00       | \$0.00       | 0%         | \$0.00                   |
| 4580     | Interest Expense                         | \$60,864.00  | \$11.029.00  | \$60,864.00  | 451.9%     | \$63.40                  |
| 4590     | Other General Expense                    | \$0.00       | \$0.00       | \$0.00       | 0%         | \$0.00                   |
| 4500     | TOTAL GENERAL EXPENSES                   | \$167,016.00 | \$111.823.00 | \$175,884.00 | 57.3%      | \$183.21                 |
| 4610     | Extraordinary Maintenance                | \$17,000.00  | \$26.692.00  | \$27,000.00  | 1.2%       | \$28.13                  |
| 4611     | Equipment Purchases - Non<br>Capitalized | \$3,000.00   | \$703.00     | \$3.000.00   | 326.7%     | \$3.13                   |
| 4612     | Restricted Reserve Expenditures          | \$0.00       | \$0.00       | \$0.00       | 0%         | \$0.00                   |
| 4715     | Housing Assistance Payments              | \$0.00       | \$0.00       | \$0.00       | 0%         | \$0.00                   |
| 4801     | Depreciation Expense                     | \$0.00       | \$114.240.00 | \$0.00       | -100%      | \$0.00                   |
| 4600     | TOTAL OTHER EXPENSES                     | \$20,000.00  | \$141.635.00 | \$30,000.00  | -78.8%     | \$31.25                  |
| 4000     | TOTAL EXPENSES                           | \$671,535.00 | \$721.938.00 | \$702,013.00 | -2.8%      | \$731.26                 |

|         |                                       |              | Hanson Glen  |              |             |              |
|---------|---------------------------------------|--------------|--------------|--------------|-------------|--------------|
| SUMMAR  | Υ                                     |              |              |              |             |              |
|         |                                       |              |              |              |             | 2020         |
|         |                                       |              |              |              | % Change    | Dollars      |
|         |                                       | 2019         | 2019 Actual  | 2020         | from 2019   | Budgeted     |
| Account |                                       | Approved     | Amounts      | Approved     | Actual to   | per Unit per |
| Number  | Account Class                         | Budget       |              | Budget       | 2020 Budget | Month        |
| 3000    | TOTAL REVENUE                         | \$804,480.00 | \$810.228.00 | \$813.320.00 | 0.4%        | \$847.21     |
| 4000    | TOTAL EXPENSES                        | \$671,535.00 | \$721.938.00 | \$702.013.00 | -2.8%       | \$731.26     |
| 2700    | NET INCOME (DEFICIT)                  | \$132,945.00 | \$88.290.00  | \$111.307.00 | 26.1%       | \$115.94     |
| 7520    | Replacements of Equip Capitalized     | \$40,000.00  | \$39.909.00  | \$0.00       | -100%       | \$20.83      |
| 7540    | Betterments & Additions - Capitalized | \$160,000.00 | \$92.137.00  | \$20.000.00  | -78.3%      | \$0.00       |
| 7500    | TOTAL NONOPERATING                    | \$200,000.00 | \$132.046.00 | \$20.000.00  | -84.9%      | \$20.83      |
|         | EXPENDITURES                          |              |              |              |             |              |
| 7600    | EXCESS REVENUE OVER EXPENSES          | \$-67,055.00 | \$-43.756.00 | \$91.307.00  | -308.7%     | \$95.11      |

## **Explanation of Budget Accounts**

The following explains how each of the line items is to be prepared.

- <u>3110</u>: <u>Shelter Rent:</u> The shelter rent projection should be based on the current rent roll plus anticipated changes expected from annual rent re-determinations or as a result of regulatory amendments.
- 3111: Shelter Rent Tenants Fraud/Retroactive: This account should be used for the reporting of total rent receipts from residents due to unreported income. These are often called fraud or retroactive balances. In cases where deficit LHAs discover, pursue cases, and have entered into a written fraud/retroactive repayment agreement with a present or former tenant who did not report income, the LHA will be allowed to retain two-thirds of the funds recovered. One third of the total dollar amount recovered should be included in the LHA's quarterly or year-end Operating Statement as Shelter Rent, account #3111, and two-thirds of this total dollar amount should be included in Other Revenue-Retained, account #3691.
- <u>3115</u>: Shelter Rent Section 8: This account applies only to those developments receiving support through the federal government's Housing and Urban Development (HUD) Section 8 New Construction and/or Substantial Rehab Programs.
- <u>3190: Non-Dwelling Rental:</u> This account should be credited with the rents, other than tenants rents reported in line 3110 and 3115, including charges for utilities and equipment, billed to lessees of non-dwelling facilities as well as apartments rented for non-dwelling purposes, such as social service programs.
- <u>3400:</u> Administrative Fee- MRVP/AHVP: This account should be credited with Administrative Fees to be received for the MRVP/AHVP Program. The MRVP/AHVP administrative fee is \$40.00 per unit per month, as of July 1, 2019.
- <u>3610: Interest on Investments Unrestricted:</u> This account should be credited with interest earned on unrestricted administrative fund investments.
- <u>3611: Interest on Investments Restricted:</u> This account should be credited with interest earned on restricted administrative fund investments. For example, an LHA may receive a grant whose use is restricted to a specific purpose, and the interest income earned on that grant may also be restricted to the same purpose.
- <u>3690: Other Operating Revenues</u>: This account should be credited with income from the operation of the project that cannot be otherwise classified. Income credits to this account include, but are not limited to, penalties for delinquent payments, rental of equipment, charges for use of community space, charges to other projects or programs for the use of central office management and maintenance space, commissions and profits from vending machines, including washing machines, and certain charges to residents for additional services, materials, and/or repairs of damage caused by neglect or abuse in accordance with the Department's regulations on lease provisions.
- <u>3691: Other Revenue Retained</u>: This account should be credited with certain miscellaneous revenue to be <u>retained</u> by the LHA, and which is not used to reduce the amount of operating subsidy the LHA is due. The most common examples for this account is receipts for the rental of roof antennas to cell phone providers and net meter credits earned on electricity bills from Net Meter Power Purchase Agreements (PPA's). Generally, surplus LHAs may retain 100% of these savings and deficit LHAs may retain 25% of the savings, with

Standard Account Explanations

the 75% balance used to offset its need for operating subsidy. However, for the period 7/1/16 through 6/30/19, all deficit LHAs may keep 100% of the net meter credit savings.

<u>3692: Other Revenue - Operating Reserves:</u> This account should be credited with funds that LHAs plan to utilize from their operating reserve accounts in excess of the Allowable Non-Utility Expense Level (ANUEL). To be approvable, LHA must maintain the DHCD prescribed operating reserve minimum level after deducting the amount budgeted. The only exception to this is when the expenses are for health and safety issues.

3693: Other Revenue — Net Meter: This account should be normally be credited with 75% of the total net meter credit savings realized by a deficit LHA, while surplus LHAs with net meter credit savings would enter \$0 here. Savings are calculated as the value of the net meter credits appearing on the LHA's electric bills (or, in some cases, paid in cash to the LHA by their utility company), minus the cost of the payments made to the solar power developer under their Power Purchase Agreement (PPA). Deficit LHAs normally may retain 25% of the savings. That amount should be included as Other Revenue — Retained on line #3691. However, please note that for the period 7/1/16 through 6/30/19 all LHAs may retain 100% of their total net meter credit savings, and should report those savings as Other Revenue — Retained on line #3691

<u>3801:</u> Operating Subsidy – DHCD (400-1): This account represents all state-funded operating subsidy to be received and or to be earned for the fiscal year. At the end of each fiscal year, this account will be adjusted in the operating statement to equal the actual subsidy earned by the LHA.

#### 3802: Operating Subsidy – MRVP/AHVP Landlords:

The credit balance in this account represents the anticipated total receipts from DHCD during the fiscal year for housing assistance payments to landlords. At the end of each fiscal year this account will be adjusted to equal the actual subsidy earned.

3920: Gain/Loss from Sale or Disposition of Property (Capitalized or Non-Capitalized): The debit or credit balance of this account represents the following items: a) Cash proceeds from the sale of property that was either: 1) non-capitalized; or 2) capitalized and has been fully depreciated, and b) Realized gain or loss from the sale or disposition of capitalized properly that has not been fully depreciated.

<u>4110:</u> Administrative Salaries: This account should be charged with the gross salaries of LHA personnel engaged in administrative duties and in the supervision, planning, and direction of maintenance activities and operating services during the operations period. It should include the salaries of the executive director, assistant executive director, accountants, accounting clerks, clerks, secretaries, project managers, management aides, purchasing agents, engineers, draftsmen, maintenance superintendents, and all other employees assigned to administrative duties.

<u>4120:</u> Compensated Absences: The debit balance in this account represents the actual cost incurred during the fiscal year for vacation, paid holidays, vested sick leave and earned compensatory time. This account includes both the direct compensated absences cost and associated employer payroll expenses (employment taxes, pension cost, etc.).

<u>4130:</u> <u>Legal Expense:</u> This account should be charged with retainers and fees paid to attorneys for legal services relating to the operation of the projects.

- 4140: Compensation to Authority Members: A local authority may compensate its members for performance of their duties and such other services as they may render to the authority in connection with its Chapter 200 development(s). Compensation for any other program is not authorized. Because of this, LHAs must base such compensation only on the actual rent receipts for these developments plus a prorated share of other operating receipts of funds on a per unit basis. The precise amount that members may be compensated is defined by statute to a maximum of \$40 per member per day, and \$50 for the chairperson per day. The total of all compensation to all board members is not to exceed two percent (2%) of actual gross income of Chapter 200 developments in any given year, consistent with the approved budget amount. In no case shall the payment of compensation exceed \$12,500 annually for the chairperson, or \$10,000 for any member other than the chairperson. Please note the statute requires the member to perform housing authority business in order to receive compensation.
- <u>4150:</u> Travel and Related Expense: Legitimate travel expenses incurred by board members and staff in the discharge of their duties for any **state-aided program** are reimbursable from this account, as consistent with Department policy.
- <u>4170</u>: <u>Contractual Accounting Services</u>: Fees for accounting services that are provided routinely and are contracted for on an annual basis. Only accounting services performed on a contractual basis (fee accountant) should be included in this item. Full or part-time LHA accounting staff that provides routine accounting services should be included in Account 4110, Administrative Salaries.
- <u>4171:</u> Audit Costs: This account includes the state program's prorated share of audit fees paid to an Independent Public Accountant (IPA). The procurement of an IPA is necessary to satisfy the Federal Government's audit requirements. Costs for these services should be shared with all state and federal programs of LHA. **Audit costs are to be absorbed within the ANUEL.** The new Agreed Upon procedures (AUP) audit costs for state-assisted public housing programs should also be included in this account.
- <u>4180:</u> <u>Penalties and Interest:</u> Any expenses incurred from penalties, fees, and interest paid on delinquent accounts shall be included in this line item.
- <u>4190:</u> Administrative Other: This account is provided for recording the cost of administrative items for which no specific amount is prescribed in this 4100 group of accounts. It includes, but is not limited to, the cost of such items as: reports and accounting forms; stationery and other office supplies; postage; telephone services; messenger service; rental of office space; advertising for bids; publications; membership dues; collection agency & court costs, training costs; management fees, and fiscal agent fees.
- 4191: Tenant Organization: LTO Funding by the LHA. Upon request the LHA shall fund all LTOs in a city or town at the annual rate of \$6.00 per state-aided public housing unit occupied or available for occupancy by residents represented by such LTO(s) or an annual total of \$500.00 prorated among all such LTO(s), whichever is more. For more information on the creation and funding of LTOs see 760 CMR 6.09.

Authorities which operate computer learning centers, which are funded by the state consolidated budget or by other sources (which are typically recorded in line #3691 as "Other Revenue Retained", should budget the cost of the centers on this line.

<u>4310:</u> Water: This account should be charged with the cost of water and sewer charges purchased for all purposes.

<u>4320: Electricity</u>: This account should be charged with the total cost of electricity purchased for all purposes. Many LHAs have entered into Net Meter Credit Power Purchase Agreements (PPA's). In these deals, an LHA executes a contract with a solar power developer who constructs and owns an off- site solar electricity-generating site. In exchange for contracting to purchase a percentage of the solar power produced, the LHA receives a credit on its utility electric bill for each KWH purchased or in some cases receives a direct cash payment from their utility company. Please ensure that the amount charged to this account is the total cost of electricity BEFORE any reductions due to the receipt of net meter credits.

<u>4330:</u> Gas: This account should be charged with the cost of gas (natural, artificial, or liquefied) purchased for all purposes.

<u>4340:</u> Fuel: This account should be charged with the cost of coal, fuel oil, steam purchased, and any other fuels (except electricity and gas) used in connection with Local Housing Authority operation of plants for the heating of space or water supplied to tenants as a part of rent.

<u>4360:</u> Energy Conservation: This account is to be charged with costs incurred for energy conservation measures.

<u>4390:</u> Other <u>Utilities:</u> This account should be charged with the cost of utilities which are not provided for in accounts 4310 through 4360.

<u>4391: Solar Operator Costs:</u> Many LHAs have entered into Net Meter Credit Power Purchase Agreements (PPA's). In these deals, an LHA executes a contract with a solar power developer who constructs and owns an off-site solar electricity-generating site. The LHA makes regular (usually monthly) payments to the developer for its contracted share of the solar electricity produced by the site. Those payments should be entered in this account.

4392: Net Meter Utility Credit (Negative Amount): As noted in account #4391 above, many LHAs have executed Net Meter Credit Power Purchase Agreements (PPA's). In exchange for contracting to purchase a percentage of the solar power produced, the LHA receives a credit on its utility electric bill for each KWH purchased from the developer, which reduces the balance on its electric bill, or, in some cases, the credits are paid in cash to the LHA by the utility company. The total gross amount of the net meter credits that appear on the LHA's utility bills should be carried in this account and entered as a negative number. In cases where credits are paid in cash to the Host LHA, the net balance after paying out the amounts due the participating housing authorities, should also be carried in this account and entered as a negative number.

<u>4410: Maintenance Labor:</u> This account should be charged with the gross salaries and wages, or applicable portions thereof, for LHA personnel engaged in the routine maintenance of the project.

<u>4420:</u> Materials & Supplies: This account should be charged with the cost of materials, supplies, and expendable equipment used in connection with the routine maintenance of the project. This includes the operation and maintenance of automotive and other movable equipment, and the cost of materials, supplies, and expendable equipment used in connection with operating services such as janitorial services, elevator services, extermination of rodents and household pests, and rubbish and garbage collection.

<u>4430: Contract Costs:</u> This account should be charged with contract costs (i.e. the cost of services for labor, materials, and supplies furnished by a firm or by persons other than Local Authority employees) incurred in connection with the routine maintenance of the project, including the maintenance of automotive and other movable equipment. This account should also be charged with contract costs incurred in connection with such operating services as janitorial services, fire alarm and elevator service, extermination of rodents and household pests, rubbish and garbage collection, snow removal, landscape services, oil burner maintenance, etc.

<u>4510</u>: <u>Insurance</u>: <u>Includes the total amount of premiums charged all forms of insurance. Fire and extended coverage, crime, and general liability are handled by DHCD on a statewide basis. All other necessary insurance policies include: Workers' Compensation, boiler, vehicle liability and owner, etc.</u>

#### 4520: Payments in Lieu of Taxes:

This account should be charged with all payments in lieu of taxes accruing to a municipality or other local taxing body.

<u>4540</u>: Employee Benefits: This account should be charged with local housing authority contributions to employee benefit plans such as pension, retirement, and health and welfare plans. It should also be charged with administrative expenses paid to the State or other public agencies in connection with a retirement plan, if such payment is required by State Law, and with Trustee's fees paid in connection with a private retirement plan, if such payment is required under the retirement plan contract.

Employee benefits are based upon a given percentage of the total payroll; therefore, the total amount approved in this account will be based on the approved budgeted salaries representing the state's fair share.

<u>4541</u>: Employee Benefits - GASB 45: This line covers "Other Post-Employment Benefits" (OPEB). Of the total benefits offered by employers to attract and retain qualified employees, some benefits, including salaries and active-employee healthcare are taken while the employees are in active service, whereas other benefits, including post-employment healthcare and other OPEB are taken after the employees' services have ended. Nevertheless, both types of benefits constitute compensation for employee services. In accordance with required accounting practices, this amount is not projected in the budget (and is therefore blank) but the estimated future costs of this item is carried in the operating statement.

<u>4542: Pension Expense – GASB 68:</u> The primary objective of GASB 68 Statement is to improve accounting and financial reporting for pension costs. It also improves information provided by state and local governmental employers about financial support for pensions that is provided by other entities. As with account 4541 above, in accordance with required accounting practices, this amount is not projected in the budget (and is therefore blank) but the estimated future costs of this item is carried in the operating statement.

<u>4570:</u> Collection Loss: The balance in this account represents the estimated expense to cover unexpected losses for tenant rents. Note: Do not include losses from fraud/retroactive balances here. Report them in Account 4571 – Collection Loss – Fraud/Retroactive.

<u>4571:</u> Collection Loss – Fraud/Retroactive: The balance in this account represents the estimated expense to cover unexpected losses for tenant rents due to unreported income, i.e. fraud/retroactive balances.

<u>4580</u>: Interest Expense: The debit balance in this account represents the interest expense paid and accrued on loans and notes payable. This debt can be from operating borrowings or capital borrowings.

<u>4590:</u> Other General Expense: This account represents the cost of all items of general expenses for which no specific account is prescribed in the general group of accounts.

4610: Extraordinary Maintenance – Non-Capitalized: This account should be debited with all *costs* (labor, materials and supplies, expendable equipment (such as many tools or routine repair parts), and contract work) of repairs, replacements (but not replacements of non-expendable equipment), and rehabilitation of such a substantial nature that the work is clearly not a part of the routine maintenance and operating program. The items charged to this account should not increase the useful life or value of the asset being repaired. These items are not capitalized and are not added as an increase to fixed assets at the time of completion. Nor are these items depreciated. An example of this would be scheduled repainting of apartments.

<u>4611:</u> Equipment Purchases – Non-Capitalized: This account should be debited with the costs of equipment that does not meet the LHA's criteria for capitalization. Because these items are being expended when paid, they should not be categorized as a fixed asset and therefore will not be depreciated. These items include stoves, refrigerators, small tools, most computers and software, etc.

The budget is a planning tool and as our portfolio ages it is essential that LHAs evaluate their properties annually and plan for extraordinary maintenance. To that end DHCD very strongly recommends that for all 400-1 operating budgets, depending on the age of the portfolio and condition, LHAs spend between \$100 and \$500 a year per unit in Extraordinary Maintenance, Equipment Purchases, Replacement of Equipment, and Betterments & Additions to ensure that the aging public housing stock is preserved.

<u>4715</u>: Housing Assistance Payments: This account should be debited with all housing assistance payments paid to landlords for the MRVP program on a monthly basis.

<u>4801:</u> <u>Depreciation Expense:</u> This account should be debited with annual fixed asset depreciation expenses as determined by the LHA's capitalization policy.

<u>7520</u>: Replacement of Equipment – Capitalized: This account should be debited with the acquisition cost (only the net cash amount) of non-expendable equipment purchased as a replacement of equipment of substantially the same kind. These items, such as vehicles, computers, or furniture, meet the LHA's criteria for capitalization and will also be added to fixed assets and therefore depreciated over the useful life.

<u>7540</u>: Betterments & Additions — Capitalized: This account should be debited with the acquisition cost (only the net cash amount) of non-expendable equipment and major non-routine repairs that are classified as a betterment or addition. These items meet the LHA's criteria for capitalization and will also be added to fixed assets and therefore depreciated over the useful life of the asset. Examples are: major roof replacement, structural repairs such as siding, or major paving work.

In accordance with GAAP accounting, inventory purchases (Replacement of Equipment and Betterments & Additions) are distinguished between capitalized and non-capitalized items. Any inventory or equipment purchase greater than \$5,000 is required by DHCD to be capitalized, inventoried and depreciated. Any inventory or equipment purchase costing \$1,000 to \$4,999 should be inventoried by LHA staff for control

Annual Plan
Operating Budget

Standard Account Explanations

purposes only but is not subject to capitalization or depreciation, it is, however, required to be expensed when the items are paid for. An LHA's inventory listing should include both capitalized and non-capitalized items of \$1,000 and more, as well as all refrigerators and stoves of any value. All items that appear on the inventory listing should be tagged with a unique identification number, and all refrigerators and stoves (regardless of value) should be tagged. LHAs may adopt a capitalization policy that capitalizes inventory purchases at a lesser amount than the \$5,000 requirement (i.e. \$1,000 - \$4,999); however, no capitalization policy can have an amount higher than \$5,000. Any inventory or equipment purchases costing \$0 to \$999 are to be expensed when paid for.

Narrative Responses to the Performance Management Review (PMR) Findings

The Performance Management Review conducted by the Department of Housing and Community Development (DHCD) for the 2019 LHA fiscal year resulted in the following ratings. Criteria which received a 'Corrective Action' rating show both a reason for the rating and a response by the LHA. The reason indicates Dracut Housing Authority's understanding of why they received the rating, while the responses describe their goals and the means by which they will meet or improve upon the performance-based assessment standards established by DHCD in the PMR. When the PMR rating is 'Operational Guidance', the LHA may have responded, but was not required to.

**Category: Management** 

Criterion: Occupancy Rate - the percentage of units that are occupied on monthly report.

Rating: No Findings

Criterion: Tenant Accounts Receivable (TAR) - the percentage of uncollected rent and related charges owed by tenants to the local housing authority (LHA), out of the total amount of rent and related costs charged to tenants.

Rating: Corrective Action

Reason: On 2/24/20 I responded to Joyce Taylor in regards to this corrective action. We were rated with corrective action for the 705 program. This PMR report does not reflect the five residents that are under court agreements for repayment. The total amount in arrearage for these 5 residents is \$9,691.00. All of them on court ordered agreements. The DHA utilizes HAB software and I have been informed that there is no way to report on HAB when a resident is under a court agreement. I am requesting that DHCD utilize this information to reissue an action under TAR Section of the PMR.

Response: The DHA is now submitting an excel spread sheet on these five residents to the fee accountant.

Criterion: Certifications and Reporting Submissions - timely submission of statements and

certifications

Rating: Operational Guidance

Reason: There has been some late reporting on my part. I am well aware of this and it will not be an issue in the future.

Response: We have ensured that there will be no late submittals in the future.

Criterion: Completion of mandatory online board member training

Rating: No Findings

**Category: Financial** 

Criterion: Adjusted Net Income - a measure of overspending or underspending.

Rating: No Findings

Criterion: Current Operating Reserve as a percentage of total maximum reserve level.

Rating: No Findings

#### **Category: Capital Planning**

Criterion: Capital Improvement Plan (CIP) submitted on time.

Rating: No findings

Criterion: Timely spending of capital funds awarded under the Formula Funding program

Rating: Operational Guidance

Reason: The DHA will ensure that benchmarks are met. One of our large capital projects is

just beginning the architectural process.

Response: The DHA will ensure that capital spending is timely.

#### Category: Facility Management - Health & Safety

Criterion: Health and Safety Violations

DHCD has observed conditions at the LHA's developments and reported the following health and safety violations. The LHA has certified the number of corrected violations in each category.

|                                | Number of violations cited | Number of violations corrected |
|--------------------------------|----------------------------|--------------------------------|
| Maintenance related violations | 0                          | 0                              |
| Tenant related violations      | 0                          | 0                              |

#### **Category: Facility Management - Inspections**

Criterion: LHA Conducted 100% of the Unit Inspections.

Rating: No Findings

Criterion: Inspection reports noted 100% of the necessary repairs in each unit.

Rating: No Findings

Criterion: 100% of inspection-related work orders were generated.

Rating: No Findings

Criterion: Work order system identifies, tracks, and can produce reports for inspection work orders.

Rating: No Findings

Criterion: Inspection work orders were completed within 30 calendar days from the date of inspection, OR if cacnnot be completed with 30 calendar days, are added to the Deferred Maintenance Plan or included in the Capital Improvement Plan in the case of qualifying capital repairs (unless health/safety issue).

Rating: No Findings

#### Category: Facility Management - Work Order System

Criterion: Emergency work orders defined per Property Management Guide, identified, tracked,

Annual Plan 2021

reportable.

Rating: No Findings

Criterion: Emergency work orders initiated within 24-48 hours.

Rating: No Findings

Criterion: Vacancy work orders identified, tracked and reportable.

Rating: No Findings

Criterion: Vacancy work orders were completed within 30 calendar days or if not completed within

that timeframe, LHA has a waiver.

Rating: No Findings

Criterion: Comprehensive Preventive Maintenance Program exists & preventive work orders

identified, tracked, and reportable.

Rating: No Findings

Criterion: Routine work orders should be identified, tracked, reportable and competed regularly.

Rating: No Findings

Criterion: Requested work orders identified, tracked and reportable.

Rating: No Findings

Criterion: Requested work orders were completed in 14 calendar days from the date of tenant request or it not ocmpleted within that timeframe (and not a health or safety issue), the task was added and completed in a timely manner as a part of the Deferred Maintenance Plan and/or CIP.

Rating: No Findings

#### **Category: Facility Management - Emergency Response System:**

Criterion: Housing authorities has 24 Hour Emergency Response System, Distributed Emergency

Definition to Residents, Staff, and Answering Service (if applicable).

Rating: No Findings

# **Explanation of PMR Criteria Ratings**

| CRITERION                                      | DESCRIPTION   |
|--|---|
| Management                                     |   |
| Occupancy Rate                                 | The rating is calculated using the following formula: (Total Number of Occupied units on Monthly Report divided by (Total Number of Units Minus Units that Received a Waiver Minus Number of Units Vacant less than 30 days on Monthly Report)  • "No Findings": Occupancy Rate is at or above 98%  • Operational Guidance: Occupancy rate is at 95% up to 97.9%  • Corrective Action: Adjusted occupancy rate is less than 95%   |
| Tenant Accounts<br>Receivable (TAR)            | This criterion calculates the percentage of uncollected rent and related charges owed by starting with the amount reported by the LHA, as uncollected balances for the TAR (Account 1122 from the Balance Sheet) minus Normal Repayment Agreements* divided by Shelter (Tenant) Rent (account 3110 from the Operating Statement)  • "No Findings": At or below 2%  • "Operational Guidance": More than 2%, but less than 5%  • "Corrective Action": 5% or more                      |
| Certifications and<br>Reporting<br>Submissions | Housing authorities are required to submit 4 quarterly vacancy certifications by end of the month following quarter end; 4 quarterly operating statements and 4 Tenant Accounts Receivable (TAR) reports within 60 days of quarter end.  • "No Findings": At least 11 of the required 12 reports were submitted and at least 9 were submitted on time.  • "Operational Guidance": Less than 11 of the required 12 reports were submitted and/or less than 9 were submitted on time. |
| Board Member<br>Training                       | Percentage of board members that have completed the mandatory online board member training.  • "No Findings": 80% or more completed training  • "Operational Guidance": 60-79.9% completed training  • "Corrective Action": <60 % completed training  |

| CRITERION                                   | DESCRIPTION  |
|---|--|
| Financial                                   |  |
| Adjusted Net Income                         | The Adjusted Net Income criterion calculation starts with an LHA's Net Income and subtracts Depreciation, GASB 45 (Retirement Costs), GASB 68 (Retirement Costs), Extraordinary Maintenance (maintenance expense outside of routine/ordinary expenses), and Equipment Purchases – Non Capitalized. This Adjusted Net Income amount is then divided by the Total Expenses of the LHA. If this Adjusted Net Income amount is positive, it means underspending and if it is negative it means overspending.  Underspending Rating:  "No Findings": 0 to 9.9%  "Operational Guidance": 10 to 14.9%  "Corrective Action": 15% or higher |
|   | Overspending Rating:  • "No Findings": 0 to -4.9%  • "Operational Cuidenes": 50/ to 0.00/  |
|   | <ul> <li>"Operational Guidance": -5% to -9.9%</li> <li>"Corrective Action": -10% or below</li> </ul>   |
| Operating Reserves                          | Current Operating Reserve as a percentage of total maximum reserve level.  Appropriate reserve level is buffer against any unforeseen events or expenditures.  |
| Capital Planning                            |  |
| Capital Improvement<br>Plan (CIP) Submitted | <ul> <li>Housing authorities are required to submit a five-year capital plan every year.</li> <li>"No Findings" =Submitted on time and no modifications required or modifications made within 45 days.</li> <li>"Operational Guidance" =Up to 45 days late and no modifications required or modifications made within 45 days.</li> <li>"Corrective Action" =More than 45 days late or modifications required and not completed within 45 days.</li> </ul>   |
| Capital Spending                            | Under the Formula Funding Program (FF), authorities receive undesignated funds to spend on projects in their Capital Improvement Plan. They are rated on the percentage of available funds they have spent over a three-year period  • "No Findings" = at least 80%  • "Operational Guidance" = At least 50%  • "Corrective Action" = Less than 50%  |

| CRITERION                         | DESCRIPTION   |
|-----------------------------------|---|
| Health & Safety                   |   |
| Health & safety violations        | DHCD has observed conditions at the LHA's developments and reported health and safety violations. The LHA has certified the number of corrected violations in each category.  |
| Facility Management - Inspections |   |
| Unit Inspections<br>Conducted     | Housing authorities are required to conduct inspections of all their occupied units at least once a year  • "No Findings": 100 % of sampled units had inspections conducted once during the year  • "Corrective Action": Fewer than 100% of sample units were inspected during the year   |
| Inspections Report                | Housing authorities are required to note all of the deficiencies found during inspections  • "No Findings": 100 % of deficiencies are noted on inspection report  • "Corrective Action": Fewer than 100% of deficiencies are noted in inspection report   |
| Inspection Work<br>Order          | Housing authorities are required to generate work orders for all deficiencies noted during inspections  • "No Findings": 100 % of deficiencies noted on inspection reports generated work orders  • "Corrective Action": Fewer than 100% of deficiencies noted on inspection reports generated work orders  |
| Work Order System                 | Work order system identifies, tracks, and can produce reports for inspection work orders.  • "No Findings": Inspection work orders are identified, tracked, and reportable  • "Operational Guidance": Inspection work orders are not identified, and/or tracked, and/or reportable  |
| Inspections Work Orders Completed | Inspection work orders were completed within 30 calendar days from the date of inspection, OR if cannot be completed within 30 calendar days, are added to the Deferred Maintenance Plan or included in the Capital Improvement Plan in the case of qualifying capital repairs (unless health/safety issue).  • "No Findings": Sampled inspection work orders were completed within 30 days of inspection date or added to deferred maintenance plan and/or CIP  • "Operational Guidance": Sampled inspection work orders were completed within 31 to 45 calendar days of inspection date and not added to deferred maintenance plan or CIP  • "Corrective Action": Sampled inspection work orders were completed in over 45 calendar days of inspection date |

| CRITERION                                    | DESCRIPTION  |
|--|--|
| Facility Management                          |  |
| – Work Order System                          |  |
| Emergency Work<br>Orders Properly<br>Defined | <ul> <li>Emergency work orders should be defined per Property Management Guide, identified, tracked, reportable.</li> <li>"No Findings": Emergency work orders defined per Property Management Guide, identified, tracked, reportable</li> <li>"Operational Guidance": Emergency work orders are not defined per Property Management Guide, and/or identified, and/or tracked, and/or reportable</li> </ul>  |
| Emergency Work<br>Orders Initiation          | Emergency work orders should be initiated within 24 to 48 hours.  • "No Findings": Emergency work orders initiated within 24-48 hours  • "Corrective Action": Emergency work orders not initiated within 24-48 hours   |
| Vacancy Work Orders                          | Vacancy work orders should be identified, tracked and reportable.  • "No Findings": Vacancy work orders identified, tracked AND reportable  • "Corrective Action": Vacancy work orders are not identified, and/or tracked, and/or reportable   |
| Vacancy Work Orders<br>Completed             | Vacancy work orders should be completed within 30 calendar days or if not completed within that timeframe, LHA has a waiver.  • "No Findings": Vacancy work orders are completed within 30 calendar days or if not completed within timeframe, LHA has a waiver  • "Operational Guidance": Vacancy work orders completed within 31-60 calendar days  • "Corrective Action": Vacancy work orders completed 61+ calendar days                                  |
| Preventive<br>Maintenance Program            | Housing authorities are required to maintain a comprehensive preventive maintenance program in which preventive work orders are identified, tracked, and reportable.  • "No Findings": A comprehensive preventive maintenance program exists and work orders are identified, tracked and reportable  • "Corrective Action": A comprehensive preventive maintenance program does not exist OR work orders are not identified and/or tracked and/or reportable |
| Routine Work Orders                          | Routine work orders should be identified, tracked, reportable and completed regularly.  • "No Findings": Routine work orders identified, tracked, reportable and completed regularly  • "Operational Guidance": Routine work orders are not identified, and/or tracked and/or reportable, and/or completed regularly   |

| CRITERION                           | DESCRIPTION   |
|-------------------------------------|---|
| Requested Work<br>Orders            | Requested work orders should be identified, tracked and reportable.  • "No Findings": Requested work orders identified, tracked, reportable and completed regularly  • "Operational Guidance": Requested work orders are not identified and/or tracked and/or reportable, and or completed regularly  |
| Requested Work<br>Orders Completion | Requested work orders should be completed in 14 calendar days from the date of tenant request or if not completed within that timeframe (and not a health or safety issue), the task should be added and completed in a timely manner as a part of the Deferred Maintenance Plan and/or CIP.  • "No Findings": Requested work orders are completed within 14 calendar days of tenant request OR added to deferred maintenance plan and/or CIP  • "Operational Guidance": Requested work orders are completed within 15-30 calendar days from the date of tenant request  • "Corrective Action": Requested work orders are completed in over 30 calendar days from the date of tenant request OR not completed |
| Emergency Response<br>System        | Housing authorities should have a 24 Hour Emergency Response System and distribute Emergency Definition to Residents, Staff, and Answering Service (if applicable).  • "No Findings": A 24-hour system for responding to emergencies exists AND definitions of emergencies have been distributed to staff, residents and answering service, if applicable  • "Operational Guidance": System exists, but no definition has been distributed  • "Corrective Action": Neither a system nor distributed definitions exist   |

Department of Housing & Community Development

Annual Plan PMR Narrative Responses

Standard Criteria Descriptions

# **Policies**

The following policies are currently in force at the Dracut Housing Authority:

| Policy  | Last Ratified<br>by Board Vote | Notes                              |  |
|---|--------------------------------|------------------------------------|--|
| *Rent Collection Policy                             | 04/24/1917                     |                                    |  |
| *Personnel Policy                                   | 02/22/1916                     |                                    |  |
| *Capitalization Policy                              | 03/21/1916                     |                                    |  |
| *Procurement Policy                                 | 02/12/1918                     |                                    |  |
| *Grievance Policy                                   | 06/18/1918                     |                                    |  |
| Affirmative Action Policy                           | 09/15/2008                     | Will be updated soon.              |  |
| Credit/Debit Card Policy                            | 02/22/1916                     |                                    |  |
| Criminal Offender Records Information (CORI) Policy | 09/15/2008                     |                                    |  |
| Fair Housing Marketing Plan                         | 05/26/2020                     | In process                         |  |
| Sexual Harassment Policy                            | 09/15/2008                     | Will be updated soon.              |  |
| Smoking Policy                                      | 02/22/2016                     |                                    |  |
| Other – Define in the 'Notes' column                | 09/23/2009                     | Extermination guidelines           |  |
| Other – Define in the 'Notes' column                | 12/21/2015                     | Disposition Policy                 |  |
| Other – Define in the 'Notes' column                | 09/15/2014                     | Exclusion for Veteran's Disability |  |
| Other – Define in the 'Notes' column                | 11/20/2017                     | Wage Match Policy                  |  |
| Other – Define in the 'Notes' column                | 06/01/2015                     | Maintenance Uniform Policy         |  |

| Policy                               | Last Ratified<br>by Board Vote | Notes                                       |  |
|--------------------------------------|--------------------------------|---|--|
| Other – Define in the 'Notes' column | 09/15/2014                     | Cell Phone Policy                           |  |
| Other – Define in the 'Notes' column | 01/23/2017                     | Dracut Housing Authority<br>By-Laws         |  |
| Other – Define in the 'Notes' column | 06/18/2018                     | Communication Policy                        |  |
| Other – Define in the 'Notes' column | 01/29/2018                     | Maintenance Plan                            |  |
| Other – Define in the 'Notes' column | 03/19/2018                     | EIV System Security Policy                  |  |
| Other – Define in the 'Notes' column | 02/25/2019                     | Section 8 Administrative Plan               |  |
| Other – Define in the 'Notes' column | 09/23/2019                     | DHA Vehicle Policy                          |  |
| Other – Define in the 'Notes' column | 02/25/2019                     | Violence Against Women Act                  |  |
| Other – Define in the 'Notes' column | 02/05/2019                     | Internal Control & Accounting Policy        |  |
| Other – Define in the 'Notes' column | 03/19/2018                     | DHA Admissions & Continued Occupancy Policy |  |

<sup>\*</sup> Starred policies are required by DHCD. Policies without a "Latest Revision" date are not yet in force.

The list of policies has been provided by the LHA and has not been verified by DHCD.

September 10, 20 Sec. 6.1 - Policies Page 2 of 2

# **Waivers**

Dracut Housing Authority has received the following waivers from DHCD's regulations. This list does not include vacancy waivers, pet waivers, or any waivers that would release personally identifiable tenant or applicant data.

| Description         | Reason                                     | Date Waiver<br>Approved by<br>DHCD | Date<br>Expired |
|---------------------|--|------------------------------------|-----------------|
| Waiver to join RCAT | Waited to see how the Program was working. | 07/01/2019                         | 07/01/2022      |

The list of waivers has been provided by the LHA and has not been verified by DHCD.

## Glossary

**ADA**: Americans with Disabilities Act. Often used as shorthand for accessibility related issues or improvements.

**AHVP**: Alternative Housing Voucher Program

**Alternative Housing Voucher Program** provides rental vouchers to disabled applicants who are not elderly and who have been determined eligible for Chapter 667 (elderly and disabled) housing.

**Allowable Non-Utility Expense Level (ANUEL)** is the amount of non-utility expense allowed for each local housing authority based upon the type(s) of housing programs administered.

**ANUEL**: Allowable Non-Utility Expense Level

**AP**: Annual Plan

**Annual Plan**: A document prepared by each Local Housing Authority, incorporating the Capital Improvement Plan (CIP), Maintenance and Repair Plan, Budget, responses to the Performance Management Review, and other elements.

**Cap Share** is the amount of Formula Funding spending approved by DHCD for each year.

**Capital Funds**: Funds provided by DHCD to an LHA for the modernization and preservation of state-aided public housing, including Formula Funds and Special Capital Funds.

Capital Needs Assessment, similar to the CIP, often used for developments in the Section 8 New Construction/Substantial Rehabilitation program. Such developments are generally not eligible for state capital funds and therefore do not participate in the CIP process. However, to track their ongoing capital needs and plan for construction projects to address those needs, they often conduct a CNA to determine when building systems will wear out and need to be replaced, and what replacement will cost, so they can plan the ensure that the necessary funding will be available

**Capital Projects** are projects that add significant value to an asset or replace building systems or components. Project cost must be greater than \$1000.

CIMS is a web-based software system used for creating CIP's and Annual Plans. For the CIP, the CIMS program allows the LHA to prioritize, select and schedule projects, assign funding sources and direct project spending to specific fiscal years to create a CIP that is consistent with the LHA's FF award amount and FF cap shares, plus any additional funding resources the LHA has identified. The LHA submits its CIP and DHCD conducts its review of the LHA's CIP in CIMS. For the Annual Plan CIMS imports data from other DHCD systems and combines that with data entered by the LHA.

CIP: A Capital Improvement Plan (CIP) is a five (5) year plan which identifies capital projects, provides a planning scope, schedule and budget for each capital project and identifies options for financing and implementing the plan. The contents of a CIP are limited to available resources. An approved CIP is required in order to receive Formula Funds.

**CNA:** Capital Needs Assessment

**CPS** is DHCD's transparent Web-based capital planning system that catalogues the condition of every building and site in the statewide public housing portfolio, providing LHAs with detailed technical information to make strategic long-term capital investments. It includes a Facility Condition Index (FCI) for every development that compares the value of expired components of a development relative to its replacement cost.

**Deferred Maintenance** is maintenance, upgrades, or repairs that are deferred to a future budget cycle or postponed for some other reason. Sometimes it is referred to as extraordinary maintenance.

**Deficit housing authority:** a housing authority whose income (mainly from rent) does not cover all its normal operating costs in its approved operating budget, and which therefore operates at a deficit and requires operating subsidy from DHCD.

**DHCD**: Massachusetts Department of Housing & Community Development

**Extraordinary Maintenance**: see the description for budget line 4610 in the Explanation of Budget Accounts in the Budget Section of this Annual Plan.

**FF**: Formula Funding

**Formula Funding** is state bond funding allocated to each LHA according to the condition (needs) of its portfolio in comparison to the entire state-aided public housing portfolio.

**FYE**: Fiscal Year End

**HHA Administrative Fee** is the fee paid to an HHA from the RCAT Program budget.

**HHA**: Host Housing Authority for the RCAT program.

Host Housing Authority (HHA). An LHA selected by the Department to employ and oversee an RCAT.

**HUD**: U.S. Department of Housing and Urban Development

**LHA**: Local Housing Authority

LTO: Local Tenants Organization

Management and Occupancy Report: This is an annual HUD review process that is used to evaluate the performance of developments in various HUD housing programs, including the Section 8 New Construction/Substantial Rehabilitation program, which some LHAs operate. It is similar to the state PMR process in that it evaluates LHA performance on variety of financial, housing quality, and other standards

Massachusetts Rental Voucher Program (MRVP) is a state-funded program that provides rental subsidies to low-income families and individuals.

**MOR:** Management and Occupancy Report

MRVP: Massachusetts Rental V DHCD's annual review of each housing authority's performance. It pulls together data on the authority's occupancy rates, tenant accounts receivables, accounts payable, budget variance, operating reserve, capital improvement plan submission, capital spending, annual inspections and work order and maintenance systems to identify and address areas of strength and areas for development. Its goal is to allow DHCD and the LHA to

take a deep dive into the data, lift up best practices, and work together towards improving operations oucher Program.

### Performance Management Review (PMR):

**PMR**: Performance Management Review

**RCAT**: Regional Capital Assistance Team

**Regional Capital Assistance Team**: One of three organizations employed at HHAs designated by the Department to carry out the RCAT Program.

Sec.8 NC/SR (or S8NCSR): Section 8 New Construction and Substantial Rehabilitation

- Section 8 New Construction and Substantial Rehabilitation (Sec.8 NC/SR): This term refers to a federal HUD housing program operated at a small number of state public housing developments whose construction was funded by state grants, but whose ongoing operating costs are supported by project-based subsidies from HUD's federal Section 8 program, rather than from state public housing operating funds..
- **Special Awards**: In addition to allocations to each LHA, DHCD has created limited set aside funds to provide for extreme emergency or code compliance needs which are beyond the capacity of an LHA's current FF balance.
- **Surplus housing authority:** a housing authority whose income (mainly from rent) covers all its normal operating costs in its approved operating budget, and which therefore operates at a surplus and does not require operating subsidy from DHCD.

April 28, 2020 Sec. 8.1 - Glossary Page 3 of 3

# Annual Plan 2021 Attachments

## **Attachments**

The following items have been uploaded as attachments to this Annual Plan.

Due to the COVID-19 emergency, on-site Performance Management Review (PMR) assessments by the Facilities Management Specialists were cancelled for the December fiscal year end housing authorities. Therefore, the Facility Management categories have been omitted from the PMR document.

- The Dracut Housing Authority does not have any Tenant Organizations. There were no residents or members of the general public who called in to the Annual Plan Hearing. The Annual Plan Hearing took place on 7/29/2020 at 10:00 a.m.
- Tenant Satisfaction Survey
- Performance Management Review
- Management and Occupancy Review for Hanson Glen

The Annual Plan Hearing took place on Wednesday, July 29, 2020 at 10:00 a.m. The Dracut Housing Authority does not have any Tenant Organizations. The Hearing was conducted and there were no public comments from residents or from the general public.

Mary T. Karabatsos Executive Director



# DRACUT HOUSING AUTHORITY

Chapter 200, 667, and 705 Housing (combined) Summary 2016 - 2017

DHCD is working with the Center for Survey Research at the University of Massachusetts Boston to survey residents in the housing units it oversees.

• Chapter 200 and 705 housing: In the spring of 2016, surveys were sent to 9772 housing units. 3240 surveys were filled out and returned.

## • Chapter 667 housing:

- In the fall of 2016, surveys were sent to 9624 housing units and 5511 surveys were filled out and returned.
- In the fall of 2017, surveys were sent to 6024 housing units and 3391 surveys were filled out and returned
- In the **Dracut Housing Authority**, surveys were sent to a total of **170** Chapter 667, 705, and 200 housing units; **99** surveys were completed.

This report provides some information about how the residents from the **Dracut Housing Authority** who answered the survey responded. It compares their answers to those from residents in the entire state and to those from small LHAs in Northeastern Massachusetts. These small LHAs in Northeastern Massachusetts include: Bedford, Burlington, Chelmsford, Danvers, Dracut, Essex, Georgetown, Hamilton, Haverhill, Lowell, Manchester, Middleton, Nahant, Newburyport, North Andover, North Reading, Reading, Rockport, Rowley, Salisbury, Swampscott, Tewksbury, Tyngsborough, Wakefield, West Newbury, and Wilmington.

# Communication

Residents were asked about how they interacted with the Dracut Housing Authority in the last 12 months. The table below shows what percentage of residents said they did each of the following:

|   | Dracut<br>Housing<br>Authority | Small LHAs<br>in the<br>Northeast* | Entire<br>State |
|---|--------------------------------|------------------------------------|-----------------|
| Contacted management about a problem or concern   | 83%                            | 80%                                | 80%             |
| Felt they were usually or always treated with courtesy and respect when they contacted management | 89%                            | 86%                                | 84%             |
| Saw the Capital Improvement Plan  | 28%                            | 32%                                | 28%             |
| Saw the Operating Budget  | 14%                            | 18%                                | 16%             |
| Knew the Executive Director held a meeting with residents   | 27%                            | 46%                                | 45%             |

<sup>\*</sup> Small LHAs in Northeastern Massachusetts include: Bedford, Burlington, Chelmsford, Danvers, Dracut, Essex, Georgetown, Hamilton, Haverhill, Lowell, Manchester, Middleton, Nahant, Newburyport, North Andover, North Reading, Reading, Rockport, Rowley, Salisbury, Swampscott, Tewksbury, Tyngsborough, Wakefield, West Newbury, and Wilmington.

# **Services and Programs**

**52%** of the Dracut Housing Authority residents who responded to the survey said they would be interested in services and programs. Here are the services and programs residents said they would be most interested in participating in:

|   | Dracut<br>Housing<br>Authority | Small LHAs<br>in the<br>Northeast | Entire<br>State |
|---|--------------------------------|-----------------------------------|-----------------|
| Job training programs   | 4%                             | 12%                               | 13%             |
| Money management programs (budgeting, taxes, income building)   | 10%                            | 14%                               | 15%             |
| Children's programs (tutoring, childcare, afterschool programs) | 6%                             | 10%                               | 12%             |
| Health and Medical Services (visiting nurse, meal programs)     | 33%                            | 31%                               | 33%             |
| Adult Education (GED, ESL, educational counseling)              | 4%                             | 12%                               | 15%             |

# Maintenance and Repair

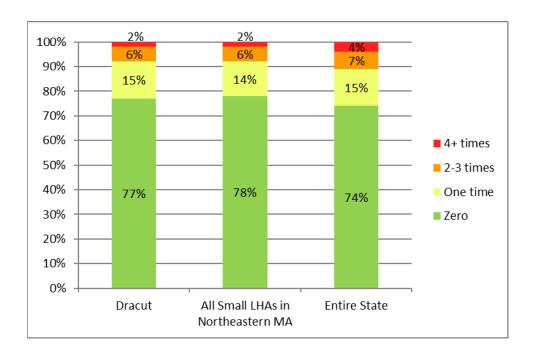
• Who had problems? A little over one-fifth of respondents had a problem with their heating and just under two-fifths had a plumbing problem in the last 12 months.

|                                      | Dracut<br>Housing<br>Authority | Small LHAs<br>in the<br>Northeast | Entire<br>State |
|--------------------------------------|--------------------------------|-----------------------------------|-----------------|
| Had a heating problem                | 22%                            | 21%                               | 25%             |
| Had a problem with water or plumbing | 39%                            | 51%                               | 50%             |

## Heating Problems

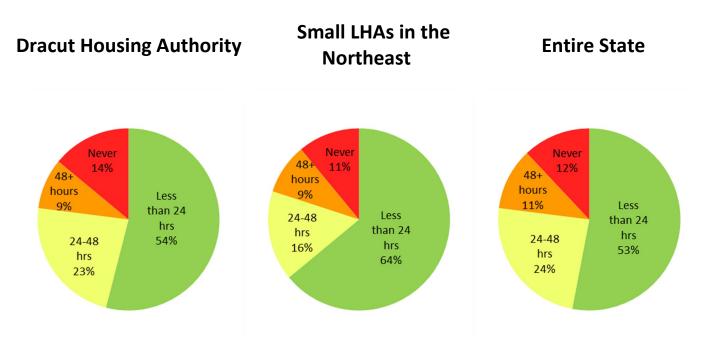
### How many times did residents have heating problems?

The charts below shows how many times respondents had heat problems in the last 12 months. The green part of the bars shows what percentage of residents did not have the problem at all. The yellow shows who had the problem one time. The orange shows those who had the problem 2-3 times. And the red shows those who had the problem 4 or more times in the last 12 months.



#### How long did it take to fix the heating problems?

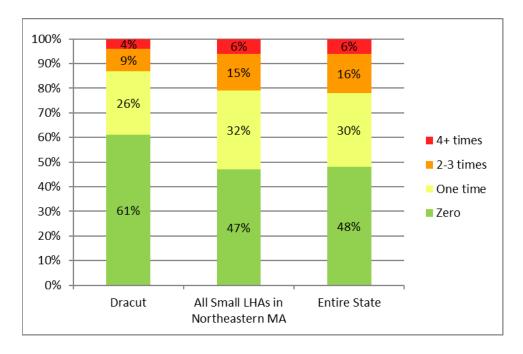
For those respondents who had problems, we asked how long it usually took for the problems to be fixed – less than 24 hours, 24 - 48 hours, more than 48 hours, or never fixed.



## Water or Plumbing Problems

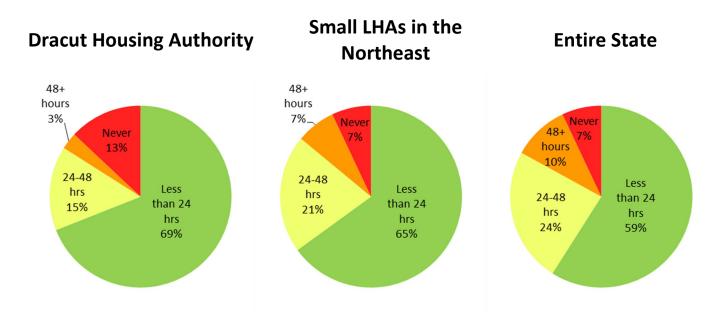
### How many times did residents have problems with their water or plumbing?

The charts below shows how many times respondents had water or plumbing problems in the last 12 months. The green part of the bars shows what percentage of residents did not have the problem at all. The yellow shows who had the problem one time. The orange shows those who had the problem 2-3 times. And the red shows those who had the problem 4 or more times in the last 12 months.



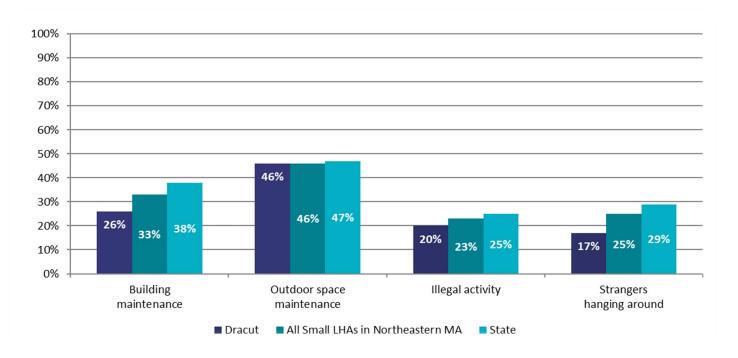
#### How long did it take to fix the water or plumbing problems?

For those respondents who had problems, we asked how long it usually took for the problems to be fixed – less than 24 hours, 24 - 48 hours, more than 48 hours, or never fixed.



• What other problems did respondents have? Respondents were asked how often they had problems with: building maintenance (such as clean halls and stairways and having lights and elevators that work), outdoor space maintenance (such as litter removal and clear walk ways), illegal activity in the development, and strangers hanging around who should not be there. The chart below shows what percentage of respondents said that they "always" or "sometimes" had this problem in the last 12 months.

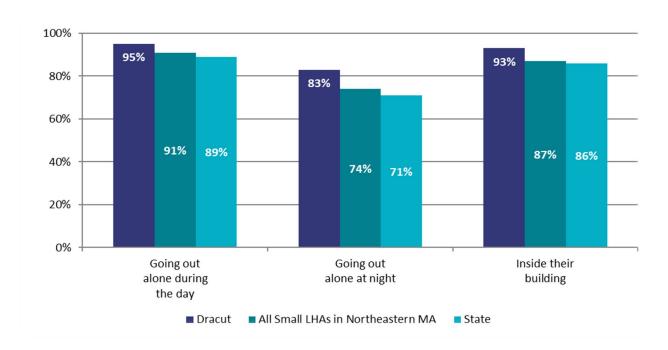
### Respondents who "always" or "sometimes" had problems with...



# Safety

Respondents were asked how safe they felt in their building and going outside alone. The chart below shows what percentage of people said they felt "very safe" or "mostly" safe.

### Respondents who felt "very safe" or "mostly safe" ....



## DRACUT HOUSING AUTHORITY

# Performance Management Review (PMR) Report Fiscal Year End 9/30/2019

<sup>\*</sup>For a detailed report of the Performance Management Review (PMR), please contact the Local Housing Authority

## Performance Management Review

| DEPARTMENT OF HOUSING AND COMMUNITY DEVELOPMENT (DHCD)  PMR Desk Audit Ratings Summary  For a detailed report of the Performance Management Review (PMR), please contact the Local Housing Authority |                    |                          |   |  |                         |
|--|--------------------|--------------------------|---|--|-------------------------|
| Housing Authority  |                    | Dracut Housing Authority |   |  |                         |
| Fiscal Year Ending   | Fiscal Year Ending |                          | 09/30/2019  |  |                         |
| Housing Management Specialist  | t                  |                          | Thomas Lee  |  |                         |
| Facilities Management Specialist   | Bob Arsenault      |                          |   |  |                         |
| Criteria   | Score/Rating       |                          |   |  |                         |
|  | Management         |                          |   |  |                         |
|  |                    |                          | IVIAII  | agement  |                         |
|  | c.667              |                          | c.705   | c.200  | Cumulative              |
| Occupancy Rate   | c.667 No Findings  |                          |   |  | Cumulative No Findings  |
| Occupancy Rate   |                    |                          | c.705   | c.200  |                         |
| Occupancy Rate  Tenant Accounts Receivable (TAR)   | No Findings        |                          | c.705 No Findings   | c.200 Not Applicable                                 | No Findings             |
|  | No Findings c.667  |                          | c.705 No Findings c.705 prrective Action                  | c.200 Not Applicable c.200                           | No Findings  Cumulative |
| Tenant Accounts Receivable (TAR)   | No Findings c.667  |                          | c.705 No Findings c.705 prrective Action No I             | c.200 Not Applicable c.200 Not Applicable            | No Findings  Cumulative |
| Tenant Accounts Receivable (TAR)  Board Member Training  | No Findings c.667  |                          | c.705 No Findings c.705  crrective Action  No I  Operatio | c.200  Not Applicable c.200  Not Applicable Findings | No Findings  Cumulative |

Report Date: 12/11/2019

No Findings

Operating Reserves

### LHA Dracut Housing Authority

|  | Diacut Housing Authority  |
|--|---|
|  | Occupancy   |
| Rating All:  | No Findings   |
| Rating 667:  | No Findings   |
| Rating 200:  | Not Applicable  |
| Rating 705:  | No Findings   |
|  | Enter vacancies into system at least monthly and ensure that there are no duplicates. Reach out to HMS if accidental duplicates occur.  |
|  | Use online vacancy system, see user guide if need help. All vacancies must be reported; and quarterly certifications must be completed certifying all data is in system. Request waivers when applicable. Follow tenant selection best practices to improve vacancy turnover (pulling lists in CHAMP as soon as vacancy occurs and previewing list to prescreen in advance of vacancies as needed). |
|  | Include unit turnovers in capital improvement plan.   |
|  | Engage in a management agreement or contract with private firms to help with heavy unit turnover.   |
|  | Review turnovers with staff weekly or biweekly to monitor status of vacant units.   |
|  | Develop plan for updating units with long term occupancy to limit turn over time at vacancy; family units may need consistent attentions o when lease up, condition is not affecting vacancy turnover time.   |
|  | Ensure that yearly inspection findings are addressed and address tenant damage/lease violations.  Other:  |
|  | Tenant Accounts Receivable (TAR)  |
| Rating All:<br>Rating 667:<br>Rating 200:<br>Rating 705: | Corrective Action No Findings Not Applicable Corrective Action  |
|  | Create or update rent collection policy and procedures and submit to DHCD for review, with supporting Board vote.   |
|  | Adhere to your rent collection policy and lease, i.e. sending notices, reminder letters, 14 day notice to quit, 30 day notice etc. Send notices to tenants early and frequently.  |
|  | Increase ways to accept rent payment, i.e. check scanners, lock boxes, electronic debit, autopay, etc.  |
|  | Report to credit bureau when resident has vacated unit with past due rent balance.  |
|  | Consider using small claims court (https://www.mass.gov/info-details/massachusetts-law-about-small-claims)  |
| <b>✓</b>   | Create written repayment agreements, either in house or court ordered, and ensure they are adhered to.  |
| V  | Evaluate vacated balances to better understand what is collectible and what is unlikely to be collected. Don't allow tenant balances to build-up before doing lease enforcement. Review aged receivables report regularly.  |
|  | Set reasonable thresholds for commencing legal action.  |
|  | Ensure proper documentation of past due balances and collection efforts with tenants.   |
| <u> </u>   | Other: According to DHA it is possible that Information submitted under repayment agreements were inadvertantly misclassified. Repayment agreements are in place  |

|         | Certifications and Reporting Submissions   |
|---------|--|
| Rating: | Operational Guidance   |
| ✓       | Submit all four quarterly vacancy certifications by the end of the month following the quarter end.  |
|         | Submit all four quarters of Tenants Accounts Receivables (TAR) application within 60 days of quarter end.  |
|         | Submit all four quarterly operating statements within 60 days of the quarter end.  |
|         | Schedule board meetings well in advance. Consider scheduling a backup date to ensure you are able to have your board vote/approval in time to meet reporting deadlines.                  |
|         | Set a recurring appointment in your email calendar for help remembering reporting dates and deadlines.   |
|         | Other:   |
|         |  |
|         |  |
|         | Adjusted Net Income/Revenue  |
| Rating: | No Findings  |
|         | Revenue:   |
|         | Update and adhere to rent collection policy  |
|         | Update marketing plan  |
|         | Update internal policies related to vacant unit turnover   |
|         | Review rent roll to identify outstanding rents and/or patterns of rent delinquency.  |
|         | Review operating statements to identify trends in revenue collection such as LHA-wide or development-centered rent issues.   |
|         | Follow tenant selection best practices to improve vacancy turnover (pulling lists in CHAMP as soon as vacancy occurs and previewing list to prescreen in advance of vacancies as needed) |
|         | Set up repayment agreements with tenants as soon as tenant becomes in arrears; do not let large balances accrue.   |
|         | Make it easier for tenants to pay rent. For example, consider online payments, lockboxes for night time drop-<br>off or extended office hours  |
|         | Review budget reports with both fee accountant/financial staff and your board to stay on top of revenue trends.  |
|         | Ensure rent determinations are completed regularly and are in adherence with DHCD policy   |
|         |  |

| Salaries  |
|---|
| Monitor expenses throughout the year; over or underspending in certain budget lines, can be fixed by reducing or increasing other lines to ensure you stay within your ANUEL.   |
| Consider a reorganization of staff time/roles and improve processes.  |
| Hire temporary workers or offer overtime to current employees to pick up the workload of staff out on leave.  |
| Ensure your budget is in compliance with state and federal requirements regarding allocations.  Legal   |
| Review and if needed revise tenant selection process, rent collection process and notice to quit process to reduce evictions/legal costs.   |
| Start tracking or better estimate eviction costs based on historical averages throughout the year. If legal costs for evictions are running higher than expected, reduce other budget lines to ensure you stay within your ANUEL.   |
| If you qualify, use DHCD's regional attorney program.   |
| Utilities   |
| Use online resources such as WegoWise, MassEnergyInsight or software provided by your utility company to track and monitor utility usage. Review the usage monthly to look for unusual expenditures.  |
| Weatherize units to improve insulation. Reach out to maintenance director or DHCD staff for more information.   |
| Request a referral from your HMS to DHCD's sustainability coordinator if you are interested in saving money through the installation of low-flow toilets, showerheads, LED lights or other cost-savings, energy-efficient measures. DHCD frequently has incentive programs that pay for the procurement and installation of energy and water saving appliances and tools at your LHA. |
| Ensure that you have an air conditioner policy that precludes a/c being in windows out of season/enforce policy if already in place.  Maintenance   |
| Develop or update your preventive maintenance, deferred maintenance and routine maintenance plans and review monthly with maintenance staff.  |
| Develop or update your procurement and purchasing policies and review with staff.   |
| Develop a system to schedule and track preventive maintenance, reach out to your facilities management specialist for assistance.   |
| If contractor costs are high, see if your current maintenance team can complete the work or if it is possible to contract with a tradesman.   |
| Consider bulk purchasing for supplies and shop around for the best deals.   |
| Consider investing (through purchase or maintenance) in equipment that may reduce hours spent on maintenance (such as a snow blower to reduce time shoveling).  |
| Other:  |

Expense:

|         | Operating Reserve   |
|---------|---|
| Rating: | No Findings   |
|         |   |
|         | Please refer to PHN 2018-04 and current budget guidelines for information on operating reserve An LHA may spend down to 35% of maximum reserve level without consulting DHCD, but the LHA must budget these expenses in the correct line items of their annual operating budget. If the expense occurred after DHCD approval of the annual operating budget, the LHA should submit a budget revision with these expenditures. |
|         | Any expenditures from the operating reserve that will result in a projected operating reserve of less than 35% of maximum reserve level, requires <i>prior written approval</i> from DHCD, <i>unless the expenses are to resolve health and safety issues</i> .   |
|         | Each LHA must maintain a projected operating reserve of 20% of maximum reserve level, which remains the minimum operating reserve level for all LHAs.   |
|         | Other:  |
|         |   |
|         | Board Member Training   |
| Rating: | No Findings   |
|         | Ensure you update the board attendance application with the most recent board members, and their term dates.  |
|         | Ensure each board member has a unique email for the board member training.  |
|         | Provide computer guidance as needed to help board members complete the training.  |
|         | Other:  |

LHA Number 079

#### PMR Capital Benchmarks for LHA Fiscal Year 2019

| DEPARTMENT OF HOUSING AND COMMUNITY DEVELOPMENT (DHCD) PMR Fiscal Year 2019 For a detailed report of the Performance Management Review (PMR), please contact the Local Housing Authority |                      |  |
|--|----------------------|--|
| Criteria Score/Rating  |                      |  |
|  | Capital              |  |
| Capital Improvement Plan (CIP) Submitted   | No Findings          |  |
| Capital Spending   | Operational Guidance |  |

| DEPARTMENT OF HOUSING AND COMMUNITY DEVELOPMENT (DHCD) PMR Physical Condition Ratings |                          |  |
|---|--------------------------|--|
| Housing Authority   | Dracut Housing Authority |  |
| Fiscal Year Ending  | 9/30/2019                |  |
| Housing Management Specialist   | Thomas Lee               |  |
| Facilities Management Specialist  | Bob Arsenault            |  |

| Inspection and Work Order System Criteria  | Rating         |  |  |
|--|----------------|--|--|
| Inspections  |                |  |  |
| LHA conducted 100% of the unit inspections.  | No<br>Findings |  |  |
| Inspections report noted 100% of the necessary repairs in each unit.   | No<br>Findings |  |  |
| 100% of inspection-related work orders were generated.   | No<br>Findings |  |  |
| Work order system identifies, tracks, and can produce reports for inspection work orders.  | No<br>Findings |  |  |
| Inspection work orders were completed within 30 calendar days from the date of inspection, OR if cannot be completed within 30 calendar days, are added to the Deferred Maintenance Plan or included in the Capital Improvement Plan in the case of qualifying capital repairs (unless health/safety issue). | No<br>Findings |  |  |
| Work Order System  |                |  |  |
| Emergency work orders defined per PMG, identified, tracked, reportable.  | No<br>Findings |  |  |
| Emergency work orders initiated within 24 to 48 hours.   | No<br>Findings |  |  |
| Vacancy work orders identified, tracked and reportable.  | No<br>Findings |  |  |
| Vacancy work orders were completed within 30 calendar days or if not completed within that timeframe, LHA has a waiver.  | No<br>Findings |  |  |
| Comprehensive Preventive Maintenance Program exists & preventive work orders identified, tracked, and reportable.  | No<br>Findings |  |  |
| Routine work orders identified, tracked, reportable and completed regularly.   | No<br>Findings |  |  |
| Requested work orders are identified, tracked and reportable.  | No<br>Findings |  |  |
| Requested work orders were completed in 14 calendar days from the date of tenant request or if not completed within that timeframe (and not a health or safety issue), the task was added and completed in a timely manner as a part of the Deferred Maintenance Plan and/or CIP.                            | No<br>Findings |  |  |
| LHAs have a 24 hour system for responding to emergencies and have distributed definition of emergency to residents, staff and answering service (if applicable).   | No<br>Findings |  |  |

## DEPARTMENT OF HOUSING AND COMMUNITY DEVELOPMENT (DHCD) PMR Physical Condition Report

For a detailed report of the Performance Management Review (PMR), please contact the Local Housing Authority

| Housing Authority                | Dracut Housing Authority |
|----------------------------------|--------------------------|
| Fiscal Year Ending               | 9/30/2019                |
| Housing Management Specialist    | Thomas Lee               |
| Facilities Management Specialist | Bob Arsenault            |

Health and Safety Violations. Must be initiated within 24 to 48 hours. If the box below is not checked, you did not have any health and safety violations.

□ DHCD will provide a list of health and safety violations found. Inspection reports will be provided by your HMS. The health and safety items have an 'X' in the HS column of the inspection report. Actions to correct these violations must be initiated within 24 to 48 hours. When you have completed work orders for these items send documentation to dhcd-phinspectionviolations@massmail.state.ma.us. In the subject line please indicate the LHA Name and the PMR Year. If health and safety violations are not resolved within 60 days, DHCD will follow-up with a second site visit.

| Criteria A: LHA conducted 100% of the unit inspections - <u>No Findings</u>   |
|---|
| □ Look to a nearby LHA for help with inspections (formulate a management agreement) □ Attend a Regional DHCD-led Inspection Training (in person) □ Refer to Property Maintenance Guide - Chapter 3 on Inspections See Handout B □ Consider Organization of Staff (see Chapter 4 of PMG) See Handout B □ Develop/Improve internal organizational processes and procedures to ensure you are properly scheduling, tracking, and documenting inspections throughout the year. □ Consider software (web-based applications) or Excel/Access to help you conduct/track/document inspections See Handout H □ Schedule your inspections throughout the year (by development or by anniversary date), rather than once a year □ Hire a qualified contractor (contact the DHCD Compliance Specialist (#617-573-1100 or dhcd-publichousingprocurement@massmail.state.ma.us) for procurement information)  Additional Notes: |
| Criteria B: Inspection report noted 100% of the necessary repairs in each unit - <u>No Findings</u>   |
| □ Unable to make recommendations as did not notify tenants of possible inspections □ Attend a Regional DHCD-led Inspection Training (in person) □ Look into maintenance trainings offered by MAHAMS See Handout L □ Include tenant violations in inspection reports □ Review state sanitary code (https://www.mass.gov/files/documents/2016/07/pv/105cmr410_0.pdf)  Additional Notes:   |
| Criteria C: 100% of inspection-related work orders were generated - No Findings   |
| ☐ Attend a Regional DHCD-led Inspection Training (in person) ☐ Refer to Property Maintenance Guide - Chapter 3 on Inspections See Handout B ☐ Ensure all tenant violations are included in the inspection report and that these violations are followed-up on by administrative sta with the tenant. ☐ Develop internal organizational processes and procedures to ensure you are properly generating and tracking inspection work orders throughout the year ☐ Improve internal organizational processes and procedures to ensure you are properly generating and tracking inspection work orders throughout the year ☐ Consider software (web-based applications) or Excel/Access to help you conduct/generate/track inspections See Handout H  |

| Work Order System Identifies, Tracks, and Can Produce Reports for the Following  |
|--|
| Criteria D: Inspection - <u>No Findings</u> Criteria F: Emergency (defined per PMG) - <u>No Findings</u> Criteria H: Vacancy - <u>No Findings</u> Criteria K: Routine - <u>No Findings</u> Criteria L: Requested - <u>No Findings</u>  |
| Consider software (web-based applications) or Excel/Access to help you generate/track/close out work orders See Handout H  Refer to Property Maintenance Guide - Chapters 1 to 3 on Work Order Systems See Handout B  Refer to PHN 2016-16 and 2016-36 and 2018-8 on Maintenance Aspects of Performance Management Review See Handout C+D  Train staff on work order types and how to input them into your work order system/If you use web-based software, reach out to your vendor for training/training materials/changes to the software See Handout K + Software Handouts (M, N, or O) If Applicable  LHA should align work order types, their priorities and a definition of what is considered an emergency with the Property  Maintenance Guide (Pages I-5 to I-10) See Handout B + K  Look to other LHAs with strong work order systems/processes and procedures around work orders and ask for their assistance  Definition of Emergency Work Orders Should Be Conditions (no matter the time of day) which are immediately threatening to the life or safety of your residents, staff, or structures. LHA should create emergency list and distribute to staff and tenants. Produce emergency work orders for any work that is on list and initiate work within 24 to 48 hours. See Handout J  LHA should establish a system of move out inspections for all vacant units. Produce work orders from those move out inspection reports, and list on work order time spent working on turnover, date turnover was started and date finished, list of work done, and material used.  Additional Notes:   |
| Timely Completion of Work Order Types  Criteria E: Inspection - No Findings Criteria G: Emergency - No Findings Criteria I: Vacancy - No Findings Criteria M: Requested - No Findings  |
| Consult DHCD's list of work order types, their priorities and a definition of what is considered an emergency See Handout J + K  Refer to Property Maintenance Guide - Chapters 1 to 3 on Work Order Systems See Handout B  Refer to PHNs 2016-16 and 2016-36 and 2018-8 on Maintenance Aspects of Performance Management Review See Handout C + D  Vacancy turnovers should be completed within 30 calendar days or less. If cannot complete work within 30 days, LHA should contact Housing Management Specialist for a waiver. Use Online Vacancy System to Apply for Waivers (see PHN 2013 - 07) for Waiver Types (if waiver-eligible) See Handout G  Consider Use of Capital Improvement Plan (CIP) for Capital Projects (see PHN 2012-22 for Capital vs. Operating funds; Contact Your Project Manager or RCAT for More Information) See Handout I  Hire a qualified contractor (if plan to procure, contact DHCD Compliance Specialist (#617-573-1100 or dhcd-publichousingprocurement@massmail.state.ma.us) for procurement information  Schedule your inspections throughout the year (by development or by anniversary date), rather than once a year  Train staff on work order types and how to input them into your work order system/If you use web-based software, reach out to your vendor for training/training materials/changes to the software See Handout K (M, N or O) If Applicable  Consider Software (web-based applications) or Excel/Access to help you generate/track/close out work orders See Handout H  Consider Use of a Deferred Maintenance Plan/Operating Funds (Talk to Facilities Management Specialist and/or Housing Management Specialist)  Look into Maintenance trainings offered by MAHAMS See Handout L  Look into Dwelling Unit Inspection trainings offered by DHCD  Look to other LHAs with strong work order systems/processes around work orders and ask for their assistance (possibly formulate a management agreement)  Request Vacant Unit Funds (see PHN 2016-34 for more information) See Handout F  Look for other external funding sources  Build a broader vendor ne |
| Vacancy Work Order: Timeliness Requested Work Order:   |
| Timeliness of Inspection Work Order:   |

## Criteria J: Comprehensive Preventive Maintenance Program Exists + Preventive Work Orders Identified, Tracked, Reportable - <u>No Findings</u>

- ☐ Refer to the Property Maintenance Guide (Pages I-23 to I-32 and Pages 8-7 to 8-26) See Handout B
- ☐ Refer to Annual PHNs on this topic, latest of which was PHN 2016-18 "Preventive Maintenance Monthly Reminders" See Handout E
- □ Process to schedule, generate, prioritize, and track work orders as a part of the Preventive Maintenance Program (consider using software to automate processes where possible) See Handout H
- ☐ Designate one person with the responsibility of reviewing/updating the Preventive Maintenance Program on a regular basis, as well as in real-time as new equipment is purchased
- ☐ Create a Preventive Maintenance Program/Plan that helps in the upkeep of all buildings and equipment. Work orders should be created and closed for all items on Preventive Maintenance Plan; Consult the Property Maintenance Guide (Pages I-23 to I-32) and Public Housing Notices 2016 18 "Preventive Maintenance Reminders" for how to develop a Preventive Maintenance Program See Handout B
- ☐ Consider software (web-based applications) or Excel/Access to help you generate/track/close out work orders See Handout H
- ☐ Refer to Property Maintenance Guide Chapters 1 to 3 on Work Order Systems See Handout B
- □ Refer to PHN 2016-16 and 2016-36 and 2018-8 on Maintenance Aspects of Performance Management Review See Handout C+D
- □ Train staff on work order types and how to input them into your work order system/If you use web-based software, reach out to your vendor for training/training materials/changes to the software See Handout K + Software Handouts (M, N, or O) If Applicable
- ☐ Look to other LHAs with strong work order systems/processes and procedures around work orders and ask for their assistance

#### **Additional Notes:**

## Criteria N: 24 Emergency Response System, Distributed Emergency Definition to Residents, Staff, and Answering Service (if applicable) - *No Findings*

- ☐ Create an Emergency System that Is Available 24 Hours a Day (if plan to procure, contact DHCD Compliance Specialist (#617-573-1100 or dhcd-publichousingprocurement@massmail.state.ma.us))
- □ Refer to Property Maintenance Guide (Pages I-5 to I-10) on Emergencies and System Setup See Handout B
- □ LHA should create a list of emergency items and distribute to all staff, tenants and answering service if have one. Produce emergency work orders for any work that is on your emergency list and initiate work within 24 to 48 hours. See Handout J

#### **Additional Notes:**

February 24, 2020

Ms. Joyce Taylor,

This letter is in response to the Dracut Housing Authority's most recent Performance Management Review (PMR). The Tenant Accounts Receivable section of the PMR rated the housing authority with Corrective Action under the 705 Program. The PMR report does not reflect the five residents that are under Court Agreements for repayment. The total amount in arrearage for these five residents is \$9,691.00. All of them on Court Ordered Agreements.

The Dracut Housing Authority utilizes HAB Software and I have been informed that there is no way to report on HAB when a resident is under a Court Agreement. I am requesting that DHCD utilize this information to reissue an action under TAR Section of the PMR.

Thank you in advance for your consideration.

Karalatiers

Sincerely,

Mary T. Karabatsos Executive Director





#### Commonwealth of Massachusetts

## DEPARTMENT OF HOUSING & COMMUNITY DEVELOPMENT

Charles D. Baker, Governor 🔷 Karyn E. Polito, Lt. Governor 🔷 Janelle L. Chan, Undersecretary

July 31, 2019

Mary Karabatsos Executive Director Dracut Housing Authority 971 Mammoth Rd Dracut, MA 01826

Re: Management and Occupancy Review Report for Project # MA06H052025 (Hanson Glen)

Dear Ms. Karabatsos:

The enclosed report reflects the results of the Management and Occupancy Review (MOR) of the above development, conducted by the Department of Housing and Community Development (DHCD) on February 19, 2019. The MOR is conducted to determine compliance with HUD's regulations and the Dracut Housing Authority's established management procedures and practices under the Section 8 New Construction / Substantial Rehabilitation Program. The review resulted in the following ratings:

| Category                                      | Rating        |
|---|---------------|
| General Appearance and Security               | Superior      |
| Follow-up & Monitoring of Project Inspections | Superior      |
| Maintenance/Operating Procedures              | Superior      |
| Financial Management                          | Above Average |
| Leasing & Occupancy                           | Above Average |
| Tenant/Management Relations                   | Above Average |
| General Management Practices                  | Above Average |
| Overall Rating                                | Above Average |

The deficiencies cited in the enclosed report need to be addressed in accordance with the respective corrective actions within 30 calendar days. If additional time is needed, please submit a corrective action plan within the 30 calendar days. The corrective action plan must identify a timeframe when the deficiencies will be resolved and how and what systems, controls, policies and procedures will be adjusted or changed to assure that the error does not reoccur. The corrective action plan will be monitored by DHCD until all deficiencies have been addressed. If you have any questions regarding this report please feel free to contact me at (617) 573-1163.

Robert A. Muollo

Asset Management / Redevelopment Specialist

cc. Laura Taylor, Director, Bureau of Housing Management



#### **Management Review for Multifamily Housing Projects**

#### U.S. Department of Housing and Urban Development

OMB Approval No. 2502-0178 Exp. 04/30/2018

Office of Housing - Federal Housing Commissioner

| S | u | m | m | a | ry |
|---|---|---|---|---|----|
|   |   |   |   |   |    |

| Date of On-Site Review:                                  | Date of Report:          | Project Number:  |   | Contract Number:  |
|--|--------------------------|--|---|---|
| February 19, 2019  | July 31, 2019            | MA06H052025  |   | 25  |
| Section of the Act:                                      | Name of Owner:           | Project Name:  |   | Project Address:  |
| 3 11   | Dracut Housing Authority | Hanson Glen  |   | 971 Mammoth Road, Dracut MA   |
| Loan Status:   | Contract Administrator:  | Type of Subsidy:   |   | Type of Housing:  |
| ☐ Insured<br>☐ HUD-Held<br>☐ Non-Insured<br>☐ Co-Insured | □ HUD . ☑ CA □ PBCA      | ⊠ Section 8     □ PAC     □ Section 236     □ Section 221(d)(3) BMIR | ☐ Rent Supplement ☐ RAP ☐ PRAC ☐ Unsubsidized | ☐ Family ☐ Disabled ☐ Elderly ☑ Elderly/Disabled ☐ Other (please specify) |

For each applicable category, assess the overall performance by checking the appropriate column. Indicate A (Acceptable) or C (Corrective action required). Include target completion dates (TCD) for all corrective action items. For those items not applicable, place N/A in the TCD column A. General Appearance and Security C TCD Enter a score between 1 and 100 for the General Appearance and Security Rating. A If this Section was not reviewed, enter 0. 95 is 10% of the overall score. General Appearance 늄 This category is rated 10.00 2. Security B. Follow-up and Monitoring of Project Inspections TCD Enter a score between 1 and 100 for the Follow-up and Monitoring of Project A Inspections Rating . 3. Follow-Up and Monitoring of Last Physical Inspection and  $\boxtimes$ If this Section was not reviewed, enter 0. 95 is 10% of the overall score. This category is rated 10.00 4. Follow-Up and Monitoring of Lead-Based Paint Inspection  $\boxtimes$ C. Maintenance and Standard Operating Procedures TCD Enter a score between 1 and 100 for the Maintenance and Standard Operating A Procedures Rating. 5. Maintenance If this Section was not reviewed, enter 0. 믐 90 is 10% of the overall score. 6. Vacancy and Turnover This category is rated 9.00 7. Energy Conservation D. Financial Management/Procurement TCD Enter a score between 1 and 100 for the Financial Management/Procurement Rating. If this Section was not reviewed, enter 0. 82 is 25% of the overall score 8. Budget Management 9. Cash Controls This category is rated 21.00 10. Cost Controls 11. Procurement Controls × 12. Accounts Receivable/Payable 13. Accounting and Bookkeeping E. Leasing and Occupancy Enter a score between 1 and 100 for the Leasing and Occupancy Rating. TCD A If this Section was not reviewed, enter 0. 14. Application Processing/ Tenant Selection × 80 is 25% of the overall score. This category is rated 20.00 15. Leases and Deposits X 16. Eviction/Termination of Assistance Procedures 17. Enterprise Income Verification (EIV) System Access and Ø Security Compliance 18. Compliance with Using EIV Data and Reports Ø 19. Tenant Rental Assistance Certification Systems (TRACS)  $\boxtimes$ Monitoring and Compliance 20. TRACS Security Requirements  $\boxtimes$ 21. Tenant File Security × 22. Summary of Tenant File Review  $\boxtimes$ see cover Enter a score between 1 and 100 for the Tenant Services Rating. C F. Tenant/Management Relations TCD If this Section was not reviewed, enter 0. 80 is 10% of the overall score. 23. Tenant Concerns × This category is rated 8.00 24. Provision of Tenant Services  $\boxtimes$ G. General Management Practices TCD C General Management Practices Rating. A If this Section was not reviewed, enter 0. 80 is 10% of the overall score.

This category is rated 8.00 25. General Management Operations 26. Owner/Agent Participation 27. Staffing and Personnel Practices **Overall Rating:** ☐ Superior ☑ Above Average ☐ Satisfactory ☐ Below Average ☐ Unsatisfactory 86 Overall Score: To calculate an overall score: Multiply the derived performance value by the assigned percentage of the overall rating for each category. Once all tested categories have been calculated based on the performance indicator and performance indicator values, the total calculated points is divided by the total percentage of overall rating and rounded to the nearest whole number. For convenience, a utility is included with this form which will perform all of the necessary calculations.

| Name and Title of Person Preparing this Report: (Please type or print):                   | Name and Title of Person Approving this Report (Please type or print):              |
|---|---|
| Robert A. Muotlo Asser Management / Redevelopment Specialist  Signature:  Date: 7/31/2019 | Laura A. Taylor, Director, Bureau of Housing Management  Signature:  Date: 131 2015 |

| Item<br>Number | Finding    |  | Target Completion Date / Unit Reference |
|----------------|------------|--|---|
| 22d. (xi)      | Condition: | Rent increase notification not provided to tenant in accordance with HUD requirements.   | N/A                                     |
|                | Criteria:  | 24 CFR 5.657 Section 8 Project-based Assistance Programs: Re-examination of Family Income and Composition and HUD Handbook 4350.3, Rev.1 Change 4 Ch. 7 Recertification, Unit Transfers, and Gross Rent Changes, Section 1: Annual Recertification, Par. 7-7(B) Description of Required Notices. |   |
|                | Cause:     | Unknown.   |   |
|                | Effect:    | Owner did not provide tenant(s) a 30-day advance notice of a rent increase.  |   |
|                | Action:    | For future rent increases, Owner must provide notice of rent increases in accordance with HUD Handbook 4350.3.   |   |
| 22(e)          | Condition: | HAP adjustments (pro-rations) not made to monthly requisitions for tenant move-outs.   | See Cover Sheet                         |
|                | Criteria:  | 24 CFR 5.628, HUD Handbook 4350.3, Rev.1 Change 4 Ch. 5 Determining Income and Calculating Rent.   |   |
|                | Cause:     | Unknown.   |   |
|                | Effect:    | Owner did not prorate HAP payment for the identified units.  |   |
|                | Action:    | Owner must make the necessary HAP adjustments through the reduction of normal housing assistance requisitions.   |   |
| 22f(iv)        | Condition: | Owner did not utilize the EIV Existing Tenant Search in all sample files reviewed.   | N/A                                     |
|                | Criteria:  | 24 CFR 5.233 Mandated Use of HUD's Enterprise Income Verification (EIV) System and HUD Handbook 4350.3 Rev-1, Change 4 (Par. 9-8: Using EIV Reports)   |   |
|                | Cause:     | Unknown.   |   |
|                | Effect:    | Applicants applying for assisted housing may be receiving rental assistance at the time of application at another Multifamily Housing or Public and Indian Housing location.   |   |
|                | Action:    | Owner must use and retain the Existing Tenant Search report when processing new applicants for admission in accordance with HUD Handbook 4350.3 (Par. 9-8 (B)).  |   |

| Item<br>Number | Observations / Other  |
|----------------|---|
| 1              | Recommend that all DHA staff complete EIV Security Awareness Training annually. |