# **Notice of Public Hearing**

# The Everett Housing Authority invites all tenants and the general public to a review of the Authority's Proposed Annual Plan for Fiscal Year 2021

The Annual Plan is intended to provide insight into the Authority's operations and plans for the coming fiscal year as they affect the Authority's state-aided public housing. The Proposed Annual Plan is comprised of the following elements:

- 1. Proposed Capital Improvement Plan (5-year)
- 2. Proposed Maintenance and Repair Plan
- 3. Current Operating Budget
- 4. Responses to the Performance Management Review (PMR) findings
- 5. List of housing authority policies
- 6. List of waivers from governing regulations of the Department of Housing and Community Development (DHCD)
- 7. Other elements

Hearing time and date: 5:30PM on 06/30/2020

Hearing location: Board Meeting/Annual Plan 6/30/20 5:30 PM

Virtual at https://gotomeeting.com/join/986343597

conference line at: 877-568-4106 enter passcode: 986-343-597

Residents and the general public are invited to review the Annual Plan before the hearing and may submit public comments as noted below. The Authority shall consider the concerns of any Local Tenants' Organization (LTO) or Resident Advisory Board (RAB) regarding needs and priorities and incorporate some or all of such needs and priorities in the draft plan if deemed by the Authority to be consistent with sound management. Substantive comments will be summarized and included in the Annual Plan when it is submitted to the Department of Housing and Community Development (DHCD).

- o Copies of the Annual Plan are available at the Authority's office or may be reviewed online at <a href="https://tinyurl.com/LHA-MA-AnnualPlan">https://tinyurl.com/LHA-MA-AnnualPlan</a>
- o Comments may be submitted orally at the hearing, by emailing the housing authority office, or by submitting written comments at the housing authority office. Comments must be received no later than the close of the public hearing.
- o For reasonable accommodation requests contact the housing authority office by 06/16/2020 at 12:00PM.
- o Contact information for Everett Housing Authority:

Office: 393 Ferry Street, Everett, MA 02149

Phone: (617) 387-6389

Email: skergo.eha@comcast.net

### **Detailed Instructions for Remote Access**

Due to social distancing guidelines related to the COVID-19 state of emergency, this meeting may be held remotely, not in person. The public is invited to speak, view, and/or listen to the meeting via phone, computer, laptop or tablet. To join on a smartphone: download the "GoToMeeting" app in any app store. When the meeting is about to start, open the APP, enter the meeting ID number below and click the JOIN button. To join on a computer, laptop or tablet: open your web browser and when the meeting is about to start use the link: https://gotomeeting.com/join/986343597. You may also join by calling the phone conference line at: 1 877 568 4106 when the meeting starts and entering passcode: 986-343-597 followed by the # sign. Participants will be instructed on appropriate time and manner for public comments during the hearing. Please note that this hearing may be recorded.ass.gov/doc/2020-16-remote-public-meetings-during-covid-19/download.

# Annual Plan 2021 Overview and Certification

# Everett Housing Authority Proposed Annual Plan for Fiscal Year 2021 For State-Aided Public Housing

The Annual Plan is a document compiled by housing authority staff in advance of each new fiscal year. The plan serves as both a tool for the Local Housing Authority (LHA) to reflect upon the prior fiscal year, and as an opportunity to develop a clear and transparent plan that builds on successes, identifies needs, and corrects any issues that have arisen in prior years. Additionally, the Annual Plan is an important tool for tenants, who may use the document to better understand the operations and needs of their housing authority, advocate for changes to policies and procedures, access data about the housing authority, and participate in their housing authority's governance.

In addition to the physical document, the Annual Plan is also a process of public engagement. Throughout the Annual Plan process, the LHA executive director or their designee will be expected to review the Plan with any Local Tenant Organizations (LTO's) and Resident Advisory Board (RAB) before the LHA presents the plan to the Board; make a draft available for review to all residents and the general public; post on the website and make a copy available to each LTO at least 30 business days before the public hearing; hold a hearing on the document; and collect, integrate, and report back on substantive comments. Additionally, the Local Housing Authority Board of Commissioners will read, offer recommendations, and approve the Annual Plan in advance of its submission to DHCD.

The law that mandates the Annual Plan is An Act Relative to Local Housing Authorities, Massachusetts General Laws, Chapter 121B Section 28A. The regulation that expands upon Section 28A is 760 CMR 4.16. The regulations that address Local Tenant Organization (LTO) and resident participation in the Annual Plan are 760 CMR 6.09 (3)(h) and 760 CMR 6.09(4)(a)(4).

The Everett Housing Authority's Annual Plan for their 2021 fiscal year includes the following components:

- 1. Overview and Certification
- 2. Capital Improvement Plan (CIP)
- 3. Maintenance and Repair Plan
- 4. Operating Budget
- 5. Narrative responses to Performance Management Review (PMR) findings
- 6. Policies
- 7. Waivers
- 8. Glossary
- 9. Other Elements
  - a. Tenant Satisfaction Survey 667 Program
  - b. Performance Management Review

# Annual Plan 2021 Overview and Certification

### **State-Aided Public Housing Developments**

The following table identifies the state-aided public housing units with developments of more than 8 units listed separately. Units in developments of 8 or fewer units are aggregated as noted. Units that the LHA provides to assist clients of the Department of Mental Health (DMH), the Department of Developmental Services (DDS), or other agencies are also aggregated separately.

Dev No	Туре	Development Name	Num Bldgs	Year Built	Dwelling Units
200-03	Family	Cherry Street 200-03	15	1955	64
200-02	Family	DUNCAN ROAD 200-02	15	1952	60
667-02	Elderly	GLENDALE TOWERS 667-02	1	1970	120
667-01	Elderly	GOLDEN AGE CIRCLE 667-01	3	1958	39
200-01	Family	RUSSELL STREET 200-01	72	1950	268
667-1A	Elderly	WHITTIER 667-1A	18	1960	120
Total			124		671

# Massachusetts Rental Voucher Program (MRVP)

The Massachusetts Rental Voucher Program (MRVP) is a state-funded program that provides rental subsidies to low-income families and individuals. In most cases, a "mobile" voucher is issued to the household, which is valid for any market-rate housing unit that meets the standards of the state sanitary code and program rent limitations. In some cases, vouchers are "project-based" into a specific housing development; such vouchers remain at the development if the tenant decides to move out.

Everett Housing Authority manages 32 MRVP vouchers.

# **Federally Assisted Developments**

Everett Housing Authority also manages Federally-assisted public housing developments and/or federal rental subsidy vouchers serving 365 households.

# Annual Plan 2021 Overview and Certification

### **LHA Central Office**

Everett Housing Authority 393 Ferry Street, Everett, MA, 02149 Stephen Kergo, Executive Director

Phone: 617-387-6389

Email: skergo.eha@comcast.net

## **LHA Board of Commissioners**

	<u>Role</u>	<u>Category</u>	<u>From</u>	<u>To</u>
John Barrett	Treasurer	Labor Appointee	03/15/2016	04/15/2016
Philip Colameta	Vice-Chair		06/01/2016	06/01/2018
Robert Norton	Member	State Tenant Rep	06/27/2016	06/01/2019
Dominic Puleo	Chair		03/01/2006	03/01/2011

### **Plan History**

The following required actions have taken place on the dates indicated.

REQ	UIREMENT	DATE
		COMPLETED
A.	Advertise the public hearing on the LHA website.	05/15/2020
В.	Advertise the public hearing in public postings.	05/15/2020
C.	Notify all LTO's of the hearing and provide access to the	
	Proposed Annual Plan.	
D.	Post draft AP for tenant and public viewing.	
E.	Hold quarterly meeting with LTO to review the draft AP. (Must	
	occur before the LHA Board reviews the Annual Plan.)	
F.	Annual Plan Hearing. Hosted by the LHA Board, with a quorum	
	of members present.	
G.	Executive Director presents the Annual Plan to the Board.	
Н.	Board votes to approve the AP.	

This Annual Plan (AP) will be reviewed by the Department of Housing and Community Development (DHCD) following the public comment period, the public hearing, and LHA Board approval.

# Annual Plan Capital Improvement Plan (CIP)

### **Capital Improvement Plan**

#### **DHCD Description of CIPs:**

The Capital Improvement Plan (CIP) is a five year plan which identifies capital projects, provides a planning scope, schedule and budget for each capital project and identifies options for financing and implementing the plan. The CIP identifies anticipated spending for each Department of Housing and Community Development (DHCD) fiscal year (July 1 to June 30) based on the project schedules.

Local Housing Authorities (LHAs) receive yearly awards from DHCD (Formula Funding Awards) which they target to their most urgent capital needs in their CIP. They may also receive special awards from DHCD for specific projects which meet specific criteria. Special awards may be given for certain emergency, regulation compliance, energy and water conservation, and other projects. The first three years of the CIP are based on actual awards made to the LHA, while years four and five are based on estimated planning amounts, not actual awards.

LHAs may sometimes secure other sources of funding and assistance that you will note in their CIP, such as: Community Preservation Act (CPA) funding, Community Development Block Grant (CDBG) funding, Local Affordable Housing Trust Funds (AHTF), HOME grants, income from leasing a cell tower on their property, savings from net meter credit contracts with solar developers, utility rebates and contracted work from utility providers, and Sheriff's Department work crews. However, not all of these funding sources are available every year, or in all communities.

The CIP includes the following parts:

- A table of available funding sources and amounts
- A list of planned capital projects showing spending per fiscal year
- A table showing special awards and other funding for targeted projects, if any, which supplements Formula Funding awarded to the LHA
- A 'narrative' with a variety of additional information.

# **Annual Plan**

### **Capital Improvement Plan (CIP)**

# Aggregate Funding Available for Projects in the First Three Years of the CIP:

Category of Funds	Allocation	Planned Spending	Description
Balance of Formula Funding (FF)	\$2,666,603.64	Spending	Total of all FF awards minus prior FF spending
LHA Emergency Reserve	\$399,990.55		Amount to reserve for emergencies
Net FF Funds (First 3 Years of the CIP)	\$2,266,613.09		Funds to plan & amount actually planned in the first 3 years of the CIP
ADA Set-aside	\$15,063.00	\$15,063.00	Accessibility projects
DMH Set-aside	\$0.00	\$0.00	Dept. of Mental Health facility
DDS Set-aside	\$0.00	\$0.00	Dept. of Developmental Services facility
Unrestricted Formula Funding (FF)	\$2,251,550.09	\$2,251,825.20	Funds awarded by DHCD to be used on projects selected by the LHA and approved by DHCD.
Special DHCD Funding	\$75,599.00	\$75,599.00	Targeted awards from DHCD
Community Development Block Grant (CDBG) Funds	\$0.00	\$0.00	Federal funds awarded by a city or town for specific projects.
Community Preservation Act (CPA) Funds	\$0.00	\$0.00	Community Preservation Act funds awarded by a city of town for specific projects.
Operating Reserve(OR) Funds	\$0.00	\$0.00	Funds from the LHA's operating budget.
Other Funds	\$0.00	\$0.00	Funds other than those in the above categories. See explanation below.
Total funds and planned spending	\$2,342,212.09	\$2,342,487.20	Total of all anticipated funding available for planned projects and the total of planned spending.

### Annual Plan

#### Capital Improvement Plan (CIP)

#### **CIP Definitions:**

**ADA Set-aside** is funding allocated within the Formula Funding (FF) for use on projects that improve accessibility for people with disabilities. 10% of FF awards are designated for this purpose.

**Available State Bond Funding** is the amount of State Bond Funding available to the LHA for the first three years of the CIP. It is calculated by totaling all of FF and Special Awards granted to the LHA through the end of the third year of the plan and subtracting the amount of these funds spent prior to July 1 of the first year of the plan.

**Amount spent prior to the plan** is the total amount of Formula Funding (FF) and Special Awards spent prior to July 1 of the first year of the plan.

**Capital project** is a project that adds significant value to an asset or replaces building systems or components. Project cost must be greater than \$1000.

CDBG stands for Community Development Block Grant, a potential source of project funds.

CPA stands for Community Preservation Act, a potential source of project funds.

**CapHub Project Number** is the number given to projects entered into DHCD's project management system known as CapHub.

**DMH Set-aside** is funding allocated within the Formula Funding (FF) for use on facilities leased to the Department of Mental Health (DMH) program vendors, if any exist at this LHA.

**DDS Set-aside** is funding allocated within the Formula Funding (FF) for use on facilities leased to the Department of Developmental Services (DDS) program vendors, if any exist at this LHA.

**Formula Funding** (FF) is an allocation of state bond funds to each LHA according to the condition (needs) of its portfolio in comparison to the entire state-aided public housing portfolio.

**Operating Reserve** is an account, funded from the LHA operating budget, primarily used for unexpected operating costs, including certain extraordinary maintenance or capital projects.

**Other Funds** could include other funding by the city or town or from other sources.

**Special Awards** are DHCD awards targeted to specific projects. Award programs include funds for emergencies beyond what an LHA can fund, for complying with regulatory requirements, for projects that will save water or energy use, and various other programs the department may run from time to time.

Total Cost is the sum of investigation, design, administration, permitting, and construction costs for a project

**Unrestricted Formula Funding (FF)** is money awarded to the LHA by DHCD under the Formula Funding program other than amounts set aside (restricted) for accessibility improvements or for facilities operated by DMH or DDS.

### **Capital Improvement Plan (CIP)**

Formula Funding and Special DHCD Award Planned Spending - Other funding not included

Cap Hub Project Number	Project Name	Development(s)	Total Cost	Amount Spent Prior to Plan	Remaining Planned for 2020	fy2021 Planned	fy2022	fy2023	fy2024	fy2025
093043	2008 FF Master CFA	GOLDEN AGE CIRCLE 667-01	\$4,500	\$4,500	\$0	\$0	\$0	\$0	\$0	\$0
093068	Elevator upgrades	GLENDALE TOWERS 667-02	\$780,322	\$24,890	\$8,387	\$747,046	\$0	\$0	\$0	\$0
093070	Walkway replacement	WHITTIER 667-1A	\$13,800	\$9,540	\$4,260	\$0	\$0	\$0	\$0	\$0
093071	Storm Door Replacement	DUNCAN ROAD 200-02	\$152,844	\$140,351	\$12,493	\$0	\$0	\$0	\$0	\$0
	Cherry Street Chimney Repairs	Cherry Street 200-03	\$240,678	\$15,000	\$2,716	\$222,963	\$0	\$0	\$0	\$0
093075	Replace shutoff (gate) valves	GLENDALE TOWERS 667-02	\$50,000	\$0	\$0	\$0	\$0	\$1,579	\$48,422	\$0
093077	Whittier shower replacement study	WHITTIER 667-1A	\$8,000	\$0	\$1,429	\$6,572	\$0	\$0	\$0	\$0
	FF: H&S FY20: Replace damaged exterior steps/stoops at site	GOLDEN AGE CIRCLE 667-01	\$30,500	\$3,518	\$26,982	\$0	\$0	\$0	\$0	\$0
	FF: H&S FY20: Replace 3 large exterior sets of stairs and attach walkways & handrails	RUSSELL STREET 200-01	\$53,000	\$4,383	\$9,352	\$39,266	\$0	\$0	\$0	\$0
	HVAC System Replacement Office	GLENDALE TOWERS 667-02	\$38,500	\$27,250	\$-27,250	\$38,500	\$0	\$0	\$0	\$0
•	Concrete stair replacement	RUSSELL STREET 200-01	\$186,000	\$0	\$0	\$0	\$0	\$186,000	\$0	\$0

### **Capital Improvement Plan (CIP)**

Formula Funding and Special DHCD Award Planned Spending - Other funding not included

Cap Hub Project Number	Project Name	Development(s)	Total Cost	Amount Spent Prior to Plan	Remaining Planned for 2020	fy2021 Planned	fy2022	fy2023	fy2024	fy2025
•	Carbon Monoxide Detector Replacement	Russell, Duncan, Cherry, Glendale, Golden Age Circle, Whittier	\$63,024	\$0	\$0	\$63,024	\$0	\$0	\$0	\$0
•	Stove Replacement	Russell, Duncan, Cherry	\$236,429	\$0	\$0	\$0	\$236,429	\$0	\$0	\$0
•	Roof Replacement at Russell St.	RUSSELL STREET 200-01	\$1,281,545	\$0	\$0	\$0	\$0	\$439	\$53,296	\$437,135
•	Screen door replacement	Cherry Street 200-03	\$172,608	\$0	\$0	\$0	\$172,608	\$0	\$0	\$0
•	Cherry Street roof replacement - Link to FISH 093074	Cherry Street 200-03	\$0	\$0	\$0	\$0	\$0	\$0	\$0	\$0
•	Repaving asphalt walkways and driveways	Cherry Street 200-03	\$249,940	\$0	\$0	\$0	\$199,314	\$50,627	\$0	\$0
•	Golden Age Circle Kitchen Cabinet and Countertop Replacement	GOLDEN AGE CIRCLE 667-01	\$57,327	\$0	\$0	\$0	\$0	\$57,327	\$0	\$0
•	Generator Replacement	GLENDALE TOWERS 667-02	\$291,400	\$0	\$0	\$0	\$0	\$3,606	\$184,564	\$103,232
•	Administration building walkway/ramp repairs	GLENDALE TOWERS 667-02	\$7,000	\$0	\$0	\$0	\$7,000	\$0	\$0	\$0

### **Capital Improvement Plan (CIP)**

Formula Funding and Special DHCD Award Planned Spending - Other funding not included

Cap Hub Project Number	Project Name	Development(s)	Total Cost	Amount Spent Prior to Plan	Remaining Planned for 2020	fy2021 Planned	fy2022	fy2023	fy2024	fy2025
	Carpet Replacement Main Office Building	GLENDALE TOWERS 667-02	\$31,885	\$0	\$0	\$0	\$0	\$0	\$31,885	\$0
	Replacement of the shower stalls and adjacent plumbing and fixtures	WHITTIER 667-1A	\$483,054	\$0	\$0	\$0	\$0	\$1,442	\$248,137	\$233,477
•	Roof replacement	GLENDALE TOWERS 667-02	\$366,325	\$0	\$0	\$0	\$9,400	\$290,270	\$66,657	\$0
TOTALS			\$4,798,680	\$229,432	\$38,367	\$1,117,369	\$624,751	\$591,286	\$632,959	\$773,843

### **Annual Plan**

### **Capital Improvement Plan (CIP)**

### FUNDS IN ADDITION TO ANNUAL FORMULA FUNDING AWARD

Cap Hub	Project Name	DHCD Special Special DHCD Awards Other Funding								
Project Number		Award Comment	Emergency Reserve	Compliance Reserve	Sustain- ability	Special Awards	CDBG	СРА	Operating Reserve	Other Funds
093078 093079	FF: H&S FY20: Replace damaged exterior steps/stoops at site FF: H&S FY20: Replace 3 large exterior sets of stairs and attach walkways & handrails	H&S FY20: Replace damaged exterior steps/stoops at site  H&S FY20: Replace 3 large exterior sets of stairs and attach walkways & handrails	\$0 \$0	\$0 \$0	\$0 \$0	\$30,500 \$53,000	\$0 \$0	\$0 \$0	\$0 \$0	\$0 \$0
TOTALS			\$0	\$0	\$0	\$83,500	\$0	\$0	\$0	\$0

### Capital Improvement Plan (CIP) Narrative

### **Including Requests to DHCD & Supporting Statements**

### 1. Request for increased spending flexibility.

DHCD designates a spending target (cap share) and an allowable spending range for each year of the CIP. A Housing Authority may request to shift the cap shares of the first three years in order to increase scheduling flexibility. A CIP utilizing this flexibility is called an Alternate CIP. The total spending over three years and over five years must continue to meet the limits set by DHCD. DHCD will approve an Alternate CIP only with acceptable justification and only if funding is available.

Everett Housing Authority has not submitted an Alternate CIP.

### 2. Request for additional funding.

A Housing Authority may request additional funding from DHCD for projects that qualify as emergencies, required legal compliance upgrades, or sustainability improvements.

Everett Housing Authority has not requested additional funding.

### 3. Overall goals of the Housing Authority's CIP

Everett Housing Authority in this years' CIP is addressing the most concerning capital issues facing our authority. We have a project to remove and replace the roofs at our 200-01 development. There has been a sharp increase in maintenance work to repair roof leaks at this development. We have a project to address an aging emergency generator in our 667-02 high-rise building. The generator is vital to the emergency system of that building in the case of a loss of power; it is reaching its useful life.

#### 4. Changes from the Housing Authority's previous CIP

Every new CIP differs from the previous CIP because projects have been completed and a new year has been added with new projects. These changes and other significant changes to the content of the CIP are highlighted below:

We have added the following projects to our plan. At our 200-01 Roof Replacement & Concrete stair replacement at Russell St. At our 667-01 Kitchen Cabinet and Counter Top Replacement & at our 667-02 Generator Replacement

### 5. Requirements of previous CIP approval

There were no special conditions attached to the approval of our previous CIP.

# Annual Plan Capital Improvement Plan

### 6. Quarterly capital reports

Our most recent quarterly capital report (form 80 and 90) was submitted on 03/31/2020.

### 7. Capital Planning System (CPS) updates

Our CPS facility data has been updated with current condition information, including changes resulting from projects completed in the past year, as of 06/30/2020.

### 8. Project priorities

All the projects in our CIP are high priority (Priority 1 and 2 projects).

### 9. High priority deficiencies

We have not been able to include all of our high priority (CPS priority 1 and 2) projects in our CIP:

We have exhausted our funds at this time. We will address further projects when additional funds become available.

### 10. Accessibility

We have identified the following accessibility deficiencies in our portfolio:

We need a ramp at our 667-02 Admin Office

We have incorporated the following projects in our CIP to address accessibility deficiencies: Yes we have

#### 11. Special needs development

Everett Housing Authority does not have a special needs (167 or 689 programs) development.

#### 12. Energy and water consumption

Our 12 most recent monthly energy reports are for months 1/2019 to 12/2019.

The following table lists the DHCD thresholds for Per Unit Monthly (PUM) expense for electricity, natural gas, oil, and water use and the developments at the Housing Authority that have expenses in excess of the thresholds, if any.

# Annual Plan Capital Improvement Plan

Draft Revised for Hearing

	Electric	Gas	Oil	Water
	PUM > Threshold	PUM > Threshold	PUM > Threshold	PUM > Threshold
Threshold PUM:	\$100	\$80	\$50	\$60

200-01

200-02

200-03

667-1A

667-02

We have installed low flow toilets at all the above locations which also include shower heads.

### 13. Energy or water saving initiatives

Everett Housing Authority is not currently pursuing any energy or water-saving audits or grants that could affect CIP project scope, costs or timing of projects.

### 14. Vacancy rate

Our unadjusted vacancy rate reported to DHCD is as follows. (The unadjusted vacancy rate captured in these figures is the percentage of ALL housing units that are vacant, including both offline units being used for other purposes and units with DHCD vacancy waivers.)

1% c. 667 (DHCD Goal 2%)

0% c. 200 (DHCD Goal 2%)

0% c. 705 (DHCD Goal 2%)

#### 15. Vacancies

Everett Housing Authority has no units listed as vacant, proposed to be vacant, or at risk of becoming vacant.

### Maintenance and Repair Plan

### **Maintenance Objective**

The goal of good property maintenance at a public housing authority is to serve the residents by assuring that the homes in which they live are decent, safe, and sanitary.

#### **About This Maintenance and Repair Plan**

This Maintenance & Repair Plan consists of several subsections describing maintenance systems followed by charts showing typical preventive maintenance, routine maintenance, and unit inspection tasks and schedules. These subsections are:

- a. Classification and Prioritization of Maintenance Tasks Defines and prioritizes types of work to be accomplished by maintenance staff and vendors. Explains how the housing authority is expected to respond to work orders (tasks or requests) based on the work order classification.
- b. **Emergency Response System** Defines what constitutes an emergency and how to notify staff of an emergency.
- c. **Normal Maintenance Response System** How to contact the maintenance staff for a non-emergency request.
- d. **Work Order Management** Description of the housing authority's system for managing work orders (tasks and requests).
- e. **Maintenance Plan Narrative & Policy Statement** Self-assessment, basic information, and goals for the coming year, along with a description of the housing authority's maintenance program.
- f. **Preventive Maintenance Schedule** A listing and schedule of tasks designed to keep systems and equipment operating properly, to extend the life these systems and equipment, and to avoid unexpected breakdowns.
- g. **Routine Maintenance Schedule** A listing and schedule of ordinary maintenance tasks such as mopping, mowing, raking, and trash collection required to keep the facilities in good condition.
- h. **Unit Inspections** Scheduling of annual unit inspections.

#### **Classification and Prioritization of Maintenance Tasks**

Maintenance items are tracked as "work orders" and are classified in the following categories. They are prioritized in the order listed. The following classifications and prioritization are required by the Department of Housing and Community Development (DHCD).

- I. **Emergencies** Emergencies are only those conditions which are **immediately threatening** to the life or safety of our residents, staff, or structures.
  - Goal: initiated with 24 to 48 hours.
- II. Vacancy Refurbishment Work necessary to make empty units ready for new tenants.
  - After emergencies, the refurbishment of vacancies for immediate re-occupancy
    has the highest priority for staff assignments. Everyday a unit is vacant is a day of
    lost rent.
  - Goal: vacancy work orders are completed within 30 calendar days or if not completed within that timeframe, LHA has a waiver.
- III. **Preventive Maintenance** Work which must be done to **preserve and extend the useful life** of various elements of your physical property and avoid emergency situations.
  - A thorough Preventive Maintenance Program and Schedule that deals with all elements of the physical property is provided later in the document.
  - The Preventive Maintenance Program is reviewed and updated annually and as new systems and facilities are installed.
- IV. **Programmed Maintenance** Work which is important and is completed to the greatest extent possible within time and budget constraints. Programmed maintenance is grouped and scheduled to make its completion as efficient as possible. Sources of programmed maintenance include:
  - Routine Work includes those tasks that need to be done on a regular basis to keep our physical property in good shape. (Mopping, Mowing, Raking, Trash, etc.)
  - Inspections are the other source of programmed maintenance.
    - o Inspections are visual and operational examinations of parts of our property to determine their condition.
    - o All dwelling units, buildings and sites must be inspected at least annually.
    - O Goal: Inspection-generated work orders are completed within 30 calendar days from the date of inspection, OR if cannot be completed within 30 calendar days, are added to the Deferred Maintenance Plan or the Capital Improvement Plan in the case of qualifying capital repairs (unless health/safety issue).
- V. **Requested Maintenance** Work which is requested by residents or others, does not fall into any category above, and should be accomplished as time and funds are available.
  - Requests from residents or others for maintenance work which does not fall into one of the other categories has the lowest priority for staff assignment.
  - Goal: Requested work orders are completed in 14 calendar days from the date
    of tenant request or if not completed within that timeframe (and not a health or
    safety issue), the task is added and completed in a timely manner as a part of
    the Deferred Maintenance Plan and/or CIP.

### **Emergency Request System**

For emergency requests call the numbers listed here. Qualifying emergency work requests are listed below.

METHOD	CONTACT INFO.	TIMES
Call Answering Service	(617) 387-6389	4:30PM - 8:00AM
Call LHA at Phone Number	(617) 387-6389	8:00AM - 4:30PM

EHA responds to Lockouts after regular work hours at its Elderly/Disabled Housing developments only.

List of Emergencies - Emergencies are those conditions which are immediately threatening to the life or safety of our residents, staff, or structures. The following is a list of typical conditions that warrant an emergency response. If there is an emergency condition whether or not enumerated on this list please notify the office or answering service at the numbers listed above. If you have any questions regarding this list or other matters that may constitute an emergency, please contact the Everett Housing Authority main office.

QUALIFYING EMERGENCY WORK REQUESTS
Fires of any kind (Call 911)
Gas leaks/ Gas odor (Call 911)
No electric power in unit
Electrical hazards, sparking outlets
Broken water pipes, flood
No water/ unsafe water
Sewer or toilet blockage
Roof leak
Lock outs
Door or window lock failure
No heat
No hot water
Snow or ice hazard condition
Dangerous structural defects
Inoperable smoke/CO detectors, beeping or chirping
Elevator stoppage or entrapment

### **Normal Maintenance Request Process**

Make normal (non-emergency) maintenance requests using the following methods:

METHOD	CONTACT INFO.	TIMES
Text Phone Number		
Call Answering Service	(617) 387-6389	4:30PM - 8:00AM
Call Housing Authority Office	(617) 387-6389	8:00AM - 4:30PM
Submit Online at Website		
Email to Following Email		
Other		

### **Work Order Management**

A. DHCD review of this housing authority's operations shows that the authority uses the following system for tracking work orders:

Type of work order system: PHAWeb

Work order classification used:

Emergency	<b>√</b>
Vacancy	<b>✓</b>
Preventative Maintenance	<b>✓</b>
Routine	
Inspections	
Tenant Requests	

B. We also track deferred maintenance tasks in our work order system.

C. Our work order process includes the following steps:

Step	Description	Checked steps are used by LHA
1	Maintenance Request taken/submitted per the standard procedures listed above for the Emergency Request System and the Normal Maintenance Request Process.	<b>V</b>
2	Maintenance Requests logged into the work system	<b>✓</b>
3	Work Orders generated	$\checkmark$
4	Work Orders assigned	<b>✓</b>
5	Work Orders tracked	$\checkmark$
6	Work Orders completed/closed out	<b>✓</b>
7	Maintenance Reports or Lists generated	$\checkmark$

#### Maintenance Plan Narrative

Following are Everett Housing Authority's answers to questions posed by DHCD.

- A. Narrative Question #1: How would you assess your Maintenance Operations based on feedback you've received from staff, tenants, DHCD's Performance Management Review (PMR) & Agreed Upon Procedures (AUP), and any other sources?
  - The Everett Housing Authority has always received positive feedback concerning our maintenance operations from the majority of residents.
- B. Narrative Question #2: What changes have you made to maintenance operations in the past year?
  - Our maintenance operations has remained the same. EHA has created a new Maintenance Plan that describes our maintenance operations.
- C. Narrative Question #3: What are your maintenance goals for this coming year?
  - Our Maintenance Goals for the upcoming year are to meet our deadlines for vacancy rehab and annual Inspection work orders. To ensure that our systems are up-to-date and functioning properly.

### D. Maintenance Budget Summary

The budget numbers shown below are for the consolidated budget only. They do not include values from supplemental budgets, if any.

	Total Regular Maintenance Budget	Extraordinary Maintenance Budget
Last Fiscal Year Budget	\$1,241,388.00	\$12,000.00
Last Fiscal Year Actual Spending	\$1,139,185.00	\$31,784.00
Current Fiscal Year Budget	\$1,354,641.00	\$90,000.00

### E. Unit Turnover Summary

# Turnovers Last Fiscal Year	54
Average time from date vacated to	22 days
make Unit "Maintenance Ready"	22 days
Average time from date vacated to	
lease up of unit	39 days

#### **Attachments**

These items have been prepared by the Everett Housing Authority and appear on the following pages:

<u>Preventive Maintenance Schedule</u> - a table of preventive maintenance items showing specific tasks, who is responsible (staff or vendor), and the month(s) they are scheduled

<u>Deferred Maintenance Schedule</u> - a table of maintenance items which have been deferred due to lack of resources.

Preven	ce Schedule and Checklist  DEVELOPMENT: Russell St													
LHA NAME: Everett			DE	VEL	OPM	ENT:	Rus	sell :	St					
<b>Buildings &amp; Grounds Preventive Maint</b>	enance													
Building Envelope														
TASK	Frequency	Ву	Jan	Feb	Mar	Apr	May	Jun	Jul	Aug	Sep	Oct	Nov	Dec
Check cracks, water pooling, leaks, flashing	Monthly	Staff	Χ	Х	Χ	Χ	Χ	Χ	Χ	Χ	Х	Χ	Х	Х
Reseal/Inspect Joints	Every 5yrs	Staff					Χ							
<b>SLOPED ROOF</b> - Remove moss, clear debris from gutters/downspouts	Annually	Staff										х		
Recaulk roof flashing	Every 2 Yrs /	Staff /				Х								
Recault 1001 Hashing	As Needed	Vendor				^								
<b>WALLS</b> - Repair mortar joints, Replace Bricks (as needed)	As Needed	Staff / Vendor				х								
DOORS - Wash, check weather stripping, re-paint as needed	Annually	Staff				Х								
FOUNDATION - Check cracks, vent covers	Annually	Staff				Х								
EVERIOR CLIREACEC FLYTURES Definish	F	Staff /												
EXTERIOR SURFACES, FIXTURES - Refinish	Every 10yrs	Vendor												
Building Interior														
<b>WOOD FLOORS</b> - Refinish, polish	As Needed	Staff												
VINYL FLOORS - Refinish, polish	As Needed	Staff												
CEILINGS - Refinish	As Needed	Staff /												
<u> </u>	7.0.1100000	Vendor												
<b>WALLS</b> - Refinish	As Needed	Staff /												
		Vendor												
WALLS - Recaulk (kitchen and bath)	As Needed	Staff / Staff	Х	Х	Х	Х	Х	Х	Х	Х	Х	Х	Х	Х
WALLS - Wash off hand prints and dirt in high Pest Control	Weekly	Stall	^	^	^	^	^	^	^	^	۸	^	^	^
PEST CONTROL - Notify residents, Apply Chemicals	Monthly / As Needed	Vendor	Х	Х	Х	Х	Х	X	Х	Х	Х	Х	Х	Х
Common Room & Laundry														
LAUNDRY - Wipe surfaces, empty trash, mop floor, clean behind machines, check lint traps and clean as needed	Weekly	Staff	Х	Х	Х	Х	Χ	Х	Х	Х	Х	Х	Х	Х

Prev	<mark>entive Maint</mark>	enance	Sche	dule	and	Che	cklis	t						
LHA NAME: Everett			DE	VEL	OPM	ENT	Rus	sell	St					
<b>Buildings &amp; Grounds Preventive Maint</b>	enance													
TASK	Frequency	Ву	Jan	Feb	Mar	Apr	May	Jun	Jul	Aug	Sep	Oct	Nov	Dec
Landscaping														
Mulch landscape beds	Annually	Staff				Χ								
Shrubs, Trees (remove broken, dead, deformed branches)	Weekly / Seasonal	Staff			Х	Х	Х	Х	Х	Х	Х	Х	Х	
Remove weeds (don't let weeds go to seed)	Weekly / Seasonal	Staff			х	х	х	х	х	х	х			
Pest / Disease - Monitor, Integrated Pest Mgmt & Natural Gardening. DON'T use products harmful to environment	Monthly	Staff				х	Х	Х	х	х	х	х		
Grounds														
Walks, Paving, Curbs - monitor, clean, repair as needed	Monthly	Staff	х	х	х	х	х	х	х	х	х	х	х	Х
Parking Lot - Monitor condition, clean and reseal as needed	Annually	Staff / Vendor									Х			
				·										

Prev	entive Maint	enance	Sche	dule	and	Che	cklis	t						
LHA NAME: Everett							: Rus		St					
Mechanical, Electrical Systems Preve	ntive Mainten	ance												
HVAC (Heating, Ventilation, Air Conditioning)														
TASK	Frequency	Ву	Jan	Feb	Mar	Apr	May	Jun	Jul	Aug	Sep	Oct	Nov	Dec
FURNACE, AHU - Filter Changing / Cleaning, Service	Annually	Staff / Vendor									Х			
FCU, Window AC Filters, Duct Cleaning - Clean, Replace as needed	Bi-Annually	Staff					х						х	
Air Source Heat Pumps - Check Oil	Monthly	Staff	Х	Х	Х	Х	Х	Х	Х	Х	Х	Х	Х	Х
Water system														
Test / Check Water Temperatures	Bi-Annually /	Staff					Х					Х		
Lubricate valves and pumps	Annually Bi-Annually	Vendor					Х					Х		
Clean, Test integrity, Change Washers	Annually	Staff / Vendor									х			
Test pressure	Weekly	Staff	Х	Х	Х	Х	Х	Х	Х	Х	Х	Х	Х	Х
Plumbing														
Toilets - check for leaks, running water	Annually	Staff						Х						
Faucets and shut-offs - check for leaks, drips	Annually	Staff						X						
Boilers/HW Tanks - Inspect, service	Quarterly	Staff / Vendor			х			х			Х			х
Pumps - sump pump in basement, confirm operational	Weekly / Monthly	Staff	х	Х	Х	Х	Х	Х	Х	х	Х	Х	Х	Х
·	,													
Sanitary system														
Clean, Lubricate valves and pumps	Bi-Annually	Vendor					Х					Х		
Replace toilet mechanism	Every 5yrs	Staff / Vendor									Х			
Test system integrity	Annually	Staff / Vendor									Х			
Storm drain system														
Clean, Lubricate valves and pumps	Bi-Annually	Vendor					Х					Х		
Test system integrity	Annually	Staff / Vendor									Х			
Electrical system		VEHUUI												
Tighten connections in transformers and junctions	As Needed	Vendor		I	I					Handbo		I		I
Clean, Test	As Needed	Vendor	Howev	er, if thi	s was n					be perfo		y licens	ed EC a	fter an
Fire Alarms														
System (Hardwired) - Clean, Test	Annually	Vendor							Χ					
Fire Extinguishers - Test, Recharge, Replace (if necessary)	Annually	Vendor							Х					

Preventive Maintenance Schedule and Checklist													
LHA NAME: Everett DEVELOPMENT: Russell St													
Mechanical, Electrical Systems Preventive Maintenance													
Monthly	Staff	Χ	Χ	Χ	Х	Х	Χ	Χ	Χ	Χ	Χ	Χ	Χ
	ive Maintena	ive Maintenance	DE ive Maintenance	DEVEL	DEVELOPMI	DEVELOPMENT:	DEVELOPMENT: Russive Maintenance	DEVELOPMENT: Russell Sive Maintenance	DEVELOPMENT: Russell St	DEVELOPMENT: Russell St	DEVELOPMENT: Russell St	DEVELOPMENT: Russell St ive Maintenance	DEVELOPMENT: Russell St ive Maintenance

Preventive Maintenance Schedule and Checklist														
LHA NAME: Everett			DE	VEL	ОРМ	ENT:	Rus	sell	St					
<b>Dwelling Unit Preventive Maintenance</b>			•											
Heat and smoke detectors														
TASK	Frequency	Ву	Jan	Feb	Mar	Apr	May	Jun	Jul	Aug	Sep	Oct	Nov	Dec
Battery Heat / Smoke Detectors - Test, Change batteries	Annually										Χ			
Test hardwired detectors (with System)	Annually										Χ			
Pest control														
Notify Residents, Install Chemicals	Monthly / As Needed	Vendor	Х	Х	Х	Х	Х	Х	Х	Х	Х	Х	Х	Х
Recaulk (kitchen and bath)	At Turnover / As Needed													
Kitchen fixtures														
KITCHEN - Clean Range, Microwave, Refrigerator	Annually										Χ			
GAS STOVE - Valve and line cleaning	Annually	Vendor									Χ			
UNIT APPLIANCES - clean interior and exterior, vacuum under and behind	Annually	Resident Staff						Х						
HVAC fixtures														
Air Source Heat Pumps - Vacuum, Clean Condenser	Annually	Staff										Χ		
Unit Forced Hot Water - Check for Air locks, Bleed	Annually	Staff / Vendor									Х	Х		
Unit Electrical Baseboard - Vacuum around fins	Annually	Resident										Χ		
Unit Forced Hot Air - Vacuum Vents	Annually	Resident										Χ		
Unit Bathroom Fans - Inspect, Vacuum, Clean covers	Annually	Resident		_				Х	_					
													1	1

Preven	ce Schedule and Checklist DEVELOPMENT: Duncan / Winthrop RD													
LHA NAME: Everett			DE	VEL	OPM	ENT:	Dun	can	/ Win	thro	p RD			
<b>Buildings &amp; Grounds Preventive Maint</b>	enance													
Building Envelope														
TASK	Frequency	Ву	Jan	Feb	Mar	Apr	May	Jun	Jul	Aug	Sep	Oct	Nov	Dec
Check cracks, water pooling, leaks, flashing	Monthly	Staff	Χ	Χ	Χ	Χ	Χ	Χ	Χ	Χ	Χ	Χ	Χ	Χ
Reseal/Inspect Joints	Every 5yrs	Staff					Χ							
<b>SLOPED ROOF</b> - Remove moss, clear debris from gutters/downspouts	Annually	Staff										х		
Recaulk roof flashing	Every 2 Yrs /	Staff /				Х								
Recault 1001 Hashing	As Needed	Vendor				^								
WALLS - Repair mortar joints, Replace Bricks (as needed)	As Needed	Staff / Vendor				Х								
DOORS - Wash, check weather stripping, re-paint as needed	Annually	Staff				х								
FOUNDATION - Check cracks, vent covers	Annually	Staff				Х								
		Staff /												
EXTERIOR SURFACES, FIXTURES - Refinish	Every 10yrs	Vendor												
Building Interior														
<b>WOOD FLOORS</b> - Refinish, polish	As Needed	Staff												
VINYL FLOORS - Refinish, polish	As Needed	Staff												
CEILINGS - Refinish	As Needed	Staff /												
<u> </u>	7.5.1100000	Vendor												
WALLS - Refinish	As Needed	Staff /												
		Vendor												
WALLS - Recaulk (kitchen and bath)	As Needed	Staff /												<u> </u>
WALLS - Wash off hand prints and dirt in high	Weekly	Staff	Х	Х	Х	Х	Х	Х	Х	Х	Х	Х	Х	Х
Pest Control	Monthly /													
PEST CONTROL - Notify residents, Apply Chemicals	Monthly / As Needed	Vendor	Х	Х	Х	Х	Х	Х	Х	Х	Х	Х	Х	Х
Common Room & Laundry														
LAUNDRY - Wipe surfaces, empty trash, mop floor, clean behind machines, check lint traps and clean as needed	Weekly	Staff	Х	Х	Х	Х	Χ	Χ	Х	Х	Х	Х	Х	Х

Prev	<mark>entive Maint</mark>	enance	Sche	dule	and	Che	cklis	t						
LHA NAME: Everett			DE	VEL	ОРМ	ENT	: Dun	can	/ Win	thro	p RD			
<b>Buildings &amp; Grounds Preventive Maint</b>	enance													
TASK	Frequency	Ву	Jan	Feb	Mar	Apr	May	Jun	Jul	Aug	Sep	Oct	Nov	Dec
Landscaping														
Mulch landscape beds	Annually	Staff				Χ								
Shrubs, Trees (remove broken, dead, deformed branches)	Weekly / Seasonal	Staff			Х	Х	Х	Х	Х	Х	Х	Х	Х	
Remove weeds (don't let weeds go to seed)	Weekly / Seasonal	Staff			х	х	х	х	х	х	х			
Pest / Disease - Monitor, Integrated Pest Mgmt & Natural Gardening. DON'T use products harmful to environment	Monthly	Staff				х	х	х	х	х	Х	Х		
Grounds														
Walks, Paving, Curbs - monitor, clean, repair as needed	Monthly	Staff	х	х	х	х	х	х	х	х	х	х	х	х
Parking Lot - Monitor condition, clean and reseal as needed	Annually	Staff / Vendor									Х			

Prev	<mark>entive Maint</mark>	enance	Sche	dule	and	Che	cklis	t						
LHA NAME: Everett			DE	VEL	OPM	ENT	: Dun	can	/ Win	thro	p RD			
Mechanical, Electrical Systems Preve	ntive Mainten	ance												
HVAC (Heating, Ventilation, Air Conditioning)														
TASK	Frequency	Ву	Jan	Feb	Mar	Apr	May	Jun	Jul	Aug	Sep	Oct	Nov	Dec
FURNACE, AHU - Filter Changing / Cleaning, Service	Annually	Staff / Vendor									х			
FCU, Window AC Filters, Duct Cleaning - Clean, Replace as needed	Bi-Annually	Staff					Х						Х	
Air Source Heat Pumps - Check Oil	Monthly	Staff	Х	Х	Х	Х	Х	Х	Х	Х	Х	Х	Х	Х
Water system														
Test / Check Water Temperatures	Bi-Annually / Annually	Staff					Х					Х		
Lubricate valves and pumps	Bi-Annually	Vendor					Χ					Х		
Clean, Test integrity, Change Washers	Annually	Staff / Vendor									Х			
Test pressure	Weekly	Staff	Х	Х	Х	Х	Х	Х	Х	Х	Х	Х	Х	Х
Direction														
Plumbing  Toilets - check for leaks, running water	Annually	Staff						Х						
Faucets and shut-offs - check for leaks, drips	Annually	Staff						X						
Boilers/HW Tanks - Inspect, service	Quarterly	Staff / Vendor			х			X			х			х
Pumps - sump pump in basement, confirm	Weekly /		\ \ \ \ \ \ \ \ \ \ \ \ \ \ \ \ \ \ \	,,	, , ,	, , ,		\ \ \	\ \ \ \ \ \ \ \ \ \ \ \ \ \ \ \ \ \ \	\ \ \				\ \ \ \ \ \ \ \ \ \ \ \ \ \ \ \ \ \ \
operational	Monthly	Staff	Х	Х	Х	Х	Х	Х	Х	Х	Х	Х	Х	Х
Sanitary system														
Clean, Lubricate valves and pumps	Bi-Annually	Vendor					Х					Χ		
Replace toilet mechanism	Every 5yrs	Staff / Vendor									х			
Test system integrity	Annually	Staff / Vendor									Х			
Storm drain system														
Clean, Lubricate valves and pumps	Bi-Annually	Vendor					Х					Х		
Test system integrity	Annually	Staff / Vendor									Х			
Electrical system														
Tighten connections in transformers and junctions	As Needed	Vendor	J.,							Handbo				
Clean, Test	As Needed	Vendor	Howev	er, if thi	is was n					be perf		y licens	ed EC a	itter an
Fire Alarms							4. 54 (6	J. Jy a	· oomig	Jonipa	,			
System (Hardwired) - Clean, Test	Annually	Vendor							Х					
Fire Extinguishers - Test, Recharge, Replace (if necessary)	Annually	Vendor							Х					

Preventive Maintenance Schedule and Checklist													
		DE	VEL	OPM	ENT:	Dun	can /	Win	thro	p RD			
Mechanical, Electrical Systems Preventive Maintenance													
Monthly	Staff	Χ	Χ	Χ	Χ	Χ	Χ	Χ	Χ	Χ	Χ	Χ	Χ
	ive Maintena	ive Maintenance	ive Maintenance	DEVEL ive Maintenance	DEVELOPMI DEVELOPMI	DEVELOPMENT:	DEVELOPMENT: Dundive Maintenance	DEVELOPMENT: Duncan /	DEVELOPMENT: Duncan / Win	DEVELOPMENT: Duncan / Winthropive Maintenance	DEVELOPMENT: Duncan / Winthrop RD ive Maintenance	DEVELOPMENT: Duncan / Winthrop RD ive Maintenance	DEVELOPMENT: Duncan / Winthrop RD ive Maintenance

Feb X	Mar X	Apr  X	May X		Jul X	Aug		Oct	Nov	Dec
							Х	Oct	Nov	Dec
							Х	Oct	Nov	Dec
							Х	Oct	Nov	Dec
х	Х	X	X	X	X					
Х	Х	X	Х	Х	Х		Х			
Х	Х	Х	Х	Х	X					
Х	Х	Х	Х	Х	Х					
						Х	Х	Х	Х	Х
							Χ			
							Χ			
				Χ						
								Χ		
							Х	Χ		1
								Χ		
								Χ		
				Χ						
					X	X	X		X X   X   X   X   X   X   X   X   X	X X   X   X   X   X   X   X   X   X

Preve	entive Maint	enance	Sche	dule	and	Che	cklis	t						
LHA NAME: Everett			DE	VEL	OPM	ENT:	Che	rry S	tree	t				
Buildings & Grounds Preventive Mainte	enance													
Building Envelope														
TASK	Frequency	Ву	Jan	Feb	Mar	Apr	May	Jun	Jul	Aug	Sep	Oct	Nov	Dec
Check cracks, water pooling, leaks, flashing	Monthly	Staff	Χ	Х	Х	Χ	Χ	Χ	Х	Χ	Х	Χ	Χ	Х
Reseal/Inspect Joints	Every 5yrs	Staff					Х							
<b>SLOPED ROOF</b> - Remove moss, clear debris from gutters/downspouts	Annually	Staff										х		
Describera of fleshing	Every 2 Yrs /	Staff /				· ·								
Recaulk roof flashing	As Needed	Vendor				Х								
WALLS - Repair mortar joints, Replace Bricks (as		Staff /				.,								
needed)	As Needed	Vendor				Х								
DOORS - Wash, check weather stripping, re-paint as needed	Annually	Staff				х								
FOUNDATION - Check cracks, vent covers	Annually	Staff				Х								
	- 10	Staff /												
EXTERIOR SURFACES, FIXTURES - Refinish	Every 10yrs	Vendor												
Building Interior														
WOOD FLOORS - Refinish, polish	As Needed	Staff												
VINYL FLOORS - Refinish, polish	As Needed	Staff												
CEILINGS - Refinish	A a Na a da d	Staff /												
CEILINGS - REIINISN	As Needed	Vendor												
WALLS - Refinish	As Needed	Staff /												
WALLS - REIIIISII	As Needed	Vendor												
WALLS - Recaulk (kitchen and bath)	As Needed	Staff /												
WALLS - Wash off hand prints and dirt in high	Weekly	Staff	Χ	Χ	Χ	Χ	Х	Х	Х	Χ	Х	Χ	Χ	Х
Pest Control														
PEST CONTROL - Notify residents, Apply Chemicals	Monthly / As Needed	Vendor	Х	Х	Х	Х	Х	Х	Х	Х	Х	Х	Х	Х
Common Room & Laundry														
LAUNDRY - Wipe surfaces, empty trash, mop floor, clean behind machines, check lint traps and clean as needed	Weekly	Staff	Х	Х	Х	Х	Х	Х	Х	Х	Х	Х	Х	Х

Prev	entive Maint	enance	Sche	dule	and	Che	cklis	t								
LHA NAME: Everett			DEVELOPMENT: Cherry Street													
<b>Buildings &amp; Grounds Preventive Maint</b>	enance															
TASK	Frequency	Ву	Jan	Feb	Mar	Apr	May	Jun	Jul	Aug	Sep	Oct	Nov	Dec		
Landscaping																
Mulch landscape beds	Annually	Staff				Χ										
Shrubs, Trees (remove broken, dead, deformed branches)	Weekly / Seasonal	Staff			Х	Х	Х	Х	Х	Х	Х	Х	Х			
Remove weeds (don't let weeds go to seed)	Weekly / Seasonal	Staff			х	х	х	х	х	х	Х					
Pest / Disease - Monitor, Integrated Pest Mgmt & Natural Gardening. DON'T use products harmful to environment	Monthly	Staff				Х	х	Х	Х	х	х	х				
Grounds																
Walks, Paving, Curbs - monitor, clean, repair as needed	Monthly	Staff	х	Х	Х	Х	Х	Х	Х	х	Х	Х	Х	х		
Parking Lot - Monitor condition, clean and reseal as needed	Annually	Staff / Vendor									Х					

Prev	<mark>entive Maint</mark>	enance	Sche	dule	and	Che	cklis	t						
LHA NAME: Everett			DE	VEL	ОРМ	ENT	: Che	rry S	tree	t				
Mechanical, Electrical Systems Preve	ntive Mainten	ance	1											
HVAC (Heating, Ventilation, Air Conditioning)														
TASK	Frequency	Ву	Jan	Feb	Mar	Apr	May	Jun	Jul	Aug	Sep	Oct	Nov	Dec
Boilers - Filter Changing / Cleaning, Service	Annually	Staff / Vendor									Х			
FCU, Window AC Filters, Duct Cleaning - Clean, Replace as needed	Bi-Annually	Staff					х						Х	
Air Source Heat Pumps - Check Oil	Monthly	Staff	Х	Х	Х	Х	Х	Х	Х	Х	Х	Х	Х	Х
Water system														
Test / Check Water Temperatures	Bi-Annually / Annually	Staff					Х					Х		
Lubricate valves and pumps	Bi-Annually	Vendor					Х					Х		
Clean, Test integrity, Change Washers	Annually	Staff / Vendor									Х			
Test pressure	Weekly	Staff	Х	Х	Х	Х	Х	Х	Х	Х	Х	Х	Х	Х
Plumbing														
Toilets - check for leaks, running water	Annually	Staff						Х						
Faucets and shut-offs - check for leaks, drips	Annually	Staff						X						
Boilers/HW Tanks - Inspect, service	Quarterly	Staff / Vendor			х			х			Х			х
<b>Pumps</b> - sump pump in basement, confirm operational	Weekly / Monthly	Staff	Х	х	Х	Х	х	х	х	х	Х	Х	Х	х
Sanitary system														
Clean, Lubricate valves and pumps	Bi-Annually	Vendor					Х					Х		
Replace toilet mechanism	Every 5yrs	Staff / Vendor									х			
Test system integrity	Annually	Staff / Vendor									Х			
Storm drain system														
Clean, Lubricate valves and pumps	Bi-Annually	Vendor					Х					Х		
Test system integrity	Annually	Staff / Vendor									Х			
Electrical system														
Tighten connections in transformers and junctions	As Needed	Vendor					commer							
Clean, Test	As Needed	Vendor	Howev	er, if thi	is was n		rformed frared te					y licens	ed EC a	ifter an
Fire Alarms							3.04 (	u v v	. 501119	Jompu	,			
System (Hardwired) - Clean, Test	Annually	Vendor							Х					
Fire Extinguishers - Test, Recharge, Replace (if necessary)	Annually	Vendor							Х					

Prev	Preventive Maintenance Schedule and Checklist													
LHA NAME: Everett			DE	VEL	OPM	ENT:	Che	rry S	tree	t				
Mechanical, Electrical Systems Preventive Maintenance														
ALL Light Fixtures														
Lighting - clean fixtures, replace lamps as needed	Monthly	Staff	Χ	Χ	Χ	Χ	Χ	Х	Χ	Χ	Χ	Χ	Χ	Χ

Preve	<mark>entive Maint</mark>	enance	Sche	dule	and	Che	cklis	t						
LHA NAME: Everett			DE	VEL	ОРМ	ENT	: Che	rry S	tree	t				
<b>Dwelling Unit Preventive Maintenance</b>														
Heat and smoke detectors														
TASK	Frequency	Ву	Jan	Feb	Mar	Apr	May	Jun	Jul	Aug	Sep	Oct	Nov	Dec
Battery Heat / Smoke Detectors - Test, Change batteries	Annually										Χ			
Test hardwired detectors (with System)	Annually										Χ			
Pest control														
Notify Residents, Install Chemicals	Monthly / As Needed	Vendor	Х	Х	Х	Х	Х	Х	Х	Х	Х	Х	Х	Х
Recaulk (kitchen and bath)	At Turnover / As Needed													
Kitchen fixtures		•												
KITCHEN - Clean Range, Microwave, Refrigerator	Annually										Χ			
GAS STOVE - Valve and line cleaning	Annually	Vendor									Χ			
UNIT APPLIANCES - clean interior and exterior, vacuum under and behind	Annually	Resident Staff						Х						
HVAC fixtures		•												
Air Source Heat Pumps - Vacuum, Clean Condenser	Annually	Staff										Χ		
Unit Forced Hot Water - Check for Air locks, Bleed	Annually	Staff / Vendor									Х	Х		
Unit Electrical Baseboard - Vacuum around fins	Annually	Resident										Χ		
Unit Forced Hot Air - Vacuum Vents	Annually	Resident										Χ		
Unit Bathroom Fans - Inspect, Vacuum, Clean covers	Annually	Resident						Х						

Preve	entive Maint	enance •	Sche	dule	and	Che	cklis	t						
LHA NAME: Everett			DE	VEL	ОРМ	ENT	: Gol	den /	Age (	Circle	•			
<b>Buildings &amp; Grounds Preventive Mainte</b>	enance													
Building Envelope														
TASK	Frequency	Ву	Jan	Feb	Mar	Apr	May	Jun	Jul	Aug	Sep	Oct	Nov	Dec
Check cracks, water pooling, leaks, flashing	Monthly	Staff	Χ	Х	Х	Χ	Х	Χ	Х	Χ	Χ	Х	Χ	Χ
Reseal/Inspect Joints	Every 5yrs	Staff					Χ							
<b>SLOPED ROOF</b> - Remove moss, clear debris from gutters/downspouts	Annually	Staff										х		
Recaulk roof flashing	Every 2 Yrs / As Needed	Staff / Vendor				х								
WALLS - Repair mortar joints, Replace Bricks (as needed)	As Needed	Staff / Vendor				Х								
<b>DOORS</b> - Wash, check weather stripping, re-paint as needed	Annually	Staff				Х								
FOUNDATION - Check cracks, vent covers	Annually	Staff				Х								
EXTERIOR SURFACES, FIXTURES - Refinish	Every 10yrs	Staff / Vendor												
Building Interior														
Community Room WOOD FLOORS - Refinish, polish	As Needed	Staff												
<b>CEILINGS</b> - Refinish	As Needed	Staff / Vendor												
WALLS - Refinish	As Needed	Staff / Vendor												
Pest Control														
PEST CONTROL - Notify residents, Apply Chemicals	Monthly / As Needed	Vendor	Х	Х	Х	Х	Х	Х	Х	Х	Х	Х	Х	Х
Common Room & Laundry														
LAUNDRY - Wipe surfaces, empty trash, mop floor, clean behind machines, check lint traps and clean as needed	3 X Weekly	Staff	Х	Х	Х	Х	Х	Х	Х	Х	Х	Х	Х	Х

Preve	<mark>entive Maint</mark>	enance	Sche	dule	and	Che	cklis	t						
LHA NAME: Everett			DE	VEL	ОРМ	ENT	: Gol	den /	Age (	Circle	•			
<b>Buildings &amp; Grounds Preventive Mainte</b>	enance													
TASK	Frequency	Ву	Jan	Feb	Mar	Apr	May	Jun	Jul	Aug	Sep	Oct	Nov	Dec
Trash														
Cans (Trash / Recycle) - Regualr pickup	Weekly	Staff	Х	Х	Х	Х	Х	Х	Х	Х	Х	Х	Х	Х
Landscaping														
Mulch landscape beds	Seasonal	Staff				Х								
Shrubs, Trees (remove broken, dead, deformed branches)	Weekly / Seasonal	Staff			Х	Х	Х	Х	Х	Х	Х	Х	Х	
Pest / Disease - Monitor, Integrated Pest Mgmt & Natural Gardening. DON'T use products harmful to environment	Monthly	Staff				х	х	х	Х	х	Х	х		
Grounds														
Signage - inspect, clean, repair as needed	Monthly	Staff	Χ	Χ	Χ	Χ	Χ	Χ	Х	Χ	Χ	Χ	Χ	Χ
Walks, Paving, Curbs - monitor, clean, repair as needed	Monthly	Staff	х	х	х	х	х	х	х	х	Х	х	х	х
Parking Lot - Monitor condition, clean and reseal as needed	Annually	Staff / Vendor									Х			

<mark>entive Maint</mark>	enance	Sche	dule	and	Che	cklis	t						
		DE	VEL	OPM	ENT	Gol	den /	\ge (	Circle	₽			
ntive Mainten	ance												
Frequency	Ву	Jan	Feb	Mar	Apr	May	Jun	J	Aug	Sep	Oct	Nov	Dec
Bi-Annually	Staff / Vendor			х						Х			
Annually	Staff						Χ						
Annually	Staff						Х						
Bi-Monthly	Staff / Vendor	х	Х	х	х	х	Х	Χ	х	х	Х	Х	Х
Annually	Vendor							Χ					
Annually	Vendor							Х					
	Frequency Bi-Annually Annually Annually Annually Annually	Frequency  Bi-Annually  Annually  Staff / Vendor  Annually  Staff / Vendor  Annually  Annually  Annually  Staff / Vendor  Annually  Annually  Vendor	Annually  Bi-Monthly  Annually  Annually	Bi-Monthly  Annually  Annually	Prequency By Jan Feb Mar  Bi-Annually Staff Annually Staff Vendor X X X  Annually Vendor	Bi-Monthly  Annually  Staff / Vendor  Annually  Vendor	Bi-Monthly  Annually  Staff / Vendor  Annually  Vendor  Annually  Vendor	Frequency By Jan Feb Mar Apr May Jun  Staff / Vendor  Annually Staff Annually Staff Annually Staff Staff / Vendor  Annually Staff / Vendor  Annually Staff / Vendor  Annually Staff / Vendor  Annually Vendor  Annually Vendor	Prequency By Jan Feb Mar Apr May Jun Jul  Bi-Annually Staff X  Annually Staff X  Vendor X   Annually Staff X  Vendor X  Annually Staff X  Vendor X  Annually Staff X  Vendor X  Annually Staff X  Vendor X  Annually Staff X  Vendor X  Annually Staff X  Vendor X  Annually Staff X  Vendor X  Annually Staff X  Vendor X  Annually Staff X  Vendor X  Annually X  Annually Vendor X  Annually X  Annually Vendor X  Annually X  Annually Vendor X  Annually X	DEVELOPMENT: Golden Age Circle   Intive Maintenance	Bi-Annually Staff Annually Staff / Vendor X X X X X X X X X X X X X X X X X X X	Trequency By Jan Feb Mar Apr May Jun Jul Aug Sep Oct  Bi-Annually Staff X X X X X X X X X X X X X X X X X X	DEVELOPMENT: Golden Age Circle

Prev	<mark>entive Maint</mark>	enance	Sche	dule	and	Che	cklis	t						
LHA NAME: Everett			DE	VEL	OPM	ENT	: Gol	den /	Age (	Circle	₽			
<b>Dwelling Unit Preventive Maintenance</b>														
Heat and smoke detectors														
TASK	Frequency	Ву	Jan	Feb	Mar	Apr	May	Jun	Jul	Aug	Sep	Oct	Nov	Dec
Battery Heat / Smoke Detectors - Test, Change batteries	Annually	Vendor									Χ			
Test hardwired detectors (with System)	Annually	Vendor									Χ			
Pest control														
Notify Residents, Install Chemicals	Monthly / As Needed	Vendor	Х	Х	Х	Х	Х	Х	Х	Х	Х	Х	Х	Х
Recaulk (kitchen and bath)	At Turnover / As Needed													
Kitchen fixtures														
GAS STOVE - Valve and line cleaning	Annually	Vendor									Χ			
UNIT APPLIANCES - clean interior and exterior, vacuum under and behind	Annually	Resident						Х						
HVAC fixtures														
Unit Forced Hot Water - Check for Air locks, Bleed	Annually	Staff / Vendor									Х	Х		
Unit Bathroom Fans - Inspect, Vacuum, Clean covers	Annually	Resident						Χ						

Prev	<mark>entive Maint</mark>	enance	Sche	dule	and	Che	cklis	t						
LHA NAME: Everett			DE	VEL	ОРМ	ENT	: Gle	ndale	€ Tov	vers				
<b>Buildings &amp; Grounds Preventive Maint</b>	enance													
Building Envelope														
TASK	Frequency	Ву	Jan	Feb	Mar	Apr	May	Jun	Jul	Aug	Sep	Oct	Nov	Dec
Check cracks, water pooling, leaks, flashing	Monthly	Staff	Χ	Χ	Χ	Χ	Χ	Χ	Χ	Χ	Χ	Χ	Χ	Х
Reseal/Inspect Joints	As Needed	Staff					Χ							
<b>WALLS</b> - Repair mortar joints, Replace Bricks (as needed)	As Needed	Staff / Vendor				х								
<b>DOORS</b> - Wash, check weather stripping, re-paint as needed	Annually	Staff				х								
EXTERIOR SURFACES, FIXTURES - Refinish	Every 10yrs	Staff / Vendor												
Building Interior														
VINYL FLOORS - Refinish, polish	As Needed	Staff												
<b>CEILINGS</b> - Refinis <b>h</b>	As Needed	Staff / Vendor												
WALLS - Refinish	As Needed	Staff / Vendor												
WALLS - Recaulk (kitchen and bath)	As Needed	Staff /												
WALLS - Wash off hand prints and dirt in high	Weekly	Staff	Χ	Χ	Χ	Χ	Χ	Χ	Χ	Χ	Χ	Χ	Χ	Χ
Pest Control														
PEST CONTROL - Notify residents, Apply Chemicals	Monthly / As Needed	Vendor	Х	Х	Х	Х	Х	Х	Х	Х	Х	Х	Х	Х
Common Room & Laundry														
LAUNDRY - Wipe surfaces, empty trash, mop floor, clean behind machines, check lint traps and clean as needed	Bi-Weekly	Staff	Х	Х	Х	Х	Х	Х	Х	Х	Х	Х	Х	Х

Prev	<mark>entive Maint</mark>	enance	Sche	dule	and	Che	cklis	t						
LHA NAME: Everett			DE	VEL	ОРМ	ENT:	Gle	ndale	€ Tov	vers				
<b>Buildings &amp; Grounds Preventive Maint</b>	enance													
TASK	Frequency	Ву	Jan	Feb	Mar	Apr	May	Jun	Jul	Aug	Sep	Oct	Nov	Dec
Trash														
Cans (Trash / Recycle) - Regualr pickup	Bi-Weekly	Staff	Χ	Х	Χ	Х	Х	Χ	Х	Х	Χ	Χ	Χ	Χ
Landscaping														
Mulch landscape beds	Annually	Staff				Χ								
Shrubs, Trees (remove broken, dead, deformed branches)	Weekly / Seasonal	Staff			Х	Х	Х	Х	Х	Х	Х	Х	Х	
Pest / Disease - Monitor, Integrated Pest Mgmt & Natural Gardening. DON'T use products harmful to environment	Monthly	Vendor				Х	х	Х	Х	х	х	х		
Grounds														
Signage - inspect, clean, repair as needed	Monthly	Staff	Χ	Х	Χ	Χ	Х	Χ	Χ	Х	Χ	Χ	Χ	Χ
Walks, Paving, Curbs - monitor, clean, repair as needed	Monthly	Staff	х	Х	х	Х	х	Х	Х	Х	Х	Х	Х	х
Parking Lot - Monitor condition, clean and reseal as needed	Annually	Staff / Vendor									Х			

Prev	<mark>entive Maint</mark>	enance	Sche	dule	and	Che	cklis	t						
LHA NAME: Everett			DE	VEL	ОРМ	ENT	: Gle	ndale	<b>Tov</b>	vers				
Mechanical, Electrical Systems Preven	ntive Mainten	ance												
HVAC (Heating, Ventilation, Air Conditioning)														
TASK	Frequency	Ву	Jan	Feb	Mar	Apr	May	Jun	Ju	Aug	Sep	Oct	Nov	Dec
Boilers - Filter Changing / Cleaning, Service	Bi-Annually	Staff / Vendor									Х			
Air Source Heat Pumps - Check Oil	Monthly	Staff X X X X X X X X X								Χ	Χ	Χ		
Water system														
Test / Check Water Temperatures	Bi-Annually / Annually	Staff	x x								х			
Plumbing														
Toilets - check for leaks, running water	Annually	Staff						Χ						
Faucets and shut-offs - check for leaks, drips	Annually	Staff						Χ						
Electrical system														
Tighten connections in transformers and junctions	As Needed	Vendor				Re	commer	ided by	DHCD's	Handbo	ok			
Clean, Test	As Needed	Vendor	Howev	er, if thi	s was n	ever pe	rformed	, then it	should	be perfe	ormed b	y licens	sed EC a	fter an
Fire Alarms			infrared test by a Testing Company											
System (Hardwired) - Clean, Test	Annually	Vendor	r X											
Fire Extinguishers - Test, Recharge, Replace (if necessary)	Annually	Vendor			_				Х					

Prev	<mark>entive Mainte</mark>	enance	Sche	dule	and	Che	cklis	t						
LHA NAME: Everett			DE	VEL	OPM	ENT:	: Gle	ndale	• Tov	vers				
chanical, Electrical Systems Preventive Maintenance														
ergency Lighting (Not on Generator)														
Recharge batteries	Annually	Staff							Χ					
Test	Quarterly	Staff	Χ			Χ			Χ			Χ		
ALL Light Fixtures														
Lighting - clean fixtures, replace lamps as needed	Monthly	Staff	X	Х	X	X	X	Χ	X	Χ	Χ	Χ	Χ	Χ

Prev	<mark>entive Maint</mark>	enance	Sche	dule	and	Che	cklis	t						
LHA NAME: Everett			DE	VEL	OPM	ENT:	Gle	ndale	<b>Tov</b>	vers				
<b>Dwelling Unit Preventive Maintenance</b>														
Heat and smoke detectors														
TASK	Frequency	Ву	Jan	Feb	Mar	Apr	May	Jun	Jul	Aug	Sep	Oct	Nov	Dec
Battery Heat / Smoke Detectors - Test, Change batteries	Annually	Vendor									Χ			
Test hardwired detectors (with System)	Annually	Vendor									Χ			
Pest control														
Notify Residents, Install Chemicals	Monthly / As Needed	Vendor	Х	Х	Х	Х	Х	Χ	Х	Х	Х	Х	Х	Х
Recaulk (kitchen and bath)	At Turnover / As Needed	Staff												
Kitchen fixtures														
KITCHEN - Clean Range, Microwave, Refrigerator	Annually	Resident									Χ			
UNIT APPLIANCES - clean interior and exterior, vacuum under and behind	Annually	Resident						Х	·				·	

Prev	<mark>entive Maint</mark>	enance	Sche	dule	and	Che	<mark>cklis</mark>	t						
LHA NAME: Everett			DI	VEL	ОРМ	ENT:	No	rth E	vere	tt/ W	hittie	er Dri	ive	
Buildings & Grounds Preventive Mainto	enance													
Building Envelope														
TASK	Frequency	Ву	Jan	Feb	Mar	Apr	May	Jun	Jul	Aug	Sep	Oct	Nov	Dec
Check cracks, water pooling, leaks, flashing	Monthly	Staff	Х	Х	Χ	Χ	Χ	Χ	Χ	Χ	Χ	Χ	Χ	Х
Reseal/Inspect Joints	Every 5yrs	Staff					Χ							
<b>SLOPED ROOF</b> - Remove moss, clear debris from gutters/downspouts	Annually	Staff										х		
Recaulk roof flashing	Every 2 Yrs /	Staff /				V								
Recault roof flashing	As Needed	Vendor				Х								1
WALLS - Repair mortar joints, Replace Bricks (as	As Needed	Staff /				Х								
needed)	As Needed	Vendor				^								<u> </u>
<b>DOORS</b> - Wash, check weather stripping, re-paint as needed	Annually	Staff				х								
FOUNDATION - Check cracks, vent covers	Annually	Staff				Χ								
Building Interior														
<b>WOOD FLOORS</b> - Refinish, polish	As Needed	Staff												
VINYL FLOORS - Refinish, polish	As Needed	Staff												<u> </u>
CEILINGS - Refinish	As Needed	Staff /												1
CEILINGS - Nethrish	As Needed	Vendor												
WALLS - Refinish	As Needed	Staff /												
WALLS - Retifficial	As Needed	Vendor												
<b>WALLS</b> - Recaulk (kitchen and bath)	As Needed	Staff /												
Pest Control														
PEST CONTROL - Notify residents, Apply Chemicals	Monthly / As Needed	Vendor	Х	Х	Х	Х	Х	Х	Х	Х	Х	Х	Х	Х
Common Room & Laundry														
WALLS - Wash off hand prints and dirt in high	Weekly	Staff	Х	Х	Х	Х	Χ	Χ	Х	Х	Х	Х	Х	Х
<b>LAUNDRY</b> - Wipe surfaces, empty trash, mop floor, clean behind machines, check lint traps and clean as needed	Weekly	Staff	Х	Х	Х	Х	Χ	Х	Х	Х	Х	Х	Χ	Х

Prev	<mark>entive Maint</mark>	enance	Sche	dule	and	Che	cklis	t						
LHA NAME: Everett			DE	VEL	ОРМ	ENT	: No	rth E	vere	tt/ W	hittie	er Dr	ive	
<b>Buildings &amp; Grounds Preventive Maint</b>	enance													
TASK	Frequency	Ву	Jan	Feb	Mar	Apr	May	Jun	Jul	Aug	Sep	Oct	Nov	Dec
Trash														
Cans (Trash / Recycle) - Regualr pickup	Weekly	Staff	х	Х	Х	Х	х	Χ	Х	Х	Х	Х	Х	Х
Landscaping														
Mulch landscape beds	Annually	Staff				Х								
Shrubs, Trees (remove broken, dead, deformed branches)	Weekly / Seasonal	Staff			Х	Х	Х	Х	Х	Х	Х	Х	Х	
Remove weeds (don't let weeds go to seed)	Weekly / Seasonal	Staff			Х	х	х	Х	Х	х	Х			
Pest / Disease - Monitor, Integrated Pest Mgmt & Natural Gardening. DON'T use products harmful to environment	Monthly	Staff				Х	Х	Х	Х	Х	Х	Х		
Grounds														
Signage - inspect, clean, repair as needed	Monthly	Staff	Χ	Χ	Χ	Χ	Χ	Χ	Χ	Χ	Χ	Χ	Χ	Χ
Walks, Paving, Curbs - monitor, clean, repair as needed	Monthly	Staff	х	х	х	х	х	х	х	х	х	х	х	х
Parking Lot - Monitor condition, clean and reseal as needed	Annually	Staff / Vendor									Х			

Prev	<mark>entive Maint</mark>	enance	Sche	dule	and	Che	cklis	t						
LHA NAME: Everett			DE	VEL	OPM	ENT	: No	rth E	vere	tt/ W	hittie	r Dr	ive	
Mechanical, Electrical Systems Preve	ntive Mainten	ance												
HVAC (Heating, Ventilation, Air Conditioning)														
TASK	Frequency	Ву	Jan	Feb	Mar	Apr	May	Jun	Jul	Aug	Sep	Oct	Nov	Dec
Boilers - Filter Changing / Cleaning, Service	Annually	Staff / Vendor									Х			
FCU, Window AC Filters, Duct Cleaning - Clean, Replace as needed	Bi-Annually	Staff					Х						Х	
Air Source Heat Pumps - Check Oil	Monthly	Staff	Х	Х	Х	Х	Х	Х	Х	Х	Х	Х	Х	Х
Water system														
Test / Check Water Temperatures	Bi-Annually / Annually	Staff					Х					Х		
Lubricate valves and pumps	Bi-Annually	Vendor					Χ					Х		
Clean, Test integrity, Change Washers	Annually	Staff / Vendor									Х			
Test pressure	Weekly	Staff	Х	Х	Х	Х	Х	Х	Х	Х	Х	Х	Х	Х
Plumbing														
Toilets - check for leaks, running water	Annually	Staff						Х						
Faucets and shut-offs - check for leaks, drips	Annually	Staff						X						
Boilers/HW Tanks - Inspect, service	Quarterly	Staff / Vendor			Х			Х			х			х
Pumps - sump pump in basement, confirm	Weekly /		· ·			· ·	.,	.,	.,		.,			
operational	Monthly	Staff	Х	Х	Х	Х	Х	Х	Х	Х	Х	Х	Х	Х
Sanitary system														
Clean, Lubricate valves and pumps	Bi-Annually	Vendor					Х					Х		
Replace toilet mechanism	Every 5yrs	Staff / Vendor									х			
Test system integrity	Annually	Staff / Vendor									Х			
Storm drain system														
Clean, Lubricate valves and pumps	Bi-Annually	Vendor					Х					Х		
Test system integrity	Annually	Staff / Vendor									Х			
Electrical system														
Tighten connections in transformers and junctions	As Needed	Vendor	]							Handbo				-
Clean, Test	As Needed	Vendor	Howev	er, if thi	s was n					be perf		y licens	ed EC a	after an
Fire Alarms						in	nared te	ະຣເມy a	esting	Сотра	ııy			
System (Hardwired) - Clean, Test	Annually	Vendor							Х					
Fire Extinguishers - Test, Recharge, Replace (if necessary)	Annually	Vendor							Х					

Preventive Maintenance Schedule and Checklist														
LHA NAME: Everett DEVELOPMENT: North Everett/ Whittier Drive														
Mechanical, Electrical Systems Preventive Maintenance														
Emergency Lighting (Not on Generator)														
Recharge batteries	Annually	Staff							Χ					
Test	Monthly / Quarterly	Staff	Х	Х	Х	Х	Х	Х	Х	Х	Х	Х	Х	Х
ALL Light Fixtures														
Lighting - clean fixtures, replace lamps as needed	Monthly	Staff	Х	Χ	Х	Χ	Х	Х	Χ	Χ	Χ	Χ	Χ	Χ
														l

Preventive Maintenance Schedule and Checklist														
LHA NAME: Everett	LHA NAME: Everett DEVELOPMENT: North Everett/ Whittier Drive													
<b>Dwelling Unit Preventive Maintenance</b>	veiling Unit Preventive Maintenance													
Heat and smoke detectors														
TASK	Frequency	Ву	Jan	Feb	Mar	Apr	May	Jun	Jul	Aug	Sep	Oct	Nov	Dec
Battery Heat / Smoke Detectors - Test, Change batteries	Annually										Χ			
Test hardwired detectors (with System)	Annually										Χ			
Pest control														
Notify Residents, Install Chemicals	Monthly / As Needed	Vendor	Х	Х	Х	Х	Х	Х	Х	Х	Х	Х	Х	Х
Recaulk (kitchen and bath)	At Turnover / As Needed													
Kitchen fixtures														
KITCHEN - Clean Range, Microwave, Refrigerator	Annually										Χ			
GAS STOVE - Valve and line cleaning	Annually	Vendor									Χ			
UNIT APPLIANCES - clean interior and exterior, vacuum under and behind	Annually	Resident Staff						Х						
HVAC fixtures														
Air Source Heat Pumps - Vacuum, Clean Condenser	Annually	Staff										Χ		
Unit Forced Hot Water - Check for Air locks, Bleed	Annually	Staff / Vendor									Х	Х		
Unit Electrical Baseboard - Vacuum around fins	Annually	Resident										Χ		
Unit Forced Hot Air - Vacuum Vents	Annually	Resident										Χ		
Unit Bathroom Fans - Inspect, Vacuum, Clean covers	Annually	Resident						Χ						

### **Everett Housing Authority Deferred Work Order Report**

Filter Criteria Includes: 1) Project: All Projects, 2) Deferred Type: All Types, 3) Deferred Note: N/A, 4) Completed: 1/1/2019 to 12/31/2019 11:59:59 PM

Work Order Number	Completed Date/Time	Deferred Note	Deferred Type
23172	6/30/2019 12:00 PM	Future CIP	Capital Improvement Plan
24787	6/30/2019 12:00 AM	Future CIP	Capital Improvement Plan
25292	5/1/2019 12:00 AM	Project for Spring	Deferred Maintenance Plan
25504	4/30/2019 12:00 AM	Project for Spring	Deferred Maintenance Plan
25580	6/30/2019 9:00 AM	Future CIP	Capital Improvement Plan
25583	4/30/2019 12:00 AM	Project for Spring	Deferred Maintenance Plan
26367	6/30/2019 12:00 AM	Future CIP	Capital Improvement Plan
26374	6/30/2019 12:00 AM	Future CIP	Capital Improvement Plan
26455	4/30/2019 12:00 AM	Project for Spring	Deferred Maintenance Plan

**End of Report** 

## Annual Plan 2021 Annual Operating Budget

#### **Operating Budget**

The tables on the following pages show the approved budget and actual income and spending per budget account (row) for the fiscal year ending 09/30/2019. It also shows the approved budget for the current year (2020) if there is one, and the percent change from last year's spending to this year's approved budget. The final column shows the current approved amount for each account divided by the number of housing units and by 12 months to show the amount per unit per month (PUM). The chart does not show a draft budget for the coming fiscal year as that will typically be developed in the final month of the fiscal year.

The budget format and accounts are mandated by the Department of Housing and Community Development (DHCD). For a better understanding of the accounts and discussion of special situations see the notes following the budget tables and the "Definitions of Accounts" at the end of this section.

The LHA maintains a consolidated budget (400-1) for all state-aided 667 (Elderly), 200 (family), and 705 (scattered site family) developments owned by the LHA. It does not maintain separate budgets for each development.

#### **Operating Reserve**

The LHA's operating reserve is the amount of funds that an LHA sets aside to sustain itself during lean years, or to remedy urgent health and safety concern or address deferred maintenance items. In addition, while DHCD approves a fixed non-utility operating budget level for every LHA (called the Allowable Non-Utility Expense Level, or ANUEL), LHAs can propose a budget that exceeds that level, with the additional cost to be funded from the Operating Reserve, as long as the reserve will still remain above the minimum threshold set by DHCD.

DHCD defines a full (100%) Operating Reserve (OR) amount to be equal to one-half of the previous year's operating expenses and requires LHAs to maintain a minimum OR of 35% of this amount to cover any unplanned but urgent needs that may arise during the year and that can't be funded by the operating budget. If the reserve is between 20% and 35% of the full level, the LHA must obtain prior written approval from DHCD to spend reserve funds, unless the expense is to resolve a health and safety issue. If the reserve is below the 20% level, the LHA can only spend OR funds on health and safety issues. In both cases, the LHA should address the health and safety issue immediately but must retroactively inform DHCD and obtain its approval.

The Everett Housing Authority operating reserve at the end of fiscal year 2019 was \$1,591,304.00, which is 82.9% of the full reserve amount defined above.

### Annual Operating Budget

Consolidated Budget (400-1) for all state-aided 667 (Elderly), 200 (family), and 705 (scattered site family) developments owned by Everett Housing Authority. REVENUE 2020 2020 % Change 2019 2019 Actual **Dollars** Approved from 2019 **Approved Amounts Budgeted** Revenue Actual to Revenue Received Account per Unit per Budget Account Class 2020 Budget **Budget** Number Month 3.5% \$450.72 \$3,519,540.00 \$3,506,968.00 \$3,629,220.00 3110 Shelter Rent - Tenants \$0.00 3111 Shelter Rent - Tenants -\$0.00 \$7,595.00 \$0.00 -100% Fraud/Retroactive \$0.00 \$0.00 0% \$0.00 Shelter Rent - Federal Section 8 \$0.00 3115 \$0.00 \$0.00 0% \$0.00 3190 Nondwelling Rentals \$0.00 \$0.00 \$0.00 0% \$0.00 3400 Administrative Fee - MRVP \$0.00 \$6,000.00 \$8,517.00 2.7% \$1.09 Interest on Investments -\$8,750.00 3610 Unrestricted 0% \$0.00 \$0.00 \$0.00 3611 Interest on Investments - Restricted \$0.00 3690 \$21,600.00 \$18,933.00 \$2.31 Other Revenue \$18.600.00 -1.8% \$41,000.00 \$44,500.00 -32% \$5.53 3691 Other Revenue - Retained \$65,487.00 \$0.00 \$0.00 \$0.00 0% 3692 Other Revenue - Operating Reserves \$0.00 \$0.00 \$0.00 0% \$0.00 \$0.00 3693 Other Revenue - Energy Net Meter \$949,580.00 Operating Subsidy - DHCD (4001) \$415,365.00 \$591,783.00 60.5% \$117.93 3801 \$0.00 0% \$0.00 3802 Operating Subsidy - MRVP Landlords \$0.00 \$0.00 \$0.00 3803 Restricted Grants Received \$0.00 \$0.00 \$0.00 0% Gain/Loss From Sale/Disp. of Prop. \$0.00 0% \$0.00 3920 \$0.00 \$0.00

\$4,199,283.00

\$4,650,650.00

\$4,003,505.00

3000

TOTAL REVENUE

\$577.58

10.7%

# Annual Plan 2021 Annual Operating Budget

Consolidated Budget (400-1) for all state-aided 667 (Elderly), 200 (family), and 705 (scattered site family) developments owned by Everett Housing Authority.

Owned by Everett Housing Authority.						
EXPENSES	i					
		2019		2020	% Change	2020
			2019 Actual		from 2019	Dollars
_		Approved	Amounts	Approved	Actual to	Budgeted
Account		Expense		Expense	2020 Budget.	per Unit per
Number	Account Class	Budget	Spent	Budget		Month
4110	Administrative Salaries	\$562,320.00	\$532,940.00	\$579,682.00	8.8%	\$71.99
4120	Compensated Absences	\$0.00	\$18,088.00	\$0.00	-100%	\$0.00
4130	Legal	\$37,500.00	\$24,456.00	\$37,500.00	53.3%	\$4.66
4140	Members Compensation	\$48,405.00	\$43,834.00	\$50,246.00	14.6%	\$6.24
4150	Travel & Related Expenses	\$3,739.00	\$439.00	\$3,692.00	741%	\$0.46
4170	Accounting Services	\$12,300.00	\$12,238.00	\$12,792.00	4.5%	\$1.59
4171	Audit Costs	\$8,000.00	\$7,801.00	\$8,000.00	2.6%	\$0.99
4180	Penalties & Interest	\$0.00	\$0.00	\$0.00	0%	\$0.00
4190	Administrative Other	\$103,903.00	\$90,450.00	\$97,255.00	7.5%	\$12.08
4191	Tenant Organization	\$840.00	\$0.00	\$840.00	100%	\$0.10
4100	TOTAL ADMINISTRATION	\$777,007.00	\$730,246.00	\$790,007.00	8.2%	\$98.11
4310	Water	\$469,950.00	\$658,983.00	\$666,200.00	1.1%	\$82.74
4320	Electricity	\$210,400.00	\$188,926.00	\$195,538.00	3.5%	\$24.28
4330	Gas	\$163,640.00	\$159,913.00	\$174,020.00	8.8%	\$21.61
4340	Fuel	\$8,250.00	\$8,114.00	\$9,900.00	22%	\$1.23
4360	Energy Conservation	\$0.00	\$0.00	\$0.00	0%	\$0.00
4390	Other	\$0.00	\$0.00	\$0.00	0%	\$0.00
4391	Solar Operator Costs	\$0.00	\$0.00	\$0.00	0%	\$0.00
4392	Net Meter Utility Credit (Negative Amount)	\$0.00	\$0.00	\$0.00	0%	\$0.00
4300	TOTAL UTILITIES	\$852,240.00	\$1,015,936.0	\$1,045,658.	2.9%	\$129.86

### Annual Operating Budget

Consolidated Budget (400-1) for all state-aided 667 (Elderly), 200 (family), and 705 (scattered site family) developments owned by Everett Housing Authority.

#### **EXPENSES** 2020 Dollars 2020 % Change 2019 2019 Actual Budgeted per from 2019 Approved Approved **Amounts** Unit per Actual to Account Expense Expense Spent Account Class Month Budget 2020 Budget Number Budget \$871,048.00 \$846,245.00 \$874,581.00 3.3% \$108.62 Maintenance Labor 4410 Materials & Supplies \$140,260.00 \$138,049.00 \$156,460.00 13.3% \$19.43 4420 \$154,891.00 \$230,080.00 \$323,600.00 \$40.19 Contract Costs 108.9% 4430 \$1,241,388.00 \$1,354,641.00 TOTAL MAINTENANCE \$1,139,185.00 18.9% \$168.24 4400 \$138,834.00 \$137,619.00 \$138,693.00 0.8% \$17.22 Insurance 4510 \$14,112.00 \$14,112.00 Payment in Lieu of Taxes \$14,112.00 0% \$1.75 4520 Employee Benefits \$746,850.00 \$736,761.00 \$692,396.00 6.4% \$91.50 4540 Employee Benefits - GASB 45 \$0.00 \$-52,956.00 \$0.00 \$0.00 -100% 4541 Pension Expense - GASB 68 \$0.00 \$0.00 \$0.00 \$0.00 0% 4542 \$12,500.00 \$10,427.00 \$12,500.00 Collection Loss 19.9% \$1.55 4570 \$0.00 \$0.00 Collection Loss - Fraud/Retroactive \$7,595.00 \$0.00 -100% 4571 \$0.00 \$0.00 \$0.00 Interest Expense \$0.00 0% 4580 Other General Expense \$40,000.00 \$40,000.00 \$40,000.00 0% \$4.97 4590 \$952,296.00 \$849,193.00 \$942,066.00 \$117.00 TOTAL GENERAL EXPENSES 10.9% 4500 \$90,000.00 Extraordinary Maintenance \$12,000.00 \$31,784.00 183.2% \$11.18 4610 \$5.78 Equipment Purchases - Non \$30,000.00 \$20,120.00 \$46,560.00 131.4% 4611 Capitalized \$0.00 \$0.00 Restricted Reserve Expenditures \$0.00 0% \$0.00 4612

\$0.00

\$0.00

\$42,000.00

\$3,864,931.00

\$0.00

\$502,578.00

\$554,482.00

\$4,289,042.00

\$0.00

\$0.00

\$136,560.00

\$4,268,932.00

4715

4801

4600

4000

Housing Assistance Payments

Depreciation Expense

TOTAL EXPENSES

TOTAL OTHER EXPENSES

\$0.00

\$0.00

\$16.96

\$530.17

0%

-100%

-75.4%

-0.5%

#### **Annual Plan 2021 Annual Operating Budget**

Consolidated Budget (400-1) for all state-aided 667 (Elderly), 200 (family), and 705 (scattered site family) developments owned by Everett Housing Authority.

### SUMMARY

SUIVIIVIAKI	<u> </u>					
Account Number	Account Class	2019 Approved Budget	2019 Actual Amounts	2020 Approved Budget	% Change from 2019 Actual to 2020 Budget	2020 Dollars Budgeted per Unit per Month
3000	TOTAL REVENUE	\$4,003,505.00	\$4,199,283.00	\$4,650,650.00	10.7%	\$577.58
4000	TOTAL EXPENSES	\$3,864,931.00	\$4,289,042.00	\$4,268,932.00	-0.5%	\$530.17
2700	NET INCOME (DEFICIT)	\$138,574.00	\$-89,759.00	\$381,718.00	-525.3%	\$47.41
7520	Replacements of Equip Capitalized	\$10,000.00	\$9,900.00	\$135,000.00	1263.6%	\$16.77
7540	Betterments & Additions - Capitalized	\$8,000.00	\$7,055.00	\$109,200.00	1447.8%	\$13.56
7500	TOTAL NONOPERATING EXPENDITURES	\$18,000.00	\$16,955.00	\$244,200.00	1340.3%	\$30.33
7600	EXCESS REVENUE OVER EXPENSES	\$120,574.00	\$-106,714.00	\$137,518.00	-228.9%	\$17.08

#### **Explanation of Budget Accounts**

The following explains how each of the line items is to be prepared.

- <u>3110</u>: <u>Shelter Rent:</u> The shelter rent projection should be based on the current rent roll plus anticipated changes expected from annual rent re-determinations or as a result of regulatory amendments.
- 3111: Shelter Rent Tenants Fraud/Retroactive: This account should be used for the reporting of total rent receipts from residents due to unreported income. These are often called fraud or retroactive balances. In cases where deficit LHAs discover, pursue cases, and have entered into a written fraud/retroactive repayment agreement with a present or former tenant who did not report income, the LHA will be allowed to retain two-thirds of the funds recovered. One third of the total dollar amount recovered should be included in the LHA's quarterly or year-end Operating Statement as Shelter Rent, account #3111, and two-thirds of this total dollar amount should be included in Other Revenue-Retained, account #3691.
- <u>3115</u>: Shelter Rent Section 8: This account applies only to those developments receiving support through the federal government's Housing and Urban Development (HUD) Section 8 New Construction and/or Substantial Rehab Programs.
- <u>3190: Non-Dwelling Rental:</u> This account should be credited with the rents, other than tenants rents reported in line 3110 and 3115, including charges for utilities and equipment, billed to lessees of non-dwelling facilities as well as apartments rented for non-dwelling purposes, such as social service programs.
- <u>3400: Administrative Fee- MRVP/AHVP</u>: This account should be credited with Administrative Fees to be received for the MRVP/AHVP Program. The MRVP/AHVP administrative fee is \$40.00 per unit per month, as of July 1, 2019.
- <u>3610: Interest on Investments Unrestricted:</u> This account should be credited with interest earned on unrestricted administrative fund investments.
- <u>3611: Interest on Investments Restricted:</u> This account should be credited with interest earned on restricted administrative fund investments. For example, an LHA may receive a grant whose use is restricted to a specific purpose, and the interest income earned on that grant may also be restricted to the same purpose.
- <u>3690: Other Operating Revenues</u>: This account should be credited with income from the operation of the project that cannot be otherwise classified. Income credits to this account include, but are not limited to, penalties for delinquent payments, rental of equipment, charges for use of community space, charges to other projects or programs for the use of central office management and maintenance space, commissions and profits from vending machines, including washing machines, and certain charges to residents for additional services, materials, and/or repairs of damage caused by neglect or abuse in accordance with the Department's regulations on lease provisions.
- <u>3691: Other Revenue Retained</u>: This account should be credited with certain miscellaneous revenue to be <u>retained</u> by the LHA, and which is not used to reduce the amount of operating subsidy the LHA is due. The most common examples for this account is receipts for the rental of roof antennas to cell phone providers and net meter credits earned on electricity bills from Net Meter Power Purchase Agreements (PPA's). Generally, surplus LHAs may retain 100% of these savings and deficit LHAs may retain 25% of the savings, with

Standard Account Explanations

the 75% balance used to offset its need for operating subsidy. However, for the period 7/1/16 through 6/30/19, all deficit LHAs may keep 100% of the net meter credit savings.

<u>3692: Other Revenue - Operating Reserves:</u> This account should be credited with funds that LHAs plan to utilize from their operating reserve accounts in excess of the Allowable Non-Utility Expense Level (ANUEL). To be approvable, LHA must maintain the DHCD prescribed operating reserve minimum level after deducting the amount budgeted. The only exception to this is when the expenses are for health and safety issues.

3693: Other Revenue — Net Meter: This account should be normally be credited with 75% of the total net meter credit savings realized by a deficit LHA, while surplus LHAs with net meter credit savings would enter \$0 here. Savings are calculated as the value of the net meter credits appearing on the LHA's electric bills (or, in some cases, paid in cash to the LHA by their utility company), minus the cost of the payments made to the solar power developer under their Power Purchase Agreement (PPA). Deficit LHAs normally may retain 25% of the savings. That amount should be included as Other Revenue — Retained on line #3691. However, please note that for the period 7/1/16 through 6/30/19 all LHAs may retain 100% of their total net meter credit savings, and should report those savings as Other Revenue — Retained on line #3691

<u>3801:</u> Operating Subsidy – DHCD (400-1): This account represents all state-funded operating subsidy to be received and or to be earned for the fiscal year. At the end of each fiscal year, this account will be adjusted in the operating statement to equal the actual subsidy earned by the LHA.

#### 3802: Operating Subsidy – MRVP/AHVP Landlords:

The credit balance in this account represents the anticipated total receipts from DHCD during the fiscal year for housing assistance payments to landlords. At the end of each fiscal year this account will be adjusted to equal the actual subsidy earned.

3920: Gain/Loss from Sale or Disposition of Property (Capitalized or Non-Capitalized): The debit or credit balance of this account represents the following items: a) Cash proceeds from the sale of property that was either: 1) non-capitalized; or 2) capitalized and has been fully depreciated, and b) Realized gain or loss from the sale or disposition of capitalized properly that has not been fully depreciated.

<u>4110:</u> Administrative Salaries: This account should be charged with the gross salaries of LHA personnel engaged in administrative duties and in the supervision, planning, and direction of maintenance activities and operating services during the operations period. It should include the salaries of the executive director, assistant executive director, accountants, accounting clerks, clerks, secretaries, project managers, management aides, purchasing agents, engineers, draftsmen, maintenance superintendents, and all other employees assigned to administrative duties.

<u>4120:</u> Compensated Absences: The debit balance in this account represents the actual cost incurred during the fiscal year for vacation, paid holidays, vested sick leave and earned compensatory time. This account includes both the direct compensated absences cost and associated employer payroll expenses (employment taxes, pension cost, etc.).

<u>4130:</u> <u>Legal Expense:</u> This account should be charged with retainers and fees paid to attorneys for legal services relating to the operation of the projects.

- 4140: Compensation to Authority Members: A local authority may compensate its members for performance of their duties and such other services as they may render to the authority in connection with its Chapter 200 development(s). Compensation for any other program is not authorized. Because of this, LHAs must base such compensation only on the actual rent receipts for these developments plus a prorated share of other operating receipts of funds on a per unit basis. The precise amount that members may be compensated is defined by statute to a maximum of \$40 per member per day, and \$50 for the chairperson per day. The total of all compensation to all board members is not to exceed two percent (2%) of actual gross income of Chapter 200 developments in any given year, consistent with the approved budget amount. In no case shall the payment of compensation exceed \$12,500 annually for the chairperson, or \$10,000 for any member other than the chairperson. Please note the statute requires the member to perform housing authority business in order to receive compensation.
- <u>4150:</u> Travel and Related Expense: Legitimate travel expenses incurred by board members and staff in the discharge of their duties for any **state-aided program** are reimbursable from this account, as consistent with Department policy.
- <u>4170</u>: <u>Contractual Accounting Services</u>: Fees for accounting services that are provided routinely and are contracted for on an annual basis. Only accounting services performed on a contractual basis (fee accountant) should be included in this item. Full or part-time LHA accounting staff that provides routine accounting services should be included in Account 4110, Administrative Salaries.
- <u>4171:</u> Audit Costs: This account includes the state program's prorated share of audit fees paid to an Independent Public Accountant (IPA). The procurement of an IPA is necessary to satisfy the Federal Government's audit requirements. Costs for these services should be shared with all state and federal programs of LHA. **Audit costs are to be absorbed within the ANUEL.** The new Agreed Upon procedures (AUP) audit costs for state-assisted public housing programs should also be included in this account.
- <u>4180:</u> <u>Penalties and Interest:</u> Any expenses incurred from penalties, fees, and interest paid on delinquent accounts shall be included in this line item.
- <u>4190:</u> Administrative Other: This account is provided for recording the cost of administrative items for which no specific amount is prescribed in this 4100 group of accounts. It includes, but is not limited to, the cost of such items as: reports and accounting forms; stationery and other office supplies; postage; telephone services; messenger service; rental of office space; advertising for bids; publications; membership dues; collection agency & court costs, training costs; management fees, and fiscal agent fees.
- 4191: Tenant Organization: LTO Funding by the LHA. Upon request the LHA shall fund all LTOs in a city or town at the annual rate of \$6.00 per state-aided public housing unit occupied or available for occupancy by residents represented by such LTO(s) or an annual total of \$500.00 prorated among all such LTO(s), whichever is more. For more information on the creation and funding of LTOs see 760 CMR 6.09.

Authorities which operate computer learning centers, which are funded by the state consolidated budget or by other sources (which are typically recorded in line #3691 as "Other Revenue Retained", should budget the cost of the centers on this line.

<u>4310:</u> Water: This account should be charged with the cost of water and sewer charges purchased for all purposes.

<u>4320: Electricity</u>: This account should be charged with the total cost of electricity purchased for all purposes. Many LHAs have entered into Net Meter Credit Power Purchase Agreements (PPA's). In these deals, an LHA executes a contract with a solar power developer who constructs and owns an off- site solar electricity-generating site. In exchange for contracting to purchase a percentage of the solar power produced, the LHA receives a credit on its utility electric bill for each KWH purchased or in some cases receives a direct cash payment from their utility company. Please ensure that the amount charged to this account is the total cost of electricity BEFORE any reductions due to the receipt of net meter credits.

<u>4330:</u> Gas: This account should be charged with the cost of gas (natural, artificial, or liquefied) purchased for all purposes.

<u>4340:</u> Fuel: This account should be charged with the cost of coal, fuel oil, steam purchased, and any other fuels (except electricity and gas) used in connection with Local Housing Authority operation of plants for the heating of space or water supplied to tenants as a part of rent.

<u>4360:</u> Energy Conservation: This account is to be charged with costs incurred for energy conservation measures.

<u>4390:</u> Other <u>Utilities:</u> This account should be charged with the cost of utilities which are not provided for in accounts 4310 through 4360.

<u>4391: Solar Operator Costs:</u> Many LHAs have entered into Net Meter Credit Power Purchase Agreements (PPA's). In these deals, an LHA executes a contract with a solar power developer who constructs and owns an off-site solar electricity-generating site. The LHA makes regular (usually monthly) payments to the developer for its contracted share of the solar electricity produced by the site. Those payments should be entered in this account.

4392: Net Meter Utility Credit (Negative Amount): As noted in account #4391 above, many LHAs have executed Net Meter Credit Power Purchase Agreements (PPA's). In exchange for contracting to purchase a percentage of the solar power produced, the LHA receives a credit on its utility electric bill for each KWH purchased from the developer, which reduces the balance on its electric bill, or, in some cases, the credits are paid in cash to the LHA by the utility company. The total gross amount of the net meter credits that appear on the LHA's utility bills should be carried in this account and entered as a negative number. In cases where credits are paid in cash to the Host LHA, the net balance after paying out the amounts due the participating housing authorities, should also be carried in this account and entered as a negative number.

<u>4410: Maintenance Labor:</u> This account should be charged with the gross salaries and wages, or applicable portions thereof, for LHA personnel engaged in the routine maintenance of the project.

<u>4420:</u> Materials & Supplies: This account should be charged with the cost of materials, supplies, and expendable equipment used in connection with the routine maintenance of the project. This includes the operation and maintenance of automotive and other movable equipment, and the cost of materials, supplies, and expendable equipment used in connection with operating services such as janitorial services, elevator services, extermination of rodents and household pests, and rubbish and garbage collection.

Standard Account Explanations

<u>4430: Contract Costs:</u> This account should be charged with contract costs (i.e. the cost of services for labor, materials, and supplies furnished by a firm or by persons other than Local Authority employees) incurred in connection with the routine maintenance of the project, including the maintenance of automotive and other movable equipment. This account should also be charged with contract costs incurred in connection with such operating services as janitorial services, fire alarm and elevator service, extermination of rodents and household pests, rubbish and garbage collection, snow removal, landscape services, oil burner maintenance, etc.

<u>4510: Insurance:</u> Includes the total amount of premiums charged all forms of insurance. Fire and extended coverage, crime, and general liability are handled by DHCD on a statewide basis. All other necessary insurance policies include: Workers' Compensation, boiler, vehicle liability and owner, etc.

#### 4520: Payments in Lieu of Taxes:

This account should be charged with all payments in lieu of taxes accruing to a municipality or other local taxing body.

<u>4540</u>: Employee Benefits: This account should be charged with local housing authority contributions to employee benefit plans such as pension, retirement, and health and welfare plans. It should also be charged with administrative expenses paid to the State or other public agencies in connection with a retirement plan, if such payment is required by State Law, and with Trustee's fees paid in connection with a private retirement plan, if such payment is required under the retirement plan contract.

Employee benefits are based upon a given percentage of the total payroll; therefore, the total amount approved in this account will be based on the approved budgeted salaries representing the state's fair share.

<u>4541</u>: Employee Benefits - GASB 45: This line covers "Other Post-Employment Benefits" (OPEB). Of the total benefits offered by employers to attract and retain qualified employees, some benefits, including salaries and active-employee healthcare are taken while the employees are in active service, whereas other benefits, including post-employment healthcare and other OPEB are taken after the employees' services have ended. Nevertheless, both types of benefits constitute compensation for employee services. In accordance with required accounting practices, this amount is not projected in the budget (and is therefore blank) but the estimated future costs of this item is carried in the operating statement.

<u>4542: Pension Expense – GASB 68:</u> The primary objective of GASB 68 Statement is to improve accounting and financial reporting for pension costs. It also improves information provided by state and local governmental employers about financial support for pensions that is provided by other entities. As with account 4541 above, in accordance with required accounting practices, this amount is not projected in the budget (and is therefore blank) but the estimated future costs of this item is carried in the operating statement.

<u>4570:</u> Collection Loss: The balance in this account represents the estimated expense to cover unexpected losses for tenant rents. Note: Do not include losses from fraud/retroactive balances here. Report them in Account 4571 – Collection Loss – Fraud/Retroactive.

<u>4571:</u> Collection Loss – Fraud/Retroactive: The balance in this account represents the estimated expense to cover unexpected losses for tenant rents due to unreported income, i.e. fraud/retroactive balances.

<u>4580</u>: Interest Expense: The debit balance in this account represents the interest expense paid and accrued on loans and notes payable. This debt can be from operating borrowings or capital borrowings.

<u>4590:</u> Other General Expense: This account represents the cost of all items of general expenses for which no specific account is prescribed in the general group of accounts.

4610: Extraordinary Maintenance – Non-Capitalized: This account should be debited with all *costs* (labor, materials and supplies, expendable equipment (such as many tools or routine repair parts), and contract work) of repairs, replacements (but not replacements of non-expendable equipment), and rehabilitation of such a substantial nature that the work is clearly not a part of the routine maintenance and operating program. The items charged to this account should not increase the useful life or value of the asset being repaired. These items are not capitalized and are not added as an increase to fixed assets at the time of completion. Nor are these items depreciated. An example of this would be scheduled repainting of apartments.

<u>4611:</u> Equipment Purchases – Non-Capitalized: This account should be debited with the costs of equipment that does not meet the LHA's criteria for capitalization. Because these items are being expended when paid, they should not be categorized as a fixed asset and therefore will not be depreciated. These items include stoves, refrigerators, small tools, most computers and software, etc.

The budget is a planning tool and as our portfolio ages it is essential that LHAs evaluate their properties annually and plan for extraordinary maintenance. To that end DHCD very strongly recommends that for all 400-1 operating budgets, depending on the age of the portfolio and condition, LHAs spend between \$100 and \$500 a year per unit in Extraordinary Maintenance, Equipment Purchases, Replacement of Equipment, and Betterments & Additions to ensure that the aging public housing stock is preserved.

<u>4715</u>: Housing Assistance Payments: This account should be debited with all housing assistance payments paid to landlords for the MRVP program on a monthly basis.

<u>4801:</u> <u>Depreciation Expense:</u> This account should be debited with annual fixed asset depreciation expenses as determined by the LHA's capitalization policy.

<u>7520</u>: Replacement of Equipment – Capitalized: This account should be debited with the acquisition cost (only the net cash amount) of non-expendable equipment purchased as a replacement of equipment of substantially the same kind. These items, such as vehicles, computers, or furniture, meet the LHA's criteria for capitalization and will also be added to fixed assets and therefore depreciated over the useful life.

<u>7540</u>: Betterments & Additions — Capitalized: This account should be debited with the acquisition cost (only the net cash amount) of non-expendable equipment and major non-routine repairs that are classified as a betterment or addition. These items meet the LHA's criteria for capitalization and will also be added to fixed assets and therefore depreciated over the useful life of the asset. Examples are: major roof replacement, structural repairs such as siding, or major paving work.

In accordance with GAAP accounting, inventory purchases (Replacement of Equipment and Betterments & Additions) are distinguished between capitalized and non-capitalized items. Any inventory or equipment purchase greater than \$5,000 is required by DHCD to be capitalized, inventoried and depreciated. Any inventory or equipment purchase costing \$1,000 to \$4,999 should be inventoried by LHA staff for control

Annual Plan
Operating Budget

Standard Account Explanations

purposes only but is not subject to capitalization or depreciation, it is, however, required to be expensed when the items are paid for. An LHA's inventory listing should include both capitalized and non-capitalized items of \$1,000 and more, as well as all refrigerators and stoves of any value. All items that appear on the inventory listing should be tagged with a unique identification number, and all refrigerators and stoves (regardless of value) should be tagged. LHAs may adopt a capitalization policy that capitalizes inventory purchases at a lesser amount than the \$5,000 requirement (i.e. \$1,000 - \$4,999); however, no capitalization policy can have an amount higher than \$5,000. Any inventory or equipment purchases costing \$0 to \$999 are to be expensed when paid for.

Narrative Responses to the Performance Management Review (PMR) Findings

The Performance Management Review conducted by the Department of Housing and Community Development (DHCD) for the 2019 LHA fiscal year resulted in the following ratings. Criteria which received a 'Corrective Action' rating show both a reason for the rating and a response by the LHA. The reason indicates Everett Housing Authority's understanding of why they received the rating, while the responses describe their goals and the means by which they will meet or improve upon the performance-based assessment standards established by DHCD in the PMR. When the PMR rating is 'Operational Guidance', the LHA may have responded, but was not required to.

#### **Category: Management**

Criterion: Occupancy Rate - the percentage of units that are occupied on monthly report.

Rating: No Findings

Criterion: Tenant Accounts Receivable (TAR) - the percentage of uncollected rent and related charges owed by tenants to the local housing authority (LHA), out of the total amount of rent and related costs charged to tenants.

Rating: Operational Guidance

Reason: Everett Housing Authority has an up-to-date Rent Collection

Policy and our staff has improved on following the policy and attempting to collect rent owed the

authority. Our staff enters into numerous repayment agreements and when finally taking the resident to

court for their failure to follow these agreements are pressured by the Housing Court to enter into further

repayment agreements. Our Authority utilizes a Collection Agency to assist in the collection of vacated

resident's past due accounts. Rents are reviewed monthly and the housing authority does strive to

improve its rent collection.

Response: EHA had been more strictly enforcing its rent collection policy; and sending delinquent vacated rents to our collection agency (TRW). However COVID-19 Pandemic came soon after receipt of the PMR results.

Criterion: Certifications and Reporting Submissions - timely submission of statements and

certifications

Rating: No Findings

Criterion: Completion of mandatory online board member training

Rating: Operational Guidance

Reason: EHA Board of Commissioners take their responsibilities as Commissioners quite seriously. The reason one (1) member failed to take the training on time was because of

miscommunication on which training was required. Our Board has taken a number of trainings over the past two (2) years.

Response: Discussed with all Board members the responsibility to take the training.

#### **Category: Financial**

Criterion: Adjusted Net Income - a measure of overspending or underspending.

Rating: No Findings

Criterion: Current Operating Reserve as a percentage of total maximum reserve level.

Rating: No Findings

#### **Category: Capital Planning**

Criterion: Capital Improvement Plan (CIP) submitted on time.

Rating: No findings

Criterion: Timely spending of capital funds awarded under the Formula Funding program

Rating: No Findings

#### Category: Facility Management - Health & Safety

Criterion: Health and Safety Violations

DHCD has observed conditions at the LHA's developments and reported the following health and safety violations. The LHA has certified the number of corrected violations in each category.

	Number of violations cited	Number of violations corrected
Maintenance related violations	5	5
Tenant related violations	2	2

#### **Category: Facility Management - Inspections**

Criterion: LHA Conducted 100% of the Unit Inspections.

Rating: No Findings

Criterion: Inspection reports noted 100% of the necessary repairs in each unit.

Rating: Corrective Action

Reason: EHA has spoken to its contracted inspector about verifying that they are identifying all

repairs needed for each unit. EHA has confirmed that the inspector is knowledgeable in the

State

Sanitary Code.

Response: EHA has spoken to its contracted inspector about verifying that they are identifying all

repairs needed for each unit. EHA has confirmed that the inspector is knowledgeable in the

State

Sanitary Code.

Criterion: 100% of inspection-related work orders were generated.

Rating: No Findings

Criterion: Work order system identifies, tracks, and can produce reports for inspection work orders.

Rating: Operational Guidance

Reason: EHA staff was not identifying specific work orders correctly because of a misunderstanding of the terms.

Response: We have instructed staff on the proper way list the work orders in the PHA-Web system to meet DHCD requirements.

Criterion: Inspection work orders were completed within 30 calendar days from the date of inspection, OR if cacnnot be completed with 30 calendar days, are added to the Deferred Maintenance Plan or included in the Capital Improvement Plan in the case of qualifying capital repairs (unless health/safety issue).

Rating: No Findings

#### **Category: Facility Management - Work Order System**

Criterion: Emergency work orders defined per Property Management Guide, identified, tracked,

reportable.

Rating: No Findings

Criterion: Emergency work orders initiated within 24-48 hours.

Rating: No Findings

Criterion: Vacancy work orders identified, tracked and reportable.

Rating: No Findings

Criterion: Vacancy work orders were completed within 30 calendar days or if not completed within

that timeframe, LHA has a waiver.

Rating: No Findings

Criterion: Comprehensive Preventive Maintenance Program exists & preventive work orders

identified, tracked, and reportable.

Rating: No Findings

Criterion: Routine work orders should be identified, tracked, reportable and competed regularly. Rating: Operational Guidance

Reason: EHA staff was not identifying Routine work orders correctly because of a

misunderstanding of the terms.

Response: EHA has clarified to staff the proper terminology.

Criterion: Requested work orders identified, tracked and reportable.

Rating: No Findings

Criterion: Requested work orders were completed in 14 calendar days from the date of tenant request or it not ocmpleted within that timeframe (and not a health or safety issue), the task was added and completed in a timely manner as a part of the Deferred Maintenance Plan and/or CIP.

Rating: No Findings

#### **Category: Facility Management - Emergency Response System:**

Criterion: Housing authorities has 24 Hour Emergency Response System, Distributed Emergency

Definition to Residents, Staff, and Answering Service (if applicable).

Rating: No Findings

### **Explanation of PMR Criteria Ratings**

CRITERION	DESCRIPTION
Management	
Occupancy Rate	The rating is calculated using the following formula: (Total Number of Occupied units on Monthly Report divided by (Total Number of Units Minus Units that Received a Waiver Minus Number of Units Vacant less than 30 days on Monthly Report)  • "No Findings": Occupancy Rate is at or above 98%  • Operational Guidance: Occupancy rate is at 95% up to 97.9%  • Corrective Action: Adjusted occupancy rate is less than 95%
Tenant Accounts Receivable (TAR)	This criterion calculates the percentage of uncollected rent and related charges owed by starting with the amount reported by the LHA, as uncollected balances for the TAR (Account 1122 from the Balance Sheet) minus Normal Repayment Agreements* divided by Shelter (Tenant) Rent (account 3110 from the Operating Statement)  • "No Findings": At or below 2%  • "Operational Guidance": More than 2%, but less than 5%  • "Corrective Action": 5% or more
Certifications and Reporting Submissions	Housing authorities are required to submit 4 quarterly vacancy certifications by end of the month following quarter end; 4 quarterly operating statements and 4 Tenant Accounts Receivable (TAR) reports within 60 days of quarter end.  • "No Findings": At least 11 of the required 12 reports were submitted and at least 9 were submitted on time.  • "Operational Guidance": Less than 11 of the required 12 reports were submitted and/or less than 9 were submitted on time.
Board Member Training	Percentage of board members that have completed the mandatory online board member training.  • "No Findings": 80% or more completed training  • "Operational Guidance": 60-79.9% completed training  • "Corrective Action": <60 % completed training

CRITERION	DESCRIPTION
Financial	
Adjusted Net Income	The Adjusted Net Income criterion calculation starts with an LHA's Net Income and subtracts Depreciation, GASB 45 (Retirement Costs), GASB 68 (Retirement Costs), Extraordinary Maintenance (maintenance expense outside of routine/ordinary expenses), and Equipment Purchases – Non Capitalized. This Adjusted Net Income amount is then divided by the Total Expenses of the LHA. If this Adjusted Net Income amount is positive, it means underspending and if it is negative it means overspending. Underspending Rating:  • "No Findings": 0 to 9.9%  • "Operational Guidance": 10 to 14.9%  • "Corrective Action": 15% or higher
	Overspending Rating:  • "No Findings": 0 to -4.9%  • "Operational Guidance": -5% to -9.9%  • "Corrective Action": -10% or below
Operating Reserves	Current Operating Reserve as a percentage of total maximum reserve level.  Appropriate reserve level is buffer against any unforeseen events or expenditures.    "No Findings":35%+ of maximum operating reserve  "Operational Guidance": 20% to 34.9% of maximum operating reserve  "Corrective Action": <20% of maximum operating reserve
Capital Planning	
Capital Improvement Plan (CIP) Submitted	Housing authorities are required to submit a five-year capital plan every year.  • "No Findings" =Submitted on time  • "Operational Guidance" =Up to 45 days late  • "Corrective Action" =More than 45 days late
Capital Spending	Under the Formula Funding Program (FF), authorities receive undesignated funds to spend on projects in their Capital Improvement Plan. They are rated on the percentage of available funds they have spent over a three-year period  • "No Findings" = at least 80%  • "Operational Guidance" = At least 50%  • "Corrective Action" = Less than 50%

CRITERION	DESCRIPTION
Health & Safety	
Health & safety violations	DHCD has observed conditions at the LHA's developments and reported health and safety violations. The LHA has certified the number of corrected violations in each category.
Facility Management - Inspections	
Unit Inspections Conducted	Housing authorities are required to conduct inspections of all their occupied units at least once a year  • "No Findings": 100 % of sampled units had inspections conducted once during the year  • "Corrective Action": Fewer than 100% of sample units were inspected during the year
Inspections Report	Housing authorities are required to note all of the deficiencies found during inspections  • "No Findings": 100 % of deficiencies are noted on inspection report  • "Corrective Action": Fewer than 100% of deficiencies are noted in inspection report
Inspection Work Order	Housing authorities are required to generate work orders for all deficiencies noted during inspections  • "No Findings": 100 % of deficiencies noted on inspection reports generated work orders  • "Corrective Action": Fewer than 100% of deficiencies noted on inspection reports generated work orders
Work Order System	Work order system identifies, tracks, and can produce reports for inspection work orders.  • "No Findings": Inspection work orders are identified, tracked, and reportable  • "Operational Guidance": Inspection work orders are not identified, and/or tracked, and/or reportable
Inspections Work Orders Completed	Inspection work orders were completed within 30 calendar days from the date of inspection, OR if cannot be completed within 30 calendar days, are added to the Deferred Maintenance Plan or included in the Capital Improvement Plan in the case of qualifying capital repairs (unless health/safety issue).  • "No Findings": Sampled inspection work orders were completed within 30 days of inspection date or added to deferred maintenance plan and/or CIP  • "Operational Guidance": Sampled inspection work orders were completed within 31 to 45 calendar days of inspection date and not added to deferred maintenance plan or CIP  • "Corrective Action": Sampled inspection work orders were completed in over 45 calendar days of inspection date

CRITERION	DESCRIPTION
Facility Management	
– Work Order System	
Emergency Work Orders Properly Defined	<ul> <li>Emergency work orders should be defined per Property Management Guide, identified, tracked, reportable.</li> <li>"No Findings": Emergency work orders defined per Property Management Guide, identified, tracked, reportable</li> <li>"Operational Guidance": Emergency work orders are not defined per Property Management Guide, and/or identified, and/or tracked, and/or reportable</li> </ul>
Emergency Work Orders Initiation	Emergency work orders should be initiated within 24 to 48 hours.  • "No Findings": Emergency work orders initiated within 24-48 hours  • "Corrective Action": Emergency work orders not initiated within 24-48 hours
Vacancy Work Orders	Vacancy work orders should be identified, tracked and reportable.  • "No Findings": Vacancy work orders identified, tracked AND reportable  • "Corrective Action": Vacancy work orders are not identified, and/or tracked, and/or reportable
Vacancy Work Orders Completed	Vacancy work orders should be completed within 30 calendar days or if not completed within that timeframe, LHA has a waiver.  • "No Findings": Vacancy work orders are completed within 30 calendar days or if not completed within timeframe, LHA has a waiver  • "Operational Guidance": Vacancy work orders completed within 31-60 calendar days  • "Corrective Action": Vacancy work orders completed 61+ calendar days
Preventive Maintenance Program	Housing authorities are required to maintain a comprehensive preventive maintenance program in which preventive work orders are identified, tracked, and reportable.  • "No Findings": A comprehensive preventive maintenance program exists and work orders are identified, tracked and reportable  • "Corrective Action": A comprehensive preventive maintenance program does not exist OR work orders are not identified and/or tracked and/or reportable
Routine Work Orders	Routine work orders should be identified, tracked, reportable and completed regularly.  • "No Findings": Routine work orders identified, tracked, reportable and completed regularly  • "Operational Guidance": Routine work orders are not identified, and/or tracked and/or reportable, and/or completed regularly

CRITERION	DESCRIPTION
Requested Work Orders	Requested work orders should be identified, tracked and reportable.  • "No Findings": Requested work orders identified, tracked, reportable and completed regularly  • "Operational Guidance": Requested work orders are not identified and/or tracked and/or reportable, and or completed regularly
Requested Work Orders Completion	Requested work orders should be completed in 14 calendar days from the date of tenant request or if not completed within that timeframe (and not a health or safety issue), the task should be added and completed in a timely manner as a part of the Deferred Maintenance Plan and/or CIP.  • "No Findings": Requested work orders are completed within 14 calendar days of tenant request OR added to deferred maintenance plan and/or CIP  • "Operational Guidance": Requested work orders are completed within 15-30 calendar days from the date of tenant request  • "Corrective Action": Requested work orders are completed in over 30 calendar days from the date of tenant request OR not completed
Emergency Response System	Housing authorities should have a 24 Hour Emergency Response System and distribute Emergency Definition to Residents, Staff, and Answering Service (if applicable).  • "No Findings": A 24-hour system for responding to emergencies exists AND definitions of emergencies have been distributed to staff, residents and answering service, if applicable  • "Operational Guidance": System exists, but no definition has been distributed  • "Corrective Action": Neither a system nor distributed definitions exist

## **Policies**

The following policies are currently in force at the Everett Housing Authority:

Policy	Last Ratified by Board Vote	Notes
*Rent Collection Policy	10/25/2016	
*Personnel Policy	07/14/2010	
*Capitalization Policy	12/16/2016	
*Procurement Policy	03/26/2016	
*Grievance Policy	02/28/2000	
Parking	03/02/2010	Glendale Towers
Investment Policy	02/07/2018	
Affirmative Action Policy	01/28/2019	
Other – Define in the 'Notes' column	12/27/2018	EHA Vehicle Use Policy
Credit/Debit Card Policy	03/08/2016	
Language Access Plan	06/30/2015	
Other – Define in the 'Notes' column	06/30/2008	Pool Use Policy
Sexual Harassment Policy	05/15/2017	
Criminal Offender Records Information (CORI) Policy	11/12/2017	
Other – Define in the 'Notes' column	01/01/2017	Public Records Access

<sup>\*</sup> Starred policies are required by DHCD. Policies without a "Latest Revision" date are not yet in force.

The list of policies has been provided by the LHA and has not been verified by DHCD.

## **Waivers**

Everett Housing Authority has received the following waivers from DHCD's regulations. This list does not include vacancy waivers, pet waivers, or any waivers that would release personally identifiable tenant or applicant data.

Description	Reason	Date Waiver Approved by DHCD	Date Expired
Biennial recertification of c.667 rents		09/17/2017	

The list of waivers has been provided by the LHA and has not been verified by DHCD.

## **Attachments**

The following items have been uploaded as attachments to this Annual Plan.

- Tenant Satisfaction Survey 667 Program
- Performance Management Review

## **Resident Survey: Statewide Results**

Chapter 200, 667 & 705 Housing Summary 2016 - 2018

DHCD is working with the Center for Survey Research at the University of Massachusetts Boston to survey residents in the housing units it oversees.

- Chapter 200 and 705 housing: In the spring of 2016, surveys were sent to 9772 housing units. 3240 surveys were filled out and returned.
- Chapter 667 housing: A total of 28,952 surveys were sent out and 15,619 surveys were returned.
  - In the fall of 2016, surveys were sent to 9624 housing units and 5511 surveys were filled out and returned.
  - In the fall of 2017, surveys were sent to 6024 housing units and 3391 surveys were filled out and returned
  - In the fall of 2018, surveys were sent to 13,304 housing units and 6717 surveys were filled out and returned.

## Communication

Residents were asked about how they interacted with their local housing authority in the last 12 months. The table below shows what percentage of residents said they did each of the following:

	Chapter 200	Chapter 705	Chapter 667	Entire State
Contacted management about a problem or concern	87%	89%	78%	79%
Felt they were usually or always treated with courtesy and respect when they contacted management	77%	75%	87%	85%
Saw the Capital Improvement Plan	19%	18%	30%	28%
Saw the Operating Budget	13%	12%	17%	16%
Knew the Executive Director held a meeting with residents	22%	21%	53%	48%

## Services and Programs

- **78%** of the residents in **Chapter 200** housing units said they would be interested in services and programs.
- 71% of the residents in Chapter 705 housing units said they would be interested in services and programs.
- **72%** of the residents in **Chapter 667** housing units said they would be interested in services and programs.
- Overall, 77% of residents said they would be interested in services and programs.

Here are the services and programs residents said they would be most interested in participating in:

	Chapter 200	Chapter 705	Chapter 667	Entire State
Job training programs	32%	29%	6%	11%
Money management programs (budgeting, taxes, income building)	29%	28%	10%	13%
Children's programs (tutoring, childcare, afterschool programs)	42%	33%	2%	8%
Health and Medical Services (visiting nurse, meal programs)	27%	23%	35%	33%
Adult Education (GED, ESL, educational counseling)	31%	23%	10%	13%

## Maintenance and Repair

## Who had problems?

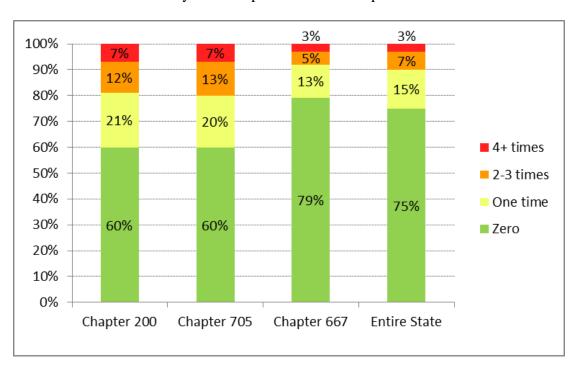
- Over one-third of respondents in **Chapter 200** had problems with their heating and over half had plumbing problems in the last 12 months.
- Over one-third of respondents in **Chapter 705** had problems with their heating and over half had plumbing problems in the last 12 months.
- About one-fifth of respondents in Chapter 667 had problems with their heating and about half had plumbing problems in the last 12 months.

	Chapter 200	Chapter 705	Chapter 667	Entire State
Had a heating problem	39%	39%	21%	24%
Had a problem with water or plumbing	58%	54%	49%	50%

## Heating Problems

## How many times did residents have heating problems?

The charts below shows how many times respondents had heat problems in the last 12 months.



## How long did it take to fix the heating problems?

For those respondents who had problems, we asked how long it usually took for the problems to be fixed – less than 24 hours, 24 - 48 hours, more than 48 hours, or never fixed.



## • Water or Plumbing Problems

## How many times did residents have problems with their water or plumbing?

The charts below shows how many times respondents had water or plumbing problems in the last 12 months.



## How long did it take to fix the water or plumbing problems?

63%

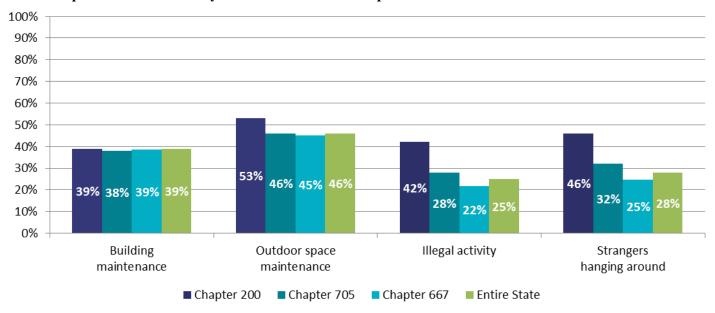
For those respondents who had problems, we asked how long it usually took for the problems to be fixed - less than 24 hours, 24 - 48 hours, more than 48 hours, or never fixed.



60%

• What other problems did respondents have? Respondents were asked how often they had problems with: building maintenance (such as clean halls and stairways and having lights and elevators that work), outdoor space maintenance (such as litter removal and clear walk ways), illegal activity in the development, and strangers hanging around who should not be there. The chart below shows what percentage of respondents said that they "always" or "sometimes" had this problem in the last 12 months.

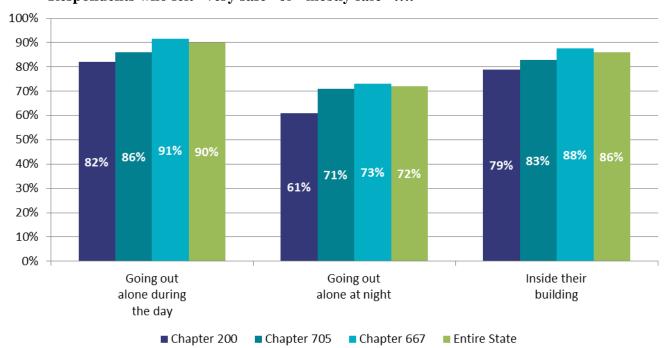
## Respondents who "always" or "sometimes" had problems with...



## **Safety**

Respondents were asked how safe they felt in their building and going outside alone. The chart below shows what percentage of people said they felt "very safe" or "mostly" safe.

## Respondents who felt "very safe" or "mostly safe" ....





## Commonwealth of Massachusetts

## DEPARTMENT OF HOUSING & COMMUNITY DEVELOPMENT

Charles D. Baker, Governor • Karyn E. Polito, Lt. Governor • Jennifer D. Maddox, Undersecretary

March 6, 2020

## RE: Performance Management Review (PMR) Results

Dear Executive Director and Board Chair,

The PMR desk audit and facilities review for your housing authority has been completed. The goal of the PMR is to review key elements of your housing authority operations, and to identify areas of strength, and areas to improve.

Two reports are attached. One includes ratings for the desk audit criteria including Occupancy Rate, Tenant Account Receivables, Operating Reserves, Board Training completion, CIP Submission, CAP Spending, and Reporting Submission. The second report shows the PMR ratings for the fourteen maintenance criteria of the PMR focusing on annual inspections, and work order systems. The reports contain your rating on each criterion, as well as DHCD recommendations for improvement (if applicable).

Additionally, if during the on-site evaluation, the facilities management specialist identified health and safety violations, including those that may be tenant generated, you received notice the day of the review. These violations were to be addressed within 24-48 hours.

Once you review your results and recommendations, you may choose to submit a response letter within 30 calendar days of receiving this letter; a response is not mandatory. Please submit your response on housing authority letterhead in **PDF** format to Joyce Taylor via e-mail at joyce.m.taylor@mass.gov.

Once received, these letters will be reviewed for appropriate language and then published along with the PMR ratings at the web page link below. Please be advised that it could take up to 3 months from the date of your site visit for the documents to be published online.

https://www.mass.gov/service-details/lha-performance-reviews-and-annual-plans

All PMR documents are subject to Public Records Request (PRR).

Your participation in this review is appreciated. Please take this opportunity to recognize your achievements and know that in those areas that need improvement, your Housing Management Specialist (HMS), Facilities Management Specialist (FMS) and Project Manager (PM) will continue to work with you and provide assistance. If you have any questions, please contact your HMS or FMS, at (617) 573-1100.

Sincerely, Melanie Loveland Hale (HMS) and Bob Arsenault (FMS)

# Performance Management Review

DEPARTMENT OF HOUSING AND COMMUNITY DEVELOPMENT (DHCD) PMR Desk Audit Ratings Summary	NITY DEVELOPMENT (DHCD) Summary
Housing Authority	Everett Housing Authority
Fiscal Year Ending	09/30/2019
Housing Management Specialist	Lisa Taylor
Facilities Management Specialist	Bob Arsenault

Criteria			Score/Rating	
			Management	
	c.667	c.705	c.200	Cumulative
Occupancy Rate	No Findings	Not Applicable	No Findings	No Findings
	c.667	c.705	c.200	Cumulative
Tenant Accounts Receivable (TAR)	No Findings	Not Applicable	Operational Guidance	Operational Guidance
Board Member Training		0	Operational Guidance	
Certifications and Reporting Submissions			No Findings	
			Financial	
Adjusted Net Income			No Findings	
Operating Reserves			No Findings	

Report Date: 1/17/2020

## PMR Capital Benchmarks for LHA Fiscal Year 2019

DEPARTMENT OF HOUSING AND COMM PMR Fiscal Year For a detailed report of the Performance Management Review	2019
Criteria	Score/Rating
	Capital
Capital Improvement Plan (CIP) Submitted	No Findings
Capital Spending	No Findings

# Performance Management Review

ricer         After Hours or Weekend           617-387-6389         Emergency Contact:           617-387-6389         Emergency Contact:           617-389-4936         Phone Number           Name         617-387-6389           Stephen Kergo         617-387-6389           Joseph Dorney         617-387-6389           Howard Gordon, CPA         Regional Attorney           Attorney Name         Firm Name           Francis LaRovere         LaRovere           Specialists         Lisa Taylor           Cindy Zabriskie         617-573-1288           Cindy Zabriskie         617-573-1186           Michael Leach         617-573-1172		Everett Hous	Everett Housing Authority	
After Hours or Weekend         After Hours or Weekend           AA Staff         617-389-4936           AA Staff         Name           Director         Stephen Kergo           Curement Officer         Stephen Kergo           Stephen Kergo         617-387-6389           nce Foreman         Stephen Kergo           Insephen Kergo         617-387-6389           Insephen Kergo         Accounting/Legal           Attorney Name         Insephen Kergo           Annagement Specialists         Lisa Taylor           Annagement Specialists         Lisa Taylor           Annagement Specialists         Bob Arsenault           Annagement Specialists         Bob Arsenault           Annagement Specialists         Aktivity Stephen Kergo	FYE:	09/30/2019	After Hours or Weekend Emergency Contact:	on Call
Name   Phone Number   Phone Number     Stephen Kergo   617-387-6389     Stephen Kergo   617-387-6389     Stephen Kergo   617-387-6389     Attorney Name   Regional Attorney     Attorney Name   Firm Name     Francis LaRovere   LaRovere     Contacts   Name   Phone Number     Cindy Zabriskie   617-573-1186     Cindy Zabriskie   617-573-1186     Michael Leach   617-573-1172     Michael Leach   617-573-1172     Contacts   Michael Leach   Cindy Zabriskie     Cindy Zabriskie   Cindy Zabriskie   Cindy Zabriskie   Cindy Zabriskie     Cindy Zabriskie   Cind	Phone #:	617-387-6389	After Hours or Weekend Emergency #:	617-387-6389
Name         Phone Number           Stephen Kergo         617-387-6389           tofficer         Stephen Kergo           stephen Kergo         617-387-6389           han         Joseph Dorney           Accounting/Legal         Accounting/Legal           Howard Gordon, CPA         Regional Attorney           Attorney Name         Firm Name           Francis LaRovere         LaRovere           Londacts         Name           Cindy Zabriskie         617-573-1288           Cindy Zabriskie         617-573-1186           Michael Leach         617-573-1172	Fax #:	617-389-4936		
Officer         Stephen Kergo         617-387-6389           nan         Stephen Kergo         617-387-6389           nan         Joseph Dorney         Accounting/Legal           Howard Gordon, CPA         Regional Attorney           Attorney Name         Firm Name           Francis LaRovere         LaRovere           Lisa Taylor         617-573-1288           Cindy Zabriskie         617-573-1186           Michael Leach         Aichael Leach           Michael Leach         617-573-1172	Current LHA Staff	Name	Phone Number	Email
Stephen Kergo   617-387-6389     Joseph Dorney   Accounting/Legal     Howard Gordon, CPA   Regional Attorney     Attorney Name   Firm Name     Francis LaRovere   LaRovere     Lisa Taylor   617-573-1288     Cindy Zabriskie   617-573-1186     Ecialists   Bob Arsenault   617-573-1172     Michael Leach   617-573-1172	Executive Director	Stephen Kergo	617-387-6389	skergo.eha@comcast.net
Joseph Dorney   Accounting/Legal     Howard Gordon, CPA   Regional Attorney     Attorney Name   Firm Name   LaRovere     Francis LaRovere   LaRovere   LaRovere     Specialists   Lisa Taylor   617-573-1186     It Specialists   Bob Arsenault   G17-573-1172     Michael Leach   G17-573-1172     Mic	Chief Procurement Officer	Stephen Kergo	617-387-6389	skergo.eha@comcast.net
Howard Gordon, CPA   Regional Attorney     Attorney Name   Firm Name   LaRovere     Francis LaRovere   Lisa Taylor   Clindy Zabriskie   Clindy Zabriskie   Clindy Zabriskie   Clindy Lach   Michael Leach   Clindy Lach   Clindy	Maintenance Foreman	Joseph Dorney	617-387-6389	jdorney.eha@comcast.net
Howard Gordon, CPA   Regional Attorney		Account	ing/Legal	
Attorney Name       Firm Name         Francis LaRovere       LaRovere         ICD Contacts       Name       Phone Number         gement Specialists       Lisa Taylor       617-573-1288         gement Specialists       Cindy Zabriskie       617-573-1186         agement Specialists       Bob Arsenault       617-573-112	Fee Accountant	Howard Gordon, CPA	Regional Attorney	No Regional Attorney
HCD Contacts       Name       Phone Number         Gement Specialists       Lisa Taylor       617-573-1288         gement Specialists       Cindy Zabriskie       617-573-1186         agement Specialists       Bob Arsenault       617-573-112         Michael Leach       617-573-1172		Attorney Name	Firm Name	
Contacts   Name   Phone Number	Legal Counsel	Francis LaRovere	LaRovere	
stactsNamePhone NumberSpecialistsLisa Taylor617-573-1288Cindy Zabriskie617-573-1186SpecialistsBob Arsenault617-573-1172	Legal Counsel			
Specialists     Lisa Taylor     617-573-1288       Cindy Zabriskie     617-573-1186       Specialists     Bob Arsenault     617-573-1172	DHCD Contacts	Name	Phone Number	Email
Specialists Bob Arsenault 617-573-1186  Michael Leach 617-573-1172	Housing Management Specialists	Lisa Taylor	617-573-1288	Lisa.Taylor@massmail.state.ma.us
Specialists Bob Arsenault 617-573-1172	Project Managers	Cindy Zabriskie	617-573-1186	Cindy.Zabriskie@massmail.state.ma.us
Michael Leach 617-573-1172	Facilities Management Specialists	Bob Arsenault		Bob.Arsenault@mass.gov
	Construction Advisors	Michael Leach	617-573-1172	Michael.Leach@massmail.state.ma.us

Report Date: 1/17/2020

## **PMR** Occupancy Rate Report

Report Date: 1/17/2020

LHA: Everett Housing Authority	ett Hous	ing Autho	ority										кероп па	Keport Date: 1/1/2020
	1st Qu	1st Quarter (12/31/2018)	(31/2018)	2nd Q	2nd Quarter (3/31/2019)	11/2019)	3rd Q	3rd Quarter (6/30/2019)	30/2019)	4th Qu	4th Quarter (09/30/2019)	30/2019)		
Month of Quarter	Occ. Units	Units Avail for Occ.	Occ. Rate	Occ. Units	Units Avail for Occ.	Occ. Rate	Occ. Units	Units Avail for Occ.	Occ. Rate	Occ. Units	Units Avail for Occ.	Occ. Rate	Annual Average	Rating
Program Number: 200,	lumber:		Total Units in Program: 392	Prograr	n: 392									
10, 10	389	389	100.0%	390	390	100.0%	389	390	%2.66	388	389	89.7%		
2nd	389	390	%2.66	388	388	100.0%	390	390	100.0%	386	389	99.2%		
3rd	390	390	100.0%	388	388	100.0%	389	389	100.0%	391	392	%2.66		
Quarter Total:			%6.66			100.0%			%6.66			%9.66	%6.66	No Findings
Program Number: 667,	Jumber:		Total Units in Program: 279	Prograi	m: 279									
\tag{5}	277	77	100.0%	277	277	100.0%	278	278	100.0%	271	273	99.3%		
2st	278	278	100.0%	277	277	100.0%	277	277	100.0%	271	276	98.2%		
3rd	277	277	100.0%	277	277	100.0%	273	273	100.0%	277	277	100.0%		
Quarter Total:			100.0%			100.0%			100.0%			%2'66	%8.66	No Findings
Program Number: 705,	Number:		Total Units in Program: 0	n Progra	m: 0									
1st	0	0	100.0%	0	0	100.0%	0	0	100.0%	0	0	100.0%		
2nd	0	0	100.0%	0	0	100.0%	0	0	100.0%	0	0	100.0%		
3rd	0	0	100.0%	0	0	100.0%	0	0	100.0%	0	0	100.0%		
Quarter Total:			100.0%			100.0%			100.0%			100.0%	100.0%	Not Applicable
Program Number: All.	Number		Total Units in Program: 671	Program	n: 671									
10,	999	999	100.0%	299	299	100.0%	299	899	%6.66	629	662	89.5%		
2nd	299	899	%6.66	665	999	100.0%	299	299	100.0%	657	665	98.8%		
3rd	299	299	100.0%	999	999	100.0%	662	662	100.0%	899	699	%6.66		
Quarter Total:			100.0%			100.0%			100.0%			99.4%	%8.66	No Findings
				:				000	and was not more than 30 days	ro than	30 days			

Note: Units Available for Occupancy are units that do not have a vacancy waiver and vacant more than 30 days.

## Department of Housing and Community Development PMR Adjusted Net Income Report

1/17/2020

\$0 \$20,120 FY END YTD 09/30/2019 \$89,759 \$502,578 -\$52,956 \$31,784 Report Date: \$0 \$ \$16,136 3 rd Quarter YTD 06/30/2019 \$187,705 \$0 \$13,906 2019 \$9,926 \$0 2 nd Quarter YTD 03/31/2019 \$0 \$0 \$206,406 \$10,771 Fiscal Year: 1 st Quarter YTD 12/31/2018 \$0 \$0 \$0 \$0 \$6,172 \$261,002 4611 Equipment Purchases - Non Capitalized 4541 Employee Benefits - GASB 45 4542 Pension Expense - GASB 68 4610 Extraordinary Maintenance 2700 NET INCOME (DEFICIT) 4801 Depreciation Expense ACCT NO Acct Class Everett LHA:

Note: The calculation is as follows: (Note: The Casternam of the Casternam of Caste

For more details refer to the User guide

Adjusted Net Income as a Percentage of Total Expenses:

Adjusted Net Income Rating:

Operating Reserve Rating:

%9.6

%9.6

7.5%

12.1%

31.3%

Adjusted Net Income as a % of Total Expenses

4000 TOTAL EXPENSES

\$4,289,042

\$2,907,655

\$1,883,051

\$852,573

No Findings

No Findings

## Department of Housing and Community Development HAFIS - PMR Tenants Accounts Receivables (TAR) Report

LHA: Everett Fiscal Year: 2019 Report Date: 1/17/2020

Cumulative TAR - 200		1 st Quarter 12/31/2018	2 nd Quarter 03/31/2019	06/30/2019	4 th Quarter / FY END 09/30/2019
TAR Balance (Account 1122 from the	Balance Sheet)	\$86,502	\$69,870	\$92,264	\$95,456
Normal Repayment Agreement Balar application)		\$2,005	\$0	\$0	\$1,032
TAR Balance Minus Normal Repaym	ent Agreements	\$84,497	\$69,870	\$92,264	\$94,424
Shelter Rent (Account 3110 from the Statement)		\$560,776			\$2,382,824
TAR Metric for TAR Overall		15.1 %	6.0 %	5.2 %	4.0 %
Cumulative TAR Rating 200					Operational Guidance
Cumulative TAR - 667		1 st Quarter 12/31/2018	2 nd Quarter 03/31/2019	3 rd Quarter 06/30/2019	4 th Quarter / FY END 09/30/2019
TAR Balance (Account 1122 from th	e Balance Sheet)	\$7,028	\$2,86	\$6,160	
Normal Repayment Agreement Bala application)		\$0	\$0	\$0	
TAR Balance Minus Normal Repayn	nent Agreements	\$7,028	\$2,86	\$6,160	\$8,268
Shelter Rent (Account 3110 from the Statement)		\$282,538	\$564,42	\$847,521	
TAR Metric for TAR Overall		2.5 %	0.5 %	6 0.7 %	
Cumulative TAR Rating 667					No Findings
Cumulative TAR - 705		1 st Quarter 12/31/2018	2 nd Quarter 03/31/2019	3 rd Quarter 06/30/2019	4 th Quarter / FY END 09/30/2019
TAR Balance (Account 1122 from the	ne Balance Sheet)	\$	0 \$	0 \$0	\$
Normal Repayment Agreement Bala application)		\$	0 \$	0 \$0	
TAR Balance Minus Normal Repay	ment Agreements	\$	0 \$	0 \$0	
Shelter Rent (Account 3110 from the Statement)	e Operating	\$	0 \$	50 \$1	\$
TAR Metric for TAR Overall					Net Applies bl
Cumulative TAR Rating 705					Not Applicable

## Department of Housing and Community Development HAFIS - PMR Tenants Accounts Receivables (TAR) Report

Cumulative TAR - ALL	1 st Quarter 12/31/2018	2 nd Quarter 03/31/2019	3 rd Quarter 06/30/2019	4 th Quarter / FY END 09/30/2019
TAR Balance (Account 1122 from the Balance Sheet)	\$93,530	\$72,731	\$98,424	\$103,724
Normal Repayment Agreement Balances (from TAR	\$2,005	\$0	\$0	\$1,032
application) TAR Balance Minus Normal Repayment Agreements	\$91,525	\$72,731	\$98,424	\$102,692
Shelter Rent (Account 3110 from the Operating Statement)	\$843,314	\$1,719,424	\$2,607,843	\$3,506,968
TAR Metric for TAR Overall	10.9 %	4.2 %	3.8 %	2.9 %
Cumulative TAR Rating ALL				Operational Guidance

# Department of Housing and Community Development PMR Board Member Training Report

LHA: Everett Fiscal Year: 2019	Report Date: 1/17/2020
Total Number of Board Members:	S
Number of Board Members less than 90 days since election or appointment *	-
Number of Board Members with statutory requirement to complete training *	4
Number of Board Members who have completed training	က
Percentage	%52
Certifications Submissions Rating:	Operational Guidance

<sup>\*</sup> Calculated as of 15 days after Fiscal Year End

# Department of Housing and Community Development PMR Certification/Submissions Report

Report Date: 1/17/2020 2019 Fiscal Year: Everett LHA:

Operating Statements	Submitted	Days Late
Quarter Ending 12/31/2018	Yes	0
Quarter Ending 3/31/2019	Yes	0
Quarter Ending 6/30/2019	Yes	0
Quarter Ending 9/30/2019	Yes	O

TAR Submissions	Submitted	Days Late
Quarter Ending 12/31/2018	Yes	J
Quarter Ending 3/31/2019	Yes	
Quarter Ending 6/30/2019	Yes	
Quarter Ending 9/30/2019	Yes	

Vacancy Submissions	Submitted	Days Late
Quarter Ending 12/31/2018	Yes	0
Quarter Ending 3/31/2019	Yes	
Quarter Ending 6/30/2019	Yes	
Ouarter Ending 9/30/2019	Yes	

No Findings

Certifications/Submissions Rating:

## PMR Capital Benchmarks for LHA Fiscal Year 2019

(Note that benchmark spending only includes Formula Funding, not any special awards such as Compliance Reserve or Sustainability). 1. During the 3-Year reporting period, the housing authority's Formula Funding usage was as shown in the following table.

	Capital Spending F	Capital Spending For DHCD fy 2017 Through DHCD fy 2019
Category	Amount per DHCD Records	Definitions
Formula Funding Balance at beginning of 3-Year reporting period	\$1,925,505	Sum of all Formula Funding awarded for fiscal years from 2011 through 2019 minus funds spent prior to fiscal year 2017.
Net Formula Funding Available (after taking out LHA Emergency Reserve)	\$1,636,680	Amount above (Formula Funding Balance) minus LHA Emergency Reserve.
Formula Funding Disbursed during the 3-Year reporting period.	\$1,482,678	Formula Funding Disbursed during the 3-Year reporting period.
% of Net Formula Funding Available disbursed during the 3-Year period	91%	Formula Funding Disbursed during the 3-Year period as a % of Net Formula Funding Available.
Capital Spending Rating	No Findings	Less than 50% - "Corrective Action"; 50% to 80% - "Operational Guidance"; otherwise "No Findings".

Table updated 11/19/2019 3:22:08 PM

2. According to DHCD records, your most recently required Capital Improvement Plan was submitted as noted below.

Capital Plan Due Date6/15/2019Performance Criteria Submitted on or before the due date> "No Findings"Capital Plan Submitted5/13/2019Submitted up to 45 days late> "Operational Guidance"Days LateOn TimeSubmitted more than 45 days late> "Corrective Action"
--

Table updated 11/14/2019 2:51:06 PM

Page 2 of 3

3. Projects which had disbursements during the 3-year reporting period:

	Project		Detail for Benchmark Spending 1/2017 Through 1/2019	ding ty2017 In	rougn ryzu19			
FISH	FISH Project Description	FISH TDC	Special Award Special Spent FF Spent Prior Period	Special Spent	FF Spent Prior Period	FF Spent This Period	Special Contracted	FF Contracted
093040	State-Wide CPS administered by EHA	\$1,500	\$0	\$0	0\$	\$1,500	\$0	0\$
093043	2008 FF Master CFA	\$4,500	0\$	\$0	\$0	\$4,500	\$0	0\$
093053	FF: Cherry Street Window Replacement	\$298,496	\$65,200	\$65,200	\$26,603	\$206,693	\$0	0\$
093054	FF: Stoves Multiple locations	\$99,269	0\$	\$0	\$0	\$99,269	\$0	\$0
093055	FF: Cherry St. Windows Phs.2 & 3	\$424,972	0\$	\$0	\$0	\$424,972	\$0	\$0
093059	FF: Fire Alarm wireless upgrade	\$8,345	0\$	0\$	\$0	\$8,345	0\$	\$0
093060	FF: Replace mixing valve for DHW	\$8,340	0\$	\$0	\$0	\$8,340	\$0	0\$
093061	FF: Fire Alarm wireless upgrade	\$6,591	0\$	\$0	\$0	\$6,591	\$0	\$0
093062	FF: New mailboxes	\$8,344	0\$	\$0	\$0	\$8,344	\$0	\$0
093063	FF: ADA ramp repair	\$4,200	0\$	0\$	\$0	\$4,200	\$0	0\$
093064	FF: ADA Ramp repairs	\$2,900	\$0	0\$	\$0	\$2,900	\$0	0\$
093065	FF: Federal Pacific electrical panel replacement	\$219,167	\$0	\$0	\$0	\$219,167	\$0	\$0
990860	FF: 17 Extraordinary Maintenance	\$134,000	\$134,000	\$134,000	\$0	\$0	\$0	\$0
093067	FF: Duncan Road window replacement	\$684,205	\$0	0\$	\$0	\$452,855	\$0	\$231,350
093069	Concrete stair replacement	\$36,490	\$0	0\$	0\$	\$4,832	\$0	0\$
093070	Walkway replacement	\$13,800	\$0	\$0	\$0	\$9,540	\$0	\$0

Tuesday, November 19, 2019

FISH	FISH Project Description	FISH TDC	FISH TDC Special Award Special Spent FF Spent Prior FF Spent This Period	Special Spent	FF Spent Prior FI	FF Spent This Period	Special Contracted	Special FF Contracted Contracted
Number							40	0
093071	093071 Storm Door Replacement	\$169,068	0\$	0\$	\$0	\$16,050	0\$	04
			4	C	ÇU	¢4 580	\$0	\$0
093072	093072 Gutters and downspout replacement	\$60,636	20	04	n¢	000'+0	)	-
		200 404 02	20000000	¢100 200	\$26 603	\$76 603 \$1 487.678	\$0	\$231,350
Totals		\$7,184,823	\$133,200	007,6616	20,027	0.0(10.1++		

Table updated 11/19/2019 3:25:01 PM

Everett

## **Everett Housing Authority** LHA Occupancy Rating All: No Findings Rating 667: No Findings Rating 200: No Findings Not Applicable Rating 705: Enter vacancies into system at least monthly and ensure that there are no duplicates. Reach out to HMS if accidental duplicates occur. Use online vacancy system, see user guide if need help. All vacancies must be reported; and quarterly certifications must be completed certifying all data is in system. Request waivers when applicable. Follow tenant selection best practices to improve vacancy turnover (pulling lists in CHAMP as soon as vacancy occurs and previewing list to prescreen in advance of vacancies as needed). Include unit turnovers in capital improvement plan. Engage in a management agreement or contract with private firms to help with heavy unit turnover. Review turnovers with staff weekly or biweekly to monitor status of vacant units. П Develop plan for updating units with long term occupancy to limit turn over time at vacancy; family units may need consistent attentions o when lease up, condition is not affecting vacancy turnover time. Ensure that yearly inspection findings are addressed and address tenant damage/lease violations. Other: Tenant Accounts Receivable (TAR) Operational Guidance Rating All: Rating 667: No Findings Rating 200: Operational Guidance Rating 705: Not Applicable Create or update rent collection policy and procedures and submit to DHCD for review, with supporting Board V vote. V Adhere to your rent collection policy and lease, i.e. sending notices, reminder letters, 14 day notice to quit, 30 day notice etc. Send notices to tenants early and frequently. Increase ways to accept rent payment, i.e. check scanners, lock boxes, electronic debit, autopay, etc. Report to credit bureau when resident has vacated unit with past due rent balance. 4 1 Consider using small claims court (https://www.mass.gov/info-details/massachusetts-law-about-small-claims) V Create written repayment agreements, either in house or court ordered, and ensure they are adhered to. V Evaluate vacated balances to better understand what is collectible and what is unlikely to be collected. Don't allow tenant balances to build-up before doing lease enforcement. Review aged receivables report regularly. Set reasonable thresholds for commencing legal action. V Ensure proper documentation of past due balances and collection efforts with tenants. Other:

Rating:	Certifications and Reporting Submissions No Findings
	Submit all four quarterly vacancy certifications by the end of the month following the quarter end.
	Submit all four quarters of Tenants Accounts Receivables (TAR) application within 60 days of quarter end.
	Submit all four quarterly operating statements within 60 days of the quarter end.
	Schedule board meetings well in advance. Consider scheduling a backup date to ensure you are able to have your board vote/approval in time to meet reporting deadlines.
	Set a recurring appointment in your email calendar for help remembering reporting dates and deadlines.
	Other:
Rating:	Adjusted Net Income/Revenue No Findings Revenue:
	Update and adhere to rent collection policy
	Update marketing plan
	Update internal policies related to vacant unit turnover
	Review rent roll to identify outstanding rents and/or patterns of rent delinquency.
	Review operating statements to identify trends in revenue collection such as LHA-wide or development- centered rent issues.
	Follow tenant selection best practices to improve vacancy turnover (pulling lists in CHAMP as soon as vacancy occurs and previewing list to prescreen in advance of vacancies as needed)
	Set up repayment agreements with tenants as soon as tenant becomes in arrears; do not let large balances
	Make it easier for tenants to pay rent. For example, consider online payments, lockboxes for night time drop- off or extended office hours
	Review budget reports with both fee accountant/financial staff and your board to stay on top of revenue trends.
	Ensure rent determinations are completed regularly and are in adherence with DHCD policy

Expense: Salaries
Monitor expenses throughout the year; over or underspending in certain budget lines, can be fixed by reducing or increasing other lines to ensure you stay within your ANUEL.
Consider a reorganization of staff time/roles and improve processes.
Hire temporary workers or offer overtime to current employees to pick up the workload of staff out on leave.
Ensure your budget is in compliance with state and federal requirements regarding allocations.  Legal
Review and if needed revise tenant selection process, rent collection process and notice to quit process to
reduce evictions/legal costs.  Start tracking or better estimate eviction costs based on historical averages throughout the year. If legal costs for evictions are running higher than expected, reduce other budget lines to ensure you stay within your ANUEL.
If you qualify, use DHCD's regional attorney program.
Utilities
Use online resources such as WegoWise, MassEnergyInsight or software provided by your utility company to track and monitor utility usage. Review the usage monthly to look for unusual expenditures.
Weatherize units to improve insulation. Reach out to maintenance director or DHCD staff for more information.
Request a referral from your HMS to DHCD's sustainability coordinator if you are interested in saving money through the installation of low-flow toilets, showerheads, LED lights or other cost-savings, energy-efficient measures. DHCD frequently has incentive programs that pay for the procurement and installation of energy and water saving appliances and tools at your LHA.
Ensure that you have an air conditioner policy that precludes a/c being in windows out of season/enforce policy if already in place.  Maintenance
Develop or update your preventive maintenance, deferred maintenance and routine maintenance plans and review monthly with maintenance staff.
Develop or update your procurement and purchasing policies and review with staff.
Develop a system to schedule and track preventive maintenance, reach out to your facilities management specialist for assistance.
If contractor costs are high, see if your current maintenance team can complete the work or if it is possible to contract with a tradesman.
Consider bulk purchasing for supplies and shop around for the best deals.
Consider investing (through purchase or maintenance) in equipment that may reduce hours spent on maintenance (such as a snow blower to reduce time shoveling).
Other:

Rating:	Operating Reserve No Findings
	Please refer to PHN 2018-04 and current budget guidelines for information on operating reserve
	An LHA may spend down to 35% of maximum reserve level without consulting DHCD, but the LHA must budget these expenses in the correct line items of their annual operating budget. If the expense occurred after DHCD approval of the annual operating budget, the LHA should submit a budget revision with these expenditures.
	Any expenditures from the operating reserve that will result in a projected operating reserve of less than 35% of maximum reserve level, requires <i>prior written approval</i> from DHCD, <i>unless the expenses are to resolve health and safety issues</i> .
	Each LHA must maintain a projected operating reserve of 20% of maximum reserve level, which remains the minimum operating reserve level for all LHAs.
	Other:
	Board Member Training
Rating:	Operational Guidance
	Ensure you update the board attendance application with the most recent board members, and their term dates.
$\checkmark$	Ensure each board member has a unique email for the board member training.
	Provide computer guidance as needed to help board members complete the training.
✓	Other: Continue to follow-up with individual board members who have not completed the training to offer assistance.

DEPARTMENT OF HOUSING AND COMMU PMR Physical Condition	UNITY DEVELOPMENT (DHCD) on Ratings
Housing Authority	Everett Housing Authority
Fiscal Year Ending	9/30/2019
Housing Management Specialist	Lisa Taylor
Facilities Management Specialist	Bob Arsenault

Ins	pection and Work Order System Criteria	Rating
	Inspections	
LH	Aconducted 100% of the unit inspections.	No Findings
Inspections report noted 100% of the necessary repairs in each unit.		Corrective Action
100% of inspection-related work orders were generated.		No Findings
Work order system identifies, tracks, and can produce reports for inspection work orders.		Operational Guidance
within 20 calandar days are added to th	I within 30 calendar days from the date of inspection, OR if cannot be completed e Deferred Maintenance Plan or included in the Capital Improvement Plan in the alifying capital repairs (unless health/safety issue).	No Findings
	Work Order System	
Emergency work	orders defined per PMG, identified, tracked, reportable.	No Findings
Emergency work orders initiated within 24 to 48 hours.		No Findings
Vacanc	y work orders identified, tracked and reportable.	No Findings
Vacancy work orders were completed within 30 calendar days or if not completed within that timeframe, LHA has a waiver.		No Findings
Comprehensive Preventive Maintenance Program exists & preventive work orders identified, tracked, and reportable.		No Findings
Routine work orders identified, tracked, reportable and completed regularly.		Operationa Guidance
Requested	d work orders are identified, tracked and reportable.	No Findings
Requested work orders were completed in 14 calendar days from the date of tenant request or if not completed within that timeframe (and not a health or safety issue), the task was added and completed in a timely manner as a part of the Deferred Maintenance Plan and/or CIP.		No Findings
LHAs have a 24 hour system for responding to emergencies and have distributed definition of emergency to residents, staff and answering service (if applicable).		No Findings

## DEPARTMENT OF HOUSING AND COMMUNITY DEVELOPMENT (DHCD) PMR Physical Condition Report

For a detailed report of the Performance Management Review (PMR), please contact the Local Housing Authority

Housing Authority	Everett Housing Authority	
Fiscal Year Ending	9/30/2019	
Housing Management Specialist	Lisa Taylor	
Facilities Management Specialist	Bob Arsenault	

Health and Safety Violations. Must be initiated within 24 to 48 hours. If the box below is not checked, you did not have any health and safety violations.

DHCD will provide a list of health and safety violations found. Inspection reports will be provided by your HMS. The health and safety items have an 'X' in the HS column of the inspection report. Actions to correct these violations must be initiated within 24 to 48 hours. When you have completed work orders for these items send documentation to dhcd-phinspectionviolations@massmail.state.ma.us. In will follow-up with a second site visit.

## Criteria A: LHA conducted 100% of the unit inspections - No Findings

- □ Look to a nearby LHA for help with inspections (formulate a management agreement)
- ☐ Attend a Regional DHCD-led Inspection Training (in person)
- □ Refer to Property Maintenance Guide Chapter 3 on Inspections See Handout B
- □ Consider Organization of Staff (see Chapter 4 of PMG) See Handout B
- □ Develop/Improve internal organizational processes and procedures to ensure you are properly scheduling, tracking, and documenting inspections throughout the year.
- Consider software (web-based applications) or Excel/Access to help you conduct/track/document inspections See Handout H
- □ Schedule your inspections throughout the year (by development or by anniversary date), rather than once a year
- ☐ Hire a qualified contractor (contact the DHCD Compliance Specialist (#617-573-1100 or dhcd-
- publichousingprocurement@massmail.state.ma.us) for procurement information)

## Additional Notes:

## Criteria B: Inspection report noted 100% of the necessary repairs in each unit - Corrective Action

- □ Unable to make recommendations as did not notify tenants of possible inspections
- Attend a Regional DHCD-led Inspection Training (in person)
- □ Look into maintenance trainings offered by MAHAMS See Handout L
- Review state sanitary code (https://www.mass.gov/files/documents/2016/07/pv/105cmr410\_0.pdf)

### Additional Notes:

Conduct methodical inspections of every unit. Consider attending inspection training.

## Criteria C: 100% of inspection-related work orders were generated - No Findings

- ☐ Attend a Regional DHCD-led Inspection Training (in person)
- □ Refer to Property Maintenance Guide Chapter 3 on Inspections See Handout B
- □ Ensure all tenant violations are included in the inspection report and that these violations are followed-up on by administrative staff with the tenant.
- ☐ Develop internal organizational processes and procedures to ensure you are properly generating and tracking inspection work orders throughout the year
- Improve internal organizational processes and procedures to ensure you are properly generating and tracking inspection work orders throughout the year
- Consider software (web-based applications) or Excel/Access to help you conduct/generate/track inspections See Handout H

## Additional Notes:

## Work Order System Identifies, Tracks, and Can Produce Reports for the Following Criteria D: Inspection - Operational Guidance Criteria F: Emergency (defined per PMG) - No Findings Criteria H: Vacancy - No Findings Criteria K: Routine - Operational Guidance Criteria L: Requested - No Findings Consider software (web-based applications) or Excel/Access to help you generate/track/close out work orders See Handout H ▼ Refer to Property Maintenance Guide - Chapters 1 to 3 on Work Order Systems See Handout B ▼ Refer to PHN 2016-16 and 2016-36 and 2018-8 on Maintenance Aspects of Performance Management Review See Handout C+D ▼ Train staff on work order types and how to input them into your work order system/If you use web-based software, reach out to your vendor for training/training materials/changes to the software See Handout K + Software Handouts (M, N, or O) If Applicable □ LHA should align work order types, their priorities and a definition of what is considered an emergency with the Property Maintenance Guide (Pages I-5 to I-10) See Handout B + K □ Look to other LHAs with strong work order systems/processes and procedures around work orders and ask for their assistance □ Definition of Emergency Work Orders Should Be Conditions (no matter the time of day) which are immediately threatening to the life or safety of your residents, staff, or structures. LHA should create emergency list and distribute to staff and tenants. Produce emergency work orders for any work that is on list and initiate work within 24 to 48 hours. See Handout J F LHA should establish a system of move out inspections for all vacant units. Produce work orders from those move out inspection reports, and list on work order time spent working on turnover, date turnover was started and date finished, list of work done, and Additional Notes: Everett Housing Authority creates many work orders, but we find that most of the work orders are mislabeled. **Timely Completion of Work Order Types** Criteria E: Inspection - No Findings Criteria G: Emergency - No Findings Criteria I: Vacancy - No Findings Criteria M: Requested - No Findings Consult DHCD's list of work order types, their priorities and a definition of what is considered an emergency See Handout J + K □ Refer to Property Maintenance Guide - Chapters 1 to 3 on Work Order Systems See Handout B □ Refer to PHNs 2016-16 and 2016-36 and 2018-8 on Maintenance Aspects of Performance Management Review See Handout C + D □ Vacancy turnovers should be completed within 30 calendar days or less. If cannot complete work within 30 days, LHA should contact Housing Management Specialist for a waiver. Use Online Vacancy System to Apply for Waivers (see PHN 2013 - 07) for Waiver Types (if waiver-eligible) See Handout G Consider Use of Capital Improvement Plan (CIP) for Capital Projects (see PHN 2012-22 for Capital vs. Operating funds; Contact Your Project Manager or RCAT for More Information) See Handout I ☐ Hire a qualified contractor (if plan to procure, contact DHCD Compliance Specialist (#617-573-1100 or dhcdpublichousingprocurement@massmail.state.ma.us) for procurement information Schedule your inspections throughout the year (by development or by anniversary date), rather than once a year □ Train staff on work order types and how to input them into your work order system/If you use web-based software, reach out to your vendor for training/training materials/changes to the software See Handout K + Software Handouts (M, N or O) If Applicable Consider software (web-based applications) or Excel/Access to help you generate/track/close out work orders See Handout H Consider Use of a Deferred Maintenance Plan/Operating Funds (Talk to Facilities Management Specialist and/or Housing Management Specialist) Look into Maintenance trainings offered by MAHAMS See Handout L □ Look into Dwelling Unit Inspection trainings offered by DHCD Look to other LHAs with strong work order systems/processes around work orders and ask for their assistance (possibly formulate a management agreement) □ Request Vacant Unit Funds (see PHN 2016-34 for more information) See Handout F □ Look for other external funding sources Build a broader vendor network (to ensure timely delivery of parts/materials) □ Consider Organization of Staff (see Chapter 4 of PMG) See Handout B

Emergency Work Order:
Vacancy Work Order:

Additional Notes:

Timeliness Requested Work Order:

Timeliness of Inspection Work Order:

## Criteria J: Comprehensive Preventive Maintenance Program Exists + Preventive Work Orders Identified, Tracked, Reportable - No Findings

- □ Refer to the Property Maintenance Guide (Pages I-23 to I-32 and Pages 8-7 to 8-26) See Handout B
- □ Refer to Annual PHNs on this topic, latest of which was PHN 2016-18 "Preventive Maintenance Monthly Reminders" See Handout E
- □ Process to schedule, generate, prioritize, and track work orders as a part of the Preventive Maintenance Program (consider using software to automate processes where possible) See Handout H
- □ Designate one person with the responsibility of reviewing/updating the Preventive Maintenance Program on a regular basis, as well as in real-time as new equipment is purchased
- □ Create a Preventive Maintenance Program/Plan that helps in the upkeep of all buildings and equipment. Work orders should be created and closed for all items on Preventive Maintenance Plan; Consult the Property Maintenance Guide (Pages I-23 to I-32) and Public Housing Notices 2016 18 "Preventive Maintenance Reminders" for how to develop a Preventive Maintenance Program See Handout B
- Consider software (web-based applications) or Excel/Access to help you generate/track/close out work orders See Handout H
- □ Refer to Property Maintenance Guide Chapters 1 to 3 on Work Order Systems See Handout B
- □ Refer to PHN 2016-16 and 2016-36 and 2018-8 on Maintenance Aspects of Performance Management Review See Handout C+D
- Train staff on work order types and how to input them into your work order system/lf you use web-based software, reach out to your vendor for training/training materials/changes to the software See Handout K + Software Handouts (M, N, or O) If Applicable
- Look to other LHAs with strong work order systems/processes and procedures around work orders and ask for their assistance

## Additional Notes:

## Criteria N: 24 Emergency Response System, Distributed Emergency Definition to Residents, Staff, and Answering Service (if applicable) - No Findings

- □ Create an Emergency System that Is Available 24 Hours a Day (if plan to procure, contact DHCD Compliance Specialist (#617-573-1100 or dhcd-publichousingprocurement@massmail.state.ma.us))
- ☐ Refer to Property Maintenance Guide (Pages I-5 to I-10) on Emergencies and System Setup See Handout B
- LHA should create a list of emergency items and distribute to all staff, tenants and answering service if have one. Produce emergency work orders for any work that is on your emergency list and initiate work within 24 to 48 hours. See Handout J

### **Additional Notes:**