Notice of Public Hearing

The Hatfield Housing Authority invites all tenants and the general public to a review of the Authority's Proposed Annual Plan for Fiscal Year 2021

The Annual Plan is intended to provide insight into the Authority's operations and plans for the coming fiscal year as they affect the Authority's state-aided public housing. The Proposed Annual Plan is comprised of the following elements:

- 1. Proposed Capital Improvement Plan (5-year)
- 2. Proposed Maintenance and Repair Plan
- 3. Current Operating Budget
- 4. Responses to the Performance Management Review (PMR) findings
- 5. List of housing authority policies
- 6. List of waivers from governing regulations of the Department of Housing and Community Development (DHCD)
- 7. Other elements

Hearing time and date: 6:30 PM on 07/13/2020

Hearing location: Join by Screen: https://global.gotomeeting.com/join/503479845

Call by phone (toll free): 1 866 899 4679

Enter Access Code: 503-479-845 #

Residents and the general public are invited to review the Annual Plan before the hearing and may submit public comments as noted below. The Authority shall consider the concerns of any Local Tenants' Organization (LTO) or Resident Advisory Board (RAB) regarding needs and priorities and incorporate some or all of such needs and priorities in the draft plan if deemed by the Authority to be consistent with sound management. Substantive comments will be summarized and included in the Annual Plan when it is submitted to the Department of Housing and Community Development (DHCD).

- o Copies of the Annual Plan are available at the Authority's office or may be reviewed online at https://tinyurl.com/LHA-MA-AnnualPlan
- o Comments may be submitted orally at the hearing, by emailing the housing authority office, or by submitting written comments at the housing authority office. Comments must be received no later than the close of the public hearing.
- o For reasonable accommodation requests contact the housing authority office by 06/29/2020 at 4:00PM.
- o Contact information for Hatfield Housing Authority:

Office: 2 School Street, Hatfield, MA 01038

Phone: (413) 247-9202

Email: admin@hatfieldhousing.comcastbiz.net

Detailed Instructions for Remote Access

NOTE: The Hatfield Housing Authority will meet virtually on Monday, July 13, 2020 at 6:30 PM,

Due to social distancing guidelines related to the COVID-19 state of emergency, this meeting will be held remotely, not at the LHA's offices. The public is invited to view and/or listen to the meeting via phone, computer, laptop or tablet. https://global.gotomeeting.com/join/503479845

To join by computer, go to www.gotomeeting.com click on "JOIN" (at the top right corner). Enter the 9-digit meeting code: 503-479-845

You may also join by calling toll-free conference call line at 1 866 899 4679, and enter code 503-479-845 #.

The board chair will instruct participants on the appropriate time and manner for public comment during the meeting.

Aviso de audiencia pública

El/La Hatfield Housing Authority

invita a todos los arrendatarios y al público en general a una revisión del Plan Anual Propuesto por la autoridad para el año fiscal 2021

El Plan anual tiene como objetivo dar a conocer las operaciones de la autoridad y sus planes para el año fiscal entrante en lo que respecta a sus iniciativas de vivienda pública con financiamiento estatal. El Plan anual propuesto comprende los siguientes elementos:

- 1. Plan de mejoras de capital propuesto (5 años)
- 2. Plan de mantenimiento y reparaciones propuesto
- 3. Presupuesto operativo actual
- 4. Respuestas a los hallazgos en la Revisión de gestión del desempeño (PMR)
- 5. Listado de las políticas de la autoridad de vivienda
- 6. Listado de las exenciones a las normas vigentes del Departamento de Vivienda y Desarrollo Comunitario (DHCD)
- 7. Otros elementos

Fecha y hora de la audiencia: 6:30 PM del 07/13/2020

Lugar de la audiencia: Join by Screen: https://global.gotomeeting.com/join/503479845

Call by phone (toll free): 1866 899 4679

Enter Access Code: 503-479-845 #

Invitamos a los residentes y al público en general a leer el Plan anual antes de la audiencia y a hacer comentarios públicos por los medios que se indican más abajo. La autoridad tomará en consideración las inquietudes de cualquier organización de arrendatarios locales (LTO) o junta asesora de residentes (RAB) en relación con las necesidades y prioridades. Si las considera consistentes con los principios de buena gestión, la autoridad incorporará dichas necesidades y prioridades -en parte o en su totalidaden la versión preliminar del plan. Los comentarios sustantivos se resumirán e incluirán en el Plan anual cuando este se envíe al Departamento de Vivienda y Desarrollo Comunitario (DHCD).

- o Puede obtener copias del Plan anual en la oficina de la autoridad o consultar el Plan por Internet en https://tinyurl.com/LHA-MA-AnnualPlan. El Plan está disponible únicamente en inglés.
- o Si desea hacer comentarios, puede hacerlo oralmente en la audiencia o enviar los comentarios por correo electrónico o postal a la oficina de la autoridad de vivienda. Los comentarios se deben recibir antes del cierre de la audiencia pública.
- o Si tiene una solicitud razonable en relación con una discapacidad, póngase en contacto con la oficina de la autoridad de vivienda antes del 06/29/2020 a las 4:00PM.
- o Información de contacto de Hatfield Housing Authority:

Oficina: 2 School Street, Hatfield, MA 01038

Teléfono: (413) 247-9202

Correo electrónico: admin@hatfieldhousing.comcastbiz.net

Detailed Instructions for Remote Access

NOTE: The Hatfield Housing Authority will meet virtually on Monday, July 13, 2020 at 6:30 PM,

Due to social distancing guidelines related to the COVID-19 state of emergency, this meeting will be held remotely, not at the LHA's offices. The public is invited to view and/or listen to the meeting via phone, computer, laptop or tablet. https://global.gotomeeting.com/join/503479845

To join by computer, go to www.gotomeeting.com click on "JOIN" (at the top right corner). Enter the 9-digit meeting code: 503-479-845

You may also join by calling toll-free conference call line at 1 866 899 4679, and enter code 503-479-845 #.

The board chair will instruct participants on the appropriate time and manner for public comment during the meeting.

Annual Plan 2021 Overview and Certification

Hatfield Housing Authority Proposed Annual Plan for Fiscal Year 2021 For State-Aided Public Housing

The Annual Plan is a document compiled by housing authority staff in advance of each new fiscal year. The plan serves as both a tool for the Local Housing Authority (LHA) to reflect upon the prior fiscal year, and as an opportunity to develop a clear and transparent plan that builds on successes, identifies needs, and corrects any issues that have arisen in prior years. Additionally, the Annual Plan is an important tool for tenants, who may use the document to better understand the operations and needs of their housing authority, advocate for changes to policies and procedures, access data about the housing authority, and participate in their housing authority's governance.

In addition to the physical document, the Annual Plan is also a process of public engagement. Throughout the Annual Plan process, the LHA executive director or their designee will be expected to review the Plan with any Local Tenant Organizations (LTO's) and Resident Advisory Board (RAB) before the LHA presents the plan to the Board; make a draft available for review to all residents and the general public; post on the website and make a copy available to each LTO at least 30 business days before the public hearing; hold a hearing on the document; and collect, integrate, and report back on substantive comments. Additionally, the Local Housing Authority Board of Commissioners will read, offer recommendations, and approve the Annual Plan in advance of its submission to DHCD.

The law that mandates the Annual Plan is An Act Relative to Local Housing Authorities, Massachusetts General Laws, Chapter 121B Section 28A. The regulation that expands upon Section 28A is 760 CMR 4.16. The regulations that address Local Tenant Organization (LTO) and resident participation in the Annual Plan are 760 CMR 6.09 (3)(h) and 760 CMR 6.09(4)(a)(4).

The Hatfield Housing Authority's Annual Plan for their 2021 fiscal year includes the following components:

- 1. Overview and Certification
- 2. Capital Improvement Plan (CIP)
- 3. Maintenance and Repair Plan
- 4. Operating Budget
- 5. Narrative responses to Performance Management Review (PMR) findings
- 6. Policies
- 7. Waivers
- 8. Glossary
- 9. Other Elements
 - a. Tenant Satisfaction Survey 667 Program
 - b. Performance Management Review

Annual Plan 2021 Overview and Certification

State-Aided Public Housing Developments

The following table identifies the state-aided public housing units with developments of more than 8 units listed separately. Units in developments of 8 or fewer units are aggregated as noted. Units that the LHA provides to assist clients of the Department of Mental Health (DMH), the Department of Developmental Services (DDS), or other agencies are also aggregated separately.

Dev No	Type	Development Name	Num Bldgs	Year Built	Dwelling Units
667-01	Elderly	CAPAWONK 667-01	2	1972	44
Total			2		44

LHA Central Office

Hatfield Housing Authority 2 School Street, Hatfield, MA, 01038 Brenna Duquette, Executive Director

Phone: 413-247-9202

Email: office@hatfieldhousing.org

LHA Board of Commissioners

	<u>Role</u>	<u>Category</u>	<u>From</u>	<u>To</u>
Roland Laurin		Tenant	11/19/2019	11/24/2019
Alex Malinowki	Member		05/23/2018	12/31/2021
Michael McGrath	Chair		05/17/1989	12/30/2020
Stanley Symanski	Vice-Chair		07/19/2011	08/23/2023
John Wilkes	Treasurer		11/21/2011	05/31/2021

Annual Plan 2021 Overview and Certification

Plan History

The following required actions have taken place on the dates indicated.

REQ	REQUIREMENT			
		COMPLETED		
A.	Advertise the public hearing on the LHA website.	05/20/2020		
В.	Advertise the public hearing in public postings.	05/20/2020		
C.	Notify all LTO's of the hearing and provide access to the			
	Proposed Annual Plan.			
D.	Post draft AP for tenant and public viewing.	05/27/2020		
E.	Hold quarterly meeting with LTO to review the draft AP. (Must			
	occur before the LHA Board reviews the Annual Plan.)			
F.	Annual Plan Hearing. Hosted by the LHA Board, with a quorum			
	of members present.			
G.	Executive Director presents the Annual Plan to the Board.			
H.	Board votes to approve the AP.			

This Annual Plan (AP) will be reviewed by the Department of Housing and Community Development (DHCD) following the public comment period, the public hearing, and LHA Board approval.

Annual Plan Capital Improvement Plan (CIP)

Capital Improvement Plan

DHCD Description of CIPs:

The Capital Improvement Plan (CIP) is a five year plan which identifies capital projects, provides a planning scope, schedule and budget for each capital project and identifies options for financing and implementing the plan. The CIP identifies anticipated spending for each Department of Housing and Community Development (DHCD) fiscal year (July 1 to June 30) based on the project schedules.

Local Housing Authorities (LHAs) receive yearly awards from DHCD (Formula Funding Awards) which they target to their most urgent capital needs in their CIP. They may also receive special awards from DHCD for specific projects which meet specific criteria. Special awards may be given for certain emergency, regulation compliance, energy and water conservation, and other projects. The first three years of the CIP are based on actual awards made to the LHA, while years four and five are based on estimated planning amounts, not actual awards.

LHAs may sometimes secure other sources of funding and assistance that you will note in their CIP, such as: Community Preservation Act (CPA) funding, Community Development Block Grant (CDBG) funding, Local Affordable Housing Trust Funds (AHTF), HOME grants, income from leasing a cell tower on their property, savings from net meter credit contracts with solar developers, utility rebates and contracted work from utility providers, and Sheriff's Department work crews. However, not all of these funding sources are available every year, or in all communities.

The CIP includes the following parts:

- A table of available funding sources and amounts
- A list of planned capital projects showing spending per fiscal year
- A table showing special awards and other funding for targeted projects, if any, which supplements Formula Funding awarded to the LHA
- A 'narrative' with a variety of additional information.

Additional Remarks by Hatfield Housing Authority

Project #127036: Repaving of Parking Lot is on pace to be completed by Fall of 2020. The project's scope includes the much needed repaving of HHA's parking lot with the addition of 6 new parking spaces, ADA compliant sidewalks (also being refaced), and the first flashing crosswalk sign in the town of Hatfield. This project also allows for easier access and maneuvering for both the Fire Department and other Emergency Vehicles. Residents of HHA will benefit greatly once completed.

Capital Improvement Plan (CIP)

Aggregate Funding Available for Projects in the First Three Years of the CIP:

Category of Funds	Allocation	Planned Spending	Description
Balance of Formula Funding (FF)	\$266,656.13	Spending	Total of all FF awards minus prior FF spending
LHA Emergency Reserve	\$26,665.61		Amount to reserve for emergencies
Net FF Funds (First 3 Years of the CIP)	\$239,990.52		Funds to plan & amount actually planned in the first 3 years of the CIP
ADA Set-aside	\$3,222.95	\$3,500.00	Accessibility projects
DMH Set-aside	\$0.00	\$0.00	Dept. of Mental Health facility
DDS Set-aside	\$0.00	\$0.00	Dept. of Developmental Services facility
Unrestricted Formula Funding (FF)	\$236,767.57	\$231,495.14	Funds awarded by DHCD to be used on projects selected by the LHA and approved by DHCD.
Special DHCD Funding	\$11,006.06	\$11,006.06	Targeted awards from DHCD
Community Development Block Grant (CDBG) Funds	\$0.00	\$0.00	Federal funds awarded by a city or town for specific projects.
Community Preservation Act (CPA) Funds	\$0.00	\$0.00	Community Preservation Act funds awarded by a city of town for specific projects.
Operating Reserve(OR) Funds	\$0.00	\$0.00	Funds from the LHA's operating budget.
Other Funds	\$0.00	\$0.00	Funds other than those in the above categories. See explanation below.
Total funds and planned spending	\$250,996.58	\$246,001.20	Total of all anticipated funding available for planned projects and the total of planned spending.

Additional notes about funding:

FY 2020 Health and Safety grant awarded to HHA. This grant will provide the necessary funding to upgrade the Emergency Lighting System throughout the Community Building as well as fund the installation of a Security Camera System.

Capital Improvement Plan (CIP)

CIP Definitions:

ADA Set-aside is funding allocated within the Formula Funding (FF) for use on projects that improve accessibility for people with disabilities. 10% of FF awards are designated for this purpose.

Available State Bond Funding is the amount of State Bond Funding available to the LHA for the first three years of the CIP. It is calculated by totaling all of FF and Special Awards granted to the LHA through the end of the third year of the plan and subtracting the amount of these funds spent prior to July 1 of the first year of the plan.

Amount spent prior to the plan is the total amount of Formula Funding (FF) and Special Awards spent prior to July 1 of the first year of the plan.

Capital project is a project that adds significant value to an asset or replaces building systems or components. Project cost must be greater than \$1000.

CDBG stands for Community Development Block Grant, a potential source of project funds.

CPA stands for Community Preservation Act, a potential source of project funds.

CapHub Project Number is the number given to projects entered into DHCD's project management system known as CapHub.

DMH Set-aside is funding allocated within the Formula Funding (FF) for use on facilities leased to the Department of Mental Health (DMH) program vendors, if any exist at this LHA.

DDS Set-aside is funding allocated within the Formula Funding (FF) for use on facilities leased to the Department of Developmental Services (DDS) program vendors, if any exist at this LHA.

Formula Funding (FF) is an allocation of state bond funds to each LHA according to the condition (needs) of its portfolio in comparison to the entire state-aided public housing portfolio.

Operating Reserve is an account, funded from the LHA operating budget, primarily used for unexpected operating costs, including certain extraordinary maintenance or capital projects.

Other Funds could include other funding by the city or town or from other sources.

Special Awards are DHCD awards targeted to specific projects. Award programs include funds for emergencies beyond what an LHA can fund, for complying with regulatory requirements, for projects that will save water or energy use, and various other programs the department may run from time to time.

Total Cost is the sum of investigation, design, administration, permitting, and construction costs for a project

Unrestricted Formula Funding (FF) is money awarded to the LHA by DHCD under the Formula Funding program other than amounts set aside (restricted) for accessibility improvements or for facilities operated by DMH or DDS.

Annual Plan Capital Improvement Plan (CIP)

Regional Capital Assistance Team

Hatfield Housing Authority participates in the Regional Capital Assistance Team (RCAT) program and project implementation responsibilities are as follows:

o For projects with construction cost under \$10,000, the LHA has the sole responsibility to initiate, implement and manage the project. RCAT offers technical assistance upon request.

o For projects with construction cost between \$10,000 and \$100,000 the RCAT will have lead responsibility to initiate, implement and manage the project with both DHCD and LHA involvement and oversight throughout the process. For projects in this range, the LHA will work with the RCAT Project Manager who will contact the LHA to initiate projects.

o For projects with construction cost over \$100,000, or projects below that threshold that are complex or have a subsequent phase that exceeds \$100,000 construction cost, DHCD will take the lead and draft a WO or RFS to hire a designer to prepare plans and specs. RCAT will not be involved in the implementation of projects in this range and the LHA will continue to work directly with the DHCD Project Manager and DHCD design staff.

Capital Improvement Plan (CIP)

Formula Funding and Special DHCD Award Planned Spending - Other funding not included

Cap Hub Project Number	Project Name	Development(s)	Total Cost	Amount Spent Prior to Plan	Remaining Planned for 2020	fy2021 Planned	fy2022	fy2023	fy2024	fy2025
127019	FY13 Sustainability Low Flow Toilets	CAPAWONK 667-01	\$16,149	\$16,149	\$0	\$0	\$0	\$0	\$0	\$0
127036	FF: Repave parking lot	CAPAWONK 667-01	\$107,400	\$7,350	\$6,215	\$93,836	\$0	\$0	\$0	\$0
127038	FF: Kitchen/bath upgrade (3 units) on turnover	CAPAWONK 667-01	\$32,514	\$28,114	\$4,400	\$0	\$0	\$0	\$0	\$0
127039	FF: Kitchen/bath upgrade (3 units) on turnover	CAPAWONK 667-01	\$25,562	\$525	\$-248	\$25,286	\$0	\$0	\$0	\$0
127040	New siding Community Bldg.	CAPAWONK 667-01	\$34,399	\$0	\$0	\$34,399	\$0	\$0	\$0	\$0
127041	H&S FY20: Upgrade Emergency Lighting in Community Building	CAPAWONK 667-01	\$3,500	\$0	\$0	\$3,500	\$0	\$0	\$0	\$0
127043	H&S FY20: Install Security Camera System	CAPAWONK 667-01	\$5,500	\$0	\$0	\$5,500	\$0	\$0	\$0	\$0
•	Kitchen/bath upgrade (3 units) on turnover	CAPAWONK 667-01	\$25,500	\$0	\$0	\$0	\$25,500	\$0	\$0	\$0
•	Exterior Painting	CAPAWONK 667-01	\$17,643	\$0	\$0	\$0	\$0	\$13,039	\$4,605	\$0
•	Bath room sink replacement	CAPAWONK 667-01	\$63,382	\$0	\$0	\$0	\$0	\$0	\$34,737	\$28,646
•	Capawonk Unit 4C renovation	CAPAWONK 667-01	\$11,693	\$0	\$0	\$0	\$11,693	\$0	\$0	\$0

Capital Improvement Plan (CIP)

Formula Funding and Special DHCD Award Planned Spending - Other funding not included

Cap Hub Project Number	Project Name	Development(s)	Total Cost	Amount Spent Prior to Plan	Remaining Planned for 2020	fy2021 Planned	fy2022	fy2023	fy2024	fy2025
•	On-demand HWH	CAPAWONK 667-01	\$28,750	\$0	\$0	\$0	\$0	\$22,865	\$5,886	\$0
	Emergency generator for backup power	CAPAWONK 667-01	\$111,548	\$0	\$0	\$0	\$0	\$0	\$0	\$28,820
	Sidewalk repair as needed	CAPAWONK 667-01	\$8,380	\$0	\$0	\$0	\$8,380	\$0	\$0	\$0
TOTALS			\$491,919	\$52,137	\$10,366	\$162,520	\$45,573	\$35,903	\$45,228	\$57,465

Capital Improvement Plan (CIP)

FUNDS IN ADDITION TO ANNUAL FORMULA FUNDING AWARD

Cap Hub	Project Name	DHCD Special		Special DHC	D Awards			Other	Funding	
Project Number		Award Comment	Emergency Reserve	Compliance Reserve	Sustain- ability	Special Awards	CDBG	СРА	Operating Reserve	Other Funds
	FY13 Sustainability Low Flow Toilets	toilets	\$0	\$0	\$16,148	\$0	\$0	\$0	\$0	\$0
	FF: Kitchen/bath upgrade (3 units) on turnover	asbestos removal kitchen and bathr upgrade	\$0	\$14,825	\$0	\$0	\$0	\$0	\$0	\$0
127041	H&S FY20: Upgrade Emergency	H&S FY20: Upgrade Emergency	\$0	\$0	\$0	\$3,500	\$0	\$0	\$0	\$0
127043	Lighting in Community Building H&S FY20: Install Security Camera System	Lighting in Community Building H&S FY20: Install Security Camera System	\$0	\$0	\$0	\$5,500	\$0	\$0	\$0	\$0
TOTALS	- 1	9,000	\$0	\$14,825	\$16,148	\$9,000	\$0	\$0	\$0	\$0

Annual Plan Capital Improvement Plan

<u>Capital Improvement Plan (CIP) Narrative</u>

Including Requests to DHCD & Supporting Statements

1. Request for increased spending flexibility.

DHCD designates a spending target (cap share) and an allowable spending range for each year of the CIP. A Housing Authority may request to shift the cap shares of the first three years in order to increase scheduling flexibility. A CIP utilizing this flexibility is called an Alternate CIP. The total spending over three years and over five years must continue to meet the limits set by DHCD. DHCD will approve an Alternate CIP only with acceptable justification and only if funding is available.

Hatfield Housing Authority has not submitted an Alternate CIP.

2. Request for additional funding.

A Housing Authority may request additional funding from DHCD for projects that qualify as emergencies, required legal compliance upgrades, or sustainability improvements.

Hatfield Housing Authority has not requested additional funding.

3. Overall goals of the Housing Authority's CIP

Our goal is to remove the wood shake siding on the community room that is deteriorating at grade level and install vinyl siding. We also intend to do apartment renovations at the time of turnover.

4. Changes from the Housing Authority's previous CIP

Every new CIP differs from the previous CIP because projects have been completed and a new year has been added with new projects. These changes and other significant changes to the content of the CIP are highlighted below:

No major changes

5. Requirements of previous CIP approval

The siding project for the community room had been deferred to FY 2021 and the participation requirements.

6. Quarterly capital reports

Our most recent quarterly capital report (form 80 and 90) was submitted on 05/18/2020.

Annual Plan Capital Improvement Plan

7. Capital Planning System (CPS) updates

Our CPS facility data has been updated with current condition information, including changes resulting from projects completed in the past year, as of 04/07/2020.

8. Project priorities

All the projects in our CIP are high priority (Priority 1 and 2 projects).

9. High priority deficiencies

We have included all of our high priority (CPS priority 1 and 2) projects in our CIP.

10. Accessibility

We are not aware of any accessibility deficiencies in our portfolio.

11. Special needs development

Hatfield Housing Authority does not have a special needs (167 or 689 programs) development.

12. Energy and water consumption

Our 12 most recent monthly energy reports are for months 5/2019 to 4/2020.

The following table lists the DHCD thresholds for Per Unit Monthly (PUM) expense for electricity, natural gas, oil, and water use and the developments at the Housing Authority that have expenses in excess of the thresholds, if any.

	Electric PUM > Threshold	Gas PUM > Threshold	Oil PUM > Threshold	Water PUM > Threshold
Threshold PUM:	\$100	\$80	\$50	\$60

No developments exceed threshold values.

13. Energy or water saving initiatives

Hatfield Housing Authority is not currently pursuing any energy or water-saving audits or grants that could affect CIP project scope, costs or timing of projects.

Annual Plan Capital Improvement Plan

14. Vacancy rate

Our unadjusted vacancy rate reported to DHCD is as follows. (The unadjusted vacancy rate captured in these figures is the percentage of ALL housing units that are vacant, including both offline units being used for other purposes and units with DHCD vacancy waivers.)

5% c. 667 (DHCD Goal 2%)

0% c. 200 (DHCD Goal 2%)

0% c. 705 (DHCD Goal 2%)

Hatfield Housing Authority will address the excess vacancies in the following manner: It will be a goal to develop methods to turnover the vacant units and find qualified tenants at a quicker rate.

15. Vacancies

Hatfield Housing Authority has no units listed as vacant, proposed to be vacant, or at risk of becoming vacant.

Maintenance and Repair Plan

Maintenance Objective

The goal of good property maintenance at a public housing authority is to serve the residents by assuring that the homes in which they live are decent, safe, and sanitary.

About This Maintenance and Repair Plan

This Maintenance & Repair Plan consists of several subsections describing maintenance systems followed by charts showing typical preventive maintenance, routine maintenance, and unit inspection tasks and schedules. These subsections are:

- a. Classification and Prioritization of Maintenance Tasks Defines and prioritizes types of work to be accomplished by maintenance staff and vendors. Explains how the housing authority is expected to respond to work orders (tasks or requests) based on the work order classification.
- b. **Emergency Response System** Defines what constitutes an emergency and how to notify staff of an emergency.
- c. **Normal Maintenance Response System** How to contact the maintenance staff for a non-emergency request.
- d. **Work Order Management** Description of the housing authority's system for managing work orders (tasks and requests).
- e. **Maintenance Plan Narrative & Policy Statement** Self-assessment, basic information, and goals for the coming year, along with a description of the housing authority's maintenance program.
- f. **Preventive Maintenance Schedule** A listing and schedule of tasks designed to keep systems and equipment operating properly, to extend the life these systems and equipment, and to avoid unexpected breakdowns.
- g. **Routine Maintenance Schedule** A listing and schedule of ordinary maintenance tasks such as mopping, mowing, raking, and trash collection required to keep the facilities in good condition.
- h. **Unit Inspections** Scheduling of annual unit inspections.

Classification and Prioritization of Maintenance Tasks

Maintenance items are tracked as "work orders" and are classified in the following categories. They are prioritized in the order listed. The following classifications and prioritization are required by the Department of Housing and Community Development (DHCD).

- I. **Emergencies** Emergencies are only those conditions which are **immediately threatening** to the life or safety of our residents, staff, or structures.
 - Goal: initiated with 24 to 48 hours.
- II. Vacancy Refurbishment Work necessary to make empty units ready for new tenants.
 - After emergencies, the refurbishment of vacancies for immediate re-occupancy
 has the highest priority for staff assignments. Everyday a unit is vacant is a day of
 lost rent.
 - Goal: vacancy work orders are completed within 30 calendar days or if not completed within that timeframe, LHA has a waiver.
- III. **Preventive Maintenance** Work which must be done to **preserve and extend the useful life** of various elements of your physical property and avoid emergency situations.
 - A thorough Preventive Maintenance Program and Schedule that deals with all elements of the physical property is provided later in the document.
 - The Preventive Maintenance Program is reviewed and updated annually and as new systems and facilities are installed.
- IV. Programmed Maintenance Work which is important and is completed to the greatest extent possible within time and budget constraints. Programmed maintenance is grouped and scheduled to make its completion as efficient as possible. Sources of programmed maintenance include:
 - Routine Work includes those tasks that need to be done on a regular basis to keep our physical property in good shape. (Mopping, Mowing, Raking, Trash, etc.)
 - Inspections are the other source of programmed maintenance.
 - o Inspections are visual and operational examinations of parts of our property to determine their condition.
 - o All dwelling units, buildings and sites must be inspected at least annually.
 - O Goal: Inspection-generated work orders are completed within 30 calendar days from the date of inspection, OR if cannot be completed within 30 calendar days, are added to the Deferred Maintenance Plan or the Capital Improvement Plan in the case of qualifying capital repairs (unless health/safety issue).
- V. **Requested Maintenance** Work which is requested by residents or others, does not fall into any category above, and should be accomplished as time and funds are available.
 - Requests from residents or others for maintenance work which does not fall into one of the other categories has the lowest priority for staff assignment.
 - Goal: Requested work orders are completed in 14 calendar days from the date
 of tenant request or if not completed within that timeframe (and not a health or
 safety issue), the task is added and completed in a timely manner as a part of
 the Deferred Maintenance Plan and/or CIP.

Annual Plan 2021 Maintenance and Repair Plan

Emergency Request System

For emergency requests call the numbers listed here. Qualifying emergency work requests are listed below.

METHOD	CONTACT INFO.	TIMES
Call Answering Service	413-349-4167	24 Hrs.
Call LHA at Phone Number	413-247-9202	8am - 4pm M,W

Medical emergencies call 911.

List of Emergencies - Emergencies are those conditions which are immediately threatening to the life or safety of our residents, staff, or structures. The following is a list of typical conditions that warrant an emergency response. If there is an emergency condition whether or not enumerated on this list please notify the office or answering service at the numbers listed above. If you have any questions regarding this list or other matters that may constitute an emergency, please contact the Hatfield Housing Authority main office.

QUALIFYING EMERGENCY WORK REQUESTS
Fires of any kind (Call 911)
Gas leaks/ Gas odor (Call 911)
No electric power in unit
Electrical hazards, sparking outlets
Broken water pipes, flood
No water/ unsafe water
Sewer or toilet blockage
Roof leak
Lock outs
Door or window lock failure
No heat
No hot water
Snow or ice hazard condition
Dangerous structural defects
Inoperable smoke/CO detectors, beeping or chirping

Normal Maintenance Request Process

Make normal (non-emergency) maintenance requests using the following methods:

METHOD	CONTACT INFO.	TIMES
Text Phone Number		
Call Answering Service		
Call Housing Authority Office	413-247-9202	Leave message on answering machine.
Submit Online at Website		
Email to Following Email		
Other		

All maintenance requests must go through the Main Office.

Work Order Management

A. DHCD review of this housing authority's operations shows that the authority uses the following system for tracking work orders:

Type of work order system: PHANetwork

Work order classification used:

Emergency	\
Vacancy	✓
Preventative Maintenance	
Routine	
Inspections	✓
Tenant Requests	✓

B. We also track deferred maintenance tasks in our work order system.

C. Our work order process includes the following steps:

Step	Description	Checked steps are used by LHA
1	Maintenance Request taken/submitted per the standard procedures listed above for the Emergency Request System and the Normal Maintenance Request Process.	V
2	Maintenance Requests logged into the work system	✓
3	Work Orders generated	\checkmark
4	Work Orders assigned	✓
5	Work Orders tracked	\checkmark
6	Work Orders completed/closed out	✓
7	Maintenance Reports or Lists generated	✓

Maintenance Plan Narrative

Following are Hatfield Housing Authority's answers to questions posed by DHCD.

- A. Narrative Question #1: How would you assess your Maintenance Operations based on feedback you've received from staff, tenants, DHCD's Performance Management Review (PMR) & Agreed Upon Procedures (AUP), and any other sources?
 - Implementation of an efficient work order system has greatly improved the daily operations of housing authority but there is still room for improvement. There was a great need for structure with regards to maintenance requests from tenants, which has since been addressed and corrected.
- B. Narrative Question #2: What changes have you made to maintenance operations in the past year?
 - The Interim Director implemented a Maintenance Plan and Policy. A work order system was instituted through PHA network. Deferred, preventative, and routine maintenance plans have also been instituted.
- C. Narrative Question #3: What are your maintenance goals for this coming year?
 - Utilizing the preventative maintenance plan to assess the conditions of the facility and identify those areas that would be candidates for our capital improvement plan. Continue to improve the efficiency of completion of work orders, as well as unit turnovers upon vacancies.

D. Maintenance Budget Summary

The budget numbers shown below are for the consolidated budget only. They do not include values from supplemental budgets, if any.

	Total Regular Maintenance Budget	Extraordinary Maintenance Budget
Last Fiscal Year Budget	\$40,205.00	\$2,000.00
Last Fiscal Year Actual Spending	\$38,944.00	\$2,110.00
Current Fiscal Year Budget	\$56,481.00	\$8,800.00

E. Unit Turnover Summary

# Turnovers Last Fiscal Year	N/A
Average time from date vacated to make Unit "Maintenance Ready"	N/A
Average time from date vacated to lease up of unit	0

Attachments

These items have been prepared by the Hatfield Housing Authority and appear on the following pages:

<u>Preventive Maintenance Schedule</u> - a table of preventive maintenance items showing specific tasks, who is responsible (staff or vendor), and the month(s) they are scheduled

<u>Deferred Maintenance Schedule</u> - a table of maintenance items which have been deferred due to lack of resources.

PREVENTIVE MAINTENANCE PROGRAM

- 1. Winter close vents and block with fiberglass.
- 2. Summer open vents in sub cellars.
- 3. Gutters and downspouts cleaned twice a year.
- 4. Exterior painting on a 5 year schedule; interior painting on a 3 year schedule.
- 5. Fire alarm systems to be tested quarterly
- 6. Fire extinguishers serviced annually.
- 7. Bath exhaust units serviced annually.
- 8. Apartments to be inspected annually.
- 9. All power equipment and vehicles to be serviced as recommended by the manufacturer and a record maintained.
- 10. All sill cocks shall be shut off and drained before winter months.
- 11. Doors and windows shall be checked for caulking and weather stripping.

 Maintenance personnel shall check all apartments when heating season starts to be sure all storm windows are in place.
- 12. Grounds, sidewalks, parking areas, and roadways shall be inspected monthly.
- 13. All property markers shall be viewed annually and kept in a visible condition.
- 14. Surface sewer drains shall all be cleaned twice a year and repaired as necessary.
- 15. All parking areas and roadways shall be swept annually and remarked as necessary.
- 16. Roofs inspected annually.
- 17. Fire alarm batteries checked twice a year.
- 18. Smoke detector batteries replaced yearly.
- 19. Check window sills in apartments for dry rot, etc.
- 20. Clean stove and refrigerator in Community Room twice a year.
- 21. Turn off hallway heaters located in project at end of heating season.
- 22. Emergency alarms in apartments and offices tested twice a year.

LHA NAME: HATFIELD HOUSING AUTHORI	e Maintena TY		·				CAP/	WON	ık	<u> </u>				
Landscaping and Grounds Routine Maintenance						957 (KS 56)	UAI I		T.			1850 E 1850	oline susc	S 254 157
Building Exterior					<i>\$726239</i>	86614568	2002746							
TASK	Frequency	Ву	Jan	Feb	Mar	Apr	May	Jun	Jul	Aug	Sep	Oct	Nov	Dec
Walk property-pick up trash		Staff	X	X	Х	X	X	X	X	X	X	X	X	X
	Weekly /								··				<u> </u>	 ^
Mow lawn (Mulching lawnmower); edge if needed	Seasonal	Staff				Х	Х	Х	Х	Х	Х	X		
		Staff /			x							х		
Rake leaves (Fall, Spring)		Vendor	<u> </u>				ļ							ļ
Snow (Shovel, Plow), Treat (Walkways)	Daily / Seasonal	Staff / Vendor	х	X	x								×	×
	Start & End of	Vendoi			<u> </u>		 							
Seasonal cleaning (Spring and Fall)	Season				X							Х		

									.,					
Building Routine Maintenance Building Interior														
TASK	Frequency	Ву	Jan	Feb	Mar	Apr	May	Jun	Jul	Aug	Sep	Oct	Nov	Dec
Lobby, Laundry Room, and Community Rm - Vacuum carpet,			x	Х	V		 							
mop floors, pick up as needed	Weekly	Staff	<u> </u>	^	X	×	X	Х	Х	X	Х	X	Х	Х
Hallways/Stairwells - Sweep, mop, & dust as needed	Monthly	Staff	x	х	х	×	x	х	Х	χ.	Х	х	х	l x
Wash windows in public areas	Quarterly	Staff			X	<u> </u>		х		-	Х			X
			×	Х	х	V	T v					.,		1
Toilets - Clean public toilets/restrooms	Weekly	Staff				×	X	×	Х	X	Х	Х	X	X
Office- Vacuum & Dust office	Monthly	Staff	X	X	X	X	X	X	X	X	Х	Х	X	X
Light Bulbs - Replace if burnt out in common areas and offices	Monthly	Staff	X	Х	Х	Х	Х	Х	Х	X	Х	Х	Х	×
			-											
														ļ
Other Routine Maintenance				and or and	yr= yr= 410 yr 210									
Inventory, Meeting, Training, Tools														
TASK	Frequency	Ву	Jan	Feb	Mar	Apr	May	Jun	Jul	Aug	Sep	Oct	Nov	Dec
Maintain Authority inventory	Quarterly	Staff			Х			Х		3	Х			X
Attend Staff meetings	Quarterly	Staff			Х			X			X			X
Attend Training sessions		Staff				Х			.,					
Clean and sharpen tools	Monthly Weekly /	Staff	X	Х	X	X	X	Х	X	X	Х	Х	Х	Х
Sharpen mower blades (after each Mowing)	1 '''' 1	Staff				х	х	Х	Х	X	Х			
										:				
		NOT	E:			Maria	•	······					·	<u></u>

Hatfield Deferred Work Order List

Date added to Deferred Maintenance Plan	Item Description	Location or Unit Number	Reason Deferred	Original Work Order Number	Target Completion Date	Actual Completion Date	Other Comments
12/9/2019	re-caulk tub	1A	no maintenance at this time	1063	8/7/2020		
12/9/2019	rusty shower bar	9D	no maintenance at this time	1074	7/26/2020		
12/9/2019	rusty shower bar	8D	no maintenance at this time	1079	7/26/2020		
12/9/2019	re-caulk tub	7B	no maintenance at this time	1080	8/1/2020		
12/9/2019	weather stripping	7D	no maintenance at this time	1081	7/26/2020		
12/9/2019	re-caulk tub	10B	no maintenance at this time	1082	9/7/2020		
12/9/2019	re-caulk tub	11B	no maintenance at this time	1085	9/1/2020		
12/9/2019	see w.o.	11D	no maintenance at this time	1087	7/26/2020		
1/29/2020	re-cualk tub	9C	High number of vacancies	1101	9/29/2020		
4/27/2020	weather stripping	9B	COVID-19	1116	7/26/2020		
2/27/2020	weather stripping	8A	High number of vacancies	1134	7/26/2020		
	Deferred Maintenance Plan 12/9/2019 12/9/2019 12/9/2019 12/9/2019 12/9/2019 12/9/2019 12/9/2019 12/9/2020 4/27/2020	Deferred Item Description	Deferred Maintenance Plan Item Description Location or Unit Number 12/9/2019 re-caulk tub 1A 12/9/2019 rusty shower bar 9D 12/9/2019 rusty shower bar 8D 12/9/2019 re-caulk tub 7B 12/9/2019 weather stripping 7D 12/9/2019 re-caulk tub 10B 12/9/2019 re-caulk tub 11B 12/9/2019 see w.o. 11D 1/29/2020 re-cualk tub 9C 4/27/2020 weather stripping 9B	Deferred Maintenance Plan 12/9/2019 re-caulk tub 1A no maintenance at this time 12/9/2019 rusty shower bar 9D no maintenance at this time 12/9/2019 re-caulk tub 7B no maintenance at this time 12/9/2019 weather stripping 7D no maintenance at this time 12/9/2019 re-caulk tub 10B no maintenance at this time 12/9/2019 re-caulk tub 11B no maintenance at this time 12/9/2019 see w.o. 11D no maintenance at this time 1/29/2020 re-cualk tub 9C High number of vacancies 4/27/2020 weather stripping 9B COVID-19	Deferred Maintenance Plan 12/9/2019 re-caulk tub 1A no maintenance at this time 12/9/2019 rusty shower bar 12/9/2019 re-caulk tub 1A no maintenance at this time 1063 12/9/2019 rusty shower bar 8D no maintenance at this time 1079 12/9/2019 re-caulk tub 7B no maintenance at this time 1080 12/9/2019 weather stripping 7D no maintenance at this time 1081 12/9/2019 re-caulk tub 10B no maintenance at this time 1082 12/9/2019 re-caulk tub 11B no maintenance at this time 1085 12/9/2019 see w.o. 11D no maintenance at this time 1087 1/29/2020 re-cualk tub 9C High number of vacancies 1116	Deferred Maintenance Plan Item Description Location or Unit Number Reason Deferred Original Work Order Number Completion Date 12/9/2019 re-caulk tub 1A no maintenance at this time 1063 8/7/2020 12/9/2019 rusty shower bar 9D no maintenance at this time 1074 7/26/2020 12/9/2019 rusty shower bar 8D no maintenance at this time 1079 7/26/2020 12/9/2019 re-caulk tub 7B no maintenance at this time 1080 8/1/2020 12/9/2019 re-caulk tub 10B no maintenance at this time 1081 7/26/2020 12/9/2019 re-caulk tub 10B no maintenance at this time 1085 9/1/2020 12/9/2019 re-caulk tub 11B no maintenance at this time 1085 9/1/2020 12/9/2019 see w.o. 11D no maintenance at this time 1087 7/26/2020 1/29/2020 re-caulk tub 9C High number of vacancies 1101 9/29/2020 4/27/2020 weather stripping 9B<	Deferred Maintenance Plan

Operating Budget

The tables on the following pages show the approved budget and actual income and spending per budget account (row) for the fiscal year ending 09/30/2019. It also shows the approved budget for the current year (2020) if there is one, and the percent change from last year's spending to this year's approved budget. The final column shows the current approved amount for each account divided by the number of housing units and by 12 months to show the amount per unit per month (PUM). The chart does not show a draft budget for the coming fiscal year as that will typically be developed in the final month of the fiscal year.

The budget format and accounts are mandated by the Department of Housing and Community Development (DHCD). For a better understanding of the accounts and discussion of special situations see the notes following the budget tables and the "Definitions of Accounts" at the end of this section.

The LHA maintains a consolidated budget (400-1) for all state-aided 667 (Elderly), 200 (family), and 705 (scattered site family) developments owned by the LHA. It does not maintain separate budgets for each development.

Operating Reserve

The LHA's operating reserve is the amount of funds that an LHA sets aside to sustain itself during lean years, or to remedy urgent health and safety concern or address deferred maintenance items. In addition, while DHCD approves a fixed non-utility operating budget level for every LHA (called the Allowable Non-Utility Expense Level, or ANUEL), LHAs can propose a budget that exceeds that level, with the additional cost to be funded from the Operating Reserve, as long as the reserve will still remain above the minimum threshold set by DHCD.

DHCD defines a full (100%) Operating Reserve (OR) amount to be equal to one-half of the previous year's operating expenses and requires LHAs to maintain a minimum OR of 35% of this amount to cover any unplanned but urgent needs that may arise during the year and that can't be funded by the operating budget. If the reserve is between 20% and 35% of the full level, the LHA must obtain prior written approval from DHCD to spend reserve funds, unless the expense is to resolve a health and safety issue. If the reserve is below the 20% level, the LHA can only spend OR funds on health and safety issues. In both cases, the LHA should address the health and safety issue immediately but must retroactively inform DHCD and obtain its approval.

The Hatfield Housing Authority operating reserve at the end of fiscal year 2019 was \$85,869.00, which is 82.3% of the full reserve amount defined above.

Consolidated Budget (400-1) for all state-aided 667 (Elderly), 200 (family), and 705 (scattered site family) developments owned by Hatfield Housing Authority.

		owned by H	<u>atfield Housing A</u>	uthority.		
REVENUE						
		2019 Approved	2019 Actual Amounts	2020 Approved Revenue	% Change from 2019 Actual to	2020 Dollars Budgeted
Account Number	Account Class	Revenue Budget	Received	Budget	2020 Budget	per Unit per Month
3110	Shelter Rent - Tenants	\$193,000.00	\$192,530.00	-		
3111	Shelter Rent - Tenants - Fraud/Retroactive	\$0.00				-
3115	Shelter Rent - Federal Section 8	\$0.00	\$0.00	\$0.00	0%	\$0.00
3190	Nondwelling Rentals	\$0.00	\$0.00	\$0.00	0%	\$0.00
3400	Administrative Fee - MRVP	\$0.00	\$0.00	\$0.00	0%	\$0.00
3610	Interest on Investments - Unrestricted	\$500.00	\$687.00	\$650.00	-5.4%	\$1.23
3611	Interest on Investments - Restricted	\$0.00	\$0.00	\$0.00	0%	\$0.00
3690	Other Revenue	\$2,400.00	\$2,777.00	\$2,800.00	0.8%	\$5.30
3691	Other Revenue - Retained	\$6,000.00	\$5,852.00	\$6,000.00	2.5%	\$11.36
3692	Other Revenue - Operating Reserves	\$0.00	\$0.00	\$0.00	0%	\$0.00
3693	Other Revenue - Energy Net Meter	\$0.00	\$0.00	\$0.00	0%	\$0.00
3801	Operating Subsidy - DHCD (4001)	\$13,453.00	\$9,067.00	\$38,288.00	322.3%	\$72.52
3802	Operating Subsidy - MRVP Landlords	\$0.00	\$0.00	\$0.00	0%	\$0.00
3803	Restricted Grants Received	\$0.00	\$0.00	\$0.00	0%	\$0.00
3920	Gain/Loss From Sale/Disp. of Prop.	\$0.00	\$0.00	\$0.00	0%	\$0.00
3000	TOTAL REVENUE	\$215,353.00	\$210,913.00	\$240,738.00	14.1%	\$455.94

Consolidated Budget (400-1) for all state-aided 667 (Elderly), 200 (family), and 705 (scattered site family) developments owned by Hatfield Housing Authority.

EXPENSES 2020 % Change 2019 2020 **Dollars** from 2019 2019 Actual **Approved** Approved Budgeted Actual to Amounts Account Expense Expense 2020 Budget. per Unit per Spent Number Account Class Budget **Budget** Month \$26,784.00 \$26,404.00 0.4% \$50.19 4110 Administrative Salaries \$26,500.00 \$0.00 4120 \$0.00 \$0.00l \$0.00 0% Compensated Absences \$0.00 \$0.00 \$1,000.00 \$1.89 4130 Legal 100% \$0.00 4140 Members Compensation \$0.00 \$0.00 \$0.00 0% \$6.25 4150 Travel & Related Expenses \$800.00 \$370.00 \$3,300.00 791.9% \$10.73 Accounting Services \$5,496.00 4170 \$5,496.00 \$5,664.00 3.1% \$3,150.00 0% \$5.97 \$3,150.00 \$3,150.00 4171 Audit Costs \$0.00 4180 Penalties & Interest \$0.00 \$0.00 \$0.00 0% 4190 Administrative Other \$9,742.00 \$9,617.00 \$10,800.00 12.3% \$20.45 \$500.00 \$0.95 4191 Tenant Organization \$264.00 \$0.00 100% \$46,236.00 \$45,037.00 \$50,914.00 \$96.43 4100 TOTAL ADMINISTRATION 13% 4310 lWater \$11,760.00 \$11,103.00 \$11,760.00 5.9% \$22.27 4320 \$51,750.00 \$47,618.00 \$48,720.00 \$92.27 Electricity 2.3% \$4,725.00 \$5,171.00 \$5,425.00 \$10.27 4330 lGas 4.9% \$0.00 \$0.00 4340 lFuel \$0.00 \$0.00 0% \$0.00 4360 **Energy Conservation** \$0.00 \$0.00 \$0.00 0% 4390 \$0.00 0% \$0.00 lOther \$0.00 \$0.00 4391 Solar Operator Costs \$32,500.00 \$30,881.00 \$32,500.00 5.2% \$61.55 Net Meter Utility Credit (Negative \$-38,000.00 \$-38,000.00 4392 \$-36,331.00 4.6% \$-71.97 (Amount

\$58,442.00

\$60.405.00

\$62,735.00

TOTAL UTILITIES

4300

\$114.40

3.4%

Consolidated Budget (400-1) for all state-aided 667 (Elderly), 200 (family), and 705 (scattered site family) developments owned by Hatfield Housing Authority.

EXPENSES

LAFLINGLS	ī	1	I	I	1	<u> </u>
		2019	2019 Actual	2020	% Change	2020 Dollars
		Approved	Amounts	Approved	from 2019	Budgeted per
Account		Expense	Spent	Expense	Actual to	Unit per
Number	Account Class	Budget		Budget	2020 Budget	Month
4410	Maintenance Labor	\$23,971.00	\$23,439.00	\$27,481.00	17.2%	\$52.05
4420	Materials & Supplies	\$3,934.00	\$2,404.00	\$6,500.00	170.4%	\$12.31
4430	Contract Costs	\$12,300.00	\$13,101.00	\$22,500.00	71.7%	\$42.61
4400	TOTAL MAINTENANCE	\$40,205.00	\$38,944.00	\$56,481.00	45%	\$106.97
4510	Insurance	\$7,150.00	\$6,879.00	\$7,150.00	3.9%	\$13.54
4520	Payment in Lieu of Taxes	\$0.00	\$0.00	\$0.00	0%	\$0.00
4540	Employee Benefits	\$59,027.00	\$57,338.00	\$52,137.00	-9.1%	\$98.74
4541	Employee Benefits - GASB 45	\$0.00	\$8,129.00	\$0.00	-100%	\$0.00
4542	Pension Expense - GASB 68	\$0.00	\$-20,690.00	\$0.00	-100%	\$0.00
4570	Collection Loss	\$100.00	\$0.00	\$100.00	100%	\$0.19
4571	Collection Loss - Fraud/Retroactive	\$0.00	\$0.00	\$0.00	0%	\$0.00
4580	Interest Expense	\$0.00	\$0.00	\$0.00	0%	\$0.00
4590	Other General Expense	\$0.00	\$0.00	\$0.00	0%	\$0.00
4500	TOTAL GENERAL EXPENSES	\$66,277.00	\$51,656.00	\$59,387.00	15%	\$112.48
4610	Extraordinary Maintenance	\$2,000.00	\$2,110.00	\$8,800.00	317.1%	\$16.67
4611	Equipment Purchases - Non	\$0.00	\$0.00	\$5,000.00	100%	\$9.47
	Capitalized					
4612	Restricted Reserve Expenditures	\$0.00	\$0.00	\$0.00	0%	\$0.00
4715	Housing Assistance Payments	\$0.00	\$0.00	\$0.00	0%	\$0.00
4801	Depreciation Expense	\$0.00	\$41,011.00	\$0.00	-100%	\$0.00
4600	TOTAL OTHER EXPENSES	\$2,000.00	\$43,121.00	\$13,800.00	-68%	\$26.14
4000	TOTAL EXPENSES	\$217,453.00	\$237,200.00	\$240,987.00	1.6%	\$456.41

Consolidated Budget (400-1) for all state-aided 667 (Elderly), 200 (family), and 705 (scattered site family) developments owned by Hatfield Housing Authority.

SUMMARY

SUIVIIVIAK	1					
Account Number	Account Class	2019 Approved Budget	2019 Actual Amounts	2020 Approved Budget	% Change from 2019 Actual to 2020 Budget	2020 Dollars Budgeted per Unit per Month
3000	TOTAL REVENUE	\$215,353.00	\$210,913.00	\$240,738.00	14.1%	\$455.94
4000	TOTAL EXPENSES	\$217,453.00	\$237,200.00	\$240,987.00	1.6%	\$456.41
2700	NET INCOME (DEFICIT)	\$-2,100.00	\$-26,287.00	\$-249.00	-99.1%	\$-0.47
7520	Replacements of Equip Capitalized	\$0.00	\$0.00	\$0.00	0%	\$0.00
7540	Betterments & Additions - Capitalized	\$30,000.00	\$30,000.00	\$0.00	-100%	\$0.00
7500	TOTAL NONOPERATING EXPENDITURES	\$30,000.00	\$30,000.00	\$0.00	-100%	\$0.00
7600	EXCESS REVENUE OVER EXPENSES	\$-32,100.00	\$-56,287.00	\$-249.00	-99.6%	\$-0.47

Explanation of Budget Accounts

The following explains how each of the line items is to be prepared.

- <u>3110</u>: <u>Shelter Rent:</u> The shelter rent projection should be based on the current rent roll plus anticipated changes expected from annual rent re-determinations or as a result of regulatory amendments.
- 3111: Shelter Rent Tenants Fraud/Retroactive: This account should be used for the reporting of total rent receipts from residents due to unreported income. These are often called fraud or retroactive balances. In cases where deficit LHAs discover, pursue cases, and have entered into a written fraud/retroactive repayment agreement with a present or former tenant who did not report income, the LHA will be allowed to retain two-thirds of the funds recovered. One third of the total dollar amount recovered should be included in the LHA's quarterly or year-end Operating Statement as Shelter Rent, account #3111, and two-thirds of this total dollar amount should be included in Other Revenue-Retained, account #3691.
- <u>3115</u>: Shelter Rent Section 8: This account applies only to those developments receiving support through the federal government's Housing and Urban Development (HUD) Section 8 New Construction and/or Substantial Rehab Programs.
- <u>3190: Non-Dwelling Rental:</u> This account should be credited with the rents, other than tenants rents reported in line 3110 and 3115, including charges for utilities and equipment, billed to lessees of non-dwelling facilities as well as apartments rented for non-dwelling purposes, such as social service programs.
- <u>3400:</u> Administrative Fee- MRVP/AHVP: This account should be credited with Administrative Fees to be received for the MRVP/AHVP Program. The MRVP/AHVP administrative fee is \$40.00 per unit per month, as of July 1, 2019.
- <u>3610: Interest on Investments Unrestricted:</u> This account should be credited with interest earned on unrestricted administrative fund investments.
- <u>3611: Interest on Investments Restricted:</u> This account should be credited with interest earned on restricted administrative fund investments. For example, an LHA may receive a grant whose use is restricted to a specific purpose, and the interest income earned on that grant may also be restricted to the same purpose.
- <u>3690: Other Operating Revenues</u>: This account should be credited with income from the operation of the project that cannot be otherwise classified. Income credits to this account include, but are not limited to, penalties for delinquent payments, rental of equipment, charges for use of community space, charges to other projects or programs for the use of central office management and maintenance space, commissions and profits from vending machines, including washing machines, and certain charges to residents for additional services, materials, and/or repairs of damage caused by neglect or abuse in accordance with the Department's regulations on lease provisions.
- <u>3691: Other Revenue Retained</u>: This account should be credited with certain miscellaneous revenue to be <u>retained</u> by the LHA, and which is not used to reduce the amount of operating subsidy the LHA is due. The most common examples for this account is receipts for the rental of roof antennas to cell phone providers and net meter credits earned on electricity bills from Net Meter Power Purchase Agreements (PPA's). Generally, surplus LHAs may retain 100% of these savings and deficit LHAs may retain 25% of the savings, with

Standard Account Explanations

the 75% balance used to offset its need for operating subsidy. However, for the period 7/1/16 through 6/30/19, all deficit LHAs may keep 100% of the net meter credit savings.

<u>3692: Other Revenue - Operating Reserves:</u> This account should be credited with funds that LHAs plan to utilize from their operating reserve accounts in excess of the Allowable Non-Utility Expense Level (ANUEL). To be approvable, LHA must maintain the DHCD prescribed operating reserve minimum level after deducting the amount budgeted. The only exception to this is when the expenses are for health and safety issues.

3693: Other Revenue — Net Meter: This account should be normally be credited with 75% of the total net meter credit savings realized by a deficit LHA, while surplus LHAs with net meter credit savings would enter \$0 here. Savings are calculated as the value of the net meter credits appearing on the LHA's electric bills (or, in some cases, paid in cash to the LHA by their utility company), minus the cost of the payments made to the solar power developer under their Power Purchase Agreement (PPA). Deficit LHAs normally may retain 25% of the savings. That amount should be included as Other Revenue — Retained on line #3691. However, please note that for the period 7/1/16 through 6/30/19 all LHAs may retain 100% of their total net meter credit savings, and should report those savings as Other Revenue — Retained on line #3691

<u>3801:</u> Operating Subsidy – DHCD (400-1): This account represents all state-funded operating subsidy to be received and or to be earned for the fiscal year. At the end of each fiscal year, this account will be adjusted in the operating statement to equal the actual subsidy earned by the LHA.

3802: Operating Subsidy – MRVP/AHVP Landlords:

The credit balance in this account represents the anticipated total receipts from DHCD during the fiscal year for housing assistance payments to landlords. At the end of each fiscal year this account will be adjusted to equal the actual subsidy earned.

3920: Gain/Loss from Sale or Disposition of Property (Capitalized or Non-Capitalized): The debit or credit balance of this account represents the following items: a) Cash proceeds from the sale of property that was either: 1) non-capitalized; or 2) capitalized and has been fully depreciated, and b) Realized gain or loss from the sale or disposition of capitalized properly that has not been fully depreciated.

<u>4110:</u> Administrative Salaries: This account should be charged with the gross salaries of LHA personnel engaged in administrative duties and in the supervision, planning, and direction of maintenance activities and operating services during the operations period. It should include the salaries of the executive director, assistant executive director, accountants, accounting clerks, clerks, secretaries, project managers, management aides, purchasing agents, engineers, draftsmen, maintenance superintendents, and all other employees assigned to administrative duties.

<u>4120:</u> Compensated Absences: The debit balance in this account represents the actual cost incurred during the fiscal year for vacation, paid holidays, vested sick leave and earned compensatory time. This account includes both the direct compensated absences cost and associated employer payroll expenses (employment taxes, pension cost, etc.).

<u>4130:</u> <u>Legal Expense:</u> This account should be charged with retainers and fees paid to attorneys for legal services relating to the operation of the projects.

- 4140: Compensation to Authority Members: A local authority may compensate its members for performance of their duties and such other services as they may render to the authority in connection with its Chapter 200 development(s). Compensation for any other program is not authorized. Because of this, LHAs must base such compensation only on the actual rent receipts for these developments plus a prorated share of other operating receipts of funds on a per unit basis. The precise amount that members may be compensated is defined by statute to a maximum of \$40 per member per day, and \$50 for the chairperson per day. The total of all compensation to all board members is not to exceed two percent (2%) of actual gross income of Chapter 200 developments in any given year, consistent with the approved budget amount. In no case shall the payment of compensation exceed \$12,500 annually for the chairperson, or \$10,000 for any member other than the chairperson. Please note the statute requires the member to perform housing authority business in order to receive compensation.
- <u>4150:</u> Travel and Related Expense: Legitimate travel expenses incurred by board members and staff in the discharge of their duties for any **state-aided program** are reimbursable from this account, as consistent with Department policy.
- <u>4170</u>: <u>Contractual Accounting Services</u>: Fees for accounting services that are provided routinely and are contracted for on an annual basis. Only accounting services performed on a contractual basis (fee accountant) should be included in this item. Full or part-time LHA accounting staff that provides routine accounting services should be included in Account 4110, Administrative Salaries.
- <u>4171:</u> Audit Costs: This account includes the state program's prorated share of audit fees paid to an Independent Public Accountant (IPA). The procurement of an IPA is necessary to satisfy the Federal Government's audit requirements. Costs for these services should be shared with all state and federal programs of LHA. **Audit costs are to be absorbed within the ANUEL.** The new Agreed Upon procedures (AUP) audit costs for state-assisted public housing programs should also be included in this account.
- <u>4180:</u> <u>Penalties and Interest:</u> Any expenses incurred from penalties, fees, and interest paid on delinquent accounts shall be included in this line item.
- <u>4190:</u> Administrative Other: This account is provided for recording the cost of administrative items for which no specific amount is prescribed in this 4100 group of accounts. It includes, but is not limited to, the cost of such items as: reports and accounting forms; stationery and other office supplies; postage; telephone services; messenger service; rental of office space; advertising for bids; publications; membership dues; collection agency & court costs, training costs; management fees, and fiscal agent fees.
- 4191: Tenant Organization: LTO Funding by the LHA. Upon request the LHA shall fund all LTOs in a city or town at the annual rate of \$6.00 per state-aided public housing unit occupied or available for occupancy by residents represented by such LTO(s) or an annual total of \$500.00 prorated among all such LTO(s), whichever is more. For more information on the creation and funding of LTOs see 760 CMR 6.09.

Authorities which operate computer learning centers, which are funded by the state consolidated budget or by other sources (which are typically recorded in line #3691 as "Other Revenue Retained", should budget the cost of the centers on this line.

<u>4310:</u> Water: This account should be charged with the cost of water and sewer charges purchased for all purposes.

<u>4320: Electricity</u>: This account should be charged with the total cost of electricity purchased for all purposes. Many LHAs have entered into Net Meter Credit Power Purchase Agreements (PPA's). In these deals, an LHA executes a contract with a solar power developer who constructs and owns an off- site solar electricity-generating site. In exchange for contracting to purchase a percentage of the solar power produced, the LHA receives a credit on its utility electric bill for each KWH purchased or in some cases receives a direct cash payment from their utility company. Please ensure that the amount charged to this account is the total cost of electricity BEFORE any reductions due to the receipt of net meter credits.

<u>4330:</u> Gas: This account should be charged with the cost of gas (natural, artificial, or liquefied) purchased for all purposes.

<u>4340:</u> Fuel: This account should be charged with the cost of coal, fuel oil, steam purchased, and any other fuels (except electricity and gas) used in connection with Local Housing Authority operation of plants for the heating of space or water supplied to tenants as a part of rent.

<u>4360:</u> Energy Conservation: This account is to be charged with costs incurred for energy conservation measures.

<u>4390:</u> Other <u>Utilities:</u> This account should be charged with the cost of utilities which are not provided for in accounts 4310 through 4360.

<u>4391: Solar Operator Costs:</u> Many LHAs have entered into Net Meter Credit Power Purchase Agreements (PPA's). In these deals, an LHA executes a contract with a solar power developer who constructs and owns an off-site solar electricity-generating site. The LHA makes regular (usually monthly) payments to the developer for its contracted share of the solar electricity produced by the site. Those payments should be entered in this account.

4392: Net Meter Utility Credit (Negative Amount): As noted in account #4391 above, many LHAs have executed Net Meter Credit Power Purchase Agreements (PPA's). In exchange for contracting to purchase a percentage of the solar power produced, the LHA receives a credit on its utility electric bill for each KWH purchased from the developer, which reduces the balance on its electric bill, or, in some cases, the credits are paid in cash to the LHA by the utility company. The total gross amount of the net meter credits that appear on the LHA's utility bills should be carried in this account and entered as a negative number. In cases where credits are paid in cash to the Host LHA, the net balance after paying out the amounts due the participating housing authorities, should also be carried in this account and entered as a negative number.

<u>4410: Maintenance Labor:</u> This account should be charged with the gross salaries and wages, or applicable portions thereof, for LHA personnel engaged in the routine maintenance of the project.

<u>4420:</u> Materials & Supplies: This account should be charged with the cost of materials, supplies, and expendable equipment used in connection with the routine maintenance of the project. This includes the operation and maintenance of automotive and other movable equipment, and the cost of materials, supplies, and expendable equipment used in connection with operating services such as janitorial services, elevator services, extermination of rodents and household pests, and rubbish and garbage collection.

Standard Account Explanations

<u>4430: Contract Costs:</u> This account should be charged with contract costs (i.e. the cost of services for labor, materials, and supplies furnished by a firm or by persons other than Local Authority employees) incurred in connection with the routine maintenance of the project, including the maintenance of automotive and other movable equipment. This account should also be charged with contract costs incurred in connection with such operating services as janitorial services, fire alarm and elevator service, extermination of rodents and household pests, rubbish and garbage collection, snow removal, landscape services, oil burner maintenance, etc.

<u>4510: Insurance:</u> Includes the total amount of premiums charged all forms of insurance. Fire and extended coverage, crime, and general liability are handled by DHCD on a statewide basis. All other necessary insurance policies include: Workers' Compensation, boiler, vehicle liability and owner, etc.

4520: Payments in Lieu of Taxes:

This account should be charged with all payments in lieu of taxes accruing to a municipality or other local taxing body.

<u>4540</u>: Employee Benefits: This account should be charged with local housing authority contributions to employee benefit plans such as pension, retirement, and health and welfare plans. It should also be charged with administrative expenses paid to the State or other public agencies in connection with a retirement plan, if such payment is required by State Law, and with Trustee's fees paid in connection with a private retirement plan, if such payment is required under the retirement plan contract.

Employee benefits are based upon a given percentage of the total payroll; therefore, the total amount approved in this account will be based on the approved budgeted salaries representing the state's fair share.

<u>4541</u>: Employee Benefits - GASB 45: This line covers "Other Post-Employment Benefits" (OPEB). Of the total benefits offered by employers to attract and retain qualified employees, some benefits, including salaries and active-employee healthcare are taken while the employees are in active service, whereas other benefits, including post-employment healthcare and other OPEB are taken after the employees' services have ended. Nevertheless, both types of benefits constitute compensation for employee services. In accordance with required accounting practices, this amount is not projected in the budget (and is therefore blank) but the estimated future costs of this item is carried in the operating statement.

<u>4542: Pension Expense – GASB 68:</u> The primary objective of GASB 68 Statement is to improve accounting and financial reporting for pension costs. It also improves information provided by state and local governmental employers about financial support for pensions that is provided by other entities. As with account 4541 above, in accordance with required accounting practices, this amount is not projected in the budget (and is therefore blank) but the estimated future costs of this item is carried in the operating statement.

<u>4570:</u> Collection Loss: The balance in this account represents the estimated expense to cover unexpected losses for tenant rents. Note: Do not include losses from fraud/retroactive balances here. Report them in Account 4571 – Collection Loss – Fraud/Retroactive.

<u>4571: Collection Loss – Fraud/Retroactive:</u> The balance in this account represents the estimated expense to cover unexpected losses for tenant rents due to unreported income, i.e. fraud/retroactive balances.

<u>4580</u>: Interest Expense: The debit balance in this account represents the interest expense paid and accrued on loans and notes payable. This debt can be from operating borrowings or capital borrowings.

<u>4590:</u> Other General Expense: This account represents the cost of all items of general expenses for which no specific account is prescribed in the general group of accounts.

4610: Extraordinary Maintenance – Non-Capitalized: This account should be debited with all *costs* (labor, materials and supplies, expendable equipment (such as many tools or routine repair parts), and contract work) of repairs, replacements (but not replacements of non-expendable equipment), and rehabilitation of such a substantial nature that the work is clearly not a part of the routine maintenance and operating program. The items charged to this account should not increase the useful life or value of the asset being repaired. These items are not capitalized and are not added as an increase to fixed assets at the time of completion. Nor are these items depreciated. An example of this would be scheduled repainting of apartments.

<u>4611:</u> Equipment Purchases – Non-Capitalized: This account should be debited with the costs of equipment that does not meet the LHA's criteria for capitalization. Because these items are being expended when paid, they should not be categorized as a fixed asset and therefore will not be depreciated. These items include stoves, refrigerators, small tools, most computers and software, etc.

The budget is a planning tool and as our portfolio ages it is essential that LHAs evaluate their properties annually and plan for extraordinary maintenance. To that end DHCD very strongly recommends that for all 400-1 operating budgets, depending on the age of the portfolio and condition, LHAs spend between \$100 and \$500 a year per unit in Extraordinary Maintenance, Equipment Purchases, Replacement of Equipment, and Betterments & Additions to ensure that the aging public housing stock is preserved.

<u>4715</u>: Housing Assistance Payments: This account should be debited with all housing assistance payments paid to landlords for the MRVP program on a monthly basis.

<u>4801:</u> <u>Depreciation Expense:</u> This account should be debited with annual fixed asset depreciation expenses as determined by the LHA's capitalization policy.

<u>7520</u>: Replacement of Equipment – Capitalized: This account should be debited with the acquisition cost (only the net cash amount) of non-expendable equipment purchased as a replacement of equipment of substantially the same kind. These items, such as vehicles, computers, or furniture, meet the LHA's criteria for capitalization and will also be added to fixed assets and therefore depreciated over the useful life.

<u>7540</u>: Betterments & Additions — Capitalized: This account should be debited with the acquisition cost (only the net cash amount) of non-expendable equipment and major non-routine repairs that are classified as a betterment or addition. These items meet the LHA's criteria for capitalization and will also be added to fixed assets and therefore depreciated over the useful life of the asset. Examples are: major roof replacement, structural repairs such as siding, or major paving work.

In accordance with GAAP accounting, inventory purchases (Replacement of Equipment and Betterments & Additions) are distinguished between capitalized and non-capitalized items. Any inventory or equipment purchase greater than \$5,000 is required by DHCD to be capitalized, inventoried and depreciated. Any inventory or equipment purchase costing \$1,000 to \$4,999 should be inventoried by LHA staff for control

Annual Plan
Operating Budget

Standard Account Explanations

purposes only but is not subject to capitalization or depreciation, it is, however, required to be expensed when the items are paid for. An LHA's inventory listing should include both capitalized and non-capitalized items of \$1,000 and more, as well as all refrigerators and stoves of any value. All items that appear on the inventory listing should be tagged with a unique identification number, and all refrigerators and stoves (regardless of value) should be tagged. LHAs may adopt a capitalization policy that capitalizes inventory purchases at a lesser amount than the \$5,000 requirement (i.e. \$1,000 - \$4,999); however, no capitalization policy can have an amount higher than \$5,000. Any inventory or equipment purchases costing \$0 to \$999 are to be expensed when paid for.

Narrative Responses to the Performance Management Review (PMR) Findings

The Performance Management Review conducted by the Department of Housing and Community Development (DHCD) for the 2019 LHA fiscal year resulted in the following ratings. Criteria which received a 'Corrective Action' rating show both a reason for the rating and a response by the LHA. The reason indicates Hatfield Housing Authority's understanding of why they received the rating, while the responses describe their goals and the means by which they will meet or improve upon the performance-based assessment standards established by DHCD in the PMR. When the PMR rating is 'Operational Guidance', the LHA may have responded, but was not required to.

Category: Management

Criterion: Occupancy Rate - the percentage of units that are occupied on monthly report.

Rating: No Findings

Criterion: Tenant Accounts Receivable (TAR) - the percentage of uncollected rent and related charges owed by tenants to the local housing authority (LHA), out of the total amount of rent and related costs charged to tenants.

Rating: Corrective Action

Reason: Interim Director reported 3rd quarter TAR 93 days late. ED reported 4th quarter TAR 1 day late.

Response: All TARS going forward will be submitted as required.

Criterion: Certifications and Reporting Submissions - timely submission of statements and

certifications

Rating: Operational Guidance

Reason: Interim Director: All TARS submitted late except for 2nd quarter (ending 3/31/2019). All vacancy submissions late except for 3rd quarter (ending 6/30/2019).

Response: Change in management. All reports to be submitted on time going forward.

Criterion: Completion of mandatory online board member training

Rating: Corrective Action

Reason: Only 2 of 4 members have completed mandatory online training. Chair Michael McGrath and Alex Malinowski have not.

Response: Added mandatory training to 12/2019, 1/2020 and 2/2020 agenda. Gave board a copy of PMR report as well as PHN 2017-05. They have yet to complete the training at this time.

Category: Financial

Criterion: Adjusted Net Income - a measure of overspending or underspending.

Rating: No Findings

Criterion: Current Operating Reserve as a percentage of total maximum reserve level.

Rating: No Findings

Category: Capital Planning

Criterion: Capital Improvement Plan (CIP) submitted on time.

Rating: No findings

Criterion: Timely spending of capital funds awarded under the Formula Funding program

Rating: Operational Guidance

Reason: HHA's capital spending rate was less than 80%.

Response: Completion of project #127036 will ensure HHA meets 80% benchmark.

Category: Facility Management - Health & Safety

Criterion: Health and Safety Violations

DHCD has observed conditions at the LHA's developments and reported the following health and safety violations. The LHA has certified the number of corrected violations in each category.

	Number of violations cited	Number of violations corrected	
Maintenance related violations	0	0	
Tenant related violations	0	0	

Category: Facility Management - Inspections

Criterion: LHA Conducted 100% of the Unit Inspections.

Rating: Corrective Action

Reason: Inspection reports done by Interim Director for FYE 2019 could not be located, so could not verify they were completed.

Response: Inspection report for FYE2020 placed in all tenant files and will be available for next PMR.

Criterion: Inspection reports noted 100% of the necessary repairs in each unit.

Rating: Corrective Action

Reason: Inspection reports done by Interim Director for FYE 2019 could not be located, so could not verify they were completed.

Response: Inspection report for FYE2020 placed in all tenant files and will be available for next PMR.

Criterion: 100% of inspection-related work orders were generated.

Rating: Corrective Action

Reason: Inspection reports done by Interim Director for FYE 2019 could not be located, so could not verify they were completed.

Response: Inspection report for FYE2020 placed in all tenant files and will be available for next PMR.

Criterion: Work order system identifies, tracks, and can produce reports for inspection work orders.

Rating: No Findings

Criterion: Inspection work orders were completed within 30 calendar days from the date of inspection, OR if cacnnot be completed with 30 calendar days, are added to the Deferred Maintenance Plan or included in the Capital Improvement Plan in the case of qualifying capital repairs (unless health/safety issue).

Rating: No Findings

Category: Facility Management - Work Order System

Criterion: Emergency work orders defined per Property Management Guide, identified, tracked,

reportable.

Rating: No Findings

Criterion: Emergency work orders initiated within 24-48 hours.

Rating: No Findings

Criterion: Vacancy work orders identified, tracked and reportable.

Rating: No Findings

Criterion: Vacancy work orders were completed within 30 calendar days or if not completed within

that timeframe, LHA has a waiver.

Rating: Operational Guidance

Reason: Neither previous ED nor Interim Director created work orders for vacancy.

Response: All vacancies have corresponding work orders and ED has received waivers for all which had exceeded 30 calendar days.

Criterion: Comprehensive Preventive Maintenance Program exists & preventive work orders identified, tracked, and reportable.

Rating: Corrective Action

Reason: Neither previous ED nor Interim Director implemented a preventative maintenance program through our work order system.

Response: We have implemented a preventative maintenance program through PHA Network so work orders can be easily identified, tracked and reported.

Criterion: Routine work orders should be identified, tracked, reportable and competed regularly. Rating: Operational Guidance

Reason: Neither previous ED nor Interim Director implemented a routine maintenance program through our work order system.

Response: We have implemented a routine maintenance program through PHA Network so work orders can be easily identified, tracked and reported.

Criterion: Requested work orders identified, tracked and reportable.

Rating: No Findings

Criterion: Requested work orders were completed in 14 calendar days from the date of tenant request or it not ocmpleted within that timeframe (and not a health or safety issue), the task was added and completed in a timely manner as a part of the Deferred Maintenance Plan and/or CIP.

Rating: No Findings

Category: Facility Management - Emergency Response System:

Criterion: Housing authorities has 24 Hour Emergency Response System, Distributed Emergency

Definition to Residents, Staff, and Answering Service (if applicable).

Rating: No Findings

Explanation of PMR Criteria Ratings

CRITERION	DESCRIPTION
Management	
Occupancy Rate	The rating is calculated using the following formula: (Total Number of Occupied units on Monthly Report divided by (Total Number of Units Minus Units that Received a Waiver Minus Number of Units Vacant less than 30 days on Monthly Report) • "No Findings": Occupancy Rate is at or above 98% • Operational Guidance: Occupancy rate is at 95% up to 97.9% • Corrective Action: Adjusted occupancy rate is less than 95%
Tenant Accounts Receivable (TAR)	This criterion calculates the percentage of uncollected rent and related charges owed by starting with the amount reported by the LHA, as uncollected balances for the TAR (Account 1122 from the Balance Sheet) minus Normal Repayment Agreements* divided by Shelter (Tenant) Rent (account 3110 from the Operating Statement) • "No Findings": At or below 2% • "Operational Guidance": More than 2%, but less than 5% • "Corrective Action": 5% or more
Certifications and Reporting Submissions	Housing authorities are required to submit 4 quarterly vacancy certifications by end of the month following quarter end; 4 quarterly operating statements and 4 Tenant Accounts Receivable (TAR) reports within 60 days of quarter end. • "No Findings": At least 11 of the required 12 reports were submitted and at least 9 were submitted on time. • "Operational Guidance": Less than 11 of the required 12 reports were submitted and/or less than 9 were submitted on time.
Board Member Training	Percentage of board members that have completed the mandatory online board member training. • "No Findings": 80% or more completed training • "Operational Guidance": 60-79.9% completed training • "Corrective Action": <60 % completed training

CRITERION	DESCRIPTION
Financial	
Adjusted Net Income	The Adjusted Net Income criterion calculation starts with an LHA's Net Income and subtracts Depreciation, GASB 45 (Retirement Costs), GASB 68 (Retirement Costs), Extraordinary Maintenance (maintenance expense outside of routine/ordinary expenses), and Equipment Purchases – Non Capitalized. This Adjusted Net Income amount is then divided by the Total Expenses of the LHA. If this Adjusted Net Income amount is positive, it means underspending and if it is negative it means overspending. Underspending Rating: • "No Findings": 0 to 9.9% • "Operational Guidance": 10 to 14.9% • "Corrective Action": 15% or higher
	Overspending Rating: • "No Findings": 0 to -4.9% • "Operational Guidance": -5% to -9.9% • "Corrective Action": -10% or below
Operating Reserves	Current Operating Reserve as a percentage of total maximum reserve level. Appropriate reserve level is buffer against any unforeseen events or expenditures. "No Findings":35%+ of maximum operating reserve "Operational Guidance": 20% to 34.9% of maximum operating reserve "Corrective Action": <20% of maximum operating reserve
Capital Planning	
Capital Improvement Plan (CIP) Submitted	Housing authorities are required to submit a five-year capital plan every year. • "No Findings" =Submitted on time • "Operational Guidance" =Up to 45 days late • "Corrective Action" =More than 45 days late
Capital Spending	Under the Formula Funding Program (FF), authorities receive undesignated funds to spend on projects in their Capital Improvement Plan. They are rated on the percentage of available funds they have spent over a three-year period • "No Findings" = at least 80% • "Operational Guidance" = At least 50% • "Corrective Action" = Less than 50%

CRITERION	DESCRIPTION
Health & Safety	
Health & safety violations	DHCD has observed conditions at the LHA's developments and reported health and safety violations. The LHA has certified the number of corrected violations in each category.
Facility Management - Inspections	
Unit Inspections Conducted	Housing authorities are required to conduct inspections of all their occupied units at least once a year • "No Findings": 100 % of sampled units had inspections conducted once during the year • "Corrective Action": Fewer than 100% of sample units were inspected during the year
Inspections Report	Housing authorities are required to note all of the deficiencies found during inspections • "No Findings": 100 % of deficiencies are noted on inspection report • "Corrective Action": Fewer than 100% of deficiencies are noted in inspection report
Inspection Work Order	Housing authorities are required to generate work orders for all deficiencies noted during inspections • "No Findings": 100 % of deficiencies noted on inspection reports generated work orders • "Corrective Action": Fewer than 100% of deficiencies noted on inspection reports generated work orders
Work Order System	Work order system identifies, tracks, and can produce reports for inspection work orders. • "No Findings": Inspection work orders are identified, tracked, and reportable • "Operational Guidance": Inspection work orders are not identified, and/or tracked, and/or reportable
Inspections Work Orders Completed	Inspection work orders were completed within 30 calendar days from the date of inspection, OR if cannot be completed within 30 calendar days, are added to the Deferred Maintenance Plan or included in the Capital Improvement Plan in the case of qualifying capital repairs (unless health/safety issue). • "No Findings": Sampled inspection work orders were completed within 30 days of inspection date or added to deferred maintenance plan and/or CIP • "Operational Guidance": Sampled inspection work orders were completed within 31 to 45 calendar days of inspection date and not added to deferred maintenance plan or CIP • "Corrective Action": Sampled inspection work orders were completed in over 45 calendar days of inspection date

CRITERION	DESCRIPTION
Facility Management	
– Work Order System	
Emergency Work Orders Properly Defined	 Emergency work orders should be defined per Property Management Guide, identified, tracked, reportable. "No Findings": Emergency work orders defined per Property Management Guide, identified, tracked, reportable "Operational Guidance": Emergency work orders are not defined per Property Management Guide, and/or identified, and/or tracked, and/or reportable
Emergency Work Orders Initiation	Emergency work orders should be initiated within 24 to 48 hours. • "No Findings": Emergency work orders initiated within 24-48 hours • "Corrective Action": Emergency work orders not initiated within 24-48 hours
Vacancy Work Orders	Vacancy work orders should be identified, tracked and reportable. • "No Findings": Vacancy work orders identified, tracked AND reportable • "Corrective Action": Vacancy work orders are not identified, and/or tracked, and/or reportable
Vacancy Work Orders Completed	Vacancy work orders should be completed within 30 calendar days or if not completed within that timeframe, LHA has a waiver. • "No Findings": Vacancy work orders are completed within 30 calendar days or if not completed within timeframe, LHA has a waiver • "Operational Guidance": Vacancy work orders completed within 31-60 calendar days • "Corrective Action": Vacancy work orders completed 61+ calendar days
Preventive Maintenance Program	Housing authorities are required to maintain a comprehensive preventive maintenance program in which preventive work orders are identified, tracked, and reportable. • "No Findings": A comprehensive preventive maintenance program exists and work orders are identified, tracked and reportable • "Corrective Action": A comprehensive preventive maintenance program does not exist OR work orders are not identified and/or tracked and/or reportable
Routine Work Orders	Routine work orders should be identified, tracked, reportable and completed regularly. • "No Findings": Routine work orders identified, tracked, reportable and completed regularly • "Operational Guidance": Routine work orders are not identified, and/or tracked and/or reportable, and/or completed regularly

CRITERION	DESCRIPTION
Requested Work Orders	Requested work orders should be identified, tracked and reportable. • "No Findings": Requested work orders identified, tracked, reportable and completed regularly • "Operational Guidance": Requested work orders are not identified and/or tracked and/or reportable, and or completed regularly
Requested Work Orders Completion	Requested work orders should be completed in 14 calendar days from the date of tenant request or if not completed within that timeframe (and not a health or safety issue), the task should be added and completed in a timely manner as a part of the Deferred Maintenance Plan and/or CIP. • "No Findings": Requested work orders are completed within 14 calendar days of tenant request OR added to deferred maintenance plan and/or CIP • "Operational Guidance": Requested work orders are completed within 15-30 calendar days from the date of tenant request • "Corrective Action": Requested work orders are completed in over 30 calendar days from the date of tenant request OR not completed
Emergency Response System	Housing authorities should have a 24 Hour Emergency Response System and distribute Emergency Definition to Residents, Staff, and Answering Service (if applicable). • "No Findings": A 24-hour system for responding to emergencies exists AND definitions of emergencies have been distributed to staff, residents and answering service, if applicable • "Operational Guidance": System exists, but no definition has been distributed • "Corrective Action": Neither a system nor distributed definitions exist

Policies

The following policies are currently in force at the Hatfield Housing Authority:

Policy	Last Ratified by Board Vote	Notes
*Rent Collection Policy	06/07/2019	
*Personnel Policy	08/20/2019	
*Capitalization Policy	05/19/2020	Provisionally approved, Formal
*Procurement Policy	05/19/2020	Provisionally approved, Formal
*Grievance Policy	05/19/2020	Provisionally approved, Formal
Community Room Use	02/19/2020	Under the approval of the Tena
Maintenance and Other Charges	06/18/2019	
Parking	02/19/2020	Under the approval of the Tena
Pet Policy	10/01/1995	in line with DHCD's institutio
Other – Define in the 'Notes' column	05/21/2019	Laundry Fund Accounting and Ex

^{*} Starred policies are required by DHCD. Policies without a "Latest Revision" date are not yet in force.

The list of policies has been provided by the LHA and has not been verified by DHCD.

Waivers

AP-2021-Hatfield Housing Authorit-00043 has no current waivers from the regulations of the Department of Housing and Community Development (DHCD).

Glossary

ADA: Americans with Disabilities Act. Often used as shorthand for accessibility related issues or improvements.

AHVP: Alternative Housing Voucher Program

Alternative Housing Voucher Program provides rental vouchers to disabled applicants who are not elderly and who have been determined eligible for Chapter 667 (elderly and disabled) housing.

Allowable Non-Utility Expense Level (ANUEL) is the amount of non-utility expense allowed for each local housing authority based upon the type(s) of housing programs administered.

ANUEL: Allowable Non-Utility Expense Level

AP: Annual Plan

Annual Plan: A document prepared by each Local Housing Authority, incorporating the Capital Improvement Plan (CIP), Maintenance and Repair Plan, Budget, responses to the Performance Management Review, and other elements.

Cap Share is the amount of Formula Funding spending approved by DHCD for each year.

Capital Funds: Funds provided by DHCD to an LHA for the modernization and preservation of state-aided public housing, including Formula Funds and Special Capital Funds.

Capital Needs Assessment, similar to the CIP, often used for developments in the Section 8 New Construction/Substantial Rehabilitation program. Such developments are generally not eligible for state capital funds and therefore do not participate in the CIP process. However, to track their ongoing capital needs and plan for construction projects to address those needs, they often conduct a CNA to determine when building systems will wear out and need to be replaced, and what replacement will cost, so they can plan the ensure that the necessary funding will be available

Capital Projects are projects that add significant value to an asset or replace building systems or components. Project cost must be greater than \$1000.

CIMS is a web-based software system used for creating CIP's and Annual Plans. For the CIP, the CIMS program allows the LHA to prioritize, select and schedule projects, assign funding sources and direct project spending to specific fiscal years to create a CIP that is consistent with the LHA's FF award amount and FF cap shares, plus any additional funding resources the LHA has identified. The LHA submits its CIP and DHCD conducts its review of the LHA's CIP in CIMS. For the Annual Plan CIMS imports data from other DHCD systems and combines that with data entered by the LHA.

CIP: A Capital Improvement Plan (CIP) is a five (5) year plan which identifies capital projects, provides a planning scope, schedule and budget for each capital project and identifies options for financing and implementing the plan. The contents of a CIP are limited to available resources. An approved CIP is required in order to receive Formula Funds.

CNA: Capital Needs Assessment

CPS is DHCD's transparent Web-based capital planning system that catalogues the condition of every building and site in the statewide public housing portfolio, providing LHAs with detailed technical information to make strategic long-term capital investments. It includes a Facility Condition Index (FCI) for every development that compares the value of expired components of a development relative to its replacement cost.

Deferred Maintenance is maintenance, upgrades, or repairs that are deferred to a future budget cycle or postponed for some other reason. Sometimes it is referred to as extraordinary maintenance.

Deficit housing authority: a housing authority whose income (mainly from rent) does not cover all its normal operating costs in its approved operating budget, and which therefore operates at a deficit and requires operating subsidy from DHCD.

DHCD: Massachusetts Department of Housing & Community Development

Extraordinary Maintenance: see the description for budget line 4610 in the Explanation of Budget Accounts in the Budget Section of this Annual Plan.

FF: Formula Funding

Formula Funding is state bond funding allocated to each LHA according to the condition (needs) of its portfolio in comparison to the entire state-aided public housing portfolio.

FYE: Fiscal Year End

HHA Administrative Fee is the fee paid to an HHA from the RCAT Program budget.

HHA: Host Housing Authority for the RCAT program.

Host Housing Authority (HHA). An LHA selected by the Department to employ and oversee an RCAT.

HUD: U.S. Department of Housing and Urban Development

LHA: Local Housing Authority

LTO: Local Tenants Organization

Management and Occupancy Report: This is an annual HUD review process that is used to evaluate the performance of developments in various HUD housing programs, including the Section 8 New Construction/Substantial Rehabilitation program, which some LHAs operate. It is similar to the state PMR process in that it evaluates LHA performance on variety of financial, housing quality, and other standards

Massachusetts Rental Voucher Program (MRVP) is a state-funded program that provides rental subsidies to low-income families and individuals.

MOR: Management and Occupancy Report

MRVP: Massachusetts Rental V DHCD's annual review of each housing authority's performance. It pulls together data on the authority's occupancy rates, tenant accounts receivables, accounts payable, budget variance, operating reserve, capital improvement plan submission, capital spending, annual inspections and work order and maintenance systems to identify and address areas of strength and areas for development. Its goal is to allow DHCD and the LHA to

take a deep dive into the data, lift up best practices, and work together towards improving operations oucher Program.

Performance Management Review (PMR):

PMR: Performance Management Review

RCAT: Regional Capital Assistance Team

Regional Capital Assistance Team: One of three organizations employed at HHAs designated by the Department to carry out the RCAT Program.

Sec.8 NC/SR (or S8NCSR): Section 8 New Construction and Substantial Rehabilitation

- Section 8 New Construction and Substantial Rehabilitation (Sec.8 NC/SR): This term refers to a federal HUD housing program operated at a small number of state public housing developments whose construction was funded by state grants, but whose ongoing operating costs are supported by project-based subsidies from HUD's federal Section 8 program, rather than from state public housing operating funds..
- **Special Awards**: In addition to allocations to each LHA, DHCD has created limited set aside funds to provide for extreme emergency or code compliance needs which are beyond the capacity of an LHA's current FF balance.
- **Surplus housing authority:** a housing authority whose income (mainly from rent) covers all its normal operating costs in its approved operating budget, and which therefore operates at a surplus and does not require operating subsidy from DHCD.

April 28, 2020 Sec. 8.1 - Glossary Page 3 of 3

Attachments

The following items have been uploaded as attachments to this Annual Plan.

- Tenant Satisfaction Survey 667 Program
- Performance Management Review

HATFIELD HOUSING AUTHORITY

Chapter 667 Housing Summary Fall 2016

The Center for Survey Research at the University of Massachusetts Boston sent surveys to 9624 housing units (Chapter 667) in Massachusetts in the fall of 2016. 5511 residents responded.

Surveys were sent to **42** housing units (Chapter 667) in the **Hatfield Housing Authority**. **28** surveys were completed.

This report provides some information about how the residents from the **Hatfield Housing Authority** who answered the survey responded. It compares answers to those from the entire state and to those from small LHAs in Western Massachusetts. These small LHAs in Western Massachusetts include: Brimfield, East Longmeadow, Hatfield, Holyoke, Lee, Ludlow, Montague, Orange, Palmer, Shelburne, Southwick, and Williamstown.

Communication

Residents in Ch. 667 housing were asked about how they interacted with the Hatfield Housing Authority in the last 12 months. The table below shows what percentage of residents said they did each of the following:

	Hatfield Housing Authority	Small LHAs in Western MA*	Entire State
Contacted management about a problem or concern	79%	76%	76%
Felt they were usually or always treated with courtesy and respect when they contacted management	73%	91%	88%
Saw the Capital Improvement Plan	57%	31%	31%
Saw the Operating Budget	29%	17%	17%
Knew the Executive Director held a meeting with residents	75%	61%	53%

^{*} Small LHAs in Western Massachusetts include: Brimfield, East Longmeadow, Hatfield, Holyoke, Lee, Ludlow, Montague, Orange, Palmer, Shelburne, Southwick, and Williamstown.

Services and Programs

57% of the Hatfield Housing Authority residents in Ch. 667 who responded to the survey said they would be interested in services and programs. Here are the services and programs residents said they would be most interested in participating in:

	Hatfield Housing Authority	Small LHAs in Western MA	Entire State
Job training programs	0%	4%	6%
Money management programs (budgeting, taxes, income building)	4%	11%	9%
Children's programs (tutoring, childcare, afterschool programs)	4%	1%	2%
Health and Medical Services (visiting nurse, meal programs)	39%	37%	35%
Adult Education (GED, ESL, educational counseling)	7%	7%	11%

Maintenance and Repair

• Who had problems? Over one-tenth of respondents had a problem with their heating and about one-third had a plumbing problem in the last 12 months.

	Hatfield Housing Authority	Small LHAs in Western MA	Entire State
Had a heating problem.	14%	18%	20%
Had a problem with water or plumbing	36%	46%	48%

• Heating Problems

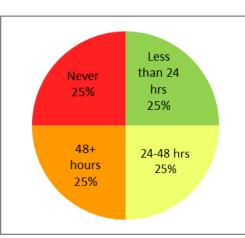
How many times did residents have heating problems?

The charts below shows how many times respondents had heat problems in the last 12 months. The green part of the bars shows what percentage of residents did not have the problem at all. The yellow shows who had the problem one time. The orange shows those who had the problem 2-3 times. And the red shows those who had the problem 4 or more times in the last 12 months.

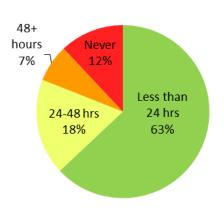


How long did it take to fix the heating problems? For those respondents who had problems, we asked how long it usually took for the problems to be fixed – less than 24 hours, 24 - 48 hours, more than 48 hours, or never fixed.

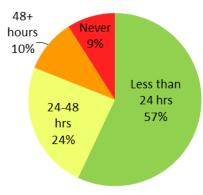








Entire State



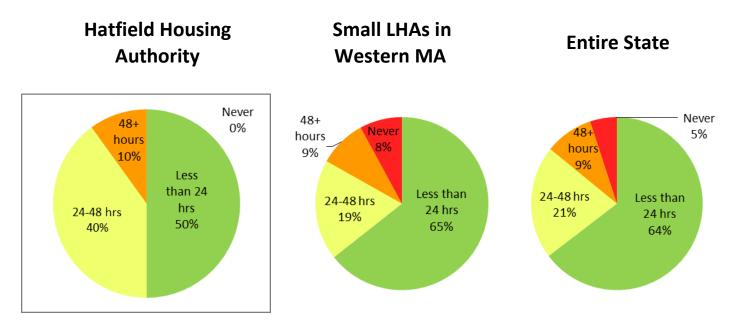
• Water or Plumbing Problems

How many times did residents have problems with their water or plumbing?

The charts below shows how many times respondents had water or plumbing problems in the last 12 months. The green part of the bars shows what percentage of residents did not have the problem at all. The yellow shows who had the problem one time. The orange shows those who had the problem 2-3 times. And the red shows those who had the problem 4 or more times in the last 12 months.

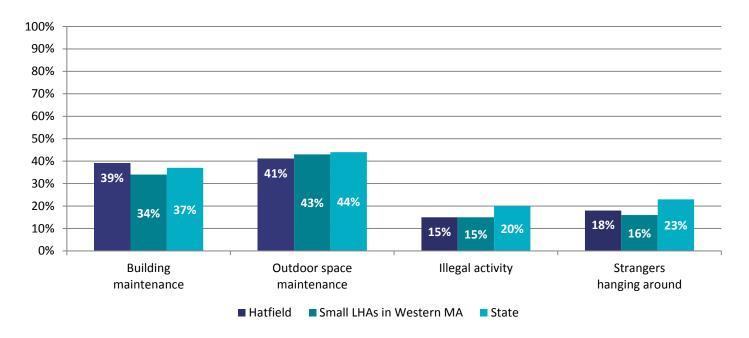


How long did it take to fix the water or plumbing problems? For those respondents who had problems, we asked how long it usually took for the problems to be fixed – less than 24 hours, 24 - 48 hours, more than 48 hours, or never fixed.



• What other problems did respondents have? Respondents were asked how often they had problems with: building maintenance (such as clean halls and stairways and having lights and elevators that work), outdoor space maintenance (such as litter removal and clear walk ways), illegal activity in the development, and strangers hanging around who should not be there. The chart below shows what percentage of respondents said that they "always" or "sometimes" had this problem in the last 12 months.

Respondents who "always" or "sometimes" had problems with....



Safety

Respondents were asked how safe they felt in their building and going outside alone. The chart below shows what percentage of people said they felt "very safe" or "mostly" safe.

Respondents who felt "very safe" or "mostly safe"

