### Overview and Certification

# Burlington Housing Authority Annual Plan for Fiscal Year 2021 For State-Aided Public Housing

The Annual Plan is a document compiled by housing authority staff in advance of each new fiscal year. The plan serves as both a tool for the Local Housing Authority (LHA) to reflect upon the prior fiscal year, and as an opportunity to develop a clear and transparent plan that builds on successes, identifies needs, and corrects any issues that have arisen in prior years. Additionally, the Annual Plan is an important tool for tenants, who may use the document to better understand the operations and needs of their housing authority, advocate for changes to policies and procedures, access data about the housing authority, and participate in their housing authority's governance.

In addition to the physical document, the Annual Plan is also a process of public engagement. Throughout the Annual Plan process, the LHA executive director or their designee will be expected to review the Plan with any Local Tenant Organizations (LTO's) and Resident Advisory Board (RAB) before the LHA presents the plan to the Board; make a draft available for review to all residents and the general public; post on the website and make a copy available to each LTO at least 30 business days before the public hearing; hold a hearing on the document; and collect, integrate, and report back on substantive comments. Additionally, the Local Housing Authority Board of Commissioners will read, offer recommendations, and approve the Annual Plan in advance of its submission to DHCD.

The law that mandates the Annual Plan is An Act Relative to Local Housing Authorities, Massachusetts General Laws, Chapter 121B Section 28A. The regulation that expands upon Section 28A is 760 CMR 4.16. The regulations that address Local Tenant Organization (LTO) and resident participation in the Annual Plan are 760 CMR 6.09 (3)(h) and 760 CMR 6.09(4)(a)(4).

The Burlington Housing Authority's Annual Plan for their 2021 fiscal year includes the following components:

- 1. Overview and Certification
- 2. Capital Improvement Plan (CIP)
- 3. Maintenance and Repair Plan
- 4. Operating Budget
- 5. Narrative responses to Performance Management Review (PMR) findings
- 6. Policies
- 7. Waivers
- 8. Glossary
- 9. Other Elements
  - a. Public Hearing Comments
  - b. Cover sheet for tenant satisfaction surveys
  - c. Tenant Satisfaction Survey COMBO
  - d. Performance Management Review.

### **Overview and Certification**

### **State-Aided Public Housing Developments**

The following table identifies the state-aided public housing units with developments of more than 8 units listed separately. Units in developments of 8 or fewer units are aggregated as noted. Units that the LHA provides to assist clients of the Department of Mental Health (DMH), the Department of Developmental Services (DDS), or other agencies are also aggregated separately.

Dev No	Туре	Development Name	Num Bldgs	Year Built	Dwelling Units
667-01	Elderly	BIRCHCREST ARMS 667-01	5	1968	40
667-02	Elderly	TOWER HILL APARTMENTS 667-02	1	1980	65
	Family	Family units in smaller developments	2		2
Total			8		107

### **Federally Assisted Developments**

Burlington Housing Authority also manages Federally-assisted public housing developments and/or federal rental subsidy vouchers serving 93 households.

### **LHA Central Office**

Burlington Housing Authority
15 Birchcrest Street, Burlington, MA, 01803
Anne-Marie Moglia, Executive Director

Phone: 781-272-7786

Email: amoglia@burlingtonhama.org

### **LHA Board of Commissioners**

	<u>Role</u>	<u>Category</u>	<u>From</u>	<u>To</u>
Brian Curtin	Member		07/01/2020	05/01/2021
Albert Fay	Chair	State Appointee	07/12/2014	07/12/2019
Bernice Ferguson	Member		06/01/2016	06/01/2021
Richard Howard	Vice-Chair		06/01/2019	06/01/2024
Angela Wells Bean	Member		04/14/2018	04/14/2023

### **Plan History**

The following required actions have taken place on the dates indicated.

REQ	UIREMENT	DATE
		COMPLETED
A.	Advertise the public hearing on the LHA website.	07/17/2020
В.	Advertise the public hearing in public postings.	07/17/2020
C.	Notify all LTO's of the hearing and provide access to the	NI/A
	Proposed Annual Plan.	N/A
D.	Post draft AP for tenant and public viewing.	07/17/2020
E.	Hold quarterly meeting with LTO to review the draft AP. (Must	NI/A
	occur before the LHA Board reviews the Annual Plan.)	N/A
F.	Annual Plan Hearing. Hosted by the LHA Board, with a quorum	00/02/2020
	of members present.	09/03/2020
G.	Executive Director presents the Annual Plan to the Board.	10/08/2020
H.	Board votes to approve the AP.	10/08/2020

### Certification

### CERTIFICATION FOR SUBMISSION OF THE ANNUAL PLAN

I, Anne-Marie Moglia, Executive Director of the Burlington Housing Authority, certify on behalf of the Housing Authority that: a) the above actions all took place on the dates listed above; b) all facts and information contained in this Annual Plan are true, correct and complete to the best of my knowledge and belief and c) that the Annual Plan was prepared in accordance with and meets the requirements of the regulations at 760 CMR 4.16 and 6.09.

Date of certification: 10/20/2020

### Annual Plan 2021

Prepared for Submittal to DHCD

### **Overview and Certification**

This Annual Plan (AP) will be reviewed by the Department of Housing and Community Development (DHCD) following the public comment period, the public hearing, and LHA Board approval.

# Annual Plan Capital Improvement Plan (CIP)

### **Capital Improvement Plan**

### **DHCD Description of CIPs:**

The Capital Improvement Plan (CIP) is a five year plan which identifies capital projects, provides a planning scope, schedule and budget for each capital project and identifies options for financing and implementing the plan. The CIP identifies anticipated spending for each Department of Housing and Community Development (DHCD) fiscal year (July 1 to June 30) based on the project schedules.

Local Housing Authorities (LHAs) receive yearly awards from DHCD (Formula Funding Awards) which they target to their most urgent capital needs in their CIP. They may also receive special awards from DHCD for specific projects which meet specific criteria. Special awards may be given for certain emergency, regulation compliance, energy and water conservation, and other projects. The first three years of the CIP are based on actual awards made to the LHA, while years four and five are based on estimated planning amounts, not actual awards.

LHAs may sometimes secure other sources of funding and assistance that you will note in their CIP, such as: Community Preservation Act (CPA) funding, Community Development Block Grant (CDBG) funding, Local Affordable Housing Trust Funds (AHTF), HOME grants, income from leasing a cell tower on their property, savings from net meter credit contracts with solar developers, utility rebates and contracted work from utility providers, and Sheriff's Department work crews. However, not all of these funding sources are available every year, or in all communities.

The CIP includes the following parts:

- A table of available funding sources and amounts
- A list of planned capital projects showing spending per fiscal year
- A table showing special awards and other funding for targeted projects, if any, which supplements Formula Funding awarded to the LHA
- A 'narrative' with a variety of additional information.

### **Annual Plan**

### **Capital Improvement Plan (CIP)**

### Aggregate Funding Available for Projects in the First Three Years of the CIP:

Category of Funds	Allocation	Planned	Description
		Spending	
Balance of Formula	\$270,619.19		Total of all FF awards minus prior FF
Funding (FF)			spending
LHA Emergency Reserve	\$27,061.92		Amount to reserve for emergencies
Net FF Funds (First 3	\$243,557.27	\$227,836.39	Funds to plan & amount actually planned
Years of the CIP)			in the first 3 years of the CIP
ADA Set-aside	\$1,894.04	\$1,894.04	Accessibility projects
DMH Set-aside	\$0.00	\$0.00	Dept. of Mental Health facility
DDS Set-aside	\$0.00	\$0.00	Dept. of Developmental Services facility
Unrestricted Formula	\$241,663.23	\$225,942.35	Funds awarded by DHCD to be used on
Funding (FF)	<b>7</b> - 1 - <b>7</b> - 1 - 1	<b>,</b> ,	projects selected by the LHA and
			approved by DHCD.
Special DHCD Funding	\$0.00	\$0.00	Targeted awards from DHCD
Community Development	\$0.00	\$0.00	Federal funds awarded by a city
Block Grant (CDBG) Funds	·		or town for specific projects.
Community Preservation	\$0.00	\$0.00	Community Preservation Act funds awarded
Act (CPA) Funds	·		by a city of town for specific projects.
Operating Reserve(OR) Funds	\$28,332.10	\$28,332.10	Funds from the LHA's operating budget.
Other Funds	\$10,000.00	\$10,000.00	Funds other than those in the above
	, 13,333196	<del>+ - 0,000.00</del>	categories. See explanation below.
Total funds and	\$281,889.37	\$266,168.49	Total of all anticipated funding available
planned spending	Ψ201,003.37	7200,100.43	for planned projects and the total of
			planned spending.

### Annual Plan

### Capital Improvement Plan (CIP)

### **CIP Definitions:**

**ADA Set-aside** is funding allocated within the Formula Funding (FF) for use on projects that improve accessibility for people with disabilities. 10% of FF awards are designated for this purpose.

**Available State Bond Funding** is the amount of State Bond Funding available to the LHA for the first three years of the CIP. It is calculated by totaling all of FF and Special Awards granted to the LHA through the end of the third year of the plan and subtracting the amount of these funds spent prior to July 1 of the first year of the plan.

**Amount spent prior to the plan** is the total amount of Formula Funding (FF) and Special Awards spent prior to July 1 of the first year of the plan.

**Capital project** is a project that adds significant value to an asset or replaces building systems or components. Project cost must be greater than \$1000.

CDBG stands for Community Development Block Grant, a potential source of project funds.

**CPA** stands for Community Preservation Act, a potential source of project funds.

**CapHub Project Number** is the number given to projects entered into DHCD's project management system known as CapHub.

**DMH Set-aside** is funding allocated within the Formula Funding (FF) for use on facilities leased to the Department of Mental Health (DMH) program vendors, if any exist at this LHA.

**DDS Set-aside** is funding allocated within the Formula Funding (FF) for use on facilities leased to the Department of Developmental Services (DDS) program vendors, if any exist at this LHA.

**Formula Funding** (FF) is an allocation of state bond funds to each LHA according to the condition (needs) of its portfolio in comparison to the entire state-aided public housing portfolio.

**Operating Reserve** is an account, funded from the LHA operating budget, primarily used for unexpected operating costs, including certain extraordinary maintenance or capital projects.

**Other Funds** could include other funding by the city or town or from other sources.

**Special Awards** are DHCD awards targeted to specific projects. Award programs include funds for emergencies beyond what an LHA can fund, for complying with regulatory requirements, for projects that will save water or energy use, and various other programs the department may run from time to time.

Total Cost is the sum of investigation, design, administration, permitting, and construction costs for a project

**Unrestricted Formula Funding (FF)** is money awarded to the LHA by DHCD under the Formula Funding program other than amounts set aside (restricted) for accessibility improvements or for facilities operated by DMH or DDS.

# Annual Plan Capital Improvement Plan (CIP)

### **Regional Capital Assistance Team**

Burlington Housing Authority participates in the Regional Capital Assistance Team (RCAT) program and project implementation responsibilities are as follows:

o For projects with construction cost under \$10,000, the LHA has the sole responsibility to initiate, implement and manage the project. RCAT offers technical assistance upon request.

o For projects with construction cost between \$10,000 and \$100,000 the RCAT will have lead responsibility to initiate, implement and manage the project with both DHCD and LHA involvement and oversight throughout the process. For projects in this range, the LHA will work with the RCAT Project Manager who will contact the LHA to initiate projects.

o For projects with construction cost over \$100,000, or projects below that threshold that are complex or have a subsequent phase that exceeds \$100,000 construction cost, DHCD will take the lead and draft a WO or RFS to hire a designer to prepare plans and specs. RCAT will not be involved in the implementation of projects in this range and the LHA will continue to work directly with the DHCD Project Manager and DHCD design staff.

### **Annual Plan**

### **Capital Improvement Plan (CIP)**

Formula Funding and Special DHCD Award Planned Spending - Other funding not included

Cap Hub Project Number	Project Name	Development(s)	Total Cost	Amount Spent Prior to Plan	fy2021 Spent	fy2021 Planned	fy2022	fy2023	fy2024	fy2025
048037	FF: Kitchen remodel, complete (10 units).	BIRCHCREST ARMS 667-01	\$88,858	\$88,858	\$0	\$0	\$0	\$0	\$0	\$0
048041	FF: Kitchen remodel, Bldg B	BIRCHCREST ARMS 667-01	\$114,014	\$101,178	\$450	\$12,837	\$0	\$0	\$0	\$0
048042	FF: Paint Exterior of Buildings	BIRCHCREST ARMS 667-01	\$131,732	\$47,144	\$0	\$34,588	\$0	\$0	\$0	\$0
048044	Window Replacement	GEDICK STREET 705-01	\$20,378	\$0	\$0	\$1,895	\$0	\$0	\$0	\$0
	ADA barrier free shower install	BIRCHCREST ARMS 667-01	\$9,850	\$0	\$0	\$0	\$0	\$0	\$0	\$0
048046	Covid-19 Office Adaptation Vestibule extension	BIRCHCREST ARMS 667-01	\$10,000	\$0	\$0	\$0	\$0	\$0	\$0	\$0
•	Kitchen remodel, Bldg C, D	BIRCHCREST ARMS 667-01	\$170,488	\$0	\$0	\$0	\$0	\$0	\$0	\$124,289
•	Roof Replacement	TOWER HILL APARTMENTS 667-02	\$242,503	\$0	\$0	\$0	\$0	\$178,518	\$63,986	\$0
TOTALS			\$787,822	\$237,180	\$450	\$49,319	\$0	\$178,518	\$63,986	\$124,289

### **Annual Plan**

### **Capital Improvement Plan (CIP)**

### FUNDS IN ADDITION TO ANNUAL FORMULA FUNDING AWARD

Cap Hub	Project Name	DHCD Special	· · · · · · · · · · · · · · · · · · ·							
Project Number		Award Comment	Emergency Reserve	Compliance Reserve	Sustain- ability	Special Awards	CDBG	СРА	Operating Reserve	Other Funds
048042	FF: Paint Exterior of Buildings		\$0	\$0	\$0	\$0	\$0	\$0	\$50,000	\$0
048044	Window Replacement		\$0	\$0	\$0	\$0	\$0	\$0	\$18,484	\$0
048045	ADA barrier free		\$0	\$0	\$0	\$0	\$0	\$0	\$9,850	\$0
048046	Covid-19 Office Adaptation Vestibule	Covid-19 office adaptation	\$0	\$0	\$0	\$0	\$0	\$0	\$0	\$10,000
TOTALS	extension		\$0	\$0	\$0	\$0	\$0	\$0	\$78,334	\$10,000

# Annual Plan Capital Improvement Plan

Prepared for Submittal to DHCD

### **Capital Improvement Plan (CIP) Narrative**

### **Including Requests to DHCD & Supporting Statements**

### 1. Request for increased spending flexibility.

DHCD designates a spending target (cap share) and an allowable spending range for each year of the CIP. A Housing Authority may request to shift the cap shares of the first three years in order to increase scheduling flexibility. A CIP utilizing this flexibility is called an Alternate CIP. The total spending over three years and over five years must continue to meet the limits set by DHCD. DHCD will approve an Alternate CIP only with acceptable justification and only if funding is available.

Burlington Housing Authority has submitted an Alternate CIP with the following justification:

 The TDC for a proposed project exceeds the Cap Share for a single year and it doesn't make sense to spread it

Roof replacement funding spread exceeds cap. Requesting pull ahead prior to FY23 since currently roof is having issues.

### 2. Request for additional funding.

A Housing Authority may request additional funding from DHCD for projects that qualify as emergencies, required legal compliance upgrades, or sustainability improvements.

Burlington Housing Authority has not requested additional funding.

### 3. Overall goals of the Housing Authority's CIP

The overall goals of the BHA are to remain fully occupied and increase our focus on emergency preparedness.

### 4. Changes from the Housing Authority's previous CIP

Every new CIP differs from the previous CIP because projects have been completed and a new year has been added with new projects. These changes and other significant changes to the content of the CIP are highlighted below:

Roof Replacement has been puled ahead due to ongoing leak repairs and issues.

### 5. Requirements of previous CIP approval

There were no special conditions attached to the approval of our previous CIP.

### 6. Quarterly capital reports

Our most recent quarterly capital report (form 80 and 90) was submitted on 03/31/2020.

# Annual Plan Capital Improvement Plan

Prepared for Submittal to DHCD

### 7. Capital Planning System (CPS) updates

Our CPS facility data has been updated with current condition information, including changes resulting from projects completed in the past year, as of 06/25/2020.

### 8. Project priorities

All the projects in our CIP are high priority (Priority 1 and 2 projects).

### 9. High priority deficiencies

We have not been able to include all of our high priority (CPS priority 1 and 2) projects in our CIP:

We will address these items as funds become available.

### 10. Accessibility

We have identified the following accessibility deficiencies in our portfolio:

Bathrooms in 667 H units. We will address these as units become vacant.

We have incorporated the following projects in our CIP to address accessibility deficiencies: to be submitted in future revisions as units become vacant.

### 11. Special needs development

Burlington Housing Authority does not have a special needs (167 or 689 programs) development.

### 12. Energy and water consumption

Our 12 most recent monthly energy reports are for months 6/2019 to 5/2020.

The following table lists the DHCD thresholds for Per Unit Monthly (PUM) expense for electricity, natural gas, oil, and water use and the developments at the Housing Authority that have expenses in excess of the thresholds, if any.

	Electric	Gas	Oil	Water
	PUM > Threshold	PUM > Threshold	PUM > Threshold	PUM > Threshold
Threshold PUM:	\$100	\$80	\$50	\$60

667-01

Fully electric 667 has proven difficult to keep costs down.....

# Annual Plan Capital Improvement Plan

Prepared for Submittal to DHCD

### 13. Energy or water saving initiatives

Burlington Housing Authority is not currently pursuing any energy or water-saving audits or grants that could affect CIP project scope, costs or timing of projects.

AP-2021-Burlington Housing Author-00097 had an energy audit under the Low-Income Energy Affordability Network (LEAN) program on 07/01/2018

### 14. Vacancy rate

Our unadjusted vacancy rate reported to DHCD is as follows. (The unadjusted vacancy rate captured in these figures is the percentage of ALL housing units that are vacant, including both offline units being used for other purposes and units with DHCD vacancy waivers.)

0% c. 667 (DHCD Goal 2%)

0% c. 200 (DHCD Goal 2%)

0% c. 705 (DHCD Goal 2%)

### 15. Vacancies

Burlington Housing Authority has no units listed as vacant, proposed to be vacant, or at risk of becoming vacant.

### 16. Other comments

If possible please issue FISH# for roof replacement as roof is experiencing leak problems.

### Maintenance and Repair Plan

### **Maintenance Objective**

The goal of good property maintenance at a public housing authority is to serve the residents by assuring that the homes in which they live are decent, safe, and sanitary.

### **About This Maintenance and Repair Plan**

This Maintenance & Repair Plan consists of several subsections describing maintenance systems followed by charts showing typical preventive maintenance, routine maintenance, and unit inspection tasks and schedules. These subsections are:

- a. Classification and Prioritization of Maintenance Tasks Defines and prioritizes types of work to be accomplished by maintenance staff and vendors. Explains how the housing authority is expected to respond to work orders (tasks or requests) based on the work order classification.
- b. **Emergency Response System** Defines what constitutes an emergency and how to notify staff of an emergency.
- c. **Normal Maintenance Response System** How to contact the maintenance staff for a non-emergency request.
- d. **Work Order Management** Description of the housing authority's system for managing work orders (tasks and requests).
- e. **Maintenance Plan Narrative & Policy Statement** Self-assessment, basic information, and goals for the coming year, along with a description of the housing authority's maintenance program.
- f. **Preventive Maintenance Schedule** A listing and schedule of tasks designed to keep systems and equipment operating properly, to extend the life these systems and equipment, and to avoid unexpected breakdowns.
- g. **Routine Maintenance Schedule** A listing and schedule of ordinary maintenance tasks such as mopping, mowing, raking, and trash collection required to keep the facilities in good condition.
- h. **Unit Inspections** Scheduling of annual unit inspections.

### **Classification and Prioritization of Maintenance Tasks**

Maintenance items are tracked as "work orders" and are classified in the following categories. They are prioritized in the order listed. The following classifications and prioritization are required by the Department of Housing and Community Development (DHCD).

- I. **Emergencies** Emergencies are only those conditions which are **immediately threatening** to the life or safety of our residents, staff, or structures.
  - Goal: initiated with 24 to 48 hours.
- II. Vacancy Refurbishment Work necessary to make empty units ready for new tenants.
  - After emergencies, the refurbishment of vacancies for immediate re-occupancy
    has the highest priority for staff assignments. Everyday a unit is vacant is a day of
    lost rent.
  - Goal: vacancy work orders are completed within 30 calendar days or if not completed within that timeframe, LHA has a waiver.
- III. **Preventive Maintenance** Work which must be done to **preserve and extend the useful life** of various elements of your physical property and avoid emergency situations.
  - A thorough Preventive Maintenance Program and Schedule that deals with all elements of the physical property is provided later in the document.
  - The Preventive Maintenance Program is reviewed and updated annually and as new systems and facilities are installed.
- IV. **Programmed Maintenance** Work which is important and is completed to the greatest extent possible within time and budget constraints. Programmed maintenance is grouped and scheduled to make its completion as efficient as possible. Sources of programmed maintenance include:
  - Routine Work includes those tasks that need to be done on a regular basis to keep our physical property in good shape. (Mopping, Mowing, Raking, Trash, etc.)
  - Inspections are the other source of programmed maintenance.
    - o Inspections are visual and operational examinations of parts of our property to determine their condition.
    - o All dwelling units, buildings and sites must be inspected at least annually.
    - O Goal: Inspection-generated work orders are completed within 30 calendar days from the date of inspection, OR if cannot be completed within 30 calendar days, are added to the Deferred Maintenance Plan or the Capital Improvement Plan in the case of qualifying capital repairs (unless health/safety issue).
- V. **Requested Maintenance** Work which is requested by residents or others, does not fall into any category above, and should be accomplished as time and funds are available.
  - Requests from residents or others for maintenance work which does not fall into one of the other categories has the lowest priority for staff assignment.
  - Goal: Requested work orders are completed in 14 calendar days from the date
    of tenant request or if not completed within that timeframe (and not a health or
    safety issue), the task is added and completed in a timely manner as a part of
    the Deferred Maintenance Plan and/or CIP.

### **Emergency Request System**

For emergency requests call the numbers listed here. Qualifying emergency work requests are listed below.

METHOD	CONTACT INFO.	TIMES	
Call Answering Service	617-591-1053	Anytime office is closed or non-respo	
Call LHA at Phone Number	781-272-7786	Monday – Friday 9 AM to 2PM	

List of Emergencies - Emergencies are those conditions which are immediately threatening to the life or safety of our residents, staff, or structures. The following is a list of typical conditions that warrant an emergency response. If there is an emergency condition whether or not enumerated on this list please notify the office or answering service at the numbers listed above. If you have any questions regarding this list or other matters that may constitute an emergency, please contact the Burlington Housing Authority main office.

QUALIFYING EMERGENCY WORK REQUESTS
Fires of any kind (Call 911)
Gas leaks/ Gas odor (Call 911)
No electric power in unit
Electrical hazards, sparking outlets
Broken water pipes, flood
No water/ unsafe water
Sewer or toilet blockage
Roof leak
Lock outs
Door or window lock failure
No heat
No hot water
Snow or ice hazard condition
Dangerous structural defects
Inoperable smoke/CO detectors, beeping or chirping
Elevator stoppage or entrapment

### **Normal Maintenance Request Process**

Make normal (non-emergency) maintenance requests using the following methods:

METHOD	CONTACT INFO.	TIMES
Text Phone Number		
Call Answering Service		
Call Housing Authority Office	781-272-7786	Monday - Friday 9AM - 2PM, Can leave a
Submit Online at Website		
Email to Following Email	bha@burlingtonhama.org	Anytime
Other	amoglia@burlingtonhama.o	Anytime

### **Work Order Management**

A. DHCD review of this housing authority's operations shows that the authority uses the following system for tracking work orders:

Type of work order system:

Work order classification used:

Emergency	
Vacancy	
Preventative Maintenance	
Routine	
Inspections	
Tenant Requests	

B. We also track deferred maintenance tasks in our work order system.

C. Our work order process includes the following steps:

Step	Description	Checked steps are used by LHA
1	Maintenance Request taken/submitted per the standard procedures listed above for the Emergency Request System and the Normal Maintenance Request Process.	<b>V</b>
2	Maintenance Requests logged into the work system	<b>✓</b>
3	Work Orders generated	$\checkmark$
4	Work Orders assigned	<b>✓</b>
5	Work Orders tracked	$\checkmark$
6	Work Orders completed/closed out	<b>✓</b>
7	Maintenance Reports or Lists generated	<b>✓</b>

### Maintenance Plan Narrative

Following are Burlington Housing Authority's answers to questions posed by DHCD.

- A. Narrative Question #1: How would you assess your Maintenance Operations based on feedback you've received from staff, tenants, DHCD's Performance Management Review (PMR) & Agreed Upon Procedures (AUP), and any other sources?
  - The Burlington Housing Authority strives to complete all work orders in a timely fashion and takes great pride in the overall maintenance and upkeep of the property. The resident survey and comments received by the tenants are reflective of the efforts of the housing authority staff.
- B. Narrative Question #2: What changes have you made to maintenance operations in the past year?
  - The Burlington Housing Authority maintenance staff has begun using a tablet to access and complete work orders. Full-time maintenance staff cell phones have also been upgraded to smart phones. The increased use of technology facilitates efficiency of the authority. An inventory of stove/refrigerators has been taken and is being updated on an ongoing basis.
- C. Narrative Question #3: What are your maintenance goals for this coming year?
  - It is the goal of the Burlington Housing Authority to utilize a tablet to complete annual inspections in the upcoming year. Utilizing a tablet will increase both administrative and maintenance efficiency allowing for a decrease in the completion time of all work orders.

### D. Maintenance Budget Summary

The budget numbers shown below are for the consolidated budget only. They do not include values from supplemental budgets, if any.

	Total Regular Maintenance Budget	Extraordinary Maintenance Budget
Last Fiscal Year Budget	\$178,706.00	\$58,830.00
Last Fiscal Year Actual Spending	\$179,557.00	\$100,164.00
Current Fiscal Year Budget	\$193,950.00	\$77,900.00

### E. Unit Turnover Summary

# Turnovers Last Fiscal Year	7
Average time from date vacated to make Unit "Maintenance Ready"	22 days
Average time from date vacated to lease up of unit	33 days

### **Attachments**

These items have been prepared by the Burlington Housing Authority and appear on the following pages:

<u>Preventive Maintenance Schedule</u> - a table of preventive maintenance items showing specific tasks, who is responsible (staff or vendor), and the month(s) they are scheduled

<u>Deferred Maintenance Schedule</u> - a table of maintenance items which have been deferred due to lack of resources.

# BURLINGTON HOUSING AUTHORITY PREVENTIVE MAINTENANCE PROGRAM

Preventive maintenance is part of the planned or scheduled maintenance program of the Housing Authority. The purpose of the scheduled maintenance program is to allow the Authority to anticipate maintenance requirements and ensure the Authority can address them in the most cost-effective manner. It includes a schedule for the regular servicing of all systems. The preventive maintenance program focuses on the major systems that keep the properties operating. These systems include but may not be limited to heating and air conditioning, electrical, plumbing and life safety.

Preventive	ive Maintenance	nce Schedule and Checklist	dule	and C	hec	Klist								
LHA NAME: Burlington														
<b>Buildings &amp; Grounds Preventive Maintenance</b>														
Building Envelope														
TASK	Frequency	By	Jan	Feb	Mar	Apr	May	Jun	Jul	Aug	Sep	Oct	Nov	Dec
FLAT ROOF - Clear drains/Check roof for leaks etc	Quarterly	Staff			×			×			×			×
Reseal Joints	As Needed	Vendor					i i							
Recaulk roof flashing	As Needed	Vendor												
WINDOWS - re-caulk if needed	As Needed	Staff / Vendor												
DOORS - Wash, check weather stripping, re-paint as needed	Bi-Annually	Staff					×					×		
BC ArmsCheck common areas/egresses for clearance	Daily/Weekly	Staff	×	×	×	×	×	×	×	×	×	×	×	×
TH Check common areas/egresses for clearnanc	Daily/Weekly	Staff	×	×	×	×	×	×	×	×	×	×	×	×
Decks - Restain (705 only)	As Needed	Staff												
Building Interior														
Flooring - Refinish, polish	Annually	Staff												
CEILINGS - Refinish	As Needed	Staff / Vendor												
WALLS - Refinish	As Needed	Staff / Vendor												
WALLS/floors - Tower Hill Clean common area-foyer/Hallways	Weekly	Staff	×	×	×	×	×	×	×	×	×	×	×	×
WALLS/floors -Birchcrest Arms Clean common area-	Weekly	Staff	×	×	×	×	×	×	×	×	×	×	×	×
Pest Control														
PEST CONTROL -	Monthly	Vendor	×	×	×	×	×	×	×	×	×	×	×	×
Common Kitchen, Laundry														
LAUNDRY - Check lint traps and clean as needed	Monthly	Staff	×	×	×	×	×	×	×	×	×	×	×	×
LAUNDRY - Professionally clean dryer vents	Annually	Vendor												

LHA NAME: Burlington			_										
Buildings & Grounds Preventive Maintenance				H									
				-	-			11-		_	_	-	-
TASK	Frequency	БУ	Jan	Leb	Mar	Apr	May	Jun	Jul	Aug	Sep	OCT	Nov Dec
Trash / Recycling Room			×		×			×			×		
Sanitize trash containers	Quarterly	Staff											
Landscaping	STATE AND A												
Fertilize lawn/Weed Control	Seasonally	Vendor						_	-				
Mulch landscape beds if needed	Annually	Staff										-	
Shrubs, Trees (trim, remove broken, dead, deformed branches & Clear lawn/parking lot from debris including trash)	Weekly / Seasonal As Needed	Staff	×	×	×	×	×	×	×	×	×	×	×
Remove weeds Seasonally - As needed	Seasonally/As Needed	Staff	×	×	×	×	×	×	×	×	×	×	×
Birchcrest/Tower Hill - Mow	Seasonally as Needed	Staff	×	×	×	×	×	×	×	×	×	×	×
Grounds	A 1150												
Signage - inspect, clean, repair as needed	Monthly	Staff	×	×	×	×	×	×	×	×	×	×	×
Walks, Paving, Curbs - monitor, clean, repair as needed	Monthly	Staff	×	×	×	×	×	×	×	×	×	×	×
Snow Removal	As Needed	Staff	×	×	×	×	×	×	×	×	×	×	×

Prevent	Preventive Maintenance Schedule and Checklist	ince Sche	dule a	nd C	hec	dist								
LHA NAME: Burlington														
Mechanical, Electrical Systems Preventive Maintena	itenance				Ť			Ė		Ī		Ē		
HVAC (Heating, Ventilation)												-		
TASK	Frequency	By	Jan	Feb	Mar	Apr	May J	Jun .	Jul	Aug	Sep C	Oct N	Nov D	Dec
TH FURNACE/HW tank - Cleaning, Service	Annually	Staff / Vendor									×			
Geddick Furnace 705 Geddick Rd (GAS)	Annually	Staff / Vendor									×			
S. Bedford- Furnace Cleaning (Oil)	Annually	Staff / Vendor									· ×			
Nelson Furnace - Cleaning (OIL)	Annually	Staff / Vendor									×			
Birchcrest: Shut down (June) - & Start Heating System (October)	Bi-Annually	Staff						×				×		
Plumbing														
Tower Hill Boilers/HW Tanks - Visually Inspect Daily Sevice by Vendor Annually	Quarterly	Staff / Vendor	×	×	×	×	×	×	×	×	×	×	×	×
Fire Alarms														
TH Heat Dectors/Smoke	Annually	Vendor												
TH Fire Extinguishers	Annually	Vendor									1		+	
BC Fire Extinquishers	Annually	Vendor										ł	1	
Fire Extinguishers - Test, Recharge, Replace (if necessary)	Annually	Vendor							×					

Preventive		Maintenance Schedule and Checklist	dule	and C	heck	list							
LHA NAME: Burlington													
Mechanical, Electrical Systems Preventive Maintenance	tenance												
Generator					F	F							
TASK	Frequency	By	Jan	Feb	Mar	Apr M	Apr May Jun	Jul	Aug	Sep	Oct	Nov	Dec
Test Tower Hill & Birchcrest Generator	Weekly	Automatic	×	×	×	×	×	×	×	×	×	×	×
Tower Hill & Birchrest Generator Tested & Serviced	Annually	Vendor									18040	W 80	
Emergency Lighting (Not on Generator)													
(Birchcrest Arms) Test	Quarterly	Staff			×		×			×			×
ALL Light Fixtures													
Lighting - clean fixtures, replace lamps as needed	As Needed	Staff											
Elevator system													
Mechanical - professional service contract	Monthly	Vendor	×	×	×	×	×	×	×	×	×	×	×

EHA NAME: Burlington   Everyther Maintenance   Every	Preventive	iive Maintenance	ince Schedule		and C	Checklist	dist								
Image Unit Preventive Maintenance	LHA NAME: Burlington														
Frequency   TASK	<b>Dwelling Unit Preventive Maintenance</b>				ħ		Ī			ī	Ī	i			
This part   TASK   Frequency   By Jan   Feb   Mar   Apr   May Jun   Jun   Jun   Jun   Sep   Oct   Nover	Heat and smoke detectors														
This peed for clapsed Statin's and wear and least at arrual inspections   Annually   Staff   X   X   X   X   X   X   X   X   X	TASK	Frequency	By	Jan	_	Mar	1		Jun				_	_	Dec
Trace and Visual Water status and wear and tear at annual inspection   Annually   Staff   X   X   X   X   X   X   X   X   X	Heat /Smoke Detectors/Carbon Monoxide Detectors - Test, Change batteries w/unit inspection	Annually	Staff	×	×	×	×	×	×	×	×	×	×	×	×
Inspect for carpet stains and wear and lear at amunal inspection	Test hardwired detectors (with System)	Annually	Vendor									×			
Inspect for carpet stains and wear and sear at annual inspection	Floors														
Staff	Inspect for carpet stains and wear and tear at annual inspection	Annually	Staff	×	×	×	×	×	×	×	×	×	×	×	×
Annually   Staff   S	Water													-	
A	Tempterature and visual water pressure with unit inspection		Staff	×	×	×	×	×	×	×	×	×	×	×	×
A Turnover   Staff   A Turnover   Staff   Staff   A Turnover   A Turnover   A Turnover   Staff   A Turnover   A Turnover   Staff   A Turnover   A Turnover   A Turnover   Staff   A Turnover   A Tu	Ceilings														
Recault (Attchen and bath)		At Turnover / As Needed	Staff		-y -37										
Recaulk (kitchen and bath)	Walls						H								
Preventive Maintenance	Refinish	At Turnover / As Needed	Staff												
Duit Bathroom Fans - Inspect	Recaulk (kitchen and bath)	At Turnover / As Needed	Staff												
Needed   Vendor   V	Pest control								Ī						
Preventive Maintenance  TASK Lubricate, Change Filters Annually Annually Annually Staff Seasonally Vericy Seasonally Staff Seasonally Seasonally Staff Seasonally Seasonally Staff Seasonally Sea	Install Chemicals	As Needed	Vendor												
Preventive Maintenance	HVAC fixtures														
TASK Lubricate, Change Filters Annually Vendor x Annually Vendor x Annually Vendor x X X X X X X X X X X X X X X X X X X X	Unit Bathroom Fans - Inspect	Annually	Resident/Staff at annual unit inspection	×	×	×	×	×	×	×	×	×	×	×	×
TASK Lubricate, Change Filters Annually Vendor X Annual Sticker (Vehicles, Trailers) Annual Symmetry Annual Sticker (Vehicles, Trailers) Annual Symmetry Annual Sticker (Vehicles, Trailers) Annual Staff X X X X X X X X X X X X X X X X X X	Machine Preventive Maintenance							Ħ					H		
TASK         Frequency         By         Jan         Apr         May         Jun         Jun         Jun         Jun         Jun         Apr         Mode         Mode<											1		ŀ		
Lubricate, Change Filters	TASK	Frequency	By	Jan	Feb	Mar	Apr		Jun		_	_	_	_	Dec
Find the State Annually Vendor x x x x x x x x x x x x x x x x x x x	Lubricate, Change Filters	Annually	Vendor	×											
Annual Sticker (Vehicles, Trailers)   Annually   Vendor   X   X   X   X   X   X   X   X   X	Tires		Vendor	×											
levels, wiper blades, mechanical systems, check for signs of corrosion, and mechanical issues  Verify Plow working as designed  Verify Plow working as designed  Seasonally  Staff  X  X  X  X  X  X  X  X  X  X  X  X	Annual Sticker (Vehicles, Trailers)	Annually	Vendor	×											
Verify Plow working as designed     Seasonally     Staff     X      Comparison of the Season Start, End) including oil, filters, general repair   Seasonally   Staff   X   X   X   X   X   X   X   X   X	Check fluid levels, wiper blades, mechanical systems, check for signs of corrosion, and mechanical issues	Monthly	Staff	×	×	×	×	×	×	×	×	×	×	×	×
Prep Season Start, End) including oil, filters, general repair Seasonally Staff   x       x	Verify Plow working as designed	Seasonally											×	1	
Seasonally Staff x	Small Engines												ŀ		
	Prep Season Start, End) including oil, filters, general repair	Seasonally	Staff				×						×	×	

Preventive	ive Maintenance Schedule and Checklist	ice Sch	edule	and	hec	(IISt							
LHA NAME: Burlington													
Preventive Maintenance													
nventory													
TASK	Frequency	By	Jan	Feb	Mar	Apr	May J	n un	ul A	Jan Feb Mar Apr May Jun Jul Aug Sep Oct Nov Dec	o Oct	Nov	Dec
Inventory - Ice Melt to ensure sufficient supply	Annually										×		
Inventory Stove/Frig	Annually										×		
Inventory - Tools/Parts/General supplies	Annually							-			×		

# **Deferred Maintenance Plan**

	The state of the s	NAME OF THE OWNER	THE REAL PROPERTY OF THE PERSON OF THE PERSO		Y	Sometion of the	50000000000000000000000000000000000000	7	-			<del>punanan</del>	
Other					The state of the s	WA			The state of the s				TOTAL
Actual Completion Date	***************************************										THE PROPERTY OF THE PROPERTY O		
Target Completion Date	authorization to complete work in units. Currently 1380 resctricted due to												
Original Work Order Number	1380	2635											
Material Needed	Tiles/glue/grout. Requires wallboard repair	Tiles/glue/grout. Requires wallboard repair											
Estimated Cost	r L unknown	Unknown											
Reason Deferred	Will have muliple units repaired at one time	Will have muliple units repaired at one time	THE PARTY AND TH		7, 7, 7, 7, 7, 7, 7, 7, 7, 7, 7, 7, 7, 7								
Location or Unit Number	14 Birchcrest St D-1	7/13/2020 Tiles loose near k 14 Birchcrest St A-5		THE STATE OF THE S	11.	,			7	,			
Item Description	Bathroom Wall 5/6/2019 Tile loose	Tiles loose near k					- 112-450						
Date added to Deferred Maintenance Plan	5/6/2019	7/13/2020				777774							
ltem	Tile	Tile											

### **Operating Budget**

The tables on the following pages show the approved budget and actual income and spending per budget account (row) for the fiscal year ending 12/31/2019. It also shows the approved budget for the current year (2020) if there is one, and the percent change from last year's spending to this year's approved budget. The final column shows the current approved amount for each account divided by the number of housing units and by 12 months to show the amount per unit per month (PUM). The chart does not show a draft budget for the coming fiscal year as that will typically be developed in the final month of the fiscal year.

The budget format and accounts are mandated by the Department of Housing and Community Development (DHCD). For a better understanding of the accounts and discussion of special situations see the notes following the budget tables and the "Definitions of Accounts" at the end of this section.

The LHA maintains a consolidated budget (400-1) for all state-aided 667 (Elderly), 200 (family), and 705 (scattered site family) developments owned by the LHA. It does not maintain separate budgets for each development.

### **Operating Reserve**

The LHA's operating reserve is the amount of funds that an LHA sets aside to sustain itself during lean years, or to remedy urgent health and safety concern or address deferred maintenance items. In addition, while DHCD approves a fixed non-utility operating budget level for every LHA (called the Allowable Non-Utility Expense Level, or ANUEL), LHAs can propose a budget that exceeds that level, with the additional cost to be funded from the Operating Reserve, as long as the reserve will still remain above the minimum threshold set by DHCD.

DHCD defines a full (100%) Operating Reserve (OR) amount to be equal to one-half of the previous year's operating expenses and requires LHAs to maintain a minimum OR of 35% of this amount to cover any unplanned but urgent needs that may arise during the year and that can't be funded by the operating budget. If the reserve is between 20% and 35% of the full level, the LHA must obtain prior written approval from DHCD to spend reserve funds, unless the expense is to resolve a health and safety issue. If the reserve is below the 20% level, the LHA can only spend OR funds on health and safety issues. In both cases, the LHA should address the health and safety issue immediately but must retroactively inform DHCD and obtain its approval.

The Burlington Housing Authority operating reserve at the end of fiscal year 2019 was \$211,016.00, which is 63% of the full reserve amount defined above.

Consolidated Budget (400-1) for all state-aided 667 (Elderly), 200 (family), and 705 (scattered site family) developments owned by Burlington Housing Authority.

		owned by Bui	rlington Housing	Authority.		
REVENUE						
		2019	2019 Actual	2020	% Change	2020 Dollars
		Approved	Amounts	Approved	from 2019	Budgeted
Account		Revenue	Received	Revenue	Actual to	per Unit per
Number	Account Class	Budget		Budget	2020 Budget	Month
3110	Shelter Rent - Tenants	\$619,000.00	\$610,912.00	\$624,000.00	2.1%	\$485.98
3111	Shelter Rent - Tenants - Fraud/Retroactive	\$0.00	\$388.00	\$0.00	-100%	\$0.00
3115	Shelter Rent - Federal Section 8	\$0.00	\$0.00	\$0.00	0%	\$0.00
3190	Nondwelling Rentals	\$0.00	\$0.00	\$0.00	0%	\$0.00
3400	Administrative Fee - MRVP	\$0.00	\$0.00	\$0.00	0%	\$0.00
3610	Interest on Investments - Unrestricted	\$4,300.00	\$6,957.00	\$4,500.00	-35.3%	\$3.50
3611	Interest on Investments - Restricted	\$0.00	\$0.00	\$0.00	0%	\$0.00
3690	Other Revenue	\$5,600.00	\$5,356.00	\$5,600.00	4.6%	\$4.36
3691	Other Revenue - Retained	\$0.00	\$759.00	\$0.00	-100%	\$0.00
3692	Other Revenue - Operating Reserves	\$30,000.00	\$0.00	\$8,252.00	100%	\$6.43
3693	Other Revenue - Energy Net Meter	\$0.00	\$0.00	\$0.00	0%	\$0.00
3801	Operating Subsidy - DHCD (4001)	\$1,200.00	\$1,200.00	\$26,400.00	2100%	\$20.56
3802	Operating Subsidy - MRVP Landlords	\$0.00	\$0.00	\$0.00	0%	\$0.00
3803	Restricted Grants Received	\$0.00	\$0.00	\$0.00	0%	\$0.00
3920	Gain/Loss From Sale/Disp. of Prop.	\$0.00	\$0.00	\$0.00	0%	\$0.00
3000	TOTAL REVENUE	\$660,100.00	\$625,572.00	\$668,752.00	6.9%	\$520.83

Consolidated Budget (400-1) for all state-aided 667 (Elderly), 200 (family), and 705 (scattered site family) developments owned by Burlington Housing Authority.

### **EXPENSES** 2020 % Change 2019 2020 **Dollars** from 2019 2019 Actual **Approved** Approved Budgeted Actual to Amounts Account Expense Expense 2020 Budget. per Unit per Spent Number Account Class Budget **Budget** Month \$82,403.00 \$82,001.00 11.7% \$71.35 4110 Administrative Salaries \$91,616.00 \$0.00 4120 \$0.00 \$3,409,00 \$0.00 -100% Compensated Absences \$0.00 \$0.00 \$0.00 \$0.00 0% 4130 Legal \$0.00 4140 Members Compensation \$0.00 \$0.00 \$0.00 0% \$2,248.00 \$1.26 4150 Travel & Related Expenses \$925.00 \$1.617.00 74.8% \$14,400.00 \$11.21 Accounting Services \$10,800.00 \$10,800.00 4170 33.3% \$4.11 \$4,780.00 \$3,780.00 \$5,280.00 4171 Audit Costs 39.7% \$0.00 4180 Penalties & Interest \$0.00 \$0.00 \$0.00 0% 4190 Administrative Other \$21,592.00 \$20,095.00 \$27,405.00 36.4% \$21.34 \$1,285.00 \$1,285.00 \$1.00 4191 Tenant Organization \$0.00l 100% \$123,108.00 \$121,010.00 \$141,603.00 \$110.28 4100 TOTAL ADMINISTRATION 17% 4310 lWater \$28,689.00 \$32,068.00 \$32,659.00 1.8% \$25.44 4320 \$143,185.00 \$140,905.00 9.7% \$109.74 Electricity \$128,443.00 \$34,520.00 \$36,090.00 \$35,395.00 -1.9% \$27.57 4330 lGas \$833.00 \$0.52 4340 lFuel \$0.00 \$667.00 100% 4360 **Energy Conservation** \$0.00 \$0.00 \$0.00 0% \$0.00 4390 \$0.00 \$0.00 0% \$0.00 lOther \$0.00 \$0.00 0% \$0.00 4391 Solar Operator Costs \$0.00 \$0.00 Net Meter Utility Credit (Negative 4392 \$0.00 \$0.00 \$0.00 0% \$0.00 (Amount \$207,227.00 \$196,601.00 \$209,626.00 \$163.26 4300 TOTAL UTILITIES 6.6%

Consolidated Budget (400-1) for all state-aided 667 (Elderly), 200 (family), and 705 (scattered site family) developments owned by Burlington Housing Authority.

### **EXPENSES**

-XI 211323	, 		1	ı	ı	I
		2019	2019 Actual	2020	% Change	2020 Dollars
		Approved	Amounts	Approved	from 2019	Budgeted per
Account		Expense	Spent	Expense	Actual to	Unit per
Number	Account Class	Budget		Budget	2020 Budget	Month
4410	Maintenance Labor	\$98,706.00	\$96,102.00	\$100,850.00	4.9%	\$78.54
4420	Materials & Supplies	\$20,000.00	\$20,340.00	\$20,000.00	-1.7%	\$15.58
4430	Contract Costs	\$60,000.00	\$63,115.00	\$73,100.00	15.8%	\$56.93
4400	TOTAL MAINTENANCE	\$178,706.00	\$179,557.00	\$193,950.00	8%	\$151.05
4510	Insurance	\$22,306.00	\$21,035.00	\$23,573.00	12.1%	\$18.36
4520	Payment in Lieu of Taxes	\$700.00	\$647.00	\$700.00	8.2%	\$0.55
4540	Employee Benefits	\$49,201.00	\$46,837.00	\$51,930.00	10.9%	\$40.44
4541	Employee Benefits - GASB 45	\$0.00	\$24,962.00	\$0.00	-100%	\$0.00
4542	Pension Expense - GASB 68	\$0.00	\$15,768.00	\$0.00	-100%	\$0.00
4570	Collection Loss	\$0.00	\$0.00	\$0.00	0%	\$0.00
4571	Collection Loss - Fraud/Retroactive	\$0.00	\$388.00	\$0.00	-100%	\$0.00
4580	Interest Expense	\$0.00	\$0.00	\$0.00	0%	\$0.00
4590	Other General Expense	\$0.00	\$0.00	\$0.00	0%	\$0.00
4500	TOTAL GENERAL EXPENSES	\$72,207.00	\$109,637.00	\$76,203.00	-30.5%	\$59.35
4610	Extraordinary Maintenance	\$58,830.00	\$100,164.00	\$77,900.00	-22.2%	\$60.67
4611	Equipment Purchases - Non	\$8,900.00	\$3,510.00	\$14,000.00	298.9%	\$10.90
	Capitalized					
4612	Restricted Reserve Expenditures	\$0.00	\$0.00	\$0.00	0%	\$0.00
4715	Housing Assistance Payments	\$0.00	\$0.00	\$0.00	0%	\$0.00
4801	Depreciation Expense	\$0.00	\$142,819.00	\$0.00	-100%	\$0.00
4600	TOTAL OTHER EXPENSES	\$67,730.00	\$246,493.00	\$91,900.00	-62.7%	\$71.57
4000	TOTAL EXPENSES	\$648,978.00	\$853,298.00	\$713,282.00	-16.4%	\$555.52

Consolidated Budget (400-1) for all state-aided 667 (Elderly), 200 (family), and 705 (scattered site family) developments owned by Burlington Housing Authority.

### SUMMARY

SUIVIIVIAKI	<u> </u>					
Account Number	Account Class	2019 Approved Budget	2019 Actual Amounts	2020 Approved Budget	% Change from 2019 Actual to 2020 Budget	2020 Dollars Budgeted per Unit per Month
3000	TOTAL REVENUE	\$660,100.00	\$625,572.00	\$668,752.00	6.9%	\$520.83
4000	TOTAL EXPENSES	\$648,978.00	\$853,298.00	\$713,282.00	-16.4%	\$555.52
2700	NET INCOME (DEFICIT)	\$11,122.00	\$-227,726.00	\$-44,530.00	-80.4%	\$-34.68
7520	Replacements of Equip Capitalized	\$42,000.00	\$41,890.00	\$0.00	-100%	\$0.00
7540	Betterments & Additions - Capitalized	\$20,000.00	\$19,375.00	\$0.00	-100%	\$0.00
7500	TOTAL NONOPERATING EXPENDITURES	\$62,000.00	\$61,265.00	\$0.00	-100%	\$0.00
7600	EXCESS REVENUE OVER EXPENSES	\$-50,878.00	\$-288,991.00	\$-44,530.00	-84.6%	\$-34.68

### **Explanation of Budget Accounts**

The following explains how each of the line items is to be prepared.

- <u>3110</u>: <u>Shelter Rent:</u> The shelter rent projection should be based on the current rent roll plus anticipated changes expected from annual rent re-determinations or as a result of regulatory amendments.
- 3111: Shelter Rent Tenants Fraud/Retroactive: This account should be used for the reporting of total rent receipts from residents due to unreported income. These are often called fraud or retroactive balances. In cases where deficit LHAs discover, pursue cases, and have entered into a written fraud/retroactive repayment agreement with a present or former tenant who did not report income, the LHA will be allowed to retain two-thirds of the funds recovered. One third of the total dollar amount recovered should be included in the LHA's quarterly or year-end Operating Statement as Shelter Rent, account #3111, and two-thirds of this total dollar amount should be included in Other Revenue-Retained, account #3691.
- <u>3115</u>: Shelter Rent Section 8: This account applies only to those developments receiving support through the federal government's Housing and Urban Development (HUD) Section 8 New Construction and/or Substantial Rehab Programs.
- <u>3190: Non-Dwelling Rental:</u> This account should be credited with the rents, other than tenants rents reported in line 3110 and 3115, including charges for utilities and equipment, billed to lessees of non-dwelling facilities as well as apartments rented for non-dwelling purposes, such as social service programs.
- <u>3400:</u> Administrative Fee- MRVP/AHVP: This account should be credited with Administrative Fees to be received for the MRVP/AHVP Program. The MRVP/AHVP administrative fee is \$40.00 per unit per month, as of July 1, 2019.
- <u>3610: Interest on Investments Unrestricted:</u> This account should be credited with interest earned on unrestricted administrative fund investments.
- <u>3611: Interest on Investments Restricted:</u> This account should be credited with interest earned on restricted administrative fund investments. For example, an LHA may receive a grant whose use is restricted to a specific purpose, and the interest income earned on that grant may also be restricted to the same purpose.
- <u>3690: Other Operating Revenues</u>: This account should be credited with income from the operation of the project that cannot be otherwise classified. Income credits to this account include, but are not limited to, penalties for delinquent payments, rental of equipment, charges for use of community space, charges to other projects or programs for the use of central office management and maintenance space, commissions and profits from vending machines, including washing machines, and certain charges to residents for additional services, materials, and/or repairs of damage caused by neglect or abuse in accordance with the Department's regulations on lease provisions.
- <u>3691: Other Revenue Retained</u>: This account should be credited with certain miscellaneous revenue to be <u>retained</u> by the LHA, and which is not used to reduce the amount of operating subsidy the LHA is due. The most common examples for this account is receipts for the rental of roof antennas to cell phone providers and net meter credits earned on electricity bills from Net Meter Power Purchase Agreements (PPA's). Generally, surplus LHAs may retain 100% of these savings and deficit LHAs may retain 25% of the savings, with

Standard Account Explanations

the 75% balance used to offset its need for operating subsidy. However, for the period 7/1/16 through 6/30/19, all deficit LHAs may keep 100% of the net meter credit savings.

<u>3692: Other Revenue - Operating Reserves:</u> This account should be credited with funds that LHAs plan to utilize from their operating reserve accounts in excess of the Allowable Non-Utility Expense Level (ANUEL). To be approvable, LHA must maintain the DHCD prescribed operating reserve minimum level after deducting the amount budgeted. The only exception to this is when the expenses are for health and safety issues.

3693: Other Revenue — Net Meter: This account should be normally be credited with 75% of the total net meter credit savings realized by a deficit LHA, while surplus LHAs with net meter credit savings would enter \$0 here. Savings are calculated as the value of the net meter credits appearing on the LHA's electric bills (or, in some cases, paid in cash to the LHA by their utility company), minus the cost of the payments made to the solar power developer under their Power Purchase Agreement (PPA). Deficit LHAs normally may retain 25% of the savings. That amount should be included as Other Revenue — Retained on line #3691. However, please note that for the period 7/1/16 through 6/30/19 all LHAs may retain 100% of their total net meter credit savings, and should report those savings as Other Revenue — Retained on line #3691

<u>3801:</u> Operating Subsidy – DHCD (400-1): This account represents all state-funded operating subsidy to be received and or to be earned for the fiscal year. At the end of each fiscal year, this account will be adjusted in the operating statement to equal the actual subsidy earned by the LHA.

### 3802: Operating Subsidy – MRVP/AHVP Landlords:

The credit balance in this account represents the anticipated total receipts from DHCD during the fiscal year for housing assistance payments to landlords. At the end of each fiscal year this account will be adjusted to equal the actual subsidy earned.

3920: Gain/Loss from Sale or Disposition of Property (Capitalized or Non-Capitalized): The debit or credit balance of this account represents the following items: a) Cash proceeds from the sale of property that was either: 1) non-capitalized; or 2) capitalized and has been fully depreciated, and b) Realized gain or loss from the sale or disposition of capitalized properly that has not been fully depreciated.

<u>4110:</u> Administrative Salaries: This account should be charged with the gross salaries of LHA personnel engaged in administrative duties and in the supervision, planning, and direction of maintenance activities and operating services during the operations period. It should include the salaries of the executive director, assistant executive director, accountants, accounting clerks, clerks, secretaries, project managers, management aides, purchasing agents, engineers, draftsmen, maintenance superintendents, and all other employees assigned to administrative duties.

<u>4120:</u> Compensated Absences: The debit balance in this account represents the actual cost incurred during the fiscal year for vacation, paid holidays, vested sick leave and earned compensatory time. This account includes both the direct compensated absences cost and associated employer payroll expenses (employment taxes, pension cost, etc.).

<u>4130:</u> <u>Legal Expense:</u> This account should be charged with retainers and fees paid to attorneys for legal services relating to the operation of the projects.

- 4140: Compensation to Authority Members: A local authority may compensate its members for performance of their duties and such other services as they may render to the authority in connection with its Chapter 200 development(s). Compensation for any other program is not authorized. Because of this, LHAs must base such compensation only on the actual rent receipts for these developments plus a prorated share of other operating receipts of funds on a per unit basis. The precise amount that members may be compensated is defined by statute to a maximum of \$40 per member per day, and \$50 for the chairperson per day. The total of all compensation to all board members is not to exceed two percent (2%) of actual gross income of Chapter 200 developments in any given year, consistent with the approved budget amount. In no case shall the payment of compensation exceed \$12,500 annually for the chairperson, or \$10,000 for any member other than the chairperson. Please note the statute requires the member to perform housing authority business in order to receive compensation.
- <u>4150:</u> Travel and Related Expense: Legitimate travel expenses incurred by board members and staff in the discharge of their duties for any **state-aided program** are reimbursable from this account, as consistent with Department policy.
- <u>4170</u>: <u>Contractual Accounting Services</u>: Fees for accounting services that are provided routinely and are contracted for on an annual basis. Only accounting services performed on a contractual basis (fee accountant) should be included in this item. Full or part-time LHA accounting staff that provides routine accounting services should be included in Account 4110, Administrative Salaries.
- <u>4171:</u> Audit Costs: This account includes the state program's prorated share of audit fees paid to an Independent Public Accountant (IPA). The procurement of an IPA is necessary to satisfy the Federal Government's audit requirements. Costs for these services should be shared with all state and federal programs of LHA. **Audit costs are to be absorbed within the ANUEL.** The new Agreed Upon procedures (AUP) audit costs for state-assisted public housing programs should also be included in this account.
- <u>4180:</u> <u>Penalties and Interest:</u> Any expenses incurred from penalties, fees, and interest paid on delinquent accounts shall be included in this line item.
- <u>4190:</u> Administrative Other: This account is provided for recording the cost of administrative items for which no specific amount is prescribed in this 4100 group of accounts. It includes, but is not limited to, the cost of such items as: reports and accounting forms; stationery and other office supplies; postage; telephone services; messenger service; rental of office space; advertising for bids; publications; membership dues; collection agency & court costs, training costs; management fees, and fiscal agent fees.
- 4191: Tenant Organization: LTO Funding by the LHA. Upon request the LHA shall fund all LTOs in a city or town at the annual rate of \$6.00 per state-aided public housing unit occupied or available for occupancy by residents represented by such LTO(s) or an annual total of \$500.00 prorated among all such LTO(s), whichever is more. For more information on the creation and funding of LTOs see 760 CMR 6.09.

Authorities which operate computer learning centers, which are funded by the state consolidated budget or by other sources (which are typically recorded in line #3691 as "Other Revenue Retained", should budget the cost of the centers on this line.

<u>4310:</u> Water: This account should be charged with the cost of water and sewer charges purchased for all purposes.

<u>4320: Electricity</u>: This account should be charged with the total cost of electricity purchased for all purposes. Many LHAs have entered into Net Meter Credit Power Purchase Agreements (PPA's). In these deals, an LHA executes a contract with a solar power developer who constructs and owns an off- site solar electricity-generating site. In exchange for contracting to purchase a percentage of the solar power produced, the LHA receives a credit on its utility electric bill for each KWH purchased or in some cases receives a direct cash payment from their utility company. Please ensure that the amount charged to this account is the total cost of electricity BEFORE any reductions due to the receipt of net meter credits.

<u>4330:</u> Gas: This account should be charged with the cost of gas (natural, artificial, or liquefied) purchased for all purposes.

<u>4340:</u> Fuel: This account should be charged with the cost of coal, fuel oil, steam purchased, and any other fuels (except electricity and gas) used in connection with Local Housing Authority operation of plants for the heating of space or water supplied to tenants as a part of rent.

<u>4360:</u> Energy Conservation: This account is to be charged with costs incurred for energy conservation measures.

<u>4390:</u> Other <u>Utilities:</u> This account should be charged with the cost of utilities which are not provided for in accounts 4310 through 4360.

<u>4391: Solar Operator Costs:</u> Many LHAs have entered into Net Meter Credit Power Purchase Agreements (PPA's). In these deals, an LHA executes a contract with a solar power developer who constructs and owns an off-site solar electricity-generating site. The LHA makes regular (usually monthly) payments to the developer for its contracted share of the solar electricity produced by the site. Those payments should be entered in this account.

4392: Net Meter Utility Credit (Negative Amount): As noted in account #4391 above, many LHAs have executed Net Meter Credit Power Purchase Agreements (PPA's). In exchange for contracting to purchase a percentage of the solar power produced, the LHA receives a credit on its utility electric bill for each KWH purchased from the developer, which reduces the balance on its electric bill, or, in some cases, the credits are paid in cash to the LHA by the utility company. The total gross amount of the net meter credits that appear on the LHA's utility bills should be carried in this account and entered as a negative number. In cases where credits are paid in cash to the Host LHA, the net balance after paying out the amounts due the participating housing authorities, should also be carried in this account and entered as a negative number.

<u>4410</u>: <u>Maintenance Labor</u>: This account should be charged with the gross salaries and wages, or applicable portions thereof, for LHA personnel engaged in the routine maintenance of the project.

<u>4420:</u> Materials & Supplies: This account should be charged with the cost of materials, supplies, and expendable equipment used in connection with the routine maintenance of the project. This includes the operation and maintenance of automotive and other movable equipment, and the cost of materials, supplies, and expendable equipment used in connection with operating services such as janitorial services, elevator services, extermination of rodents and household pests, and rubbish and garbage collection.

<u>4430: Contract Costs:</u> This account should be charged with contract costs (i.e. the cost of services for labor, materials, and supplies furnished by a firm or by persons other than Local Authority employees) incurred in connection with the routine maintenance of the project, including the maintenance of automotive and other movable equipment. This account should also be charged with contract costs incurred in connection with such operating services as janitorial services, fire alarm and elevator service, extermination of rodents and household pests, rubbish and garbage collection, snow removal, landscape services, oil burner maintenance, etc.

<u>4510: Insurance:</u> Includes the total amount of premiums charged all forms of insurance. Fire and extended coverage, crime, and general liability are handled by DHCD on a statewide basis. All other necessary insurance policies include: Workers' Compensation, boiler, vehicle liability and owner, etc.

#### 4520: Payments in Lieu of Taxes:

This account should be charged with all payments in lieu of taxes accruing to a municipality or other local taxing body.

<u>4540</u>: Employee Benefits: This account should be charged with local housing authority contributions to employee benefit plans such as pension, retirement, and health and welfare plans. It should also be charged with administrative expenses paid to the State or other public agencies in connection with a retirement plan, if such payment is required by State Law, and with Trustee's fees paid in connection with a private retirement plan, if such payment is required under the retirement plan contract.

Employee benefits are based upon a given percentage of the total payroll; therefore, the total amount approved in this account will be based on the approved budgeted salaries representing the state's fair share.

<u>4541</u>: Employee Benefits - GASB 45: This line covers "Other Post-Employment Benefits" (OPEB). Of the total benefits offered by employers to attract and retain qualified employees, some benefits, including salaries and active-employee healthcare are taken while the employees are in active service, whereas other benefits, including post-employment healthcare and other OPEB are taken after the employees' services have ended. Nevertheless, both types of benefits constitute compensation for employee services. In accordance with required accounting practices, this amount is not projected in the budget (and is therefore blank) but the estimated future costs of this item is carried in the operating statement.

<u>4542: Pension Expense – GASB 68:</u> The primary objective of GASB 68 Statement is to improve accounting and financial reporting for pension costs. It also improves information provided by state and local governmental employers about financial support for pensions that is provided by other entities. As with account 4541 above, in accordance with required accounting practices, this amount is not projected in the budget (and is therefore blank) but the estimated future costs of this item is carried in the operating statement.

<u>4570:</u> Collection Loss: The balance in this account represents the estimated expense to cover unexpected losses for tenant rents. Note: Do not include losses from fraud/retroactive balances here. Report them in Account 4571 – Collection Loss – Fraud/Retroactive.

<u>4571:</u> Collection Loss – Fraud/Retroactive: The balance in this account represents the estimated expense to cover unexpected losses for tenant rents due to unreported income, i.e. fraud/retroactive balances.

<u>4580</u>: Interest Expense: The debit balance in this account represents the interest expense paid and accrued on loans and notes payable. This debt can be from operating borrowings or capital borrowings.

<u>4590:</u> Other General Expense: This account represents the cost of all items of general expenses for which no specific account is prescribed in the general group of accounts.

4610: Extraordinary Maintenance – Non-Capitalized: This account should be debited with all *costs* (labor, materials and supplies, expendable equipment (such as many tools or routine repair parts), and contract work) of repairs, replacements (but not replacements of non-expendable equipment), and rehabilitation of such a substantial nature that the work is clearly not a part of the routine maintenance and operating program. The items charged to this account should not increase the useful life or value of the asset being repaired. These items are not capitalized and are not added as an increase to fixed assets at the time of completion. Nor are these items depreciated. An example of this would be scheduled repainting of apartments.

<u>4611:</u> Equipment Purchases – Non-Capitalized: This account should be debited with the costs of equipment that does not meet the LHA's criteria for capitalization. Because these items are being expended when paid, they should not be categorized as a fixed asset and therefore will not be depreciated. These items include stoves, refrigerators, small tools, most computers and software, etc.

The budget is a planning tool and as our portfolio ages it is essential that LHAs evaluate their properties annually and plan for extraordinary maintenance. To that end DHCD very strongly recommends that for all 400-1 operating budgets, depending on the age of the portfolio and condition, LHAs spend between \$100 and \$500 a year per unit in Extraordinary Maintenance, Equipment Purchases, Replacement of Equipment, and Betterments & Additions to ensure that the aging public housing stock is preserved.

<u>4715</u>: Housing Assistance Payments: This account should be debited with all housing assistance payments paid to landlords for the MRVP program on a monthly basis.

<u>4801:</u> <u>Depreciation Expense:</u> This account should be debited with annual fixed asset depreciation expenses as determined by the LHA's capitalization policy.

<u>7520</u>: Replacement of Equipment – Capitalized: This account should be debited with the acquisition cost (only the net cash amount) of non-expendable equipment purchased as a replacement of equipment of substantially the same kind. These items, such as vehicles, computers, or furniture, meet the LHA's criteria for capitalization and will also be added to fixed assets and therefore depreciated over the useful life.

<u>7540</u>: Betterments & Additions — Capitalized: This account should be debited with the acquisition cost (only the net cash amount) of non-expendable equipment and major non-routine repairs that are classified as a betterment or addition. These items meet the LHA's criteria for capitalization and will also be added to fixed assets and therefore depreciated over the useful life of the asset. Examples are: major roof replacement, structural repairs such as siding, or major paving work.

In accordance with GAAP accounting, inventory purchases (Replacement of Equipment and Betterments & Additions) are distinguished between capitalized and non-capitalized items. Any inventory or equipment purchase greater than \$5,000 is required by DHCD to be capitalized, inventoried and depreciated. Any inventory or equipment purchase costing \$1,000 to \$4,999 should be inventoried by LHA staff for control

Annual Plan
Operating Budget

Standard Account Explanations

purposes only but is not subject to capitalization or depreciation, it is, however, required to be expensed when the items are paid for. An LHA's inventory listing should include both capitalized and non-capitalized items of \$1,000 and more, as well as all refrigerators and stoves of any value. All items that appear on the inventory listing should be tagged with a unique identification number, and all refrigerators and stoves (regardless of value) should be tagged. LHAs may adopt a capitalization policy that capitalizes inventory purchases at a lesser amount than the \$5,000 requirement (i.e. \$1,000 - \$4,999); however, no capitalization policy can have an amount higher than \$5,000. Any inventory or equipment purchases costing \$0 to \$999 are to be expensed when paid for.

#### Narrative Responses to the Performance Management Review (PMR) Findings

The Performance Management Review conducted by the Department of Housing and Community Development (DHCD) for the 2019 LHA fiscal year resulted in the following ratings. Criteria which received a 'Corrective Action' rating show both a reason for the rating and a response by the LHA. The reason indicates Burlington Housing Authority's understanding of why they received the rating, while the responses describe their goals and the means by which they will meet or improve upon the performance-based assessment standards established by DHCD in the PMR. When the PMR rating is 'Operational Guidance', the LHA may have responded, but was not required to.

#### **Category: Management**

Criterion: Occupancy Rate - the percentage of units that are occupied on monthly report.

Rating: No Findings

Criterion: Tenant Accounts Receivable (TAR) - the percentage of uncollected rent and related charges owed by tenants to the local housing authority (LHA), out of the total amount of rent and related costs charged to tenants.

Rating: No Findings

Criterion: Certifications and Reporting Submissions - timely submission of statements and

certifications

Rating: No Findings

Criterion: Completion of mandatory online board member training

Rating: No Findings

#### **Category: Financial**

Criterion: Adjusted Net Income - a measure of overspending or underspending.

Rating: No Findings

Criterion: Current Operating Reserve as a percentage of total maximum reserve level.

Rating: No Findings

#### **Category: Capital Planning**

Criterion: Capital Improvement Plan (CIP) submitted on time.

Rating: No findings

Criterion: Timely spending of capital funds awarded under the Formula Funding program

Rating: No Findings

#### Category: Facility Management - Health & Safety

Criterion: Health and Safety Violations

DHCD has observed conditions at the LHA's developments and reported the following health and safety violations. The LHA has certified the number of corrected violations in each category.

	Number of violations cited	Number of violations corrected
Maintenance related violations		0
Tenant related violations		0

#### **Category: Facility Management - Inspections**

Criterion: LHA Conducted 100% of the Unit Inspections.

Rating:

Criterion: Inspection reports noted 100% of the necessary repairs in each unit.

Rating:

Criterion: 100% of inspection-related work orders were generated.

Rating:

Criterion: Work order system identifies, tracks, and can produce reports for inspection work orders.

Rating:

Criterion: Inspection work orders were completed within 30 calendar days from the date of inspection, OR if cacnnot be completed with 30 calendar days, are added to the Deferred Maintenance Plan or included in the Capital Improvement Plan in the case of qualifying capital repairs (unless health/safety issue).

Rating:

#### Category: Facility Management - Work Order System

Criterion: Emergency work orders defined per Property Management Guide, identified, tracked, reportable.

Rating:

Criterion: Emergency work orders initiated within 24-48 hours.

Rating:

Criterion: Vacancy work orders identified, tracked and reportable.

Rating:

Criterion: Vacancy work orders were completed within 30 calendar days or if not completed within that timeframe. LHA has a waiver.

Rating:

Criterion: Comprehensive Preventive Maintenance Program exists & preventive work orders identified, tracked, and reportable.

Rating:

Criterion: Routine work orders should be identified, tracked, reportable and competed regularly. Rating:

Criterion: Requested work orders identified, tracked and reportable. Rating:

Criterion: Requested work orders were completed in 14 calendar days from the date of tenant request or it not ocmpleted within that timeframe (and not a health or safety issue), the task was added and completed in a timely manner as a part of the Deferred Maintenance Plan and/or CIP. Rating:

#### **Category: Facility Management - Emergency Response System:**

Criterion: Housing authorities has 24 Hour Emergency Response System, Distributed Emergency Definition to Residents, Staff, and Answering Service (if applicable). Rating:

# **Explanation of PMR Criteria Ratings**

CRITERION	DESCRIPTION
Management	
Occupancy Rate	The rating is calculated using the following formula: (Total Number of Occupied units on Monthly Report divided by (Total Number of Units Minus Units that Received a Waiver Minus Number of Units Vacant less than 30 days on Monthly Report)  • "No Findings": Occupancy Rate is at or above 98%  • Operational Guidance: Occupancy rate is at 95% up to 97.9%  • Corrective Action: Adjusted occupancy rate is less than 95%
Tenant Accounts Receivable (TAR)	This criterion calculates the percentage of uncollected rent and related charges owed by starting with the amount reported by the LHA, as uncollected balances for the TAR (Account 1122 from the Balance Sheet) minus Normal Repayment Agreements* divided by Shelter (Tenant) Rent (account 3110 from the Operating Statement)  • "No Findings": At or below 2%  • "Operational Guidance": More than 2%, but less than 5%  • "Corrective Action": 5% or more
Certifications and Reporting Submissions	Housing authorities are required to submit 4 quarterly vacancy certifications by end of the month following quarter end; 4 quarterly operating statements and 4 Tenant Accounts Receivable (TAR) reports within 60 days of quarter end.  • "No Findings": At least 11 of the required 12 reports were submitted and at least 9 were submitted on time.  • "Operational Guidance": Less than 11 of the required 12 reports were submitted and/or less than 9 were submitted on time.
Board Member Training	Percentage of board members that have completed the mandatory online board member training.  • "No Findings": 80% or more completed training  • "Operational Guidance": 60-79.9% completed training  • "Corrective Action": <60 % completed training

CRITERION	DESCRIPTION
Financial	
Adjusted Net Income	The Adjusted Net Income criterion calculation starts with an LHA's Net Income and subtracts Depreciation, GASB 45 (Retirement Costs), GASB 68 (Retirement Costs), Extraordinary Maintenance (maintenance expense outside of routine/ordinary expenses), and Equipment Purchases – Non Capitalized. This Adjusted Net Income amount is then divided by the Total Expenses of the LHA. If this Adjusted Net Income amount is positive, it means underspending and if it is negative it means overspending. Underspending Rating:  • "No Findings": 0 to 9.9%  • "Operational Guidance": 10 to 14.9%  • "Corrective Action": 15% or higher
	Overspending Rating:  • "No Findings": 0 to -4.9%  • "Operational Guidance": -5% to -9.9%  • "Corrective Action": -10% or below
Operating Reserves	Current Operating Reserve as a percentage of total maximum reserve level. Appropriate reserve level is buffer against any unforeseen events or expenditures.  • "No Findings":35%+ of maximum operating reserve • "Operational Guidance": 20% to 34.9% of maximum operating reserve • "Corrective Action": <20% of maximum operating reserve
Capital Planning	
Capital Improvement Plan (CIP) Submitted	Housing authorities are required to submit a five-year capital plan every year.  • "No Findings" =Submitted on time  • "Operational Guidance" =Up to 45 days late  • "Corrective Action" =More than 45 days late
Capital Spending	Under the Formula Funding Program (FF), authorities receive undesignated funds to spend on projects in their Capital Improvement Plan. They are rated on the percentage of available funds they have spent over a three-year period  • "No Findings" = at least 80%  • "Operational Guidance" = At least 50%  • "Corrective Action" = Less than 50%

CRITERION	DESCRIPTION
Health & Safety	
Health & safety violations	DHCD has observed conditions at the LHA's developments and reported health and safety violations. The LHA has certified the number of corrected violations in each category.
Facility Management - Inspections	
Unit Inspections Conducted	Housing authorities are required to conduct inspections of all their occupied units at least once a year  • "No Findings": 100 % of sampled units had inspections conducted once during the year  • "Corrective Action": Fewer than 100% of sample units were inspected during the year
Inspections Report	Housing authorities are required to note all of the deficiencies found during inspections  • "No Findings": 100 % of deficiencies are noted on inspection report  • "Corrective Action": Fewer than 100% of deficiencies are noted in inspection report
Inspection Work Order	Housing authorities are required to generate work orders for all deficiencies noted during inspections  • "No Findings": 100 % of deficiencies noted on inspection reports generated work orders  • "Corrective Action": Fewer than 100% of deficiencies noted on inspection reports generated work orders
Work Order System	Work order system identifies, tracks, and can produce reports for inspection work orders.  • "No Findings": Inspection work orders are identified, tracked, and reportable  • "Operational Guidance": Inspection work orders are not identified, and/or tracked, and/or reportable
Inspections Work Orders Completed	Inspection work orders were completed within 30 calendar days from the date of inspection, OR if cannot be completed within 30 calendar days, are added to the Deferred Maintenance Plan or included in the Capital Improvement Plan in the case of qualifying capital repairs (unless health/safety issue).  • "No Findings": Sampled inspection work orders were completed within 30 days of inspection date or added to deferred maintenance plan and/or CIP  • "Operational Guidance": Sampled inspection work orders were completed within 31 to 45 calendar days of inspection date and not added to deferred maintenance plan or CIP  • "Corrective Action": Sampled inspection work orders were completed in over 45 calendar days of inspection date

CRITERION	DESCRIPTION
Facility Management	
– Work Order System	
Emergency Work Orders Properly Defined	<ul> <li>Emergency work orders should be defined per Property Management Guide, identified, tracked, reportable.</li> <li>"No Findings": Emergency work orders defined per Property Management Guide, identified, tracked, reportable</li> <li>"Operational Guidance": Emergency work orders are not defined per Property Management Guide, and/or identified, and/or tracked, and/or reportable</li> </ul>
Emergency Work Orders Initiation	Emergency work orders should be initiated within 24 to 48 hours.  • "No Findings": Emergency work orders initiated within 24-48 hours  • "Corrective Action": Emergency work orders not initiated within 24-48 hours
Vacancy Work Orders	Vacancy work orders should be identified, tracked and reportable.  • "No Findings": Vacancy work orders identified, tracked AND reportable  • "Corrective Action": Vacancy work orders are not identified, and/or tracked, and/or reportable
Vacancy Work Orders Completed	Vacancy work orders should be completed within 30 calendar days or if not completed within that timeframe, LHA has a waiver.  • "No Findings": Vacancy work orders are completed within 30 calendar days or if not completed within timeframe, LHA has a waiver  • "Operational Guidance": Vacancy work orders completed within 31-60 calendar days  • "Corrective Action": Vacancy work orders completed 61+ calendar days
Preventive Maintenance Program	Housing authorities are required to maintain a comprehensive preventive maintenance program in which preventive work orders are identified, tracked, and reportable.  • "No Findings": A comprehensive preventive maintenance program exists and work orders are identified, tracked and reportable  • "Corrective Action": A comprehensive preventive maintenance program does not exist OR work orders are not identified and/or tracked and/or reportable
Routine Work Orders	Routine work orders should be identified, tracked, reportable and completed regularly.  • "No Findings": Routine work orders identified, tracked, reportable and completed regularly  • "Operational Guidance": Routine work orders are not identified, and/or tracked and/or reportable, and/or completed regularly

CRITERION	DESCRIPTION
Requested Work Orders	Requested work orders should be identified, tracked and reportable.  • "No Findings": Requested work orders identified, tracked, reportable and completed regularly  • "Operational Guidance": Requested work orders are not identified and/or tracked and/or reportable, and or completed regularly
Requested Work Orders Completion	Requested work orders should be completed in 14 calendar days from the date of tenant request or if not completed within that timeframe (and not a health or safety issue), the task should be added and completed in a timely manner as a part of the Deferred Maintenance Plan and/or CIP.  • "No Findings": Requested work orders are completed within 14 calendar days of tenant request OR added to deferred maintenance plan and/or CIP  • "Operational Guidance": Requested work orders are completed within 15-30 calendar days from the date of tenant request  • "Corrective Action": Requested work orders are completed in over 30 calendar days from the date of tenant request OR not completed
Emergency Response System	Housing authorities should have a 24 Hour Emergency Response System and distribute Emergency Definition to Residents, Staff, and Answering Service (if applicable).  • "No Findings": A 24-hour system for responding to emergencies exists AND definitions of emergencies have been distributed to staff, residents and answering service, if applicable  • "Operational Guidance": System exists, but no definition has been distributed  • "Corrective Action": Neither a system nor distributed definitions exist

# **Policies**

The following policies are currently in force at the Burlington Housing Authority:

Policy	Last Ratified by Board Vote	Notes
*Rent Collection Policy	08/19/2020	New policy to be voted upon - August 12, 2020
*Personnel Policy	10/04/2018	Includes Anti-Discrimiantion (including sexual harassment, EEO Policy), Domestic Violence LeaveTravel & Reimbursement, Vehicle Use, Computer Use, Drug & Alcohol
*Capitalization Policy	12/18/2012	
*Procurement Policy	03/07/2019	
*Grievance Policy	04/05/2012	
Credit/Debit Card Policy	09/08/2016	
Smoking Policy	08/03/2017	
Other – Define in the 'Notes' column	12/06/2018	Fraud Policy
Other – Define in the 'Notes' column	12/19/2019	Internal Control Policy
Sexual Harassment Policy	10/04/2018	Part of the personnel policy
Other – Define in the 'Notes' column	10/04/2018	FMLA Policy - part of the personnel policy
Anti-Discriminatory Harassment Policy	10/04/2018	Part of the personnel policy
Other – Define in the 'Notes' column	10/04/2018	Work Place Violence Policy - part of the personnel policy
Other – Define in the 'Notes' column	10/04/2018	Computer Use Policy - part of the personnel policy

Policy	Last Ratified by Board Vote	Notes
Travel Policy	10/04/2018	Part of the personnel policy
Other – Define in the 'Notes' column	10/04/2018	Vehicle Use Policy - part of the personnel policy
Other – Define in the 'Notes' column	08/19/2020	Wage Match Policy
Parking	12/02/1998	
Reasonable Accommodations Policy	10/01/2012	

<sup>\*</sup> Starred policies are required by DHCD. Policies without a "Latest Revision" date are not yet in force.

The list of policies has been provided by the LHA and has not been verified by DHCD.

#### **Waivers**

Burlington Housing Authority has received the following waivers from DHCD's regulations. This list does not include vacancy waivers, pet waivers, or any waivers that would release personally identifiable tenant or applicant data.

Description	Reason	Date Waiver Approved by DHCD	Date Expired
Biennial recertification of c.667 rents	Administrative efficiency	12/30/2015	

The list of waivers has been provided by the LHA and has not been verified by DHCD.

#### **Attachments**

The following items have been uploaded as attachments to this Annual Plan.

Due to the COVID-19 emergency, on-site Performance Management Review (PMR) assessments by the Facilities Management Specialists were cancelled for the December fiscal year end housing authorities. Therefore, the Facility Management categories have been omitted from the PMR document.

- Public Hearing Comments
- Cover sheet for tenant satisfaction surveys
- Tenant Satisfaction Survey COMBO
- Performance Management Review.

## **BURLINGTON HOUSING AUTHORITY**

15 Birchcrest Street Burlington, MA 01803 781-272-7786

\_\_\_\_\_

The Burlington Housing Authority held a public hearing on September 3, 2020 at 10:00 am regarding the Authority's FY 2021 Annual Plan. No substantive comments were received.

#### **Resident Surveys – Background:**

Since 2016 DHCD has been working with the Center for Survey Research at the University of Massachusetts Boston to survey residents in the state public housing units it oversees. The surveys are confidential, mailed directly to the residents and returned to the Center by mail (or, starting in 2019, completed on-line). In Round One of the surveys, conducted over the period 2016-2018, residents of elderly/disabled developments (also known as c. 667 developments) and family units (also known as c. 705 and c. 200 developments) were surveyed in four groups as described below. (Note: there are many more c. 667 units, so they were broken down into three groups).

#### **ROUND ONE SURVEYS**

Spring 2016: (c. 200 and c. 705) Fall 2016: (667 - Group 1) Fall 2017: (667 - Group 2) Fall 2018: (667 - Group 3)

By the end of 2018, all residents were surveyed in Round One with one exception: in the case of the twelve housing authorities with **more than** 225 c. 200 family units, a randomly selected group of 225 c. 200 residents were surveyed. This group was determined to be large enough to generate statistically useful results.

Round Two of the surveys began in 2019. The current plan is to complete all Round Two surveys in four groups as follows:

#### **ROUND TWO SURVEYS**

Fall 2019 (667 - Group 1) - COMPLETED Fall 2020 (200s and 705s) Fall 2021 (667 - Group 2) Fall 2022 (667 - Group 3)

#### **Please Note:**

- 1. If there were at least twenty responses from residents of BOTH an authority's c.667 units AND from their c.200/705 units, then there is a separate report for each program.
- 2. If there were fewer than twenty responses in EITHER program, but at least twenty responses combined, then the elderly and family results were combined into a single report.
- 3. To protect resident confidentiality, survey results are generally reported ONLY for authorities that had at least twenty total resident responses from their combined c.667/200/705 residents. Therefore, a few smaller authorities that didn't have twenty responses do not have a published survey report.
- 4. Because the 2019-2022 surveys ask some different questions than the 2016-2018 survey, the results can't be combined (i.e., 2019 c.667 results can't be combined with 2016 c.200/705 results, as described in #2 above.
- 5. Responses from family residents in c.200 and c.705 housing are always combined together.

#### **BURLINGTON HOUSING AUTHORITY**

Chapter 200, 667, and 705 Housing (combined) Summary 2016 - 2018

DHCD is working with the Center for Survey Research at the University of Massachusetts Boston to survey residents in the housing units it oversees.

• **Chapter 200 and 705 housing:** In the spring of 2016, surveys were sent to 9772 housing units. 3240 surveys were filled out and returned.

#### • Chapter 667 housing:

- In the fall of 2016, surveys were sent to 9624 housing units and 5511 surveys were filled out and returned.
- In the fall of 2017, surveys were sent to 6024 housing units and 3391 surveys were filled out and returned
- In the fall of 2018, surveys were sent to 13,304 housing units and 6717 surveys were filled out and returned.
- In the **Burlington Housing Authority**, surveys were sent to a total of **108** Chapter 667, 705, and 200 housing units; **69** surveys were completed.

This report provides some information about how the residents from the **Burlington Housing Authority** who answered the survey responded. It compares answers to those from the entire state and to those from small LHAs in Northeastern Massachusetts include: Bedford, Burlington, Chelmsford, Danvers, Dracut, Essex, Georgetown, Hamilton, Haverhill, Lexington, Lowell, Lynnfield, Manchester, Merrimac, Middleton, Nahant, Newburyport, North Andover, North Reading, Reading, Rockport, Rowley, Salisbury, Swampscott, Tewksbury, Topsfield, Tyngsborough, Wakefield, Wenham, West Newbury, and Wilmington.

#### Communication

Residents were asked about how they interacted with the Burlington Housing Authority in the last 12 months. The table below shows what percentage of residents said they did each of the following:

	Burlington Housing Authority	Small LHAs in Northeastern MA*	Entire State
Contacted management about a problem or concern	68%	79%	79%
Felt they were usually or always treated with courtesy and respect when they contacted management	90%	86%	85%
Saw the Capital Improvement Plan	32%	32%	28%
Saw the Operating Budget	20%	18%	16%
Knew the Executive Director held a meeting with residents	72%	55%	48%

<sup>\*</sup> Small LHAs in Northeastern Massachusetts include: Bedford, Burlington, Chelmsford, Danvers, Dracut, Essex, Georgetown, Hamilton, Haverhill, Lexington, Lowell, Lynnfield, Manchester, Merrimac, Middleton, Nahant, Newburyport, North Andover, North Reading, Reading, Rockport, Rowley, Salisbury, Swampscott, Tewksbury, Topsfield, Tyngsborough, Wakefield, Wenham, West Newbury, and Wilmington.

## **Services and Programs**

**54%** of the Burlington Housing Authority residents who responded to the survey said they would be interested in services and programs. Here are the services and programs residents said they would be most interested in participating in:

	Burlington Housing Authority	Small LHAs in Northeastern MA	Entire State
Job training programs	7%	8%	11%
Money management programs (budgeting, taxes, income building)	9%	12%	13%
Children's programs (tutoring, childcare, afterschool programs)	3%	6%	8%
Health and Medical Services (visiting nurse, meal programs)	41%	32%	33%
Adult Education (GED, ESL, educational counseling)	9%	10%	13%

# **Maintenance and Repair**

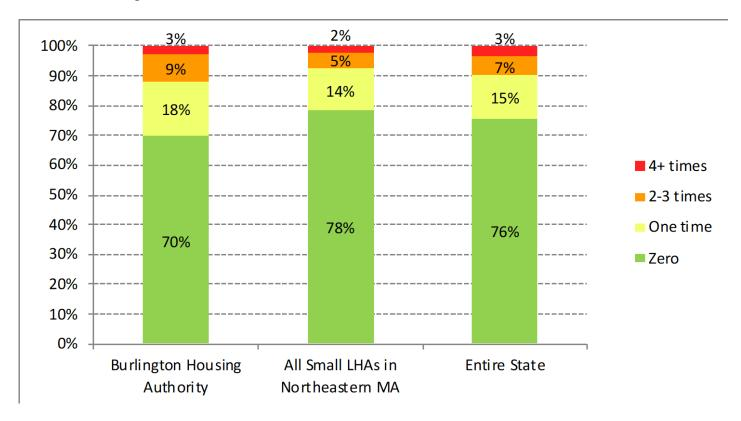
• Who had problems? Less than a third of respondents had a problem with their heating and about two fifths had a plumbing problem in the last 12 months.

	Burlington Housing Authority	Small LHAs in Northeastern MA	Entire State
Had a heating problem	29%	22%	24%
Had a problem with water or plumbing	43%	52%	50%

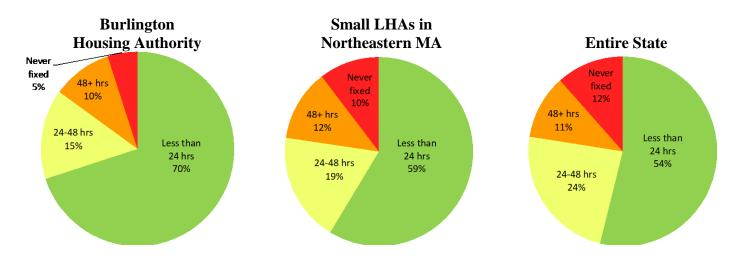
#### • Heating Problems

#### How many times did residents have heating problems?

The chart below shows how many times respondents had heat problems in the last 12 months. The green part of the bars shows what percentage of residents did not have the problem at all. The yellow shows who had the problem one time. The orange shows those who had the problem 2-3 times. And the red shows those who had the problem 4 or more times in the last 12 months.



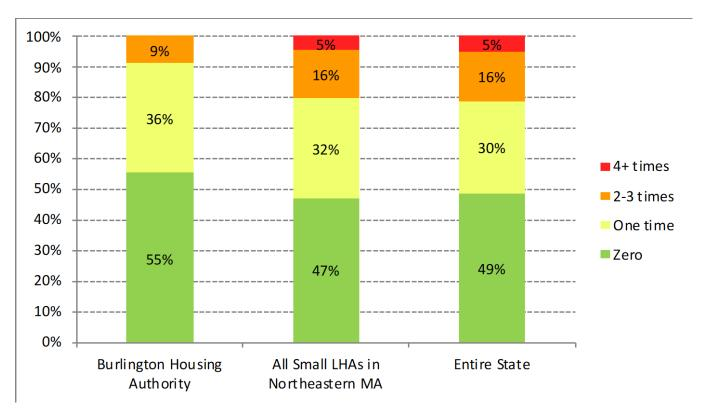
**How long did it take to fix the heating problems?** For those respondents who had problems, we asked how long it usually took for the problems to be fixed – less than 24 hours, 24 - 48 hours, more than 48 hours, or never fixed.



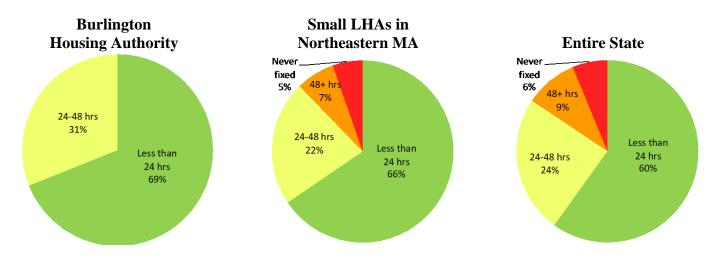
#### • Water or Plumbing Problems

#### How many times did residents have problems with their water or plumbing?

The chart below shows how many times respondents had water or plumbing problems in the last 12 months. The green part of the bars shows what percentage of residents did not have the problem at all. The yellow shows who had the problem one time. The orange shows those who had the problem 2-3 times. And the red shows those who had the problem 4 or more times in the last 12 months.

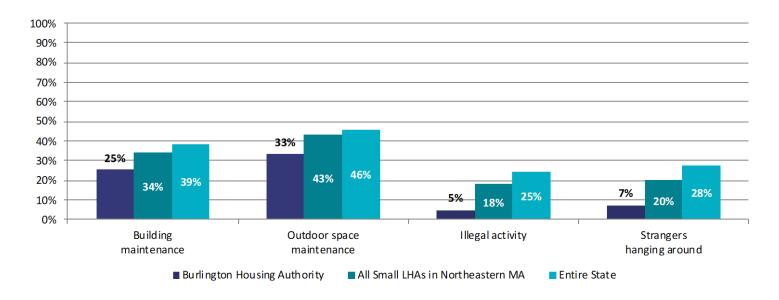


**How long did it take to fix the water or plumbing problems?** For those respondents who had problems, we asked how long it usually took for the problems to be fixed – less than 24 hours, 24 - 48 hours, more than 48 hours, or never fixed.



• What other problems did respondents have? Respondents were asked how often they had problems with: building maintenance (such as clean halls and stairways and having lights and elevators that work), outdoor space maintenance (such as litter removal and clear walk ways), illegal activity in the development, and strangers hanging around who should not be there. The chart below shows what percentage of respondents said that they "always" or "sometimes" had this problem in the last 12 months.

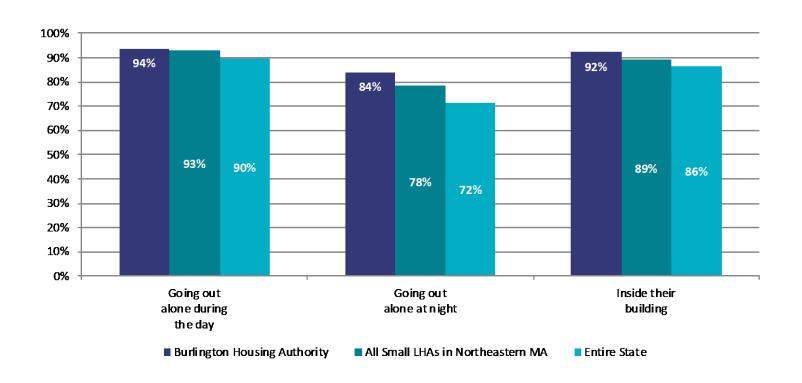
#### Respondents who "always" or "sometimes" had problems with....



#### **Safety**

Respondents were asked how safe they felt in their building and going outside alone. The chart below shows what percentage of people said they felt "very safe" or "mostly" safe.

#### Respondents who felt "very safe" or "mostly safe" ....



# BURLINGTON HOUSING AUTHORITY

Performance Management Review (PMR) Report
Fiscal Year End 12/31/2019

<sup>\*</sup>For a detailed report of the Performance Management Review (PMR), please contact the Local Housing Authority

# **Performance Management Review**

DEPARTMENT OF HOUSING AND COMMUNITY DEVELOPMENT (DHCD)  PMR Desk Audit Ratings Summary  For a detailed report of the Performance Management Review (PMR), please contact the Local Housing Authority				
Housing Authority		Burlington Housing Authority		
Fiscal Year Ending		12/31/2019		
Housing Management Specialist		Robert Pelletier		
Facilities Management Specialist		Bob Arsenault		
Criteria	Score/Rating			
	Management			
	c.667	c.705	c.200	Cumulative
Occupancy Rate	No Findings	No Findings	Not Applicable	No Findings
	c.667	c.705	c.200	Cumulative
Tenant Accounts Receivable (TAR)	No Findings	No Findings	Not Applicable	No Findings
Board Member Training	No Findings			
Certifications and Reporting Submissions		No	Findings	
		Fi	nancial	
Adjusted Net Income	No Findings			
Operating Reserves		No	Findings	

Report Date: 5/7/2020

Note: This PMR was conducted remotely in response to the State of Emergency declared on March 10, 2020. See PHN 2020-19.

# LHA Burlington Housing Authority

	Occupancy
Rating All: Rating 667: Rating 200: Rating 705:	No Findings No Findings Not Applicable No Findings
	Enter vacancies into system at least monthly and ensure that there are no duplicates. Reach out to HMS if
	accidental duplicates occur.  Use online vacancy system, see user guide if need help. All vacancies must be reported; and quarterly certifications must be completed certifying all data is in system. Request waivers when applicable.  Follow tenant selection best practices to improve vacancy turnover (pulling lists in CHAMP as soon as vacancy
_	occurs and previewing list to prescreen in advance of vacancies as needed).
	Include unit turnovers in capital improvement plan.
	Engage in a management agreement or contract with private firms to help with heavy unit turnover.
	Review turnovers with staff weekly or biweekly to monitor status of vacant units.
	Develop plan for updating units with long term occupancy to limit turn over time at vacancy; family units may need consistent attentions o when lease up, condition is not affecting vacancy turnover time.
	Ensure that yearly inspection findings are addressed and address tenant damage/lease violations.  Other:
	Tenant Accounts Receivable (TAR)
Rating All: Rating 667: Rating 200: Rating 705:	No Findings No Findings Not Applicable No Findings
	Create or update rent collection policy and procedures and submit to DHCD for review, with supporting Board vote.
	Adhere to your rent collection policy and lease, i.e. sending notices, reminder letters, 14 day notice to quit, 30 day notice etc. Send notices to tenants early and frequently.
	Increase ways to accept rent payment, i.e. check scanners, lock boxes, electronic debit, autopay, etc.
	Increase ways to accept rent payment, i.e. check scanners, lock boxes, electronic debit, autopay, etc.  Report to credit bureau when resident has vacated unit with past due rent balance.
	Report to credit bureau when resident has vacated unit with past due rent balance.
	Report to credit bureau when resident has vacated unit with past due rent balance.  Consider using small claims court (https://www.mass.gov/info-details/massachusetts-law-about-small-claims)
	Report to credit bureau when resident has vacated unit with past due rent balance.  Consider using small claims court (https://www.mass.gov/info-details/massachusetts-law-about-small-claims)  Create written repayment agreements, either in house or court ordered, and ensure they are adhered to.  Evaluate vacated balances to better understand what is collectible and what is unlikely to be collected. Don't
	Report to credit bureau when resident has vacated unit with past due rent balance.  Consider using small claims court (https://www.mass.gov/info-details/massachusetts-law-about-small-claims)  Create written repayment agreements, either in house or court ordered, and ensure they are adhered to.  Evaluate vacated balances to better understand what is collectible and what is unlikely to be collected. Don't allow tenant balances to build-up before doing lease enforcement. Review aged receivables report regularly.

Note: This PMR was conducted remotely in response to the State of Emergency declared on March 10, 2020. See PHN 2020-19.

	Certifications and Reporting Submissions
Rating:	No Findings
	Submit all four quarterly vacancy certifications by the end of the month following the quarter end.
	Submit all four quarters of Tenants Accounts Receivables (TAR) application within 60 days of quarter end.
	Submit all four quarterly operating statements within 60 days of the quarter end.
	Schedule board meetings well in advance. Consider scheduling a backup date to ensure you are able to have your board vote/approval in time to meet reporting deadlines.
	Set a recurring appointment in your email calendar for help remembering reporting dates and deadlines.
	Other:

	Adjusted Net Income/Revenue
Rating:	No Findings
	Revenue:
	Update and adhere to rent collection policy
	Update marketing plan
	Update internal policies related to vacant unit turnover
	Review rent roll to identify outstanding rents and/or patterns of rent delinquency.
	Review operating statements to identify trends in revenue collection such as LHA-wide or development-centered rent issues.
	Follow tenant selection best practices to improve vacancy turnover (pulling lists in CHAMP as soon as vacancy occurs and previewing list to prescreen in advance of vacancies as needed)
	Set up repayment agreements with tenants as soon as tenant becomes in arrears; do not let large balances accrue.
	Make it easier for tenants to pay rent. For example, consider online payments, lockboxes for night time drop- off or extended office hours
	Review budget reports with both fee accountant/financial staff and your board to stay on top of revenue trends.
	Ensure rent determinations are completed regularly and are in adherence with DHCD policy

Note: This PMR was conducted remotely in response to the State of Emergency declared on March 10, 2020. See PHN 2020-19. Expense: Salaries Monitor expenses throughout the year; over or underspending in certain budget lines, can be fixed by reducing or increasing other lines to ensure you stay within your ANUEL. Consider a reorganization of staff time/roles and improve processes. Hire temporary workers or offer overtime to current employees to pick up the workload of staff out on leave. Ensure your budget is in compliance with state and federal requirements regarding allocations. Review and if needed revise tenant selection process, rent collection process and notice to quit process to reduce evictions/legal costs. Start tracking or better estimate eviction costs based on historical averages throughout the year. If legal costs for evictions are running higher than expected, reduce other budget lines to ensure you stay within your ANUEL. If you qualify, use DHCD's regional attorney program. Utilities Use online resources such as WegoWise, MassEnergyInsight or software provided by your utility company to track and monitor utility usage. Review the usage monthly to look for unusual expenditures. Weatherize units to improve insulation. Reach out to maintenance director or DHCD staff for more information. Request a referral from your HMS to DHCD's sustainability coordinator if you are interested in saving money through the installation of low-flow toilets, showerheads, LED lights or other cost-savings, energy-efficient measures. DHCD frequently has incentive programs that pay for the procurement and installation of energy and water saving appliances and tools at your LHA. Ensure that you have an air conditioner policy that precludes a/c being in windows out of season/enforce policy if already in place. Maintenance Develop or update your preventive maintenance, deferred maintenance and routine maintenance plans and review monthly with maintenance staff. Develop or update your procurement and purchasing policies and review with staff. 

Develop a system to schedule and track preventive maintenance, reach out to your facilities management

Consider investing (through purchase or maintenance) in equipment that may reduce hours spent on

Consider bulk purchasing for supplies and shop around for the best deals.

maintenance (such as a snow blower to reduce time shoveling).

If contractor costs are high, see if your current maintenance team can complete the work or if it is possible to

specialist for assistance.

Other:

contract with a tradesman.

Note: This PMR was conducted remotely in response to the State of Emergency declared on March 10, 2020. See PHN 2020-19.

	Operating Reserve
Rating:	No Findings
	Please refer to PHN 2018-04 and current budget guidelines for information on operating reserve An LHA may spend down to 35% of maximum reserve level without consulting DHCD, but the LHA must
	budget these expenses in the correct line items of their annual operating budget. If the expense occurred after DHCD approval of the annual operating budget, the LHA should submit a budget revision with these expenditures.
	Any expenditures from the operating reserve that will result in a projected operating reserve of less than 35% of maximum reserve level, requires <i>prior written approval</i> from DHCD, <i>unless the expenses are to resolve health and safety issues</i> .
	Each LHA must maintain a projected operating reserve of 20% of maximum reserve level, which remains the minimum operating reserve level for all LHAs.
	Other:

	Board Member Training
Rating:	No Findings
	Ensure you update the board attendance application with the most recent board members, and their term dates.
	Ensure each board member has a unique email for the board member training.
	Provide computer guidance as needed to help board members complete the training.
	Other:

LHA Number 048

#### PMR Capital Benchmarks for LHA Fiscal Year 2019

# DEPARTMENT OF HOUSING AND COMMUNITY DEVELOPMENT (DHCD) PMR Fiscal Year 2019 For a detailed report of the Performance Management Review (PMR), please contact the Local Housing Authority Criteria Score/Rating Capital Capital Improvement Plan (CIP) Submitted No Findings Capital Spending No Findings