Annual Plan 2021 Overview and Certification

Needham Housing Authority Annual Plan for Fiscal Year 2021 For State-Aided Public Housing

The Annual Plan is a document compiled by housing authority staff in advance of each new fiscal year. The plan serves as both a tool for the Local Housing Authority (LHA) to reflect upon the prior fiscal year, and as an opportunity to develop a clear and transparent plan that builds on successes, identifies needs, and corrects any issues that have arisen in prior years. Additionally, the Annual Plan is an important tool for tenants, who may use the document to better understand the operations and needs of their housing authority, advocate for changes to policies and procedures, access data about the housing authority, and participate in their housing authority's governance.

In addition to the physical document, the Annual Plan is also a process of public engagement. Throughout the Annual Plan process, the LHA executive director or their designee will be expected to review the Plan with any Local Tenant Organizations (LTO's) and Resident Advisory Board (RAB) before the LHA presents the plan to the LHA Board of Commissioners; make a draft available for review to all residents and the general public; post on the website and make a copy available to each LTO at least 30 business days before the public hearing; hold a hearing on the document; and collect, integrate, and report back on substantive comments. Additionally, the Board will read, offer recommendations, and approve the Annual Plan in advance of its submission to DHCD.

The law that mandates the Annual Plan is An Act Relative to Local Housing Authorities, Massachusetts General Laws, Chapter 121B Section 28A. The regulation that expands upon Section 28A is 760 CMR 4.16. The regulations that address Local Tenant Organization (LTO) and resident participation in the Annual Plan are 760 CMR 6.09 (3)(h) and 760 CMR 6.09(4)(a)(4).

The Needham Housing Authority's Annual Plan for their 2021 fiscal year includes the following components:

- 1. Overview and Certification
- 2. Capital Improvement Plan (CIP)
- 3. Maintenance and Repair Plan
- 4. Operating Budget
- 5. Narrative responses to Performance Management Review (PMR) findings
- 6. Policies
- 7. Waivers
- 8. Glossary
- 9. Other Elements
 - a. Substantial Comments
 - b. Cover sheet for tenant satisfaction surveys
 - c. Tenant Satisfaction Survey 667only
 - d. Performance Management Review.

Overview and Certification

State-Aided Public Housing Developments

The following table identifies the state-aided public housing units with developments of more than 8 units listed separately. Units in developments of 8 or fewer units are aggregated as noted. Units that the LHA provides to assist clients of the Department of Mental Health (DMH), the Department of Developmental Services (DDS), or other agencies are also aggregated separately.

Dev No	Type	Development Name	Num Bldgs	Year Built	Dwelling Units
667-03	Elderly	CHAMBERS STREET 667-03	6	1972	80
667-01	Elderly	LINDEN STREET - 1 667-01	8	1959	32
667-02	Elderly	LINDEN STREET - 2 667-02	10	1962	40
	Other	Special Occupancy units	1		8
Total			25		160

Federally Assisted Developments

Needham Housing Authority also manages Federally-assisted public housing developments and/or federal rental subsidy vouchers serving 256 households.

LHA Central Office

Needham Housing Authority 28 Captain Robert Cook Drive, Needham, MA, 02494 Angie Medeiros, Executive Director

Phone: 781-444-3011

Email: amedeiros@needhamhousing.org

LHA Board of Commissioners

	<u>Role</u>	<u>Category</u>	<u>From</u>	<u>To</u>
Reginald C Foster	Chair	State Tenant Rep	05/09/2016	05/07/2021
Eleanor Evans	Treasurer		05/26/2020	04/15/2025
Karen Hughey	Vice-Chair	Tenant	04/12/2016	04/13/2021
Penelope Kirk	Member		04/10/2018	04/10/2023
Ed Scheideler	Member		05/26/2020	04/15/2025

Annual Plan 2021 Overview and Certification

Plan History

The following required actions have taken place on the dates indicated.

REQ	REQUIREMENT			
		COMPLETED		
A.	Advertise the public hearing on the LHA website.	09/09/2020		
В.	Advertise the public hearing in public postings.	09/09/2020		
C.	Notify all LTO's and RAB, if there is one, of the hearing and	NI/A		
	provide access to the Proposed Annual Plan.	N/A		
D.	Post draft AP for tenant and public viewing.	09/09/2020		
E.	Hold quarterly meeting with LTO or RAB to review the draft AP.	NI/A		
	(Must occur before the LHA Board reviews the Annual Plan.)	N/A		
F.	Annual Plan Hearing. Hosted by the LHA Board, with a quorum of members present. (For Boston, the Administrator will host the hearing.)	10/29/2020		
G.	Executive Director presents the Annual Plan to the Board.	10/29/2020		
H.	Board votes to approve the AP. (For Boston Housing Authority, the Administrator approves and submits the AP.)	10/29/2020		

Certification

CERTIFICATION FOR SUBMISSION OF THE ANNUAL PLAN

I, Angie Medeiros, Executive Director of the Needham Housing Authority, certify on behalf of the Housing Authority that: a) the above actions all took place on the dates listed above; b) all facts and information contained in this Annual Plan are true, correct and complete to the best of my knowledge and belief and c) that the Annual Plan was prepared in accordance with and meets the requirements of the regulations at 760 CMR 4.16 and 6.09.

Date of certification: 11/02/2020

The Department of Housing and Community Development (DHCD) completed its review of this Annual Plan (AP) on December 11, 2020. Review comments have been inserted into the plan.

Annual Plan Capital Improvement Plan (CIP)

Capital Improvement Plan

DHCD Description of CIPs:

The Capital Improvement Plan (CIP) is a five year plan which identifies capital projects, provides a planning scope, schedule and budget for each capital project and identifies options for financing and implementing the plan. The CIP identifies anticipated spending for each Department of Housing and Community Development (DHCD) fiscal year (July 1 to June 30) based on the project schedules.

Local Housing Authorities (LHAs) receive yearly awards from DHCD (Formula Funding Awards) which they target to their most urgent capital needs in their CIP. They may also receive special awards from DHCD for specific projects which meet specific criteria. Special awards may be given for certain emergency, regulation compliance, energy and water conservation, and other projects. The first three years of the CIP are based on actual awards made to the LHA, while years four and five are based on estimated planning amounts, not actual awards.

LHAs may sometimes secure other sources of funding and assistance that you will note in their CIP, such as: Community Preservation Act (CPA) funding, Community Development Block Grant (CDBG) funding, Local Affordable Housing Trust Funds (AHTF), HOME grants, income from leasing a cell tower on their property, savings from net meter credit contracts with solar developers, utility rebates and contracted work from utility providers, and Sheriff's Department work crews. However, not all of these funding sources are available every year, or in all communities.

The CIP includes the following parts:

- A table of available funding sources and amounts
- A list of planned capital projects showing spending per fiscal year
- A table showing special awards and other funding for targeted projects, if any, which supplements Formula Funding awarded to the LHA
- A 'narrative' with a variety of additional information.

Annual Plan Capital Improvement Plan (CIP)

Aggregate Funding Available for Projects in the First Three Years of the CIP:

Category of Funds	Allocation	Planned	Description
Balance of Formula Funding (FF)	\$467,379.57	Spending	Total of all FF awards minus prior FF spending
LHA Emergency Reserve	\$46,737.96		Amount to reserve for emergencies
Net FF Funds (First 3 Years of the CIP)	\$420,641.61		Funds to plan & amount actually planned in the first 3 years of the CIP
ADA Set-aside	\$5,824.60	\$5,820.47	Accessibility projects
DMH Set-aside	\$0.00	\$0.00	Dept. of Mental Health facility
DDS Set-aside	\$47,444.99	\$47,879.21	Dept. of Developmental Services facility
Unrestricted Formula Funding (FF)	\$367,372.02	\$368,307.44	Funds awarded by DHCD to be used on projects selected by the LHA and approved by DHCD.
Special DHCD Funding	\$113,757.94	\$113,757.94	Targeted awards from DHCD
Community Development Block Grant (CDBG) Funds	\$0.00	\$0.00	Federal funds awarded by a city or town for specific projects.
Community Preservation Act (CPA) Funds	\$0.00	\$0.00	Community Preservation Act funds awarded by a city of town for specific projects.
Operating Reserve(OR) Funds	\$0.00	\$0.00	Funds from the LHA's operating budget.
Other Funds	\$0.00	\$0.00	Funds other than those in the above categories. See explanation below.
Total funds and planned spending	\$534,399.56	\$535,765.06	Total of all anticipated funding available for planned projects and the total of planned spending.

Capital Improvement Plan (CIP)

CIP Definitions:

ADA Set-aside is funding allocated within the Formula Funding (FF) for use on projects that improve accessibility for people with disabilities. 10% of FF awards are designated for this purpose.

Available State Bond Funding is the amount of State Bond Funding available to the LHA for the first three years of the CIP. It is calculated by totaling all of FF and Special Awards granted to the LHA through the end of the third year of the plan and subtracting the amount of these funds spent prior to July 1 of the first year of the plan.

Amount spent prior to the plan is the total amount of Formula Funding (FF) and Special Awards spent prior to July 1 of the first year of the plan.

Capital project is a project that adds significant value to an asset or replaces building systems or components. Project cost must be greater than \$1000.

CDBG stands for Community Development Block Grant, a potential source of project funds.

CPA stands for Community Preservation Act, a potential source of project funds.

CapHub Project Number is the number given to projects entered into DHCD's project management system known as CapHub.

DMH Set-aside is funding allocated within the Formula Funding (FF) for use on facilities leased to the Department of Mental Health (DMH) program vendors, if any exist at this LHA.

DDS Set-aside is funding allocated within the Formula Funding (FF) for use on facilities leased to the Department of Developmental Services (DDS) program vendors, if any exist at this LHA.

Formula Funding (FF) is an allocation of state bond funds to each LHA according to the condition (needs) of its portfolio in comparison to the entire state-aided public housing portfolio.

Operating Reserve is an account, funded from the LHA operating budget, primarily used for unexpected operating costs, including certain extraordinary maintenance or capital projects.

Other Funds could include other funding by the city or town or from other sources.

Special Awards are DHCD awards targeted to specific projects. Award programs include funds for emergencies beyond what an LHA can fund, for complying with regulatory requirements, for projects that will save water or energy use, and various other programs the department may run from time to time.

Total Cost is the sum of investigation, design, administration, permitting, and construction costs for a project

Unrestricted Formula Funding (FF) is money awarded to the LHA by DHCD under the Formula Funding program other than amounts set aside (restricted) for accessibility improvements or for facilities operated by DMH or DDS.

Annual Plan Capital Improvement Plan (CIP)

Regional Capital Assistance Team

Needham Housing Authority participates in the Regional Capital Assistance Team (RCAT) program and project implementation responsibilities are as follows:

o For projects with construction cost under \$10,000, the LHA has the sole responsibility to initiate, implement and manage the project. RCAT offers technical assistance upon request.

o For projects with construction cost between \$10,000 and \$100,000 the RCAT will have lead responsibility to initiate, implement and manage the project with both DHCD and LHA involvement and oversight throughout the process. For projects in this range, the LHA will work with the RCAT Project Manager who will contact the LHA to initiate projects.

o For projects with construction cost over \$100,000, or projects below that threshold that are complex or have a subsequent phase that exceeds \$100,000 construction cost, DHCD will take the lead and draft a WO or RFS to hire a designer to prepare plans and specs. RCAT will not be involved in the implementation of projects in this range and the LHA will continue to work directly with the DHCD Project Manager and DHCD design staff.

Capital Improvement Plan (CIP)

Formula Funding and Special DHCD Award Planned Spending - Other funding not included

Cap Hub Project Number	Project Name	Development(s)	Total Cost	Amount Spent Prior to Plan	fy2021 Spent	fy2021 Planned	fy2022	fy2023	fy2024	fy2025
203027	2008 FF Master CFA	Linden Street	\$3,200	\$3,200	\$0	\$0	\$0	\$0	\$0	\$0
203064	CR: ACM Flooring - asbestos abatement	Linden Street	\$39,875	\$22,725	\$0	\$17,150	\$0	\$0	\$0	\$0
203065	CCTV System Installation	Linden Street	\$225,266	\$5,500	\$2,800	\$219,766	\$0	\$0	\$0	\$0
203066	FF: Concrete repairs	CHAMBERS STREET 667-03	\$6,875	\$0	\$0	\$6,875	\$0	\$0	\$0	\$0
203067	FF: Adaptable bath upgrade	GREAT PLAIN AVE 689-01	\$21,114	\$20,934	\$0	\$180	\$0	\$0	\$0	\$0
203076	Roof Replacement @ 138,166,168,172 Linden St	Linden Street	\$257,140	\$211,286	\$40,588	\$45,855	\$0	\$0	\$0	\$0
203077	Exterior door replacement	CHAMBERS STREET 667-03	\$58,415	\$6,496	\$0	\$51,919	\$0	\$0	\$0	\$0
203078	Wainscoting installation	GREAT PLAIN AVE 689-01	\$16,625	\$15,510	\$0	\$1,115	\$0	\$0	\$0	\$0
203079	Tree Removal and Trimming	GREAT PLAIN AVE 689-01	\$13,371	\$10,989	\$0	\$2,382	\$0	\$0	\$0	\$0
203080	Paving repair	Linden Street	\$10,998	\$9,980	\$998	\$1,018	\$0	\$0	\$0	\$0
203081	H&S FY20: Handrail replacement		\$4,000	\$0	\$0	\$4,000	\$0	\$0	\$0	\$0
203082	EMG Transformer Replacement	CHAMBERS STREET 667-03	\$31,692	\$31,692	\$0	\$0	\$0	\$0	\$0	\$0
203083	concrete ramp repair		\$5,382	\$3,822	\$382	\$1,561	\$0	\$0	\$0	\$0

Capital Improvement Plan (CIP)

Formula Funding and Special DHCD Award Planned Spending - Other funding not included

Cap Hub Project Number	Project Name	Development(s)	Total Cost	Amount Spent Prior to Plan	fy2021 Spent	fy2021 Planned	fy2022	fy2023	fy2024	fy2025
203084	Upgrades to Existing Fire Alarm Control Panel & Devices	CHAMBERS STREET 667-03	\$10,918	\$0	\$10,918	\$10,918	\$0	\$0	\$0	\$0
•	Fire alarm upgrade (Linden 1 and 2)	LINDEN STREET - 1 667-01	\$230,400	\$0	\$0	\$0	\$0	\$59,018	\$166,383	\$0
•	Parking lot paving	LINDEN STREET - 1 667-01	\$51,636	\$0	\$0	\$0	\$51,636	\$0	\$0	\$0
•	Walkway Paving Replacement Phase 2	LINDEN STREET - 1 667-01	\$128,750	\$0	\$0	\$0	\$0	\$0	\$125,078	\$3,673
•	Community Bldg. Renovation	LINDEN STREET - 2 667-02	\$136,188	\$0	\$0	\$0	\$0	\$0	\$0	\$99,284
•	Intercom/panel replacements	CHAMBERS STREET 667-03	\$23,085	\$0	\$0	\$0	\$23,085	\$0	\$0	\$0
•	Kitchen Countertop Replacement	GREAT PLAIN AVE 689-01	\$39,290	\$0	\$0	\$0	\$1,607	\$37,684	\$0	\$0
TOTALS			\$1,314,218	\$342,132	\$55,686	\$362,737	\$76,328	\$96,702	\$291,460	\$102,956

Capital Improvement Plan (CIP)

FUNDS IN ADDITION TO ANNUAL FORMULA FUNDING AWARD

Cap Hub	Project Name	DHCD Special		Special DHCD Awards Other Funding						
Project Number		Award Comment	Emergency Reserve	Compliance Reserve	Sustain- ability	Special Awards	CDBG	СРА	Operating Reserve	Other Funds
203064	CR: ACM Flooring - asbestos abatement	asbestos removal - flooring	\$0	\$3,925	\$0	\$0	\$0	\$0	\$0	\$0
203065	CCTV System Installation	security camera	\$109,731	\$0	\$0	\$0	\$0	\$0	\$0	\$0
203080	Paving repair	H&S FY20: Paving and concrete repair	\$0	\$0	\$0	\$10,998	\$0	\$0	\$0	\$0
203081	H&S FY20: Handrail replacement	H&S FY20: Handrail	\$0	\$0	\$0	\$4,000	\$0	\$0	\$0	\$0
	Fire alarm upgrade (Linden 1 and 2)	replacement	\$0	\$0	\$0	\$0	\$0	\$0	\$0	\$5,000
TOTALS	,		\$109,731	\$3,925	\$0	\$14,998	\$0	\$0	\$0	\$5,000

Annual Plan Capital Improvement Plan

Prepared for Submittal to DHCD

Capital Improvement Plan (CIP) Narrative

Including Requests to DHCD & Supporting Statements

1. Request for increased spending flexibility.

DHCD designates a spending target (cap share) and an allowable spending range for each year of the CIP. A Housing Authority may request to shift the cap shares of the first three years in order to increase scheduling flexibility. A CIP utilizing this flexibility is called an Alternate CIP. The total spending over three years and over five years must continue to meet the limits set by DHCD. DHCD will approve an Alternate CIP only with acceptable justification and only if funding is available.

Needham Housing Authority has submitted an Alternate CIP with the following justification:

• Projected spending on projects currently in bidding or construction exceeds Cap Share in one or more years of the CIP.

NHA is working on completing large Capital need projects to correct a lot of original equipment.

2. Request for additional funding.

A Housing Authority may request additional funding from DHCD for projects that qualify as emergencies, required legal compliance upgrades, or sustainability improvements.

Needham Housing Authority has not requested additional funding.

3. Overall goals of the Housing Authority's CIP

Needham Housing Authority continues to work on large projects envelope deteriorating the original buildings

4. Changes from the Housing Authority's previous CIP

Every new CIP differs from the previous CIP because projects have been completed and a new year has been added with new projects. These changes and other significant changes to the content of the CIP are highlighted below:

NHA continues with projects that solve energy savings and accessibility for all our tenants.

5. Requirements of previous CIP approval

There were no special conditions attached to the approval of our previous CIP.

6. Quarterly capital reports

Our most recent quarterly capital report (form 80 and 90) was submitted on 03/30/2020.

Annual Plan Capital Improvement Plan

Prepared for Submittal to DHCD

7. Capital Planning System (CPS) updates

Our CPS facility data has been updated with current condition information, including changes resulting from projects completed in the past year, as of 07/16/2020.

8. Project priorities

All the projects in our CIP are high priority (Priority 1 and 2 projects).

9. High priority deficiencies

We have included all of our high priority (CPS priority 1 and 2) projects in our CIP.

10. Accessibility

We are not aware of any accessibility deficiencies in our portfolio.

11. Special needs development

Needham Housing Authority does not have a special needs (167 or 689 programs) development.

12. Energy and water consumption

Our 12 most recent monthly energy reports are for months 7/2019 to 6/2020.

The following table lists the DHCD thresholds for Per Unit Monthly (PUM) expense for electricity, natural gas, oil, and water use and the developments at the Housing Authority that have expenses in excess of the thresholds, if any.

	Electric	Gas	Oil	Water
	PUM > Threshold	PUM > Threshold	PUM > Threshold	PUM > Threshold
Threshold PUM:	\$100	\$80	\$50	\$60

No developments exceed threshold values.

NHA is pursing a lean audit

13. Energy or water saving initiatives

Needham Housing Authority is currently pursuing energy or water-saving audits or grants as note NHA is pursing an energy audit with lean.

Annual Plan Capital Improvement Plan

Prepared for Submittal to DHCD

AP-2021-Needham Housing Authority-00119 had an energy audit under the Low-Income Energy Affordability Network (LEAN) program on 04/21/2019

14. Vacancy rate

Our unadjusted vacancy rate reported to DHCD is as follows. (The unadjusted vacancy rate captured in these figures is the percentage of ALL housing units that are vacant, including both offline units being used for other purposes and units with DHCD vacancy waivers.)

11% c. 667 (DHCD Goal 2%)

0% c. 200 (DHCD Goal 2%)

0% c. 705 (DHCD Goal 2%)

Needham Housing Authority will address the excess vacancies in the following manner: DHCD told me not to lease any state units while they conduct there investigation. NHA plan is too lease the units as soon as DHCD informs us we can proceed with lease ups.

15. Vacancies

Needham Housing Authority has no units listed as vacant, proposed to be vacant, or at risk of becoming vacant.

16. Other comments

NHA current plan will take care of urgent needs at this time.

CIP Approval For Needham Housing Authority for FY 2021

Formula Funding Capital Improvement Plan (CIP), WorkPlan 5001

12/10/2020

Congratulations! The CIP-2021 submitted by Needham Housing Authority is approved, subject to the following conditions:

- Your current pipeline is full so there are no new jobs to start. If something arises needing funding, please let us know. It was noted that Needham should contact LEAN for an energy audit, Here is the link to get that started https://leanmultifamily.org/. If you have any questions regarding Sustainability funds, please reach out to Greg Abbe at DHCD.
- Your LHA participates in the Regional Capital Assistance Team (RCAT) program and project implementation responsibilities are as follows:
 - o For projects with construction cost under \$10,000, the LHA has the sole responsibility to initiate, implement and manage the project. RCAT will offer technical assistance upon your request. DHCD recently revised the Small Project Guide to address statutory and policy changes. It is available on the web at http://www.mass.gov/hed/docs/dhcd/ph/small-projects/dhcdsmallprojectsguide.pdf. The Guide contains step-by-step instructions to help you make sure that your projects are done efficiently, cost-effectively and according to applicable statutes, rules and regulations. Please be sure to complete projects in accordance with the requirements and procedures described in the Guide.
 - o For projects with construction cost between \$10,000 and \$100,000 the RCAT will have lead responsibility to initiate, implement and manage the project with LHA involvement and oversight throughout the process. If you have projects in this range, you will be working with your RCAT Project Manager who will contact you to initiate your project (s). Please note that DHCD has increased the threshold for independent implementation to \$100,000 construction cost in response to the passage of Chapter 218. Projects with an estimated Construction cost greater than \$25,000 still require soliciting the professional services of an architect or engineer. (See DHCD Small Project guide "When to Hire a Designer" (http://www.mass.gov/hed/docs/dhcd/ph/small-projects/dhcdsmallprojectsguide.pdf). The RCAT may be able to provide "In House" specifications with an estimated construction cost greater than \$25,000, but requires the approval of DHCD before proceeding.
 - o For projects with construction cost over \$100,000, or projects below that threshold that are complex or have a subsequent phase that exceeds \$100,000 construction cost, DHCD will take the lead and draft a WO or RFS to hire a designer to prepare plans and specs. At this point, RCAT will not be involved in the implementation of projects in this range and you will continue to work directly with your DHCD Project Manager and DHCD design staff.

There are no projects to be managed independently by the LHA or RCAT.

There are no large or complex projects to be managed by DHCD.

Going forward, if you need to add a project that is not in your approved CIP you will need to submit a revision through CIMS. Instructions for revising your CIP can be found on the CIMS Forms menu.

Details of the Approved CIP can be found at the link to 'Approved & Active CIP Reports' on the CIMS forms page in the CIP Reports section. Projects may utilize funding from multiple sources. The 'Original Approved' report details the proposed funding as submitted by the LHA. Please feel free to call DHCD Project Manager Cynthia Barney at (617) 573-1179 with any questions.

**'Primary PM' is used to identify the agency responsible for updating a project's budget and schedule. This document was created on 12/10/2020 by Cynthia Barney, Project Manager

Maintenance and Repair Plan

Maintenance Objective

The goal of good property maintenance at a public housing authority is to serve the residents by assuring that the homes in which they live are decent, safe, and sanitary.

About This Maintenance and Repair Plan

This Maintenance & Repair Plan consists of several subsections describing maintenance systems followed by charts showing typical preventive maintenance, routine maintenance, and unit inspection tasks and schedules. These subsections are:

- a. Classification and Prioritization of Maintenance Tasks Defines and prioritizes types of work to be accomplished by maintenance staff and vendors. Explains how the housing authority is expected to respond to work orders (tasks or requests) based on the work order classification.
- b. **Emergency Response System** Defines what constitutes an emergency and how to notify staff of an emergency.
- c. **Normal Maintenance Response System** How to contact the maintenance staff for a non-emergency request.
- d. **Work Order Management** Description of the housing authority's system for managing work orders (tasks and requests).
- e. **Maintenance Plan Narrative & Policy Statement** Self-assessment, basic information, and goals for the coming year, along with a description of the housing authority's maintenance program.
- f. **Preventive Maintenance Schedule** A listing and schedule of tasks designed to keep systems and equipment operating properly, to extend the life these systems and equipment, and to avoid unexpected breakdowns.
- g. **Routine Maintenance Schedule** A listing and schedule of ordinary maintenance tasks such as mopping, mowing, raking, and trash collection required to keep the facilities in good condition.
- h. **Unit Inspections** Scheduling of annual unit inspections.

Classification and Prioritization of Maintenance Tasks

Maintenance items are tracked as "work orders" and are classified in the following categories. They are prioritized in the order listed. The following classifications and prioritization are required by the Department of Housing and Community Development (DHCD).

- I. **Emergencies** Emergencies are only those conditions which are **immediately threatening** to the life or safety of our residents, staff, or structures.
 - Goal: initiated with 24 to 48 hours.
- II. Vacancy Refurbishment Work necessary to make empty units ready for new tenants.
 - After emergencies, the refurbishment of vacancies for immediate re-occupancy
 has the highest priority for staff assignments. Everyday a unit is vacant is a day of
 lost rent.
 - Goal: vacancy work orders are completed within 30 calendar days or if not completed within that timeframe, LHA has a waiver.
- III. **Preventive Maintenance** Work which must be done to **preserve and extend the useful life** of various elements of your physical property and avoid emergency situations.
 - A thorough Preventive Maintenance Program and Schedule that deals with all elements of the physical property is provided later in the document.
 - The Preventive Maintenance Program is reviewed and updated annually and as new systems and facilities are installed.
- IV. **Programmed Maintenance** Work which is important and is completed to the greatest extent possible within time and budget constraints. Programmed maintenance is grouped and scheduled to make its completion as efficient as possible. Sources of programmed maintenance include:
 - Routine Work includes those tasks that need to be done on a regular basis to keep our physical property in good shape. (Mopping, Mowing, Raking, Trash, etc.)
 - Inspections are the other source of programmed maintenance.
 - o Inspections are visual and operational examinations of parts of our property to determine their condition.
 - o All dwelling units, buildings and sites must be inspected at least annually.
 - O Goal: Inspection-generated work orders are completed within 30 calendar days from the date of inspection, OR if cannot be completed within 30 calendar days, are added to the Deferred Maintenance Plan or the Capital Improvement Plan in the case of qualifying capital repairs (unless health/safety issue).
- V. **Requested Maintenance** Work which is requested by residents or others, does not fall into any category above, and should be accomplished as time and funds are available.
 - Requests from residents or others for maintenance work which does not fall into one of the other categories has the lowest priority for staff assignment.
 - Goal: Requested work orders are completed in 14 calendar days from the date
 of tenant request or if not completed within that timeframe (and not a health or
 safety issue), the task is added and completed in a timely manner as a part of
 the Deferred Maintenance Plan and/or CIP.

Additional Remarks by the Needham Housing Authority
PHA WEB

Annual Plan 2021 Maintenance and Repair Plan

Emergency Request System

For emergency requests call the numbers listed here. Qualifying emergency work requests are listed below.

METHOD	CONTACT INFO.	TIMES
Call Answering Service	781-444-3011	24/7
Call LHA at Phone Number	781-444-3011	Monday - Friday 8:00 AM -4:00 PM

List of Emergencies - Emergencies are those conditions which are immediately threatening to the life or safety of our residents, staff, or structures. The following is a list of typical conditions that warrant an emergency response. If there is an emergency condition whether or not enumerated on this list please notify the office or answering service at the numbers listed above. If you have any questions regarding this list or other matters that may constitute an emergency, please contact the Needham Housing Authority main office.

QUALIFYING EMERGENCY WORK REQUESTS
Fires of any kind (Call 911)
Gas leaks/ Gas odor (Call 911)
No electric power in unit
Electrical hazards, sparking outlets
Broken water pipes, flood
No water/ unsafe water
Sewer or toilet blockage
Roof leak
Lock outs
Door or window lock failure
No heat
No hot water
Snow or ice hazard condition
Dangerous structural defects
Inoperable smoke/CO detectors, beeping or chirping
Frequent Lightening Strikes that blows out transformers

Normal Maintenance Request Process

Make normal (non-emergency) maintenance requests using the following methods:

METHOD	CONTACT INFO.	TIMES
Text Phone Number		
Call Answering Service	781-444-3011	247
Call Housing Authority Office	781444-3011	Monday - Friday 8:00 AM -4:00 PM
Submit Online at Website		
Email to Following Email		
Other		

Work Order Management

A. DHCD review of this housing authority's operations shows that the authority uses the following system for tracking work orders:

Type of work order system: DHCD's usual on-site review for this housing authority's work order system was cancelled due to the COVID-19 emergency.

Work order classification used:

Emergency	
Vacancy	
Preventative	
Maintenance	
Routine	
Inspections	
Tenant Requests	

B. We do not track deferred maintenance tasks in our work order system.

C. Our work order process includes the following steps:

Step	Description	Checked steps are used by LHA
1	Maintenance Request taken/submitted per the standard procedures listed above for the Emergency Request System and the Normal Maintenance Request Process.	V
2	Maintenance Requests logged into the work system	\checkmark
3	Work Orders generated	\checkmark
4	Work Orders assigned	✓
5	Work Orders tracked	\checkmark
6	Work Orders completed/closed out	✓
7	Maintenance Reports or Lists generated	✓

Maintenance Plan Narrative

Following are Needham Housing Authority's answers to questions posed by DHCD.

A. Narrative Question #1: How would you assess your Maintenance Operations based on feedback you've received from staff, tenants, DHCD's Performance Management Review (PMR) & Agreed Upon Procedures (AUP), and any other sources?

NHA is taken the feedback and implementing and we are in future projects.

B. Narrative Question #2: What changes have you made to maintenance operations in the past year?

NHA has taken a new preventive maintenance plan and is in affect.

C. Narrative Question #3: What are your maintenance goals for this coming year?

NHA goals are to create new project in the CIP to hell with preventive maintenance.

D. Maintenance Budget Summary

The budget numbers shown below are for the consolidated budget only. They do not include values from supplemental budgets, if any.

	Total Regular Maintenance Budget	Extraordinary Maintenance Budget
Last Fiscal Year Budget	\$209,780.00	\$20,000.00
Last Fiscal Year Actual Spending	\$180,594.00	\$42,524.00
Current Fiscal Year Budget	\$0.00	\$0.00

E. Unit Turnover Summary

# Turnovers Last Fiscal Year	3
Average time from date vacated to make Unit "Maintenance Ready"	132 days
Average time from date vacated to lease up of unit	242 days

Attachments

These items have been prepared by the Needham Housing Authority and appear on the following pages:

<u>Preventive Maintenance Schedule</u> - a table of preventive maintenance items showing specific tasks, who is responsible (staff or vendor), and the month(s) they are scheduled

<u>Deferred Maintenance Schedule</u> - a table of maintenance items which have been deferred due to lack of resources.

r.	^	200		S	e		e in the second		
ŧ.			_	-	-	100	O		
E		202		10.7		`	ш	-	

667-1 Linden Street

TASK	Frequency	Ву	Jan	Feb	Mar	Apr	May	Jun	Jul	Aug	Sep	Oct	Nov	De.
FLAT ROOF - Clear drains/scuppers, debris	Monthly/	Staff /	Х	X	х	X	X	Х	X	X	Χ	x	Х	Х
	Bi-Annually	Vendor			9.1		i		·				<u> </u>	<u> </u>
Check cracks, water pooling, leaks, flashing	Monthly	Staff	X	Х	X	Х	X	Х	X	X	X	X	X	Х
Reseal Joints	Every 5yrs	Vendor			<u> </u>		X				<u> </u>		<u> </u>	
SLOPED ROOF - Remove moss, clear debris from	Bi-Annually	Staff /				Ιx	1					x		
gutters/downspouts		Vendor			<u> </u>						<u></u>		<u> </u>	
Recaulk roof flashing	Every 2 Yrs /	Staff /				x								
<u> </u>	As Needed	Vendor											<u> </u>	<u>. </u>
WALLS - Repair mortar joints, Replace Bricks (as	Annually /	Staff /				X								
needed)	As Needed	Vendor			<u> </u>									
WINDOWS - Wash, re-caulk if needed	Annually	Staff /		1		Ιx		·						
WINDOWS - Wash, Te-cault it fleeded	Atmostly	Vendor												L
DOORS - Wash, check weather stripping, re-paint	Annually	Staff				х							1	'
as needed	Annually	Stall				· ^	ļ							L
DECKS, EXT STAIRS - Wash	Annually	Staff			Ţ	X					Γ.		İ	
FOUNDATION - Check cracks, vent covers	Annually	Staff				X								
EVERTOR CUREACES FIVEURES Describ	· F	Staff /												
EXTERIOR SURFACES, FIXTURES - Refinish	Every 10yrs	Vendor				ļ	1				ĺ	1		١.
						1								
						İ	1							
			· .	<u> </u>			 	.				T		
			i -	<u> </u>		1		1	· · · · · · · · · · · · · · · · · · ·					Т
							 							1
	•						T			İ .				
WOOD FLOORS - Refinish, polish	As Needed	Staff	ļ		1].			T
VINYL FLOORS - Refinish, polish	As Needed	Staff		1			1						1	
		Staff /		1					i					
CEILINGS - Refinish	As Needed	Vendor			1							1		
		Staff /	1		1	1							1	1
WALLS - Refinish	As Needed	Vendor			1				ĺ]	1	1	١.	
WALLS - Recaulk (kitchen and bath)	As Needed	Staff-/	†	1	1	-	-	†		1		1	1	T
FLOORS - Professionally clean common area	Annually	Vendor			T	Х	1							
WALLS - Wash off hand prints and dirt in high	Weekly	Staff	X	Х	Х	Х	Х	Х	Х	Х	Х	Х	X	
								<u> </u>	ļ	<u> </u>				1_
			1		-	1	<u> </u>		↓	ļ	ļ.	.	<u> </u>	_
				<u> </u>			 			ļ		<u> </u>		4
					4				<u> </u>					
				ويتالم								سننها		
PEST CONTROL - Notify residents, Apply Chemicals	Monthly /	Vendor	Х	X	X	- X	l x	Х	Х	X	X	X	x	
	As Needed		<u>. </u>				1				4_			_
	Monthly /													
KITCHEN - Clean Range, Microwave, Refrigerator	Annually	Staff	Х	X	X	Х	X	Х	X	X	Х	X	X	
GAS STOVE - Valve and line cleaning		Vendor	†	\top		1	1	†	1	†	X	+	+	\top
LAUNDRY - Wipe surfaces, empty trash, mop floor, clean		<u> </u>	+	+ .	 	 	 	 	+	+		1	+	
behind machines, check lint traps and clean as needed		Staff	Х	X	X	Х	X	Х	Х	Х	Х	X	X.	
LAUNDRY - Professionally clean dryer vents		Vendor	1	T	1	T		1	\top		Х	1	Ţ,	T

Needham Housing	and Agents	na Walio ili	667	1 Lii	nden	Stre	et					3 () 2 () 3 () 3 ()		
TASK	Frequency	Ву	Jan	Feb	Mar	Apr	May	Jun	Jul	Aug	Sep	Oct	Nov	Dec
Clean, mop floor, wash out containers	Weekly	Staff	Х	Х	Х	Χ	Х	Χ	X	Х	Х	χ.	χ	χ
Cans (Trash / Recycle) - Regualr pickup	Bi-Weekly / Weekly	Staff	X,	х	х	х	х	Х	х	х	Х	х	X	Х
		<u> </u>			<u> </u>	ļ								<u> </u>
										,				
教文化					,			٠.						
Aerate lawn/overseed/top dress with compost	Annually	Staff				Х			,					
Mulch landscape beds	Annually	Staff				Х								
Shrubs, Trees (remove broken, dead, deformed branches)	Weekly / Seasonal	Staff	Х	х	Х	Х	Х	Х	Х	х	Х	Х	X	Х
Remove weeds (don't let weeds go to seed)	Daily	Staff	х	х	х	Х	х	х	Х	х	х	Х	х	Х
Protect Shrubs (winter)	Seasonally		<u> </u>	_	ļ							X	X	
Pest / Disease - Monitor, Integrated Pest Mgmt & Natural Gardening. DON'T use products harmful to environment	Monthly	Staff				х	х	х	х	х	х	х		
Watering/Irrigation - soak (dry out before watering again)	Weekly / Seasonal	Staff				х	х	х	х	Х	х	х		
	· · · · · · · · · · · · · · · · · · ·					-	ļ. <u>-</u>							<u></u>
					 					ļ				$\vdash \neg$
						3324 11.		67 s 55 °						
Spring (Start) / Fall (Shutdown) - blow out lines	Bi-Annually	Vendor					Х			. 25 s. <u> </u>		X		
													y 1	
Signage - inspect, clean, repair as needed	Monthly	Staff	Х	Х	Х	Х	Х	Х	Х	Х	Х	Х	Х	Х
Walks, Paving, Curbs - monitor, clean, repair as needed	Monthly	Staff	х	х	х	х	х	x	х	х	X	Х	х	х
Parking Lot - Monitor condition, clean and reseal as needed	Annually	Staff / Vendor									Х			
Fence - monitor condition, clean and repaint as needed	Annually	Staff					х.				,			
					†	<u> </u>						 		

667-1 Linden Street

TASK	Frequency	Ву	Jan	Feb	Mar	Apr	May	Jun	Jul	Aug	Sep	Oct	Nov	Dec
FURNACE, AHU - Filter Changing / Cleaning, Service	Annually	Staff / Vendor		- 02	Iorei	- Apr	indy	Juli	- Out	Aug	Х	000	1404	Det
FCU, Window AC Filters, Duct Cleaning - Clean,	Bi-Annually	Staff					x						х	
Replace as needed Air Source Heat Pumps - Check Oil	Monthly	C+-ff			- 7					<u>.</u>		.,		
Co-Gen System	Bi-Annually	Staff Vendor	Х	X	Χ.	X	X	Х	Х	X	Х	Х	X	X
							<u> </u>							
													-	
Test / Check Water Temperatures	Bi-Annually / Annually	Staff					х					х		
Lubricate valves and pumps	Bi-Annually	Vendor	ļ				х					х		
Clean, Test integrity, Change Washers	Annually	Staff / Vendor									х			
Test pressure	Weekly	Staff	Х	Х	X	Х	.X	X	X	Х	Х	Х	Х	Х
	· · · · · · · · · · · · · · · · · · ·													
Toilets - check for leaks, running water	Annually	Staff			: \v · \v ·			Х	· . ·	1	·			1 11
Faucets and shut-offs - check for leaks, drips	Annually	Staff					<u> </u>	х						
Boilers/HW Tanks - Inspect, service	Quarterly	Staff / Vendor			Х			X			х			X
Pumps - sump pump in basement, confirm operational	Weekly / Monthly	Staff	х	įх	х	х	х	х	х	x	х	х	х	х
	sanjiran sajiran na ma													
Inspect, Test Backflow	Annually	Vendor	384					v	j					3
moreog reservation	Atmostly	Vendor						X		 				
					MARIA Takan Mara		(1) 14 1 111 12 1	P15.	* ************************************		. 1373	1.50		
Clean, Lubricate valves and pumps Replace toilet mechanism	Bi-Annually Every 5yrs	Vendor Staff /			<u> </u>	ŀ	X				Х	Х		
Test system integrity	Annually	Vendor Staff / Vendor				ļ <u></u>					х			
					,								<u> </u>	H
其1947年的表現自然的學習及例如 1945年的主意				2. (2. E. 2.		ing A. (A.) Maratan				(0)	91572 1533	in se		
Clean, Lubricate valves and pumps	Bi-Annually	Vendor	<u>.</u>				Х					х		_
Test system integrity	Annually	Staff / Vendor			key propri	D-038-00	90 g 10 <u>1</u>				Х			
Tighten connections in transformers and junctions	As Needed	Vendor		A villa		Re	ecomme	nded by	DHCD's	Handbo	ok.			15.4
Clean, Test	As Needed	Vendor	Howev	er, if thi	is was r	iever pe	rformed	, then it	should	be peri	ormed i	y licen:	sed EC	after
			91.32			in Light	frared to	est by a	esting	Compa	iny		9725U E	
System (Hardwired) - Clean, Test	Annually	Vendor							Χ					
Fire Extinguishers - Test, Recharge, Replace (if necessary)	Annually	Vendor							Х					Π

Frequency	By			THE !	Apr	May	Jun	Jul	Aug	Sep :	Uct	NOV	Dec
Monthly	Automatic	Χ.,	X	Χ	X	Χ	_ X -	X	Χ	X	X	Χ.	Х
Every 10hrs use	Vendor	re-rational de		agent complete in		7	t to		t and the second	NE TO SERVICE SERVICES	e Company	Z	
Monthly	Staff	Χ.,	Χ	Χ	Χ.	Χ	χX	Χ	X	X	χ	Х	Χ
Annually	Staff		9 10	1 757	1 - 1 - 14.	45% 75		Х	· · · · ·	100		1 7 7	- 3-7
Monthly / Quarterly	Staff	Χ	Х	Х	Х	Х	Х	Х	Х	Х	Χ	Х	Х
Monthly	Staff	Х	X	Χ	Χ.	X	Х	X	X	Χ.	X	X.	, X
Monthly	Staff	Χ	X	Χ	X	X	X,	Χ	χ	X	Χ	X	X
Monthly	Staff	Х	Χ	Χ	Χ	Х	Χ	Χ	Х	Χ	Х	Х	X
Quarterly / Annually	Vendor			Х			Х	,		Х			Х
Monthly	Staff	Х	X	Х	Х	Χ	Х	Χ	X	Х	Х	Х	Х
	Monthly Annually Monthly Monthly Monthly Monthly Monthly Annually	Monthly Staff Annually Staff Monthly Staff Monthly Staff Monthly Staff Monthly Staff Vendor Annually Vendor	Monthly Staff X Annually Staff X Monthly Staff X Quarterly Vendor Annually Vendor	Monthly Staff X X Annually Staff Monthly Staff X X Monthly Staff X X Monthly Staff X X Monthly Staff X X Monthly Staff X X Monthly Staff X X Monthly Staff X X Monthly Staff X X Monthly Staff X X Annually Vendor	Monthly Staff X X X Annually Staff Monthly Staff X X X Monthly Staff X X X Monthly Staff X X X Monthly Staff X X X Monthly Staff X X X Monthly Staff X X X Annually Vendor X	Annually Staff X X X X X X Annually Staff X X X X X X X X X X X X X X X X X X	Monthly Staff X <th< td=""><td>Monthly Staff X <th< td=""><td>Monthly Staff X <th< td=""><td>Monthly Staff X <th< td=""><td>Monthly Staff X <th< td=""><td>Monthly Staff X <th< td=""><td>Monthly Staff X <th< td=""></th<></td></th<></td></th<></td></th<></td></th<></td></th<></td></th<>	Monthly Staff X <th< td=""><td>Monthly Staff X <th< td=""><td>Monthly Staff X <th< td=""><td>Monthly Staff X <th< td=""><td>Monthly Staff X <th< td=""><td>Monthly Staff X <th< td=""></th<></td></th<></td></th<></td></th<></td></th<></td></th<>	Monthly Staff X <th< td=""><td>Monthly Staff X <th< td=""><td>Monthly Staff X <th< td=""><td>Monthly Staff X <th< td=""><td>Monthly Staff X <th< td=""></th<></td></th<></td></th<></td></th<></td></th<>	Monthly Staff X <th< td=""><td>Monthly Staff X <th< td=""><td>Monthly Staff X <th< td=""><td>Monthly Staff X <th< td=""></th<></td></th<></td></th<></td></th<>	Monthly Staff X <th< td=""><td>Monthly Staff X <th< td=""><td>Monthly Staff X <th< td=""></th<></td></th<></td></th<>	Monthly Staff X <th< td=""><td>Monthly Staff X <th< td=""></th<></td></th<>	Monthly Staff X <th< td=""></th<>

edham Housing			ا بروت	1 Lin	.ueil	JUG	- L		:					
TASK	Frequency	Ву	Jan	Feb	Mar	Apr	May	Jun	Jul	Aug	Sep	Oct	Nov	D.
lattery Heat / Smoke Detectors - Test, Change batteries	Annually										X			
Test hardwired detectors (with System)	Annually		-		` `				· · · · · ·		X			١
						i.								
Notify Residents, Install Chemicals	Monthly / As Needed	Vendor	X	Х	X	х	Х	Х	Χ	Х	Х	Х	Х	<u>;</u>
Refinish floors	At Tumover / As Needed								,					
Refinish	At Turnover / As Needed											e.		
Refinish	At Turnover / As Needed	•												
Descrite Britains and halls	At Tumover /												 	
Recaulk (kitchen and bath)	As Needed			<u></u>			ļ.,							
VITALIEN CISCO NO.	A					11.00						· · · · · ·		
KITCHEN - Clean Range, Microwave, Refrigerator GAS STOVE - Valve and line cleaning	Annually	Vond	<u> </u>	 	<u> </u>		<u> </u>		ļ	 	X	<u> </u>	 	ļ
UNIT APPLIANCES - clean interior and exterior, vacuum	Annually	Vendor Resident	 				 			 	X	ļ	-	├-
under and behind	Annually	Staff						X		<u> </u>	<u> </u>	<u>. </u>		
			4 5			157								
Air Source Heat Pumps - Vacuum, Clean Condenser	Annually	Staff Staff /	 							ļ		X		╄
Unit Forced Hot Water - Check for Air locks, Bleed	Annually	Vendor		ŀ							Х	Х	1	
Unit Electrical Baseboard - Vacuum around fins	Annually	Resident										Х	İ	
Unit Forced Hot Air - Vacuum Vents	Annually	Resident										Х		
Unit Bathroom Fans - Inspect, Vacuum, Clean covers	Annually	Resident	· ·	ļ				X	ļ				ļ	Ļ
			-	<u> </u>	ļ				ļ				ļ	╀
			 		<u> </u>	ļ . <u></u> .	ļ			 			 -	╬-
							\vdash	 		-		 		\vdash
	evision in the second					. :								
TASK	Frequency	Ву	Jan	Feb	Mar	Арг	May	Jun	Jul	Aug	Sep	Oct	Nov	D
1.AUT	ricquency		Jan	Len	IVIALI	Apr	Iviay	Jun	Jui	Aug	aep	OGL	MOA	-
Lubricate, Change Filters	Per Manufacturers Recommendations	Vendor	-									Х		
Change tires	Rotate Annually	Vendor	<u> </u>				ļ	<u> </u>		ļ		X.		1
Replace brakes, other fixed life parts	Per Manufacturers Recommendations	Vendor			,	-						х		
Change brushes on sweepers	Annually	Vendor						<u> </u>				Х		
Annual Sticker (Vehicles, Trailers)	Annually (Varies)	Vendor			240,2375	5(3)4(5(5).	-egyesses	CONT. NO.			2 68 84 1	eskiras		
		Marie e	3 4 33		anioi 						4 of 2000.		1 (V). ()	
ALL WORK by Service Contract	Per Manufacturers Recommendations	Vendor								-	1.	X		-
OIL - Check Level , Change, Replace Filter	Per Manufacturers Recommendations	Staff										х		
	Per Manufacturers Recommendations											X		
Air Filter - Replace Foam/Paper Air cleaner	(OR Every Season)	Staff										1		
	Per Manufacturers											x		
Replace Spark Plug, In-line Fuel Filter	Recommendations (OR Every 100 Hrs)	Staff						1 .		Î		^		
Prep Work Season Start, Season End)	Bi-Annually	Staff	+	†	x	+-	+-	 	 	+	1	X	-	+
LIEB MOLK 2503011 2fgi f. 2503011 Fild i														L.

Needham Housing		A STATE OF STATE	667	2 Lir	nden	Stre	et			5 + 19	1 1 1 1 1 1		,	
TASK	Frequency	Ву	Jan	Feb	Mar	Apr	May	Jun	Jul	Aug	Sep	Oct	Nov	Dec
FIAT BOOK Classical Action	Monthly /	Staff /											٠,	_
FLAT ROOF - Clear drains/scuppers, debris	Bi-Annually	Vendor	X	Х	Х	Х	Х	Х	Х	X	Х	Х	X	Х
Check cracks, water pooling, leaks, flashing	Monthly	Staff	х	Х	Х	Х	Х	· X	X	X	Х	Х	Х	Х
Reseal Joints	Every 5yrs	Vendor					Х				,			
SLOPED ROOF - Remove moss, clear debris from	Bi-Annually	Staff /				х						v		
gutters/downspouts	<u></u>	Vendor				: ^			-			Х		
Recaulk roof flashing	Every 2 Yrs /	Staff /				X								
	As Needed	Vendor				^	<u> </u>	,						
WALLS - Repair mortar joints, Replace Bricks (as		Staff /				х								
needed)	As Needed	Vendor			<u> </u>	_^_							<u> </u>	
WINDOWS - Wash, re-caulk if needed	Annually	Staff-/		İ		Х								
fly	7 11112311 y	Vendor				^								
DOORS - Wash, check weather stripping, re-paint as needed	Annually	Staff				х					٠,	<u> </u> 	!	
DECKS, EXT STAIRS - Wash	Annually	Staff		· · · · · · · · · · · · · · · · · · ·		X						<u> </u>		
FOUNDATION - Check cracks, vent covers	Annually	Staff				Х						· · · · ·		
EXTERIOR SURFACES, FIXTURES - Refinish	Every 10yrs	Staff / Vendor							-					
			i							†				
										†			<u> </u>	_
							· · · · ·							
												10 mm. 11 mm.		in serior Politica
WOOD FLOORS - Refinish, polish	As Needed	Staff												
VINYL FLOORS - Refinish, polish	As Needed	Staff												
CEILINGS - Refinish	As Needed	Staff /											Ŀ	
OCILITAD INCINISI	A3 Needed	Vendor												l
WALLS - Refinish	As Needed	Staff /		1										
		Vendor	<u> </u>			ļ	ļ <u>.</u>	<u> </u>		<u> </u>			<u> </u>	
WALLS - Recaulk (kitchen and bath)		Staff /	 	<u> </u>	ļ			<u> </u>	ļ	ļ		ļ	<u> </u>	
FLOORS - Professionally clean common area WALLS - Wash off hand prints and dirt in high		Vendor Staff	V	 		X	 	<u> </u>	V	 	ļ.,			
WALES - Wash on Hand Divies and Out III High	vveekiy	Stall	X	X	X	X	X	X	X	X	X	X	X.	X
		-		 	<u> </u>	-				 		 		
						†	† •		١.	1	<u> </u>	<u> </u>	-	1
						!	<u> </u>			1		 	 	1
		n is vi, se	i Karina	17:517:00			N. F				10949		VL. 5	FW.
PEST CONTROL - Notify residents, Apply Chemicals	Monthly / As Needed	Vendor	х	х	Х	х	х	х	Х	Х	Х	х	х	Х
· · · · · · · · · · · · · · · · · · ·			12 (34)	in a 21 cas		0.4	3160		8 (5)	1/3.76				
KITCHEN - Clean Range, Microwave, Refrigerator	Annually	Staff	Х	x	X-	· х	х	Х	х	Х	х	х	Х	Х
GAS STOVE - Valve and line cleaning		Vendor	1	<u> </u>	1		<u> </u>				Х			
LAUNDRY - Wipe surfaces, empty trash, mop floor, clean behind machines, check lint traps and clean as needed		Staff	X,	X	X	X	X	Х	X	x	Х	X	x	x

LAUNDRY - Professionally clean dryer vents

Vendor

Annually

leedham Housing			667-	2 Lir	iden	Stre	et	., 5., 4 <u></u>						
TASK	Frequency	Ву	Jan	Feb	Маг	Apr	May	Jun	Jul	Aug	Sep	Oct	Nov	Dec
Clean, mop floor, wash out containers	Weekly	Staff	X	Χ	X	Х	Х	Х	X	Ιx	Х	Χ	Х	X
Cans (Trash / Recycle) - Regualr pickup	Bi-Weekly / Weekly	Staff	Х	х	Х	х	х	Х	X	х	х	х	х	х
	·													
Aerate lawn/overseed/top dress with compost	Annually	Staff				Х								
Mulch landscape beds	Annually	Staff				Х								
Shrubs, Trees (remove broken, dead, deformed branches)	Weekly / Seasonal	Staff	Х	х	Х	Х	Х	Х	Х	Х	. х	Х	Х	Х
Remove weeds (don't let weeds go to seed)	Daily	Staff	х	х	х	x	х	×	Х	х	х	х	х	Х
Protect Shrubs (winter)	Seasonally											Х	х	
Pest / Disease - Monitor, Integrated Pest Mgmt & Natural Gardening. DON'T use products harmful to environment	Monthly	Staff				х	х	X	х	х	х	Х		
Watering/Irrigation - soak (dry out before watering again)	Weekly / Seasonal	Staff				х	х	х	х	х	х	х		
	<u> </u>			-										-
				-										
					<u> </u>					 	<u> </u>		 	
									x		2.50			4. 3
Spring (Start) / Fall (Shutdown) - blow out lines	Bi-Annually	Vendor					х					х	,	
Signage - inspect, clean, repair as needed	Monthly	Staff	Х	Х	Х	Х	Х	X	Х	Х	Х	Х	Х	X
Walks, Paving, Curbs - monitor, clean, repair as needed	Monthly	Staff	х	X.	х	Х	х	X	х	х	Х	х	х	х
Parking Lot - Monitor condition, clean and reseal as needed	Annually	Staff / Vendor									Х			-
Fence - monitor condition, clean and repaint as	Annually	Staff	1	<u> </u>		1	X	l		_		 	 	1

eedham Housing	·		667	2 Lir	iden	Stre	et			· · · · · · · · · · · · · · · · · · ·				
TASK	Frequency	Ву	Jan	Feb	Mar	Apr	May	Jun	Jul	Aug	Sep	Oct	Nov	De
FURNACE, AHU - Filter Changing / Cleaning, Service	Annually	Staff / Vendor									х			
FCU, Window AC Filters, Duct Cleaning - Clean, Replace as needed	Bi-Annually	Staff					х					-	х	
Air Source Heat Pumps - Check Oil	Monthly	Staff	Х	Х	Х	Х	X	Х	X	X	Х	Χ	Х	X
Co-Gen System	Bi-Annually	Vendor					Х						Х	
					1 1 1	1.11		100		4 - 1 - 1				1 1
Test / Check Water Temperatures	Bi-Annually / Annually	Staff	:				х					х		
Lubricate valves and pumps	Bi-Annually	Vendor					Х					Х		
Clean, Test integrity, Change Washers	Annually	Staff / Vendor									x			
Test pressure	Weekly	Staff	Х	Х	Х	X.	Х	Х	Х	Х	Х	Х	Х	. >
		N-1, 1, 11				1997						Exp. Ox		
Toilets - check for leaks, running water	Annually	Staff						Х		التجمية				
Faucets and shut-offs - check for leaks, drips	Annually	Staff			·			х						
Boilers/HW Tanks - Inspect, service	Quarterly	Staff / Vendor			Х			х			х			;
Pumps - sump pump in basement, confirm operational	Weekly / Monthly	Staff	х	х	×	х	Х	х	х	х	х	х	х	,
		<u> </u>					ļ	ļ	ļ			ļ	<u> </u>	
	•	 	-	-			-	-	-	 		-	1	
					53 V 150 J				y ny	V 240 (2000) V 240 (2000)	11111111) Max	
Inspect, Test Backflow	Annually	Vendor						X						
1947 (B. 1984) - 1447 (B. 1951) Berlinder (B. 1948) Berlinder (B. 1988) 1948 (B. 1988) 1948 (B. 1988) 1948 (B.	58.6767 K 179.	Authorities (1990)		y 3 f %] 6 ,5 ((9), 0)			0.75					(5.0
Clean, Lubricate valves and pumps	Bi-Annually	Vendor	: \$: 				Х	STABARA.				X		(2)
Replace toilet mechanism	Every 5yrs	Staff / Vendor									х			<u> </u>
Test system integrity	Annually	Staff / Vendor					,				х			

			14.77	6 13s4570s.	EPAKA S				igadž)	district	74%			
Clean, Lubricate valves and pumps	Bi-Annually	Vendor					Х					Х		L
Test system integrity	Annually	Staff / Vendor	::			m _{ini} sa s		1,7,4,73			Х		1 <u>1 1971</u>	
Tighten connections in transformers and junctions	As Needed	Vendor			E POPELS	R	ecomme	nded by	DHCD	s Handb	ook.	1-1/-0		. 1X.11
Clean, Test	, ,	Vendor	Howe	ver, if th	is was I	never pe		d, then i	t should	d be per	formed	by licer	sed EC	afte
System (Hardwired) - Clean, Test		Vendor	+	+	-	<u> </u>			X	+	-	 	+	+
Fire Extinguishers - Test, Recharge, Replace (if necessary)	Annually	Vendor			1			1	X	1				

		and Tubers to the State of the	A 82 B00 - 4	VENOVO NASTATI		er esterior.			774°- 21176a-r.	I manadisin ing	a Europe	Market was	- 200006	inger ste
IASK	Frequency	Βÿ	Jan			41.4	4 4 4 7 4	Jun	1.00		Sep			
Test	Monthly	Automatic	X	X	χ	Х	Х	Х	Х	Х	X	Χ	Х	X
Lubricate	Every 10hrs use	Vendor												_
Small Generators	Monthly	Staff	Х) X	Χ	Х	X	Χ	X	X	Χ.	X	X	Х
Recharge batteries	Annually	Staff			\$1.000 p.				Χ	Ţ	· ()			
Test	Monthly / Quarterly	Staff	Х	Χ	Х	Х	Х	Х	Х	Х	X	Х	х	Х
Lighting - clean fixtures, replace lamps as needed	Monthly	Staff	X	Χ	Χ	X	X	X.	Χ.	X	X	X	Χ.	χ
Test system	Monthly	Staff	X	X	X	Х	Х	Χ	X	X	Χ	X	Х	·)
Test lights	Monthly	Staff	Х	Х	Х	Х	Χ	X	Х	X	Х	Χ	Х	, '>
Mechanical - professional service contract	Quarterly / Annually	Vendor			Х			Х			Х			>
Clean compactors, Lubricate machinery	Monthly	Staff	X	Х	Х	Х	Χ	Х	X	X	X	Х	X)
Lubricate trash chute doors	Bî-Annually	Staff				Х						Х		

Needham Housing			667	2 Lin	den	Stre	et							
TASK	Frequency	Ву	Jan	Feb	Mar	Apr	May	Jun	Jul	Aug	Sep	Oct	Nov	Dec
Battery Heat / Smoke Detectors - Test, Change batteries	Annually			·				. 1			X			
Test hardwired detectors (with System)	Annually										Χ			
	Monthly /													
Notify Residents, Install Chemicals	As Needed	Vendor	Х	Х	Х	X	Х	Х	Х	Х	X	Х	Х	X
	417	<u>.</u>	,			. · · · · .							1	
Refinish floors	At Turnover / As Needed											·		
				1										
Refinish	At Tumover / As Needed													
	그리 병생 집	<u> </u>						,	11. j. 1		9 a 2 3 3 4		ila i	
Refinish	At Turnover / As Needed		,		·				<i>;</i>					
Recaulk (kitchen and bath)	At Tumover /												 	
Necault (Alterell and Datif)	As Needed	e Kriza jeze	1 1 1 1 1									l Serbago	l (mm)	meet i
KITCHEN - Clean Range, Microwave, Refrigerator	Annually										Х			7 57
GAS STOVE - Valve and line cleaning	Annually	Vendor	1								Х			
UNIT APPLIANCES - clean interior and exterior, vacuum	Annually	Resident						х						
under and behind		Staff												- 1 × 1
Air Source Heat Pumps - Vacuum, Clean Condenser	Annually	Staff										Х		
Unit Forced Hot Water - Check for Air locks, Bleed	Annually	Staff /									Х	Х		
Unit Electrical Baseboard - Vacuum around fins	Annuaily	Vendor Resident	+	_	 	1		 		 .		X	 	<u> </u>
Unit Forced Hot Air - Vacuum Vents	Annually	Resident				ļ ·						Х		
Unit Bathroom Fans - Inspect, Vacuum, Clean covers	Annually	Resident					ļ	Х	<u> </u>					
			-		<u> </u>		 	-		<u> </u>		-	┼	1
			-	<u> </u>		 	+		-	 	 			-
				1			İ							
														
		May 1.				ŅĒG.					Ž			
TASK	Frequency	Ву	Jan	Feb	Mar	Apr	May	Jun	Jul	Aug	Sep	Oct	Nov	Dec
Lubricate, Change Fifters	Per Manufacturers	Vendor								'		X		
Change lines	Recommendations	Vonder			-	<u> </u>			 			X	 	┼
Change tires	Rotate Annually	Vendor				 	 		 	1	+	+^	-	+
Replace brakes, other fixed life parts		Vendor										X		
Change brushes on sweepers	Recommendations Annually	Vendor		+		 		<u> </u>	-			X	+	┼
Annual Sticker (Vehicles, Trailers)	Annually	Vendor				 	1		 		1	1	-	
Asilida Oscilei (Verioles, Trailers)	(Varies)	VCHOO	Ç		(America)	143,400,50		s eg are eg	1 (100 pt)	a de como	19 1 9100			
A DESCRIPTION OF THE PROPERTY	· (1) (4) (1) (4) (4) (4) (4) (4) (4) (5) (5) (5) (6) (6) (6) (6) (6) (6) (6) (6) (6) (6	Alexandra (Alexandra)	de differ	100000000000000000000000000000000000000	Si vocialità	10450460	esc of the late.	. SANGE	100.000.000	C.9.AG \$1534	118401	1/03/152/53	(Constants)	adg. birasa
	Per Manufacturers				1						1	X		
ALL WORK by Service Contract	Recommendations	Vendor		+			- 	+	-	 	+	-	+-	 -
	Per Manufacturers			1								x		
OIL - Check Level , Change, Replace Filter	Recommendations	Staff	-	+	+	+			+	+	+	+	+	+-
	Per Manufacturers											x		
Air Filter - Replace Foam/Paper Air cleaner	Recommendations (OR Every Season)	Staff										"		
741 - 1444 - Replace Founds ages An orealist		Jun		-		1	+	1	1	1			1	† –
	Per Manufacturers Recommendations											X		
Replace Spark Plug, In-line Fuel Filter	B .	Staff												
Prep Work Season Start, Season End	Bi-Annually	Staff			Х							Х		
Snow Removal and Sanding Equipment	Annually	<u> </u>	· ·			 - -			+-		-	X	+-	
\mathbf{I}	1.	1 .		I	I	.l	-	Ī.	1 .	ļ	1	1 '	1.	I

eedham Housing		3. 5. 1 <u>1 1 2 2 2 2</u>	667-	3 Ch	amb	ers S	tree	t			iga _t di <u>e da</u> e		in the second	
VASIK	Frequency	Ву	Jan	Feb	Mar	Apr	May	Jun	Jul	Aug	Sep	Oct	Nov	Dec
FLAT ROOF - Clear drains/scuppers, debris	Monthly /	Staff /	х	Х	Х	х	Х	х	х	Х	х	Х	х	х
	Bi-Annually	Vendor				1								<u> </u>
Check cracks, water pooling, leaks, flashing Reseal Joints	Monthly	Staff	X	· X	X	X	, X	X	Χ.	X	X	X	Х	X
	Every 5yrs	Vendor	-			├	Х		<u> </u>		<u> </u>	<u> </u>		
SLOPED ROOF - Remove moss, clear debris from	Bi-Annually	Staff /				Χ.		:				X		
gutters/downspouts	Francis 2 Mars 1	Vendor		· · · ·		├	<u> </u>	ļ		 -	 	 	├	
Recaulk roof flashing	Every 2 Yrs /	Staff /				x			ŀ					
DATE OF THE PARTY	As Needed	Vendor	 			-	 			<u> </u>	├	<u> </u>	-	
WALLS - Repair mortar joints, Replace Bricks (as	Annually /	Staff /				Х						١.		1
needed)	As Needed	Vendor	 			 				ļ	 	 	<u> </u>	├
WINDOWS - Wash, re-caulk if needed	Annually	Staff /			·	Х								
	•	Vendor	-		<u> </u>	ļ					├	<u> </u>	ļ	 _
DOORS - Wash, check weather stripping, re-paint	Annually	Staff				Ιx		•						1
as needed			<u> </u>		ļ	1		ļ		<u> </u>	<u> </u>			—
DECKS, EXT STAIRS - Wash	Annually	Staff			ļ	X			<u> </u>	<u> </u>	<u> </u>		ļ	<u> </u>
FOUNDATION - Check cracks, vent covers	Annually	Staff	+ :		ļ	X	ļ	<u> </u>		ļ.,	<u> </u>	<u> </u>	-	<u> </u>
EXTERIOR SURFACES, FIXTURES - Refinish	Every 10yrs	Staff /			ļ				1					
, · · · · · · · · · · · · · · · · · · ·		Vendor				ļ	<u> </u>	<u> </u>	ļ	ļ	<u> </u>		<u> </u>	<u> </u>
-	·		ļ			ļ	ļ	ļ	L	Ļ		ļ		<u> </u>
		ļ	ļ	· ·				<u> </u>		ļ	ļ	ļ	<u> </u>	
			<u> </u>	<u> </u>	<u> </u>		ļ		<u> </u>		<u> </u>	<u> </u>	<u> </u>	<u> </u>
			ļ		<u> </u>		ļ		<u> </u>	ļ	1	<u>.</u>		<u> </u>
· · · · · · · · · · · · · · · · · · ·		<u> </u>	<u> </u>		<u> </u>		1	<u> </u>	<u> </u>	ļ	<u> </u>	↓		ļ
		1				<u></u>		ļ., .	l				1.	•
	:		,									,		
WOOD FLOORS - Refinish, polish	As Needed	Staff		ļ	<u> </u>	1	<u> </u>	<u> </u>	<u> </u>	<u> </u>				<u> </u>
VINYL FLOORS - Refinish, polish	As Needed	Staff		<u> </u>	<u> </u>				ļ		<u> </u>			
CEILINGS - Refinish	As Needed	Staff /	ľ							ł				
acienad - Reimisti	AS NECGEG	Vendor								<u> </u>	L			1
WALLS - Refinish	As Needed	Staff /												
	As Needed	Vendor			<u> </u>]					1		<u> </u>
WALLS - Recaulk (kitchen and bath)	As Needed	Staff /		<u> </u>										
FLOORS - Professionally clean common area	Annually	Vendor			1	X		<u> </u>	ļ		<u> </u>			<u> </u>
WALLS - Wash off hand prints and dirt in high	Weekly	Staff:	X_	X	X	X	X	X	Χ.	<u> </u>	<u> </u>	X	X	X
			1.	-	╂		+	┼	-	 -	- -			-
		-	 	┼──	╄		 	 	1	-	-	-	+-	+
. :	1 .		-	╁╌	 	-	 	-	+	+	+	<u> </u>		-
						:				<u> </u>	4			4
- Control of the Cont	Monthly /	<u> </u>	-		7					7	_		4	-
PEST CONTROL - Notify residents, Apply Chemicals	As Needed	Vendor	X	X	X	Х	X	X	X	X	X	X	Χ.	. X
	1.011000012						-							
	Monthly /	C: **	.,		l ,									
KITCHEN - Clean Range, Microwave, Refrigerator	Annually	Staff	Х	Х	X	X.	Х	- X	Х	X	X	Х	X)
GAS STOVE - Valve and line cleaning	Annually	Vendor									Х			
LAUNDRY - Wipe surfaces, empty trash, mop floor, clean	Weekly	Staff	х	X	X	Х	X	X	Х	×	×	х	×	,
behind machines, check lint traps and clean as needed	,	<u> </u>	1^		1 ^	_ ^	↓^	^	<u> ^</u>	^	<u> </u>	^	^_	
LAUNDRY - Professionally clean dryer vents	Annually	Vendor									Х	1	7	Т

							20,020					100000		
TASK	Frequency	By	Jan	7eb	Mār	Apr	May	Jün	Jul	Aug	Sep	Oct	Nov	De
Clean, mop floor, wash out containers	Weekly	Staff	X	X	X	ΧŹ	X	X	X	X	X	χ̈́	X	X
Cans (Trash / Recycle) - Regualr pickup	Bi-Weekly / Weekly	Staff	Х	Х	Х	X	Х	х	х	Х	Х	Х	х	Х
													<u> </u>	
						·								
		-				,					· ·			
Aerate lawn/overseed/top dress with compost	Annually	Staff				· X					<u> </u>			
Mulch landscape beds	Annually	Staff				Х								
Shrubs, Trees (remove broken, dead, deformed branches)	Weekly / Seasonal	Staff	х	Х	Х	х	Х	х	х	Х	Х	x	Х	X
Remove weeds (don't let weeds go to seed)	Daily	Staff	х	Х	Х	x	х	х	χ.	X	Х	X	х	x
Protect Shrubs (winter)	Seasonally											Х	Х	\top
Pest / Disease - Monitor, Integrated Pest Mgmt & Natural Gardening. DON'T use products harmful to environment	Monthly	Staff				х	X	x	Х	х	х	x		
Watering/Irrigation - soak (dry out before watering again)	Weekly / Seasonal	Staff		·		х	Х	х	Х	х	х	х		
								 			├	1	+	+
	,		1	1	F -			<u> </u>	 		†		 	十
													1	
			.,				,	, , , ,						
Spring (Start) / Fall (Shutdown) - blow out lines	Bi-Annually	Vendor.					х					X		
Signage - inspect, clean, repair as needed	Monthly	Staff	Х	Х	X	X	X	X	Х	X	Τx	X	X	X
Walks, Paving, Curbs - monitor, clean, repair as needed	Monthly	Staff	x	X	x	X	x	x	x	X	x	X		1,
Parking Lot - Monitor condition, clean and reseal as needed	Annually	Staff / Vendor									· x			
Fence - monitor condition, clean and repaint as		Staff	1			1	X				"	1	1	1

sedham Housing			667-	3 Ch	amb	ers S	tree	•						
TASK	Frequency	Ву	Jan	Feb	Mar	Apr	May	Jun	Jul	Aug	Sep	Oct	Nov	De
FURNACE, AHU - Filter Changing / Cleaning,	Annually	Staff /	` ` `								Х			
Service	Attituany	Vendor												
FCU, Window AC Filters, Duct Cleaning - Clean,	Bi-Annually	Staff			٠		х					·	χ.	İ
Replace as needed											<u> </u>	ļ		
Air Source Heat Pumps - Check Oil	Monthly	Staff	X	X	X	X	Х	X	X	. X	X	X	X	X
Co-Gen System	Bi-Annually	Vendor				ļ	Х						Х	
											-	ļ	<u> </u>	├-
		1.										l		
Test / Check Water Temperatures	Bi-Annually / Annually	Staff					Х					х		
Lubricate valves and pumps	Bi-Annually	Vendor					Х					Х		
Clean, Test integrity, Change Washers	Annually	Staff /								[-	Х			
Clean, rest integrity, change washers	Amuany	Vendor				ļ						<u> </u>		
Test pressure	Weekly	Staff	X	Х	Х	X	X	Х	X	Х	X	X	Х	X
					,	,				4				F
Toilets - check for leaks, running water	Annually	Staff			ļ	ļ	-	X.	<u> </u>	 	 	-	-	┼
Faucets and shut-offs - check for leaks, drips	Annually	Staff						х						
Boilers/HW Tanks - Inspect, service	Quarterly	Staff / Vendor			x			х			x			,
Pumps - sump pump in basement, confirm	Weekly /	Staff	х	Х	Х	х	х	X	Х	х	X	х	X	١,
operational	Monthly	Juli		^-		<u> </u>	<u> ^</u>	<u> ^</u>		^_	<u> ^</u>	<u></u>	<u> </u>	Ľ
		1	ļ	ļ	<u> </u>	ļ	ļ	ļ	ļ	1				_
			ļ	ļ	 		<u> </u>	ļ	<u> </u>	<u> </u>				+
					١	<u> </u>								
						ت د د د د د د د	سنند		7	1			1	
Inspect, Test Backflow	Annually	Vendor			-		-	X		- 	+	-	+	
										Д	١.,	1		<u>. </u>
Clean, Lubricate valves and pumps	8i-Annually	Vendor				· · · · ·	Х		1		7	Х	1	_
		Staff /		 	+	+	 ^	+	+	+	+	 ^		+
Replace toilet mechanism	Every 5yrs	Vendor			1			1			X		-	
	. "	Staff /	<u> </u>		1		1	1			١.,		1	
Test system integrity	Annually	Vendor			1					1	X	L		
			10 A F				ringinisis. Va <u>s</u> inisissas		i Lagi					
Clean, Lubricate valves and pump	s Bi-Annually	Vendor				-	x					х		
Test system integrit	y Annually	Staff / Vendor			or the other						Х			
Tighten one selection in terral and a selection in the se	الناد مسالة الم	المناء				. (Recomm	ended k	v BHCF	's Hand	hnek			
Tighten connections in transformers and junction	1	Vendor	Howe	ver, if t	his was	never p						i by lice	nsed E	C afte
Clean, Tes	st As Needed	Vendor		- 1			infrared							
	Grand State		4.5			12 12 12 12 12 12 12 12 12 12 12 12 12 1		ليعشناها						
System (Hardwired) - Clean, Tes	st Annually	Vendor		1			· ·		X	1				\bot
Fire Extinguishers - Test, Recharge, Replace (if necessar)	Annually	Vendor		1	1	1			x	1		ŀ		- 1

			6 70 S 700 C 4		THE REAL PROPERTY.		the second second second				10 10 1 1 1 1 1 1 1 1 1 1 1 1 1 1 1 1 1		Land Comment	areu une
eedham Housing			667	o Cin		-J.C.(C	iree.						推過	MA 2
		13546	80-7-3E/3A	######################################				ar and the latest and the						10 miles
TASK	Erequency:	By Automatic	Jen.	FOD	Mar	Apr	May	Jun	<u> </u>	AUG	Sep.	Oct	Nov	9 9
Lubricate.	Every 10hrs use	Vendor	SE MARK	r. de Outre	# 4.A.A.	ea-Atai	(* A)		S (A) 30	Secretary	SEE IN SEC. OF		ALEXANDER OF THE PARTY OF THE P	
Small Generators	Monthly	Staff	Х	Х	X	- X	X	\mathbf{x}	χs	Х	X	X	Χ	X
	The second secon	Date of the control o	AL 7 (38 2 4 0 0)		2.5	14 v 14 pr. 14. 11 p								
Recharge batteries	Annually	Staff		4. J. J. J. J. J. J. J. J. J. J. J. J. J.	ANALYS A	NO.A	eran disan	Element a pet	X		Althoragin sel	Park Tal		7
<u>Test</u>	Monthly / Quarterly	Staff	х	X	Χ	х	Х	Χ	X	X	Х	X	х	X
egyeri kalan egifti kela kang sa <u>ang labah kelabah kelabah kelabah kelabah kelabah kelabah kelabah kelabah kel</u> Kelabah	Sug (Cit)	L. Assertantini	40 Or 115-11	134.73.53	Europe a lei	管知於 等的所	Thys. P. 1854	C34************************************	janjang liberagija	ja ga Ag≏t, milita	A	A. S. C. C. C.	S. A. Sean	200
Lighting clean fixtures, replace lamps as needed	Monthly	Staff	, X :	Χ.	, X.	λ.	X.	X .	. X.	. X	X	X	X.	
		a - Too Section	Particular	100 may 10		ST CHARGE LEVEL	en interchense	Zinebraki	MARKE (190	Carrie and the	17.00	Carries como	No Production (N	e entre
Test system	Mentily	Staff	X ,	X	X	X	X.	Χ	X	* X	, X	X	X	
Test lights	Monthly	Staff	×	χ	X	Ϊx	X	Ϋ́	χ	X	ΙX	Ιχ	X.	X
Mechanical - professional service contract	Quarterly /	Vendor			Ý			X			Х			,
(Wiccitation - Professional service Contract)	Annually	Vendo).:	100	<u> </u>	O Large	e 1000 g	<u>.</u>		air, ei	^.		Same A	122.
Clean compactors, Lubricate machinery	Monthly	Staff	X	χ	χ	X	X	X	Χ	X	X	X	Χ	1
Lubricate trash chute doors	Bi-Annually	Staff				X					1	X	1	1
		·												
														_

edham Housing				Charles of		9	treet		5 - S		21.17	es in a	Aug. 1	
TASK	Frequency	Ву	Jan	Feb	Mar	Apr	May	Jun	Jul	Aug	Sep	Oct	Nov	Dec
attery Heat / Smoke Detectors - Test, Change batteries	Annually										Х.			
Test hardwired detectors (with System)	Annually										Χ			
	20 A 27 - 20 A . A.				. 1		54							
Notify Residents, Install Chemicals	Monthly / As Needed	Vendor	X	X	Х	Х	X	Х	Х	Х	X	X	Х	Х
	(101100000	·					,							
Refinish floors	At Tumover /										'			
	As Needed									<u> </u>			·	
Refinish	At Tumover /			ï										ļ
Remistr	As Needed				·							<u> </u>		
	At Tumover /				.	;					: :			
Refinish	As Needed													
Recaulk (kitchen and bath)	. At Tumover I													
	As Needed										<u>.</u>	٠		
KITCHEN - Clean Range, Microwave, Refrigerator	Annually										· X			
GAS STOVE - Valve and line cleaning	Annually	Vendor									X			
UNIT APPLIANCES - clean interior and exterior, vacuum	Annually	Resident						Х						
under and behind		Staff									l	·		
Air Source Heat Pumps - Vacuum, Clean Condenser	Annually	Staff		•								Х		Т
Unit Forced Hot Water - Check for Air locks, Bleed	Annually	Staff /		-						1	X	X		T
	•	Vendor				<u> </u>	·	ļ	 	ļ	+^		-	
Unit Electrical Baseboard - Vacuum around fins Unit Forced Hot Air - Vacuum Vents	Annually	Resident Resident	ļ <u> </u>	· ·					├	ļ	+	X	+	+
Unit Bathroom Fans - Inspect, Vacuum, Clean covers	Annually Annually	Resident				<u> </u>		X		-	+	 ^		+
One Datingont I and a mapage vacuum, coom sorono	, a mading	TROOFE						1		1				
								<u> </u>	ļ <u>.</u>	<u> </u>		 		<u> </u>
								.i	•					
		*												
TASK	Frequency	Ву	Jan	Feb	Mar	Apr	May	Jun	Jul	Aug	j Sep	Oc	t Nov	v D
TASK	Frequency	Ву	Jan	Feb	Mar	Apr	May	Jun	Jul	Aug	3 Sep	Oc	t No	v D
Lubricate, Change Filters	Per Manufacturers	Vendor	Jan	Feb	Mar	Apr	May	Jun	Jul	Aug	3 Set	X	t No	v D
Lubricate, Change Filters	Per Manufacturers Recommendations	Vendor	Jan	Feb	Mar	Apr	May	Jun	Jul	Aug	3 Set	Х		v D
Lubricate, Change Filters Change tires	Per Manufacturers Recommendations Rotate Annually		Jan	Feb	Mar	Apr	May	Jun	Jul	Aug	3 Set	X		V D
Lubricate, Change Filters	Per Manufacturers Recommendations Rotate Annually Per Manufacturers	Vendor	Jan	Feb	Mar	Apr	May	Jun	Jul	Aug	3 Set	Х		V D
Lubricate, Change Filters Change tires Replace brakes, other fixed life parts	Per Manufacturers Recommendations Rotate Annually Per Manufacturers Recommendations	Vendor Vendor Vendor	Jan	Feb	Mar	Apr	May	Jun	Jul	Aug	3 Sep	x x		v D
Lubricate, Change Filters Change tires Replace brakes, other fixed life parts Change brushes on sweepers	Per Manufacturers Recommendations Rotate Annually Per Manufacturers Recommendations Annually Annually	Vendor Vendor Vendor Vendor	Jan	Feb	Mar	Apr	May	Jun	Jul	Aug	3 Sep	X		y D
Lubricate, Change Filters Change tires Replace brakes, other fixed life parts Change brushes on sweepers Annual Sticker (Vehicles, Trailers	Per Manufacturers Recommendations Rotate Annually Per Manufacturers Recommendations Annually Annually	Vendor Vendor Vendor	Jan	Feb	Mar	Apr	May				j Set	X X X		y D
Lubricate, Change Filters Change tires Replace brakes, other fixed life parts Change brushes on sweepers	Per Manufacturers Recommendations Rotate Annually Per Manufacturers Recommendations Annually Annually	Vendor Vendor Vendor Vendor	Jan	Feb	Mar	Apr	May		Jul		j Ser	x x		/ D
Lubricate, Change Filters Change tires Replace brakes, other fixed life parts Change brushes on sweepers Annual Sticker (Vehicles, Trailers	Per Manufacturers Recommendations Rotate Annually Per Manufacturers Recommendations Annually Annually (Varies) Per Manufacturers	Vendor Vendor Vendor Vendor Vendor	Jan	Feb	Mar	Apr	May				j Set	X X X		V D
Lubricate, Change Filters Change tires Replace brakes, other fixed life parts Change brushes on sweepers Annual Sticker (Vehicles, Trailers	Per Manufacturers Recommendations Rotate Annually Per Manufacturers Recommendations Annually Annually (Varies) Per Manufacturers	Vendor Vendor Vendor Vendor Vendor	Jan	Feb	Mar	Apr	May] Set	X X X		
Lubricate, Change Filters Change tires Replace brakes, other fixed life parts Change brushes on sweepers Annual Sticker (Vehicles, Trailers	Per Manufacturers Recommendations Rotate Annually Per Manufacturers Recommendations Annually Annually (Varies) Per Manufacturers	Vendor Vendor Vendor Vendor Vendor Vendor	Jan	Feb	Mar	Apr	May				3 Set	X X X		v D
Lubricate, Change Filters Change tires Replace brakes, other fixed life parts Change brushes on sweepers Annual Sticker (Vehicles, Trailers	Per Manufacturers Recommendations Rotate Annually Per Manufacturers Recommendations Annually Annually (Varies) Per Manufacturers Recommendations Per Manufacturers	Vendor Vendor Vendor Vendor Vendor Vendor	Jan	Feb	Mar	Apr	May				3 Set	X X X		V D
Lubricate, Change Filters Change tires Replace brakes, other fixed life parts Change brushes on sweepers Annual Sticker (Vehicles, Trailers ALL WORK by Service Contract	Per Manufacturers Recommendations Rotate Annually Per Manufacturers Recommendations Annually Annually (Varies) Per Manufacturers Recommendations Per Manufacturers Recommendations	Vendor Vendor Vendor Vendor Vendor Vendor Staff	Jan	Feb	Mar	Apr	May				3 Set	x x x		/ D
Lubricate, Change Filters Change tires Replace brakes, other fixed life parts Change brushes on sweepers Annual Sticker (Vehicles, Trailers ALL WORK by Service Contract	Per Manufacturers Recommendations Rotate Annually Per Manufacturers Recommendations Annually Annually (Varies) Per Manufacturers Recommendations Per Manufacturers	Vendor Vendor Vendor Vendor Vendor Vendor Staff	Jan	Feb	Mar	Apr	May				3 Set	X X X		
Lubricate, Change Filters Change tires Replace brakes, other fixed life parts Change brushes on sweepers Annual Sticker (Vehicles, Trailers ALL WORK by Service Contract	Per Manufacturers Recommendations Rotate Annually Per Manufacturers Recommendations Annually (Varies) Per Manufacturers Recommendations Per Manufacturers Recommendations Per Manufacturers Recommendations Per Manufacturers Recommendations	Vendor Vendor Vendor Vendor Vendor Vendor Staff	Jan	Feb	Mar	Apr	May				3 Set	x x x		
Lubricate, Change Filters Change tires Replace brakes, other fixed life parts Change brushes on sweepers Annual Sticker (Vehicles, Trailers) ALL WORK by Service Contract OIL - Check Level , Change, Replace Filter	Per Manufacturers Recommendations Rotate Annually Per Manufacturers Recommendations Annually Annually (Varies) Per Manufacturers Recommendations Per Manufacturers Recommendations Per Manufacturers Recommendations (OR Every Season)	Vendor Vendor Vendor Vendor Vendor Vendor Staff	Jan	Feb	Mar	Apr	May				3 Set	x x x		
Lubricate, Change Filters Change tires Replace brakes, other fixed life parts Change brushes on sweepers Annual Sticker (Vehicles, Trailers) ALL WORK by Service Contract OIL - Check Level , Change, Replace Filter	Per Manufacturers Recommendations Rotate Annually Per Manufacturers Recommendations Annually (Varies) Per Manufacturers Recommendations Per Manufacturers Recommendations Per Manufacturers Recommendations Per Manufacturers Recommendations	Vendor Vendor Vendor Vendor Vendor Vendor Staff	Jan	Feb	Mar	Apr	May				3 Set	x x x		
Lubricate, Change Filters Change tires Replace brakes, other fixed life parts Change brushes on sweepers Annual Sticker (Vehicles, Trailers) ALL WORK by Service Contract OIL - Check Level , Change, Replace Filter Air Filter - Replace Foam/Paper Air cleaner Replace Spark Plug, In-line Fuel Filter	Per Manufacturers Recommendations Rotate Annually Per Manufacturers Recommendations Annually Annually (Varies) Per Manufacturers Recommendations Per Manufacturers Recommendations (OR Every Season) Per Manufacturers Recommendations (OR Every 100 Hrs)	Vendor Vendor Vendor Vendor Vendor Vendor Staff Staff	Jan	Feb			May				3 Set	x x x x x x x x x		
Lubricate, Change Filters Change tires Replace brakes, other fixed life parts Change brushes on sweepers Annual Sticker (Vehicles, Trailers) ALL WORK by Service Contract OIL - Check Level , Change, Replace Filter Air Filter - Replace Foam/Paper Air cleane	Per Manufacturers Recommendations Rotate Annually Per Manufacturers Recommendations Annually Annually (Varies) Per Manufacturers Recommendations Per Manufacturers Recommendations Per Manufacturers Recommendations (OR Every Season) Per Manufacturers Recommendations (OR Every Season) Per Manufacturers Recommendations (OR Every Season) Per Manufacturers Recommendations (OR Every Season)	Vendor Vendor Vendor Vendor Vendor Staff	Jan	Feb	Mar		May				3 Set	x x x x x x x x x x x x x x x x x x x		



(LHA NAME) LIST OF DEFERRED MAINTENACE ITEMS https://www.mass.gov/files/documents/2017/10/05/2016-16.pdf

Marketti varitiis					To a large entre partie				Berenger Payersenage
•	Storm Drain	667/1-2	volume of vacancies	\$5,000	Sub Contractor		<u> </u>	and of December 1999 Commenced Annellia	e este distalar en altoradado. Alben
	Sofit repair	667 /1-2	volume of vacancies	\$9,000	Maintenance		<u> </u>		36x\$250
,	Laundry Room Doors	667 /1-2	volume of vacancies	\$7,200	Maintenance				36x\$200
	,			*,,=00					308\$200
								<u> </u>	<u> </u>
	Laundry PoomScreen							·	
	Laundry RoomScreen Door Repair	667 -3	volume of vacanies	0.00	N.S				
	Down seems desire	667-3	volume of vacanies	3000	Maintenance Sub-Contractor				4x\$150
	Down spout drains Gutter Clean	677-3	volume of vacanies	\$4,000	Sub-Contractor				20x\$200
	Gutter Clean	677-3	volume of vacanies	\$ -	Maintenance				
								l de la companya de la companya de la companya de la companya de la companya de la companya de la companya de	
									· · · · · · · · · · · · · · · · · · ·
	Pot Holes	677/1-2-3	volume of vacanies	\$700 per pallet	Maintenance				As needed
	Railing Repairs	677/1-2-3	volume of vacanies	\$700 per pallet \$300 per	Sub -Contractor	···			As needed
							-	<u> </u>	AS HEEGEN
									ļ
		-	-						
			 			· · · · · · · · · · · · · · · · · · ·			
									ļ
						·			
		***************************************							1
						•"	· ·		
		, "				"			" "
			1						-
					-				
							- · · · · · · · · · · · · · · · · · · ·		
			-			·			'
			 						
				_					
	•								
	·								
			1						
						· · · · · · · · · · · · · · · · · · ·			
			<u> </u>	 					
			 	-					<u> </u>
		1		 		·			
				<u></u>					

Operating Budget

The tables on the following pages show the approved budget and actual income and spending per budget account (row) for the fiscal year ending 12/31/2019. It also shows the approved budget for the current year (2020) if there is one, and the percent change from last year's spending to this year's approved budget. The final column shows the current approved amount for each account divided by the number of housing units and by 12 months to show the amount per unit per month (PUM). The chart does not show a draft budget for the coming fiscal year as that will typically be developed in the final month of the fiscal year.

The budget format and accounts are mandated by the Department of Housing and Community Development (DHCD). For a better understanding of the accounts and discussion of special situations see the notes following the budget tables and the "Definitions of Accounts" at the end of this section.

The LHA maintains a consolidated budget (400-1) for all state-aided 667 (Elderly), 200 (family), and 705 (scattered site family) developments owned by the LHA. It does not maintain separate budgets for each development.

Refer also to the Performance Management Review (PMR) section of this Annual Report for the LHA's response to a "Corrective Action" finding for the "Adjusted Net Income" rating.

Operating Reserve

The LHA's operating reserve is the amount of funds that an LHA sets aside to sustain itself during lean years, or to remedy urgent health and safety concern or address deferred maintenance items. In addition, while DHCD approves a fixed non-utility operating budget level for every LHA (called the Allowable Non-Utility Expense Level, or ANUEL), LHAs can propose a budget that exceeds that level, with the additional cost to be funded from the Operating Reserve, as long as the reserve will still remain above the minimum threshold set by DHCD.

DHCD defines a full (100%) Operating Reserve (OR) amount to be equal to one-half of the previous year's operating expenses and requires LHAs to maintain a minimum OR of 35% of this amount to cover any unplanned but urgent needs that may arise during the year and that can't be funded by the operating budget. If the reserve is between 20% and 35% of the full level, the LHA must obtain prior written approval from DHCD to spend reserve funds, unless the expense is to resolve a health and safety issue. If the reserve is below the 20% level, the LHA can only spend OR funds on health and safety issues. In both cases, the LHA should address the health and safety issue immediately but must retroactively inform DHCD and obtain its approval.

The Needham Housing Authority operating reserve at the end of fiscal year 2019 was \$139,335.00, which is 36.1% of the full reserve amount defined above.

Consolidated Budget (400-1) for all state-aided 667 (Elderly), 200 (family), and 705 (scattered site family) developments owned by Needham Housing Authority.

	owned by Needham Housing Authority.					
REVENUE	REVENUE					
		2019	2019 Actual	2020	% Change	2020 Dollars
		Approved	Amounts	Approved	from 2019	Budgeted
Account		Revenue	Received	Revenue	Actual to	per Unit per
Number	Account Class	Budget		Budget	2020 Budget	Month
3110	Shelter Rent - Tenants	\$582,000.00	\$575,489.00	\$0.00	0%	\$0.00
3111	Shelter Rent - Tenants - Fraud/Retroactive	\$0.00	\$0.00	\$0.00	0%	\$0.00
3115	Shelter Rent - Federal Section 8	\$0.00	\$0.00	\$0.00	0%	\$0.00
3190	Nondwelling Rentals	\$0.00	\$0.00	\$0.00	0%	\$0.00
3400	Administrative Fee - MRVP	\$0.00	\$0.00	\$0.00	0%	\$0.00
3610	Interest on Investments - Unrestricted	\$250.00	\$0.00	\$0.00	0%	\$0.00
3611	Interest on Investments - Restricted	\$0.00	\$0.00	\$0.00	0%	\$0.00
3690	Other Revenue	\$6,000.00	\$7,752.00	\$0.00	0%	\$0.00
3691	Other Revenue - Retained	\$12,000.00	\$4,688.00	\$0.00	0%	\$0.00
3692	Other Revenue - Operating Reserves	\$0.00	\$0.00	\$0.00	0%	\$0.00
3693	Other Revenue - Energy Net Meter	\$0.00	\$0.00	\$0.00	0%	\$0.00
3801	Operating Subsidy - DHCD (4001)	\$208,091.00	\$162,577.00	\$0.00	0%	\$0.00
3802	Operating Subsidy - MRVP Landlords	\$0.00	\$0.00	\$0.00	0%	\$0.00
3803	Restricted Grants Received	\$0.00	\$0.00	\$0.00	0%	\$0.00
3920	Gain/Loss From Sale/Disp. of Prop.	\$0.00	\$0.00	\$0.00	0%	\$0.00
3000	TOTAL REVENUE	\$808,341.00	\$750,506.00	\$0.00	0%	\$0.00

Consolidated Budget (400-1) for all state-aided 667 (Elderly), 200 (family), and 705 (scattered site family) developments owned by Needham Housing Authority.

EXP	EN	SES
-----	----	-----

EXPENSES	<u> </u>	_	_			
Account Number	Account Class	2019 Approved Expense Budget	2019 Actual Amounts Spent	2020 Approved Expense Budget	% Change from 2019 Actual to 2020 Budget.	2020 Dollars Budgeted per Unit per Month
4110	Administrative Salaries	\$112,373.00	\$95,952.00	\$0.00	0%	\$0.00
4120	Compensated Absences	\$0.00	\$3,107.00	\$0.00	0%	\$0.00
4130	Legal	\$20,000.00	\$9,298.00	\$0.00	0%	\$0.00
4140	Members Compensation	\$0.00	\$0.00	\$0.00	0%	\$0.00
4150	Travel & Related Expenses	\$2,673.00	\$1,343.00	\$0.00	0%	\$0.00
4170	Accounting Services	\$6,732.00	\$7,132.00	\$0.00	0%	\$0.00
4171	Audit Costs	\$4,780.00	\$6,416.00	\$0.00	0%	\$0.00
4180	Penalties & Interest	\$0.00	\$0.00	\$0.00	0%	\$0.00
4190	Administrative Other	\$45,086.00	\$69,279.00	\$0.00	0%	\$0.00
4191	Tenant Organization	\$1,392.00	\$365.00	\$0.00	0%	\$0.00
4100	TOTAL ADMINISTRATION	\$193,036.00	\$192,892.00	\$0.00	0%	\$0.00
4310	Water	\$68,029.00	\$61,738.00	\$0.00	0%	\$0.00
4320	Electricity	\$94,608.00	\$96,686.00	\$0.00	0%	\$0.00
4330	Gas	\$103,996.00	\$57,462.00	\$0.00	0%	\$0.00
4340	Fuel	\$0.00	\$0.00	\$0.00	0%	\$0.00
4360	Net Meter Utility Debit/Energy Conservation	\$0.00	\$0.00	\$0.00	0%	\$0.00
4390	Other	\$0.00	\$224.00	\$0.00	0%	\$0.00
4391	Solar Operator Costs	\$0.00	\$0.00	\$0.00	0%	\$0.00
4392	Net Meter Utility Credit (Negative Amount)	\$0.00				·
4300	TOTAL UTILITIES	\$266,633.00	\$216,110.00	\$0.00	0%	\$0.00

Consolidated Budget (400-1) for all state-aided 667 (Elderly), 200 (family), and 705 (scattered site family) developments owned by Needham Housing Authority.

EXPENSES

LAFLINGLS		1	1	T	1	1
		2019	2019 Actual	2020	% Change	2020 Dollars
		Approved	Amounts	Approved	from 2019	Budgeted per
Account		Expense	Spent	Expense	Actual to	Unit per
Number	Account Class	Budget		Budget	2020 Budget	Month
4410	Maintenance Labor	\$90,873.00	\$86,366.00	\$0.00	0%	\$0.00
4420	Materials & Supplies	\$45,859.00	\$37,035.00	\$0.00	0%	\$0.00
4430	Contract Costs	\$73,048.00	\$57,193.00	\$0.00	0%	\$0.00
4400	TOTAL MAINTENANCE	\$209,780.00	\$180,594.00	\$0.00	0%	\$0.00
4510	Insurance	\$27,965.00	\$29,376.00	\$0.00	0%	\$0.00
4520	Payment in Lieu of Taxes	\$0.00	\$0.00	\$0.00	0%	\$0.00
4540	Employee Benefits	\$97,231.00	\$94,428.00	\$0.00	0%	\$0.00
4541	Employee Benefits - GASB 45	\$0.00	\$11,255.00	\$0.00	0%	\$0.00
4542	Pension Expense - GASB 68	\$0.00	\$-1,732.00	\$0.00	0%	\$0.00
4570	Collection Loss	\$0.00	\$6,636.00	\$0.00	0%	\$0.00
4571	Collection Loss - Fraud/Retroactive	\$0.00	\$0.00	\$0.00	0%	\$0.00
4580	Interest Expense	\$0.00	\$0.00	\$0.00	0%	\$0.00
4590	Other General Expense	\$0.00	\$0.00	\$0.00	0%	\$0.00
4500	TOTAL GENERAL EXPENSES	\$125,196.00	\$139,963.00	\$0.00	0%	\$0.00
4610	Extraordinary Maintenance	\$20,000.00	\$42,524.00	\$0.00	0%	\$0.00
4611	Equipment Purchases - Non	\$8,500.00	\$9,827.00	\$0.00	0%	\$0.00
	Capitalized					
4612	Restricted Reserve Expenditures	\$0.00	\$0.00	\$0.00	0%	\$0.00
4715	Housing Assistance Payments	\$0.00	\$0.00	\$0.00	0%	\$0.00
4801	Depreciation Expense	\$0.00	\$372,251.00	\$0.00	0%	\$0.00
4600	TOTAL OTHER EXPENSES	\$28,500.00	\$424,602.00	\$0.00	0%	\$0.00
4000	TOTAL EXPENSES	\$823,145.00	\$1,154,161.00	\$0.00	0%	\$0.00

Consolidated Budget (400-1) for all state-aided 667 (Elderly), 200 (family), and 705 (scattered site family) developments owned by Needham Housing Authority.

SUMMARY

SUMMARY						
Account Number	Account Class	2019 Approved Budget	2019 Actual Amounts	2020 Approved Budget	% Change from 2019 Actual to 2020 Budget	2020 Dollars Budgeted per Unit per Month
3000	TOTAL REVENUE	\$808,341.00	\$750,506.00	\$0.00	0%	\$0.00
4000	TOTAL EXPENSES	\$823,145.00	\$1,154,161.00	\$0.00	0%	\$0.00
2700	NET INCOME (DEFICIT)	\$-14,804.00	\$-403,655.00	\$0.00	0%	\$0.00
7520	Replacements of Equip Capitalized	\$27,000.00	\$5,345.00	\$0.00	0%	\$0.00
7540	Betterments & Additions - Capitalized	\$0.00	\$0.00	\$0.00	0%	\$0.00
7500	TOTAL NONOPERATING EXPENDITURES	\$27,000.00	\$5,345.00	\$0.00	0%	\$0.00
7600	EXCESS REVENUE OVER EXPENSES	\$-41,804.00	\$-409,000.00	\$0.00	0%	\$0.00

Explanation of Budget Accounts

The following explains how each of the line items is to be prepared.

- <u>3110</u>: <u>Shelter Rent:</u> The shelter rent projection should be based on the current rent roll plus anticipated changes expected from annual rent re-determinations or as a result of regulatory amendments.
- 3111: Shelter Rent Tenants Fraud/Retroactive: This account should be used for the reporting of total rent receipts from residents due to unreported income. These are often called fraud or retroactive balances. In cases where deficit LHAs discover, pursue cases, and have entered into a written fraud/retroactive repayment agreement with a present or former tenant who did not report income, the LHA will be allowed to retain two-thirds of the funds recovered. One third of the total dollar amount recovered should be included in the LHA's quarterly or year-end Operating Statement as Shelter Rent, account #3111, and two-thirds of this total dollar amount should be included in Other Revenue-Retained, account #3691.
- <u>3115</u>: Shelter Rent Section 8: This account applies only to those developments receiving support through the federal government's Housing and Urban Development (HUD) Section 8 New Construction and/or Substantial Rehab Programs.
- <u>3190: Non-Dwelling Rental:</u> This account should be credited with the rents, other than tenants rents reported in line 3110 and 3115, including charges for utilities and equipment, billed to lessees of non-dwelling facilities as well as apartments rented for non-dwelling purposes, such as social service programs.
- <u>3400:</u> Administrative Fee- MRVP/AHVP: This account should be credited with Administrative Fees to be received for the MRVP/AHVP Program. The MRVP/AHVP administrative fee is \$40.00 per unit per month, as of July 1, 2019.
- <u>3610: Interest on Investments Unrestricted:</u> This account should be credited with interest earned on unrestricted administrative fund investments.
- <u>3611: Interest on Investments Restricted:</u> This account should be credited with interest earned on restricted administrative fund investments. For example, an LHA may receive a grant whose use is restricted to a specific purpose, and the interest income earned on that grant may also be restricted to the same purpose.
- <u>3690: Other Operating Revenues</u>: This account should be credited with income from the operation of the project that cannot be otherwise classified. Income credits to this account include, but are not limited to, penalties for delinquent payments, rental of equipment, charges for use of community space, charges to other projects or programs for the use of central office management and maintenance space, commissions and profits from vending machines, including washing machines, and certain charges to residents for additional services, materials, and/or repairs of damage caused by neglect or abuse in accordance with the Department's regulations on lease provisions.
- <u>3691: Other Revenue Retained</u>: This account should be credited with certain miscellaneous revenue to be <u>retained</u> by the LHA, and which is not used to reduce the amount of operating subsidy the LHA is due. The most common examples for this account is receipts for the rental of roof antennas to cell phone providers and net meter credits earned on electricity bills from Net Meter Power Purchase Agreements (PPA's). Generally, surplus LHAs may retain 100% of these savings and deficit LHAs may retain 25% of the savings, with

Standard Account Explanations

the 75% balance used to offset its need for operating subsidy. However, for the period 7/1/16 through 6/30/19, all deficit LHAs may keep 100% of the net meter credit savings.

<u>3692: Other Revenue - Operating Reserves:</u> This account should be credited with funds that LHAs plan to utilize from their operating reserve accounts in excess of the Allowable Non-Utility Expense Level (ANUEL). To be approvable, LHA must maintain the DHCD prescribed operating reserve minimum level after deducting the amount budgeted. The only exception to this is when the expenses are for health and safety issues.

3693: Other Revenue — Net Meter: This account should be normally be credited with 75% of the total net meter credit savings realized by a deficit LHA, while surplus LHAs with net meter credit savings would enter \$0 here. Savings are calculated as the value of the net meter credits appearing on the LHA's electric bills (or, in some cases, paid in cash to the LHA by their utility company), minus the cost of the payments made to the solar power developer under their Power Purchase Agreement (PPA). Deficit LHAs normally may retain 25% of the savings. That amount should be included as Other Revenue — Retained on line #3691. However, please note that for the period 7/1/16 through 6/30/19 all LHAs may retain 100% of their total net meter credit savings, and should report those savings as Other Revenue — Retained on line #3691

<u>3801:</u> Operating Subsidy – DHCD (400-1): This account represents all state-funded operating subsidy to be received and or to be earned for the fiscal year. At the end of each fiscal year, this account will be adjusted in the operating statement to equal the actual subsidy earned by the LHA.

3802: Operating Subsidy – MRVP/AHVP Landlords:

The credit balance in this account represents the anticipated total receipts from DHCD during the fiscal year for housing assistance payments to landlords. At the end of each fiscal year this account will be adjusted to equal the actual subsidy earned.

3920: Gain/Loss from Sale or Disposition of Property (Capitalized or Non-Capitalized): The debit or credit balance of this account represents the following items: a) Cash proceeds from the sale of property that was either: 1) non-capitalized; or 2) capitalized and has been fully depreciated, and b) Realized gain or loss from the sale or disposition of capitalized properly that has not been fully depreciated.

<u>4110:</u> Administrative Salaries: This account should be charged with the gross salaries of LHA personnel engaged in administrative duties and in the supervision, planning, and direction of maintenance activities and operating services during the operations period. It should include the salaries of the executive director, assistant executive director, accountants, accounting clerks, clerks, secretaries, project managers, management aides, purchasing agents, engineers, draftsmen, maintenance superintendents, and all other employees assigned to administrative duties.

<u>4120:</u> Compensated Absences: The debit balance in this account represents the actual cost incurred during the fiscal year for vacation, paid holidays, vested sick leave and earned compensatory time. This account includes both the direct compensated absences cost and associated employer payroll expenses (employment taxes, pension cost, etc.).

<u>4130:</u> <u>Legal Expense:</u> This account should be charged with retainers and fees paid to attorneys for legal services relating to the operation of the projects.

- 4140: Compensation to Authority Members: A local authority may compensate its members for performance of their duties and such other services as they may render to the authority in connection with its Chapter 200 development(s). Compensation for any other program is not authorized. Because of this, LHAs must base such compensation only on the actual rent receipts for these developments plus a prorated share of other operating receipts of funds on a per unit basis. The precise amount that members may be compensated is defined by statute to a maximum of \$40 per member per day, and \$50 for the chairperson per day. The total of all compensation to all board members is not to exceed two percent (2%) of actual gross income of Chapter 200 developments in any given year, consistent with the approved budget amount. In no case shall the payment of compensation exceed \$12,500 annually for the chairperson, or \$10,000 for any member other than the chairperson. Please note the statute requires the member to perform housing authority business in order to receive compensation.
- <u>4150:</u> Travel and Related Expense: Legitimate travel expenses incurred by board members and staff in the discharge of their duties for any **state-aided program** are reimbursable from this account, as consistent with Department policy.
- <u>4170</u>: <u>Contractual Accounting Services</u>: Fees for accounting services that are provided routinely and are contracted for on an annual basis. Only accounting services performed on a contractual basis (fee accountant) should be included in this item. Full or part-time LHA accounting staff that provides routine accounting services should be included in Account 4110, Administrative Salaries.
- <u>4171:</u> Audit Costs: This account includes the state program's prorated share of audit fees paid to an Independent Public Accountant (IPA). The procurement of an IPA is necessary to satisfy the Federal Government's audit requirements. Costs for these services should be shared with all state and federal programs of LHA. **Audit costs are to be absorbed within the ANUEL.** The new Agreed Upon procedures (AUP) audit costs for state-assisted public housing programs should also be included in this account.
- <u>4180:</u> <u>Penalties and Interest:</u> Any expenses incurred from penalties, fees, and interest paid on delinquent accounts shall be included in this line item.
- <u>4190:</u> Administrative Other: This account is provided for recording the cost of administrative items for which no specific amount is prescribed in this 4100 group of accounts. It includes, but is not limited to, the cost of such items as: reports and accounting forms; stationery and other office supplies; postage; telephone services; messenger service; rental of office space; advertising for bids; publications; membership dues; collection agency & court costs, training costs; management fees, and fiscal agent fees.
- 4191: Tenant Organization: LTO Funding by the LHA. Upon request the LHA shall fund all LTOs in a city or town at the annual rate of \$6.00 per state-aided public housing unit occupied or available for occupancy by residents represented by such LTO(s) or an annual total of \$500.00 prorated among all such LTO(s), whichever is more. For more information on the creation and funding of LTOs see 760 CMR 6.09.

Authorities which operate computer learning centers, which are funded by the state consolidated budget or by other sources (which are typically recorded in line #3691 as "Other Revenue Retained", should budget the cost of the centers on this line.

<u>4310:</u> Water: This account should be charged with the cost of water and sewer charges purchased for all purposes.

<u>4320: Electricity</u>: This account should be charged with the total cost of electricity purchased for all purposes. Many LHAs have entered into Net Meter Credit Power Purchase Agreements (PPA's). In these deals, an LHA executes a contract with a solar power developer who constructs and owns an off- site solar electricity-generating site. In exchange for contracting to purchase a percentage of the solar power produced, the LHA receives a credit on its utility electric bill for each KWH purchased or in some cases receives a direct cash payment from their utility company. Please ensure that the amount charged to this account is the total cost of electricity BEFORE any reductions due to the receipt of net meter credits.

<u>4330:</u> Gas: This account should be charged with the cost of gas (natural, artificial, or liquefied) purchased for all purposes.

<u>4340:</u> Fuel: This account should be charged with the cost of coal, fuel oil, steam purchased, and any other fuels (except electricity and gas) used in connection with Local Housing Authority operation of plants for the heating of space or water supplied to tenants as a part of rent.

<u>4360:</u> Energy Conservation: This account is to be charged with costs incurred for energy conservation measures.

<u>4390:</u> Other <u>Utilities:</u> This account should be charged with the cost of utilities which are not provided for in accounts 4310 through 4360.

<u>4391: Solar Operator Costs:</u> Many LHAs have entered into Net Meter Credit Power Purchase Agreements (PPA's). In these deals, an LHA executes a contract with a solar power developer who constructs and owns an off-site solar electricity-generating site. The LHA makes regular (usually monthly) payments to the developer for its contracted share of the solar electricity produced by the site. Those payments should be entered in this account.

4392: Net Meter Utility Credit (Negative Amount): As noted in account #4391 above, many LHAs have executed Net Meter Credit Power Purchase Agreements (PPA's). In exchange for contracting to purchase a percentage of the solar power produced, the LHA receives a credit on its utility electric bill for each KWH purchased from the developer, which reduces the balance on its electric bill, or, in some cases, the credits are paid in cash to the LHA by the utility company. The total gross amount of the net meter credits that appear on the LHA's utility bills should be carried in this account and entered as a negative number. In cases where credits are paid in cash to the Host LHA, the net balance after paying out the amounts due the participating housing authorities, should also be carried in this account and entered as a negative number.

<u>4410: Maintenance Labor:</u> This account should be charged with the gross salaries and wages, or applicable portions thereof, for LHA personnel engaged in the routine maintenance of the project.

<u>4420:</u> Materials & Supplies: This account should be charged with the cost of materials, supplies, and expendable equipment used in connection with the routine maintenance of the project. This includes the operation and maintenance of automotive and other movable equipment, and the cost of materials, supplies, and expendable equipment used in connection with operating services such as janitorial services, elevator services, extermination of rodents and household pests, and rubbish and garbage collection.

<u>4430: Contract Costs:</u> This account should be charged with contract costs (i.e. the cost of services for labor, materials, and supplies furnished by a firm or by persons other than Local Authority employees) incurred in connection with the routine maintenance of the project, including the maintenance of automotive and other movable equipment. This account should also be charged with contract costs incurred in connection with such operating services as janitorial services, fire alarm and elevator service, extermination of rodents and household pests, rubbish and garbage collection, snow removal, landscape services, oil burner maintenance, etc.

<u>4510</u>: <u>Insurance</u>: <u>Includes the total amount of premiums charged all forms of insurance. Fire and extended coverage, crime, and general liability are handled by DHCD on a statewide basis. All other necessary insurance policies include: Workers' Compensation, boiler, vehicle liability and owner, etc.</u>

4520: Payments in Lieu of Taxes:

This account should be charged with all payments in lieu of taxes accruing to a municipality or other local taxing body.

<u>4540</u>: Employee Benefits: This account should be charged with local housing authority contributions to employee benefit plans such as pension, retirement, and health and welfare plans. It should also be charged with administrative expenses paid to the State or other public agencies in connection with a retirement plan, if such payment is required by State Law, and with Trustee's fees paid in connection with a private retirement plan, if such payment is required under the retirement plan contract.

Employee benefits are based upon a given percentage of the total payroll; therefore, the total amount approved in this account will be based on the approved budgeted salaries representing the state's fair share.

<u>4541</u>: Employee Benefits - GASB 45: This line covers "Other Post-Employment Benefits" (OPEB). Of the total benefits offered by employers to attract and retain qualified employees, some benefits, including salaries and active-employee healthcare are taken while the employees are in active service, whereas other benefits, including post-employment healthcare and other OPEB are taken after the employees' services have ended. Nevertheless, both types of benefits constitute compensation for employee services. In accordance with required accounting practices, this amount is not projected in the budget (and is therefore blank) but the estimated future costs of this item is carried in the operating statement.

<u>4542: Pension Expense – GASB 68:</u> The primary objective of GASB 68 Statement is to improve accounting and financial reporting for pension costs. It also improves information provided by state and local governmental employers about financial support for pensions that is provided by other entities. As with account 4541 above, in accordance with required accounting practices, this amount is not projected in the budget (and is therefore blank) but the estimated future costs of this item is carried in the operating statement.

<u>4570:</u> Collection Loss: The balance in this account represents the estimated expense to cover unexpected losses for tenant rents. Note: Do not include losses from fraud/retroactive balances here. Report them in Account 4571 – Collection Loss – Fraud/Retroactive.

<u>4571: Collection Loss – Fraud/Retroactive:</u> The balance in this account represents the estimated expense to cover unexpected losses for tenant rents due to unreported income, i.e. fraud/retroactive balances.

<u>4580</u>: Interest Expense: The debit balance in this account represents the interest expense paid and accrued on loans and notes payable. This debt can be from operating borrowings or capital borrowings.

<u>4590:</u> Other General Expense: This account represents the cost of all items of general expenses for which no specific account is prescribed in the general group of accounts.

4610: Extraordinary Maintenance – Non-Capitalized: This account should be debited with all *costs* (labor, materials and supplies, expendable equipment (such as many tools or routine repair parts), and contract work) of repairs, replacements (but not replacements of non-expendable equipment), and rehabilitation of such a substantial nature that the work is clearly not a part of the routine maintenance and operating program. The items charged to this account should not increase the useful life or value of the asset being repaired. These items are not capitalized and are not added as an increase to fixed assets at the time of completion. Nor are these items depreciated. An example of this would be scheduled repainting of apartments.

<u>4611:</u> Equipment Purchases – Non-Capitalized: This account should be debited with the costs of equipment that does not meet the LHA's criteria for capitalization. Because these items are being expended when paid, they should not be categorized as a fixed asset and therefore will not be depreciated. These items include stoves, refrigerators, small tools, most computers and software, etc.

The budget is a planning tool and as our portfolio ages it is essential that LHAs evaluate their properties annually and plan for extraordinary maintenance. To that end DHCD very strongly recommends that for all 400-1 operating budgets, depending on the age of the portfolio and condition, LHAs spend between \$100 and \$500 a year per unit in Extraordinary Maintenance, Equipment Purchases, Replacement of Equipment, and Betterments & Additions to ensure that the aging public housing stock is preserved.

<u>4715</u>: Housing Assistance Payments: This account should be debited with all housing assistance payments paid to landlords for the MRVP program on a monthly basis.

<u>4801:</u> <u>Depreciation Expense:</u> This account should be debited with annual fixed asset depreciation expenses as determined by the LHA's capitalization policy.

<u>7520</u>: Replacement of Equipment – Capitalized: This account should be debited with the acquisition cost (only the net cash amount) of non-expendable equipment purchased as a replacement of equipment of substantially the same kind. These items, such as vehicles, computers, or furniture, meet the LHA's criteria for capitalization and will also be added to fixed assets and therefore depreciated over the useful life.

<u>7540</u>: Betterments & Additions — Capitalized: This account should be debited with the acquisition cost (only the net cash amount) of non-expendable equipment and major non-routine repairs that are classified as a betterment or addition. These items meet the LHA's criteria for capitalization and will also be added to fixed assets and therefore depreciated over the useful life of the asset. Examples are: major roof replacement, structural repairs such as siding, or major paving work.

In accordance with GAAP accounting, inventory purchases (Replacement of Equipment and Betterments & Additions) are distinguished between capitalized and non-capitalized items. Any inventory or equipment purchase greater than \$5,000 is required by DHCD to be capitalized, inventoried and depreciated. Any inventory or equipment purchase costing \$1,000 to \$4,999 should be inventoried by LHA staff for control

Annual Plan
Operating Budget

Standard Account Explanations

purposes only but is not subject to capitalization or depreciation, it is, however, required to be expensed when the items are paid for. An LHA's inventory listing should include both capitalized and non-capitalized items of \$1,000 and more, as well as all refrigerators and stoves of any value. All items that appear on the inventory listing should be tagged with a unique identification number, and all refrigerators and stoves (regardless of value) should be tagged. LHAs may adopt a capitalization policy that capitalizes inventory purchases at a lesser amount than the \$5,000 requirement (i.e. \$1,000 - \$4,999); however, no capitalization policy can have an amount higher than \$5,000. Any inventory or equipment purchases costing \$0 to \$999 are to be expensed when paid for.

Narrative Responses to the Performance Management Review (PMR) Findings

The Performance Management Review conducted by the Department of Housing and Community Development (DHCD) for the 2019 LHA fiscal year resulted in the following ratings. Criteria which received a 'Corrective Action' rating show both a reason for the rating and a response by the LHA. The reason indicates Needham Housing Authority's understanding of why they received the rating, while the responses describe their goals and the means by which they will meet or improve upon the performance-based assessment standards established by DHCD in the PMR. When the PMR rating is 'Operational Guidance', the LHA may have responded, but was not required to.

Due to the COVID-19 emergency, on-site assessments by the Facilities Management Specialists were cancelled for the December fiscal year end housing authorities. Therefore, there are no ratings for the Facility Management categories.

Category: Management

Criterion: Occupancy Rate - the percentage of units that are occupied on monthly report. Rating:

Criterion: Tenant Accounts Receivable (TAR) - the percentage of uncollected rent and related charges owed by tenants to the local housing authority (LHA), out of the total amount of rent and related costs charged to tenants.

Rating:

Criterion: Certifications and Reporting Submissions - timely submission of statements and certifications Rating:

Criterion: Completion of mandatory online board member training

Rating:

Category: Financial

Criterion: Adjusted Net Income - a measure of overspending or underspending.

Rating:

Criterion: Current Operating Reserve as a percentage of total maximum reserve level.

Rating:

Category: Capital Planning

Criterion: Capital Improvement Plan (CIP) submitted on time.

Rating:

Criterion: Timely spending of capital funds awarded under the Formula Funding program

Rating:

Category: Facility Management - Health & Safety

Criterion: Health and Safety Violations

DHCD has observed conditions at the LHA's developments and reported the following health and safety violations. The LHA has certified the number of corrected violations in each category.

	Number of violations cited	Number of violations corrected
Maintenance related violations	0	
Tenant related violations	0	

Since not all the violations have been corrected, the LHA has provided the following explanation:

Category: Facility Management - Inspections

Criterion: LHA Conducted 100% of the Unit Inspections.

Rating:

Criterion: Inspection reports noted 100% of the necessary repairs in each unit.

Rating:

Criterion: 100% of inspection-related work orders were generated.

Rating:

Criterion: Work order system identifies, tracks, and can produce reports for inspection work orders.

Rating:

Criterion: Inspection work orders were completed within 30 calendar days from the date of inspection, OR if cacnnot be completed with 30 calendar days, are added to the Deferred Maintenance Plan or included in the Capital Improvement Plan in the case of qualifying capital repairs (unless health/safety issue).

Rating:

Category: Facility Management - Work Order System

Criterion: Emergency work orders defined per Property Management Guide, identified, tracked, reportable.

Rating:

Criterion: Emergency work orders initiated within 24-48 hours.

Rating:

Criterion: Vacancy work orders identified, tracked and reportable.

Rating:

Criterion: Vacancy work orders were completed within 30 calendar days or if not completed within that timeframe, LHA has a waiver.

Rating:

Criterion: Comprehensive Preventive Maintenance Program exists & preventive work orders identified, tracked, and reportable.

Rating:

Criterion: Routine work orders should be identified, tracked, reportable and competed regularly. Rating:

Criterion: Requested work orders identified, tracked and reportable. Rating:

Criterion: Requested work orders were completed in 14 calendar days from the date of tenant request or it not ocmpleted within that timeframe (and not a health or safety issue), the task was added and completed in a timely manner as a part of the Deferred Maintenance Plan and/or CIP. Rating:

Category: Facility Management - Emergency Response System:

Criterion: Housing authorities has 24 Hour Emergency Response System, Distributed Emergency Definition to Residents, Staff, and Answering Service (if applicable).

Rating:

Explanation of PMR Criteria Ratings

CRITERION	DESCRIPTION
Management	
Occupancy Rate	The rating is calculated using the following formula: (Total Number of Occupied units on Monthly Report divided by (Total Number of Units Minus Units that Received a Waiver Minus Number of Units Vacant less than 30 days on Monthly Report) • "No Findings": Occupancy Rate is at or above 98% • Operational Guidance: Occupancy rate is at 95% up to 97.9% • Corrective Action: Adjusted occupancy rate is less than 95%
Tenant Accounts Receivable (TAR)	This criterion calculates the percentage of uncollected rent and related charges owed by starting with the amount reported by the LHA, as uncollected balances for the TAR (Account 1122 from the Balance Sheet) minus Normal Repayment Agreements* divided by Shelter (Tenant) Rent (account 3110 from the Operating Statement) • "No Findings": At or below 2% • "Operational Guidance": More than 2%, but less than 5% • "Corrective Action": 5% or more
Certifications and Reporting Submissions	Housing authorities are required to submit 4 quarterly vacancy certifications by end of the month following quarter end; 4 quarterly operating statements and 4 Tenant Accounts Receivable (TAR) reports within 60 days of quarter end. • "No Findings": At least 11 of the required 12 reports were submitted and at least 9 were submitted on time. • "Operational Guidance": Less than 11 of the required 12 reports were submitted and/or less than 9 were submitted on time.
Board Member Training	Percentage of board members that have completed the mandatory online board member training. • "No Findings": 80% or more completed training • "Operational Guidance": 60-79.9% completed training • "Corrective Action": <60 % completed training

CRITERION	DESCRIPTION
Financial	
Adjusted Net Income	The Adjusted Net Income criterion calculation starts with an LHA's Net Income and subtracts Depreciation, GASB 45 (Retirement Costs), GASB 68 (Retirement Costs), Extraordinary Maintenance (maintenance expense outside of routine/ordinary expenses), and Equipment Purchases – Non Capitalized. This Adjusted Net Income amount is then divided by the Total Expenses of the LHA. If this Adjusted Net Income amount is positive, it means underspending and if it is negative it means overspending. Underspending Rating: "No Findings": 0 to 9.9% "Operational Guidance": 10 to 14.9% "Corrective Action": 15% or higher
	Overspending Rating: • "No Findings": 0 to -4.9% • "Operational Cuidenes": 50/ to 0.00/
	 "Operational Guidance": -5% to -9.9% "Corrective Action": -10% or below
Operating Reserves	Current Operating Reserve as a percentage of total maximum reserve level. Appropriate reserve level is buffer against any unforeseen events or expenditures.
Capital Planning	
Capital Improvement Plan (CIP) Submitted	 Housing authorities are required to submit a five-year capital plan every year. "No Findings" =Submitted on time and no modifications required or modifications made within 45 days. "Operational Guidance" =Up to 45 days late and no modifications required or modifications made within 45 days. "Corrective Action" =More than 45 days late or modifications required and not completed within 45 days.
Capital Spending	Under the Formula Funding Program (FF), authorities receive undesignated funds to spend on projects in their Capital Improvement Plan. They are rated on the percentage of available funds they have spent over a three-year period • "No Findings" = at least 80% • "Operational Guidance" = At least 50% • "Corrective Action" = Less than 50%

CRITERION	DESCRIPTION
Health & Safety	
Health & safety violations	DHCD has observed conditions at the LHA's developments and reported health and safety violations. The LHA has certified the number of corrected violations in each category.
Facility Management - Inspections	
Unit Inspections Conducted	Housing authorities are required to conduct inspections of all their occupied units at least once a year • "No Findings": 100 % of sampled units had inspections conducted once during the year • "Corrective Action": Fewer than 100% of sample units were inspected during the year
Inspections Report	Housing authorities are required to note all of the deficiencies found during inspections • "No Findings": 100 % of deficiencies are noted on inspection report • "Corrective Action": Fewer than 100% of deficiencies are noted in inspection report
Inspection Work Order	Housing authorities are required to generate work orders for all deficiencies noted during inspections • "No Findings": 100 % of deficiencies noted on inspection reports generated work orders • "Corrective Action": Fewer than 100% of deficiencies noted on inspection reports generated work orders
Work Order System	Work order system identifies, tracks, and can produce reports for inspection work orders. • "No Findings": Inspection work orders are identified, tracked, and reportable • "Operational Guidance": Inspection work orders are not identified, and/or tracked, and/or reportable
Inspections Work Orders Completed	Inspection work orders were completed within 30 calendar days from the date of inspection, OR if cannot be completed within 30 calendar days, are added to the Deferred Maintenance Plan or included in the Capital Improvement Plan in the case of qualifying capital repairs (unless health/safety issue). • "No Findings": Sampled inspection work orders were completed within 30 days of inspection date or added to deferred maintenance plan and/or CIP • "Operational Guidance": Sampled inspection work orders were completed within 31 to 45 calendar days of inspection date and not added to deferred maintenance plan or CIP • "Corrective Action": Sampled inspection work orders were completed in over 45 calendar days of inspection date

CRITERION	DESCRIPTION
Facility Management	
– Work Order System	
Emergency Work Orders Properly Defined	 Emergency work orders should be defined per Property Management Guide, identified, tracked, reportable. "No Findings": Emergency work orders defined per Property Management Guide, identified, tracked, reportable "Operational Guidance": Emergency work orders are not defined per Property Management Guide, and/or identified, and/or tracked, and/or reportable
Emergency Work Orders Initiation	Emergency work orders should be initiated within 24 to 48 hours. • "No Findings": Emergency work orders initiated within 24-48 hours • "Corrective Action": Emergency work orders not initiated within 24-48 hours
Vacancy Work Orders	Vacancy work orders should be identified, tracked and reportable. • "No Findings": Vacancy work orders identified, tracked AND reportable • "Corrective Action": Vacancy work orders are not identified, and/or tracked, and/or reportable
Vacancy Work Orders Completed	Vacancy work orders should be completed within 30 calendar days or if not completed within that timeframe, LHA has a waiver. • "No Findings": Vacancy work orders are completed within 30 calendar days or if not completed within timeframe, LHA has a waiver • "Operational Guidance": Vacancy work orders completed within 31-60 calendar days • "Corrective Action": Vacancy work orders completed 61+ calendar days
Preventive Maintenance Program	Housing authorities are required to maintain a comprehensive preventive maintenance program in which preventive work orders are identified, tracked, and reportable. • "No Findings": A comprehensive preventive maintenance program exists and work orders are identified, tracked and reportable • "Corrective Action": A comprehensive preventive maintenance program does not exist OR work orders are not identified and/or tracked and/or reportable
Routine Work Orders	Routine work orders should be identified, tracked, reportable and completed regularly. • "No Findings": Routine work orders identified, tracked, reportable and completed regularly • "Operational Guidance": Routine work orders are not identified, and/or tracked and/or reportable, and/or completed regularly

CRITERION	DESCRIPTION
Requested Work Orders	Requested work orders should be identified, tracked and reportable. • "No Findings": Requested work orders identified, tracked, reportable and completed regularly • "Operational Guidance": Requested work orders are not identified and/or tracked and/or reportable, and or completed regularly
Requested Work Orders Completion	Requested work orders should be completed in 14 calendar days from the date of tenant request or if not completed within that timeframe (and not a health or safety issue), the task should be added and completed in a timely manner as a part of the Deferred Maintenance Plan and/or CIP. • "No Findings": Requested work orders are completed within 14 calendar days of tenant request OR added to deferred maintenance plan and/or CIP • "Operational Guidance": Requested work orders are completed within 15-30 calendar days from the date of tenant request • "Corrective Action": Requested work orders are completed in over 30 calendar days from the date of tenant request OR not completed
Emergency Response System	Housing authorities should have a 24 Hour Emergency Response System and distribute Emergency Definition to Residents, Staff, and Answering Service (if applicable). • "No Findings": A 24-hour system for responding to emergencies exists AND definitions of emergencies have been distributed to staff, residents and answering service, if applicable • "Operational Guidance": System exists, but no definition has been distributed • "Corrective Action": Neither a system nor distributed definitions exist

Department of Housing & Community Development

Annual Plan PMR Narrative Responses

Standard Criteria Descriptions

Policies

The following policies are currently in force at the Needham Housing Authority:

Policy	Last Ratified by Board Vote	Notes
*Rent Collection Policy		This will be adressed at our next board meeting with a new date when approved by the board.
*Personnel Policy	08/22/2019	
*Capitalization Policy	09/20/2012	
*Procurement Policy	07/19/2018	
*Grievance Policy	12/19/2019	
Parking	03/15/2018	
Pet Policy	03/01/2018	
Maintenance and Other Charges	10/01/2019	
Smoking Policy	05/27/2020	
Criminal Offender Records Information (CORI) Policy	08/17/2017	
Equal Employment Opportunity Policy and Affirmative Action Plan	11/04/1990	

^{*} Starred policies are required by DHCD. Policies without a "Latest Revision" date are not yet in force.

The list of policies has been provided by the LHA and has not been verified by DHCD.

Waivers

Needham Housing Authority has received the following waivers from DHCD's regulations. This list does not include vacancy waivers, pet waivers, or any waivers that would release personally identifiable tenant or applicant data.

Description	Reason	Date Waiver Approved by DHCD	Date Expired
Biennial recertification of c.667 rents	Due to COVID 19 - For March, April, may, June, July	03/06/2020	

The list of waivers has been provided by the LHA and has not been verified by DHCD.

Glossary

ADA: Americans with Disabilities Act. Often used as shorthand for accessibility related issues or improvements.

AHVP: Alternative Housing Voucher Program

Alternative Housing Voucher Program provides rental vouchers to disabled applicants who are not elderly and who have been determined eligible for Chapter 667 (elderly and disabled) housing.

Allowable Non-Utility Expense Level (ANUEL) is the amount of non-utility expense allowed for each local housing authority based upon the type(s) of housing programs administered.

ANUEL: Allowable Non-Utility Expense Level

AP: Annual Plan

Annual Plan: A document prepared by each Local Housing Authority, incorporating the Capital Improvement Plan (CIP), Maintenance and Repair Plan, Budget, responses to the Performance Management Review, and other elements.

Cap Share is the amount of Formula Funding spending approved by DHCD for each year.

Capital Funds: Funds provided by DHCD to an LHA for the modernization and preservation of state-aided public housing, including Formula Funds and Special Capital Funds.

Capital Needs Assessment, similar to the CIP, often used for developments in the Section 8 New Construction/Substantial Rehabilitation program. Such developments are generally not eligible for state capital funds and therefore do not participate in the CIP process. However, to track their ongoing capital needs and plan for construction projects to address those needs, they often conduct a CNA to determine when building systems will wear out and need to be replaced, and what replacement will cost, so they can plan the ensure that the necessary funding will be available

Capital Projects are projects that add significant value to an asset or replace building systems or components. Project cost must be greater than \$1000.

CIMS is a web-based software system used for creating CIP's and Annual Plans. For the CIP, the CIMS program allows the LHA to prioritize, select and schedule projects, assign funding sources and direct project spending to specific fiscal years to create a CIP that is consistent with the LHA's FF award amount and FF cap shares, plus any additional funding resources the LHA has identified. The LHA submits its CIP and DHCD conducts its review of the LHA's CIP in CIMS. For the Annual Plan CIMS imports data from other DHCD systems and combines that with data entered by the LHA.

CIP: A Capital Improvement Plan (CIP) is a five (5) year plan which identifies capital projects, provides a planning scope, schedule and budget for each capital project and identifies options for financing and implementing the plan. The contents of a CIP are limited to available resources. An approved CIP is required in order to receive Formula Funds.

CNA: Capital Needs Assessment

CPS is DHCD's transparent Web-based capital planning system that catalogues the condition of every building and site in the statewide public housing portfolio, providing LHAs with detailed technical information to make strategic long-term capital investments. It includes a Facility Condition Index (FCI) for every development that compares the value of expired components of a development relative to its replacement cost.

Deferred Maintenance is maintenance, upgrades, or repairs that are deferred to a future budget cycle or postponed for some other reason. Sometimes it is referred to as extraordinary maintenance.

Deficit housing authority: a housing authority whose income (mainly from rent) does not cover all its normal operating costs in its approved operating budget, and which therefore operates at a deficit and requires operating subsidy from DHCD.

DHCD: Massachusetts Department of Housing & Community Development

Extraordinary Maintenance: see the description for budget line 4610 in the Explanation of Budget Accounts in the Budget Section of this Annual Plan.

FF: Formula Funding

Formula Funding is state bond funding allocated to each LHA according to the condition (needs) of its portfolio in comparison to the entire state-aided public housing portfolio.

FYE: Fiscal Year End

HHA Administrative Fee is the fee paid to an HHA from the RCAT Program budget.

HHA: Host Housing Authority for the RCAT program.

Host Housing Authority (HHA). An LHA selected by the Department to employ and oversee an RCAT.

HUD: U.S. Department of Housing and Urban Development

LHA: Local Housing Authority

LTO: Local Tenants Organization

Management and Occupancy Report: This is an annual HUD review process that is used to evaluate the performance of developments in various HUD housing programs, including the Section 8 New Construction/Substantial Rehabilitation program, which some LHAs operate. It is similar to the state PMR process in that it evaluates LHA performance on variety of financial, housing quality, and other standards

Massachusetts Rental Voucher Program (MRVP) is a state-funded program that provides rental subsidies to low-income families and individuals.

MOR: Management and Occupancy Report

MRVP: Massachusetts Rental V DHCD's annual review of each housing authority's performance. It pulls together data on the authority's occupancy rates, tenant accounts receivables, accounts payable, budget variance, operating reserve, capital improvement plan submission, capital spending, annual inspections and work order and maintenance systems to identify and address areas of strength and areas for development. Its goal is to allow DHCD and the LHA to

take a deep dive into the data, lift up best practices, and work together towards improving operations oucher Program.

Performance Management Review (PMR):

PMR: Performance Management Review

RCAT: Regional Capital Assistance Team

Regional Capital Assistance Team: One of three organizations employed at HHAs designated by the Department to carry out the RCAT Program.

Sec.8 NC/SR (or S8NCSR): Section 8 New Construction and Substantial Rehabilitation

- Section 8 New Construction and Substantial Rehabilitation (Sec.8 NC/SR): This term refers to a federal HUD housing program operated at a small number of state public housing developments whose construction was funded by state grants, but whose ongoing operating costs are supported by project-based subsidies from HUD's federal Section 8 program, rather than from state public housing operating funds..
- **Special Awards**: In addition to allocations to each LHA, DHCD has created limited set aside funds to provide for extreme emergency or code compliance needs which are beyond the capacity of an LHA's current FF balance.
- **Surplus housing authority:** a housing authority whose income (mainly from rent) covers all its normal operating costs in its approved operating budget, and which therefore operates at a surplus and does not require operating subsidy from DHCD.

April 28, 2020 Sec. 8.1 - Glossary Page 3 of 3

Attachments

The following items have been uploaded as attachments to this Annual Plan.

Due to the COVID-19 emergency, on-site Performance Management Review (PMR) assessments by the Facilities Management Specialists were cancelled for the December fiscal year end housing authorities. Therefore, the Facility Management categories have been omitted from the PMR document.

- Substantial Comments
- Cover sheet for tenant satisfaction surveys
- Tenant Satisfaction Survey 667only
- Performance Management Review.

Needham Housing Authority

We had our Annual Plan hearing on October 29th, 2020. We had one Substantial comment made by a resident/tenant below:

Resident/Tenant Email:

- With this letter, I am asking that when the DHCD reviews the proposed Annual Plan that the State
 send it back to the NHA Board for further development, as being 1) deficient in resident input, 2)
 incredible in it's claims of planned programs, and 3) lacking in policies and programs for the outside
 common areas. As a community, we need to address the design, care and maintenance of the
 landscaping, outdoor walkways and trails, plus the forested and wetland areas.
- Although the "gardening and lawn policy" was discussed by residents, the staff and the Board, there
 is nothing in the Annual Plan to acknowledge the concerns of the residents, reflected in page 85 of
 the Survey, where 51% residents surveyed had problems with outdoor space maintenance the
 highest number on the chart. Property was also one of the top concerns from the Needham Health
 Department's Resident Survey. (The other top concern was community engagement, which was not
 addressed either.)
- There is another matter, and, that is, the Town's current open discussion: Needham Unite Against Racism Initiative (NUARI) With a significant number and racial diversity of tenants, the Board if we want to be integrated with the life of the Town might consider being a part of this discussion.
- Going forward, there may be enough interest at L/C to consider starting up another LTO.

In response the chair of our Board responded that this had been made public 45 days prior to the hearing and was posted in all the public areas of the Needham Housing Authority.

And

Resident Surveys – Background:

Since 2016 DHCD has been working with the Center for Survey Research at the University of Massachusetts Boston to survey residents in the state public housing units it oversees. The surveys are confidential, mailed directly to the residents and returned to the Center by mail (or, starting in 2019, completed on-line). In Round One of the surveys, conducted over the period 2016-2018, residents of elderly/disabled developments (also known as c. 667 developments) and family units (also known as c. 705 and c. 200 developments) were surveyed in four groups as described below. (Note: there are many more c. 667 units, so they were broken down into three groups).

ROUND ONE SURVEYS

Spring 2016: (c. 200 and c. 705) Fall 2016: (667 - Group 1) Fall 2017: (667 - Group 2) Fall 2018: (667 - Group 3)

By the end of 2018, all residents were surveyed in Round One with one exception: in the case of the twelve housing authorities with **more than** 225 c. 200 family units, a randomly selected group of 225 c. 200 residents were surveyed. This group was determined to be large enough to generate statistically useful results.

Round Two of the surveys began in 2019. The current plan is to complete all Round Two surveys in four groups as follows:

ROUND TWO SURVEYS

Fall 2019 (667 - Group 1) - COMPLETED Fall 2020 (200s and 705s) Fall 2021 (667 - Group 2) Fall 2022 (667 - Group 3)

Please Note:

- 1. If there were at least twenty responses from residents of BOTH an authority's c.667 units AND from their c.200/705 units, then there is a separate report for each program.
- 2. If there were fewer than twenty responses in EITHER program, but at least twenty responses combined, then the elderly and family results were combined into a single report.
- 3. To protect resident confidentiality, survey results are generally reported ONLY for authorities that had at least twenty total resident responses from their combined c.667/200/705 residents. Therefore, a few smaller authorities that didn't have twenty responses do not have a published survey report.
- 4. Because the 2019-2022 surveys ask some different questions than the 2016-2018 survey, the results can't be combined (i.e., 2019 c.667 results can't be combined with 2016 c.200/705 results, as described in #2 above.
- 5. Responses from family residents in c.200 and c.705 housing are always combined together.

NEEDHAM HOUSING AUTHORITY

Chapter 667 Housing Summary 2016 - 2018

DHCD is working with the Center for Survey Research at the University of Massachusetts Boston to survey residents in the housing units it oversees.

Fall 2016:

• Surveys were sent to 9624 housing units (Chapter 667). 5511 surveys were filled out and returned.

Fall 2017:

• Surveys were sent to 6024 housing units (Chapter 667). 3391 surveys were filled out and returned.

Fall 2018:

- Surveys were sent to 13,304 housing units (Chapter 667). 6717 surveys were filled out and returned.
- In the **Needham Housing Authority**, surveys were sent to a total of **152** housing units (Chapter 667); **56** surveys were completed.

This report provides some information about how the residents from the **Needham Housing Authority** who answered the survey responded. It compares their answers to those from residents in the entire state and to those from small LHAs in Greater Boston. These small LHAs in the Greater Boston area include: Abington, Ashland, Avon, Bellingham, Blackstone, Braintree, Cohasset, Hingham, Holbrook, Holliston, Hopedale, Hull, Malden, Medfield, Medford, Medway, Mendon, Millis, Milton, Needham, Newton, Norwell, Rockland, Scituate, Sharon, Walpole, and Winchester.

Communication

Residents in Ch. 667 housing were asked about how they interacted with the Needham Housing Authority in the last 12 months. The table below shows what percentage of residents said they did each of the following:

	Needham Housing Authority	Small LHAs in Greater Boston*	Entire State
Contacted management about a problem or concern	82%	74%	78%
Felt they were usually or always treated with courtesy and respect when they contacted management	85%	88%	87%
Saw the Capital Improvement Plan	32%	33%	30%
Saw the Operating Budget	18%	15%	17%
Knew the Executive Director held a meeting with residents	75%	57%	53%

^{*} Small LHAs in the Greater Boston area include: Abington, Ashland, Avon, Bellingham, Blackstone, Braintree, Cohasset, Hingham, Holbrook, Holliston, Hopedale, Hull, Malden, Medfield, Medford, Medway, Mendon, Millis, Milton, Needham, Newton, Norwell, Rockland, Scituate, Sharon, Walpole, and Winchester.

Services and Programs

63% of the Needham Housing Authority residents in Ch. 667 who responded to the survey said they would be interested in services and programs. Here are the services and programs residents said they would be most interested in participating in:

	Needham Housing Authority	Small LHAs in Greater Boston	Entire State
Job training programs	21%	6%	6%
Money management programs (budgeting, taxes, income building)	16%	9%	10%
Children's programs (tutoring, childcare, afterschool programs)	2%	1%	2%
Health and Medical Services (visiting nurse, meal programs)	37%	34%	35%
Adult Education (GED, ESL, educational counseling)	16%	9%	10%

Maintenance and Repair

Who had problems? Less than half of respondents had a problem with their heating and over three fifths had a plumbing problem in the last 12 months.

	Needham Housing Authority	Small LHAs in Greater Boston	Entire State
Had a heating problem	43%	17%	21%
Had a problem with water or plumbing	63%	49%	49%

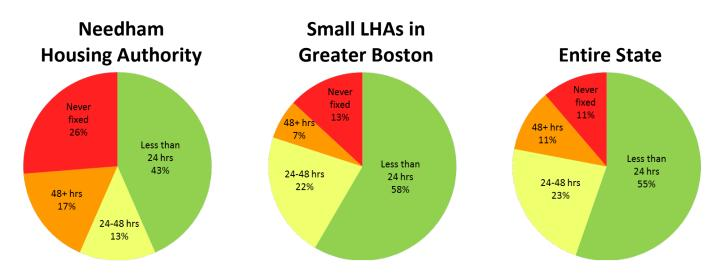
Heating Problems

How many times did residents have heating problems?

The chart below shows how many times respondents had heat problems in the last 12 months. The green part of the bars shows what percentage of residents did not have the problem at all. The yellow shows who had the problem one time. The orange shows those who had the problem 2-3 times. And the red shows those who had the problem 4 or more times in the last 12 months.



How long did it take to fix the heating problems? For those respondents who had problems, we asked how long it usually took for the problems to be fixed – less than 24 hours, 24 - 48 hours, more than 48 hours, or never fixed.



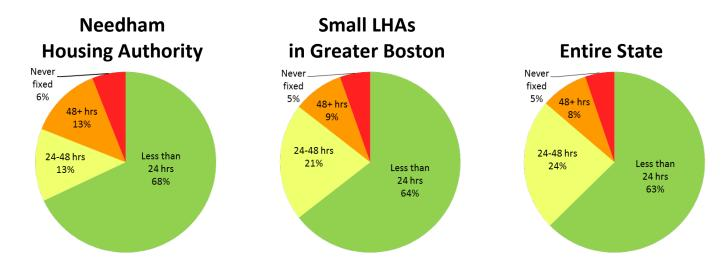
• Water or Plumbing Problems

How many times did residents have problems with their water or plumbing?

The chart below shows how many times respondents had water or plumbing problems in the last 12 months. The green part of the bars shows what percentage of residents did not have the problem at all. The yellow shows who had the problem one time. The orange shows those who had the problem 2-3 times. And the red shows those who had the problem 4 or more times in the last 12 months.

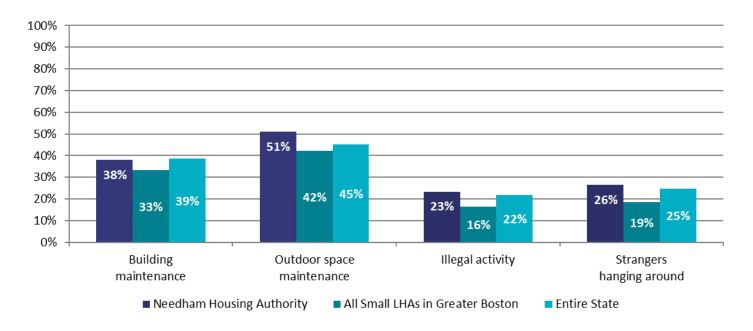


How long did it take to fix the water or plumbing problems? For those respondents who had problems, we asked how long it usually took for the problems to be fixed – less than 24 hours, 24 - 48 hours, more than 48 hours, or never fixed.



• What other problems did respondents have? Respondents were asked how often they had problems with: building maintenance (such as clean halls and stairways and having lights and elevators that work), outdoor space maintenance (such as litter removal and clear walk ways), illegal activity in the development, and strangers hanging around who should not be there. The chart below shows what percentage of respondents said that they "always" or "sometimes" had this problem in the last 12 months.

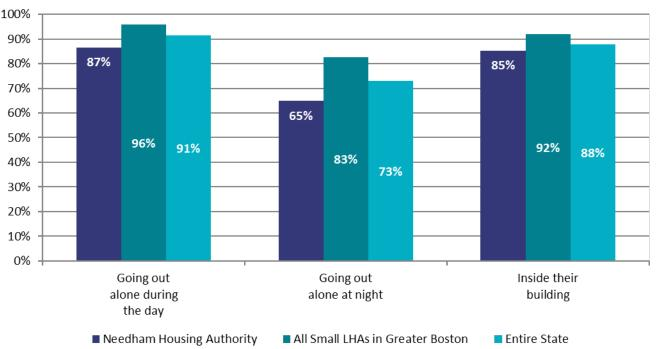
Respondents who "always" or "sometimes" had problems with....



Safety

Respondents were asked how safe they felt in their building and going outside alone. The chart below shows what percentage of people said they felt "very safe" or "mostly" safe.

Respondents who felt "very safe" or "mostly safe"



NEEDHAM HOUSING AUTHORITY

Performance Management Review (PMR) Report Fiscal Year End 12/31/2019

^{*}For a detailed report of the Performance Management Review (PMR), please contact the Local Housing Authority

Performance Management Review

DEPARTMENT OF HOUSING AND COMMUNITY DEVELOPMENT (DHCD) PMR Desk Audit Ratings Summary For a detailed report of the Performance Management Review (PMR), please contact the Local Housing Authority		
Housing Authority	Needham Housing Authority	
Fiscal Year Ending	12/31/2019	
Housing Management Specialist	Robert Pelletier	
Facilities Management Specialist	Wilzor Exantus	
Criteria Score/Rating		

Criteria	Score/Rating			
		Management		
	c.667	c.705	c.200	Cumulative
Occupancy Rate	Operational Guidance	Not Applicable	Not Applicable	Operational Guidance
	c.667	c.705	c.200	Cumulative
Tenant Accounts Receivable (TAR)	Corrective Action	Not Applicable	Not Applicable	Corrective Action
Board Member Training	No Findings			
Certifications and Reporting Submissions	Operational Guidance			
	Financial			
Adjusted Net Income	Corrective Action			
Operating Reserves	Corrective Action			

Report Date: 5/11/2020

Note: This PMR was conducted remotely in response to the State of Emergency declared on March 10, 2020. See PHN 2020-19.

LHA Needham Housing Authority

	Occupancy
Rating All: Rating 667: Rating 200: Rating 705:	Operational Guidance Operational Guidance Not Applicable Not Applicable
	Enter vacancies into system at least monthly and ensure that there are no duplicates. Reach out to HMS if
	accidental duplicates occur. Use online vacancy system, see user guide if need help. All vacancies must be reported; and quarterly certifications must be completed certifying all data is in system. Request waivers when applicable. Follow tenant selection best practices to improve vacancy turnover (pulling lists in CHAMP as soon as vacancy
	occurs and previewing list to prescreen in advance of vacancies as needed).
	Include unit turnovers in capital improvement plan.
	Engage in a management agreement or contract with private firms to help with heavy unit turnover.
	Review turnovers with staff weekly or biweekly to monitor status of vacant units.
	Develop plan for updating units with long term occupancy to limit turn over time at vacancy; family units may need consistent attentions o when lease up, condition is not affecting vacancy turnover time.
	Ensure that yearly inspection findings are addressed and address topant damage/lease violations
V	Ensure that yearly inspection findings are addressed and address tenant damage/lease violations. Other: DHCD is working with Needham regarding Occupancy.
	Tenant Accounts Receivable (TAR)
Rating All: Rating 667: Rating 200: Rating 705:	Corrective Action Corrective Action Not Applicable Not Applicable
	Create or update rent collection policy and procedures and submit to DHCD for review, with supporting Board vote.
	Adhere to your rent collection policy and lease, i.e. sending notices, reminder letters, 14 day notice to quit, 30 day notice etc. Send notices to tenants early and frequently.
	Increase ways to accept rent payment, i.e. check scanners, lock boxes, electronic debit, autopay, etc.
	Report to credit bureau when resident has vacated unit with past due rent balance.
	Consider using small claims court (https://www.mass.gov/info-details/massachusetts-law-about-small-claims)
	Create written repayment agreements, either in house or court ordered, and ensure they are adhered to.
	Evaluate vacated balances to better understand what is collectible and what is unlikely to be collected. Don't allow tenant balances to build-up before doing lease enforcement. Review aged receivables report regularly.
	Set reasonable thresholds for commencing legal action.
	Ensure proper documentation of past due balances and collection efforts with tenants.
[7]	Other: Please see Public Housing Notice 2018-08 for due dates.

Note: This PMR was conducted remotely in response to the State of Emergency declared on March 10, 2020. See PHN 2020-19.

	Certifications and Reporting Submissions	
Rating:	Operational Guidance	
V	Submit all four quarterly vacancy certifications by the end of the month following the quarter end.	
V	Submit all four quarters of Tenants Accounts Receivables (TAR) application within 60 days of quarter end.	
V	Submit all four quarterly operating statements within 60 days of the quarter end.	
	Schedule board meetings well in advance. Consider scheduling a backup date to ensure you are able to have your board vote/approval in time to meet reporting deadlines.	
	Set a recurring appointment in your email calendar for help remembering reporting dates and deadlines. Other: Please see Public Housing Notice 2018-08 for due dates.	

	Adjusted Net Income/Revenue
Rating:	Corrective Action
	Revenue:
	Update and adhere to rent collection policy
	Update marketing plan
	Update internal policies related to vacant unit turnover
	Review rent roll to identify outstanding rents and/or patterns of rent delinquency.
	Review operating statements to identify trends in revenue collection such as LHA-wide or development-centered rent issues.
	Follow tenant selection best practices to improve vacancy turnover (pulling lists in CHAMP as soon as vacancy occurs and previewing list to prescreen in advance of vacancies as needed)
	Set up repayment agreements with tenants as soon as tenant becomes in arrears; do not let large balances accrue.
	Make it easier for tenants to pay rent. For example, consider online payments, lockboxes for night time drop- off or extended office hours
	Review budget reports with both fee accountant/financial staff and your board to stay on top of revenue trends.
	Ensure rent determinations are completed regularly and are in adherence with DHCD policy

Note: This PMR was conducted remotely in response to the State of Emergency declared on March 10, 2020. See PHN 2020-19. Expense: Salaries Monitor expenses throughout the year; over or underspending in certain budget lines, can be fixed by reducing or increasing other lines to ensure you stay within your ANUEL. Consider a reorganization of staff time/roles and improve processes. Hire temporary workers or offer overtime to current employees to pick up the workload of staff out on leave. Ensure your budget is in compliance with state and federal requirements regarding allocations. Review and if needed revise tenant selection process, rent collection process and notice to quit process to reduce evictions/legal costs. Start tracking or better estimate eviction costs based on historical averages throughout the year. If legal costs for evictions are running higher than expected, reduce other budget lines to ensure you stay within your ANUEL. If you qualify, use DHCD's regional attorney program. Utilities Use online resources such as WegoWise, MassEnergyInsight or software provided by your utility company to track and monitor utility usage. Review the usage monthly to look for unusual expenditures. Weatherize units to improve insulation. Reach out to maintenance director or DHCD staff for more information. Request a referral from your HMS to DHCD's sustainability coordinator if you are interested in saving money through the installation of low-flow toilets, showerheads, LED lights or other cost-savings, energy-efficient measures. DHCD frequently has incentive programs that pay for the procurement and installation of energy and water saving appliances and tools at your LHA. Ensure that you have an air conditioner policy that precludes a/c being in windows out of season/enforce policy if already in place.

Maintenance

V

 $_{\square}$ Develop or update your preventive maintenance, deferred maintenance and routine maintenance plans and review monthly with maintenance staff.

Develop or update your procurement and purchasing policies and review with staff.

Develop a system to schedule and track preventive maintenance, reach out to your facilities management specialist for assistance.

If contractor costs are high, see if your current maintenance team can complete the work or if it is possible to contract with a tradesman.

Consider bulk purchasing for supplies and shop around for the best deals.

Consider investing (through purchase or maintenance) in equipment that may reduce hours spent on maintenance (such as a snow blower to reduce time shoveling).

Other: Please see Public Housing Notice 2018-08 for due dates.

Note: This PMR was conducted remotely in response to the State of Emergency declared on March 10, 2020. See PHN 2020-19.

	Operating Reserve
Rating:	Corrective Action
	Please refer to PHN 2018-04 and current budget guidelines for information on operating reserve An LHA may spend down to 35% of maximum reserve level without consulting DHCD, but the LHA must budget these expenses in the correct line items of their annual operating budget. If the expense occurred after DHCD approval of the annual operating budget, the LHA should submit a budget revision with these
	expenditures. Any expenditures from the operating reserve that will result in a projected operating reserve of less than 35% of maximum reserve level, requires prior written approval from DHCD, unless the expenses are to resolve health and safety issues.
	Each LHA must maintain a projected operating reserve of 20% of maximum reserve level, which remains the minimum operating reserve level for all LHAs.
V	Other: Please see Public Housing Notice 2018-08 for due dates.

	Board Member Training
Rating:	No Findings
	Ensure you update the board attendance application with the most recent board members, and their term dates.
	Ensure each board member has a unique email for the board member training.
	Provide computer guidance as needed to help board members complete the training.
	Other:

LHA Number 203

PMR Capital Benchmarks for LHA Fiscal Year 2019

DEPARTMENT OF HOUSING AND COMMUNITY DEVELOPMENT (DHCD) PMR Fiscal Year 2019 For a detailed report of the Performance Management Review (PMR), please contact the Local Housing Authority		
Criteria Score/Rating		
	Capital	
Capital Improvement Plan (CIP) Submitted	No Findings	
Capital Spending	No Findings	