Annual Plan 2021 Overview and Certification

# South Hadley Housing Authority Annual Plan for Fiscal Year 2021 For State-Aided Public Housing

The Annual Plan is a document compiled by housing authority staff in advance of each new fiscal year. The plan serves as both a tool for the Local Housing Authority (LHA) to reflect upon the prior fiscal year, and as an opportunity to develop a clear and transparent plan that builds on successes, identifies needs, and corrects any issues that have arisen in prior years. Additionally, the Annual Plan is an important tool for tenants, who may use the document to better understand the operations and needs of their housing authority, advocate for changes to policies and procedures, access data about the housing authority, and participate in their housing authority's governance.

In addition to the physical document, the Annual Plan is also a process of public engagement. Throughout the Annual Plan process, the LHA executive director or their designee will be expected to review the Plan with any Local Tenant Organizations (LTO's) and Resident Advisory Board (RAB) before the LHA presents the plan to the LHA Board of Commissioners; make a draft available for review to all residents and the general public; post on the website and make a copy available to each LTO at least 30 business days before the public hearing; hold a hearing on the document; and collect, integrate, and report back on substantive comments. Additionally, the Board will read, offer recommendations, and approve the Annual Plan in advance of its submission to DHCD.

The law that mandates the Annual Plan is An Act Relative to Local Housing Authorities, Massachusetts General Laws, Chapter 121B Section 28A. The regulation that expands upon Section 28A is 760 CMR 4.16. The regulations that address Local Tenant Organization (LTO) and resident participation in the Annual Plan are 760 CMR 6.09 (3)(h) and 760 CMR 6.09(4)(a)(4).

The South Hadley Housing Authority's Annual Plan for their 2021 fiscal year includes the following components:

- 1. Overview and Certification
- 2. Capital Improvement Plan (CIP)
- 3. Maintenance and Repair Plan
- 4. Operating Budget
- 5. Narrative responses to Performance Management Review (PMR) findings
- 6. Policies
- 7. Waivers
- 8. Glossary
- 9. Other Elements
  - a. Public Comments and LHA Responses
  - b. Cover sheet for tenant satisfaction surveys
  - c. Tenant Satisfaction Survey COMBO

### **State-Aided Public Housing Developments**

The following table identifies the state-aided public housing units with developments of more than 8 units listed separately. Units in developments of 8 or fewer units are aggregated as noted. Units that the LHA provides to assist clients of the Department of Mental Health (DMH), the Department of Developmental Services (DDS), or other agencies are also aggregated separately.

Dev No	Туре	Development Name	Num Bldgs	Year Built	Dwelling Units
705-01	Family	ABBEY STREET 705-01	6	1990	12
667-02	Elderly	LATHROP VILLAGE 667-02	7	1966	48
667-03	Elderly	LATHROP VILLAGE 667-03	7	1974	48
667-01	Elderly	NEWTON MANOR 667-01	11	1959	40
	Other	Special Occupancy units	1		2
Total			32		150

### Massachusetts Rental Voucher Program (MRVP)

The Massachusetts Rental Voucher Program (MRVP) is a state-funded program that provides rental subsidies to low-income families and individuals. In most cases, a "mobile" voucher is issued to the household, which is valid for any market-rate housing unit that meets the standards of the state sanitary code and program rent limitations. In some cases, vouchers are "project-based" into a specific housing development; such vouchers remain at the development if the tenant decides to move out.

South Hadley Housing Authority manages 2 MRVP vouchers.

### LHA Central Office

South Hadley Housing Authority 69 Lathrop Street, South Hadley,, MA, 01075 Bridgette Sullivan, Acting Executive Director Phone: 413-532-3194 Email: bsullivan.shha@gmail.com

### Annual Plan 2021 Overview and Certification

# LHA Board of Commissioners

	<u>Role</u>	<u>Category</u>	<u>From</u>	<u>To</u>
CHRISTINE BLANEY	Vice-Chair	State Appointee	02/21/2018	04/11/2021
ANNE BLANEY PEREZ	Treasurer		05/22/2019	05/22/2022
MATTHEW BRUNELL	Treasurer	Tenant	04/10/2018	04/10/2021
JOHN DUDA	Chair		04/13/2016	04/13/2021
JAMES MENARD	Member		10/25/2017	10/25/2020

### Plan History

The following required actions have taken place on the dates indicated.

REQ	REQUIREMENT			
		COMPLETED		
Α.	Advertise the public hearing on the LHA website.	07/27/2020		
В.	Advertise the public hearing in public postings.	07/27/2020		
C.	Notify all LTO's of the hearing and provide access to the Proposed Annual Plan.	N/A		
D.	Post draft AP for tenant and public viewing.	08/10/2020		
E.	Hold quarterly meeting with LTO to review the draft AP. (Must occur before the Public Hearing.)	N/A		
F.	Annual Plan Hearing. Hosted by the LHA Board, with a quorum of members present. (For Boston, the Administrator will host the hearing.)	09/23/2020		
G.	Executive Director presents the Annual Plan to the Board.	10/22/2020		
Н.	Board votes to approve the AP. (For Boston Housing Authority, the Administrator approves and submits the AP.)	10/22/2020		

Annual Plan 2021 Overview and Certification

### **Certification**

#### CERTIFICATION FOR SUBMISSION OF THE ANNUAL PLAN

I, Bridgette Sullivnan, Executive Director of the South Hadley Housing Authority, certify on behalf of the Housing Authority that: a) the above actions all took place on the dates listed above; b) all facts and information contained in this Annual Plan are true, correct and complete to the best of my knowledge and belief and c) that the Annual Plan was prepared in accordance with and meets the requirements of the regulations at 760 CMR 4.16 and 6.09.

Date of certification: 10/26/2020

This Annual Plan (AP) will be reviewed by the Department of Housing and Community Development (DHCD) following the public comment period, the public hearing, and LHA approval.

Annual Plan Capital Improvement Plan (CIP)

#### **Capital Improvement Plan**

#### DHCD Description of CIPs:

The Capital Improvement Plan (CIP) is a five year plan which identifies capital projects, provides a planning scope, schedule and budget for each capital project and identifies options for financing and implementing the plan. The CIP identifies anticipated spending for each Department of Housing and Community Development (DHCD) fiscal year (July 1 to June 30) based on the project schedules.

Local Housing Authorities (LHAs) receive yearly awards from DHCD (Formula Funding Awards) which they target to their most urgent capital needs in their CIP. They may also receive special awards from DHCD for specific projects which meet specific criteria. Special awards may be given for certain emergency, regulation compliance, energy and water conservation, and other projects. The first three years of the CIP are based on actual awards made to the LHA, while years four and five are based on estimated planning amounts, not actual awards.

LHAs may sometimes secure other sources of funding and assistance that you will note in their CIP, such as: Community Preservation Act (CPA) funding, Community Development Block Grant (CDBG) funding, Local Affordable Housing Trust Funds (AHTF), HOME grants, income from leasing a cell tower on their property, savings from net meter credit contracts with solar developers, utility rebates and contracted work from utility providers, and Sheriff's Department work crews. However, not all of these funding sources are available every year, or in all communities.

The CIP includes the following parts:

- A table of available funding sources and amounts
- A list of planned capital projects showing spending per fiscal year
- A table showing special awards and other funding for targeted projects, if any, which supplements Formula Funding awarded to the LHA
- A 'narrative' with a variety of additional information.

#### Annual Plan

#### Capital Improvement Plan (CIP)

### Aggregate Funding Available for Projects in the First Three Years of the CIP:

Category of Funds	Allocation	Planned Spending	Description
Balance of Formula Funding (FF)	\$690,420.65		Total of all FF awards minus prior FF spending
LHA Emergency Reserve	\$69,042.07		Amount to reserve for emergencies
Net FF Funds (First 3 Years of the CIP)	\$621,378.59		Funds to plan & amount actually planned in the first 3 years of the CIP
ADA Set-aside	\$9,781.85	\$9,781.85	Accessibility projects
DMH Set-aside	\$0.00	\$0.00	Dept. of Mental Health facility
DDS Set-aside	\$980.00	\$0.00	Dept. of Developmental Services facility
Unrestricted Formula Funding (FF)	\$610,616.74	\$572,162.16	Funds awarded by DHCD to be used on projects selected by the LHA and approved by DHCD.
Special DHCD Funding	\$38,924.74	\$38,924.74	Targeted awards from DHCD
Community Development Block Grant (CDBG) Funds	\$0.00	\$0.00	Federal funds awarded by a city or town for specific projects.
Community Preservation Act (CPA) Funds	\$0.00	\$0.00	Community Preservation Act funds awarded by a city of town for specific projects.
Operating Reserve(OR) Funds	\$0.00	\$0.00	Funds from the LHA's operating budget.
Other Funds	\$0.00	\$0.00	Funds other than those in the above categories. See explanation below.
Total funds and planned spending	\$660,303.33	\$620,868.76	Total of all anticipated funding available for planned projects and the total of planned spending.

#### **Capital Improvement Plan (CIP)**

#### **CIP Definitions:**

**ADA Set-aside** is funding allocated within the Formula Funding (FF) for use on projects that improve accessibility for people with disabilities. 10% of FF awards are designated for this purpose.

**Available State Bond Funding** is the amount of State Bond Funding available to the LHA for the first three years of the CIP. It is calculated by totaling all of FF and Special Awards granted to the LHA through the end of the third year of the plan and subtracting the amount of these funds spent prior to July 1 of the first year of the plan.

**Amount spent prior to the plan** is the total amount of Formula Funding (FF) and Special Awards spent prior to July 1 of the first year of the plan.

**Capital project** is a project that adds significant value to an asset or replaces building systems or components. Project cost must be greater than \$1000.

**CDBG** stands for Community Development Block Grant, a potential source of project funds.

CPA stands for Community Preservation Act, a potential source of project funds.

**CapHub Project Number** is the number given to projects entered into DHCD's project management system known as CapHub.

**DMH Set-aside** is funding allocated within the Formula Funding (FF) for use on facilities leased to the Department of Mental Health (DMH) program vendors, if any exist at this LHA.

**DDS Set-aside** is funding allocated within the Formula Funding (FF) for use on facilities leased to the Department of Developmental Services (DDS) program vendors, if any exist at this LHA.

**Formula Funding** (FF) is an allocation of state bond funds to each LHA according to the condition (needs) of its portfolio in comparison to the entire state-aided public housing portfolio.

**Operating Reserve** is an account, funded from the LHA operating budget, primarily used for unexpected operating costs, including certain extraordinary maintenance or capital projects.

Other Funds could include other funding by the city or town or from other sources.

**Special Awards** are DHCD awards targeted to specific projects. Award programs include funds for emergencies beyond what an LHA can fund, for complying with regulatory requirements, for projects that will save water or energy use, and various other programs the department may run from time to time.

Total Cost is the sum of investigation, design, administration, permitting, and construction costs for a project

**Unrestricted Formula Funding (FF)** is money awarded to the LHA by DHCD under the Formula Funding program other than amounts set aside (restricted) for accessibility improvements or for facilities operated by DMH or DDS.

10/26/2020

South Hadley Housing Authority (LHA)

#### Annual Plan

#### **Capital Improvement Plan (CIP)**

#### **Regional Capital Assistance Team**

South Hadley Housing Authority participates in the Regional Capital Assistance Team (RCAT) program and project implementation responsibilities are as follows:

o For projects with construction cost under \$10,000, the LHA has the sole responsibility to initiate, implement and manage the project. RCAT offers technical assistance upon request.

o For projects with construction cost between \$10,000 and \$100,000 the RCAT will have lead responsibility to initiate, implement and manage the project with both DHCD and LHA involvement and oversight throughout the process. For projects in this range, the LHA will work with the RCAT Project Manager who will contact the LHA to initiate projects.

o For projects with construction cost over \$100,000, or projects below that threshold that are complex or have a subsequent phase that exceeds \$100,000 construction cost, DHCD will take the lead and draft a WO or RFS to hire a designer to prepare plans and specs. RCAT will not be involved in the implementation of projects in this range and the LHA will continue to work directly with the DHCD Project Manager and DHCD design staff.

#### **Capital Improvement Plan (CIP)**

Formula Funding and Special DHCD Award Planned Spending - Other funding not included

Cap Hub Project Number	Project Name	Development(s)	Total Cost	Amount Spent Prior to Plan	fy2021 Spent	fy2021 Planned	fy2022	fy2023	fy2024	fy2025
275044	CDBG: Walkways and Site Lighting	NEWTON MANOR 667-01	\$123,932	\$2,998	\$0	\$2,819	\$0	\$0	\$0	\$0
275048	FF: Replace Roofs & Gutters - Newton Manor	NEWTON MANOR 667-01	\$178,960	\$171,460	\$0	\$7,500	\$0	\$0	\$0	\$0
275051	FF: window replacement bldg 1- 6	ABBEY STREET 705-01	\$143,729	\$141,731	\$0	\$1,999	\$0	\$0	\$0	\$0
275056	FY19 SUS ENERGY ASHP	NEWTON MANOR 667-01	\$210,674	\$3,017	\$0	\$0	\$0	\$0	\$0	\$0
275057	FF: Replace Roof and Gutters Phase II	NEWTON MANOR 667-01	\$236,808	\$199,963	\$0	\$36,845	\$0	\$0	\$0	\$0
275058	Replace Windows - Newton Manor	NEWTON MANOR 667-01	\$155,041	\$4,569	\$9,040	\$150,472	\$0	\$0	\$0	\$0
275059	Window Replacement at Lathrop Village 667-03 ( Building # 14 and #15)	LATHROP VILLAGE 667-03	\$178,189	\$144,582	\$11,093	\$33,608	\$0	\$0	\$0	\$0
275061	Window replacement	LATHROP VILLAGE 667-02	\$239,697	\$0	\$22,373	\$172,838	\$66,860	\$0	\$0	\$0
275062	Replace Flooring at DDS	ABBEY LANE 689-01	\$45,020	\$96	\$0	\$11,057	\$0	\$0	\$0	\$0
275063	Upgrade Existing Door Hardware	LATHROP VILLAGE 667-02	\$22,881	\$2,000	\$0	\$20,881	\$0	\$0	\$0	\$0

#### **Capital Improvement Plan (CIP)**

Formula Funding and Special DHCD Award Planned Spending - Other funding not included

Cap Hub Project Number	Project Name	Development(s)	Total Cost	Amount Spent Prior to Plan	fy2021 Spent	fy2021 Planned	fy2022	fy2023	fy2024	fy2025
275064	H&S FY20: Replace concrete panels / blacktop to side walks (Newton, Lathrop 667-2,3)		\$37,500	\$3,180	\$660	\$34,320	\$0	\$0	\$0	\$0
•	Fire Alarm Upgrade - Newton Manor	NEWTON MANOR 667-01	\$20,895	\$0	\$0	\$0	\$20,895	\$0	\$0	\$0
•	Exterior Porch Replacement Phase I	LATHROP VILLAGE 667-03	\$192,700	\$0	\$0	\$0	\$0	\$60,780	\$131,921	\$0
•	Exterior Porch Replacement Phase II	LATHROP VILLAGE 667-03	\$204,200	\$0	\$0	\$0	\$0	\$0	\$0	\$199,832
TOTALS			\$1,990,224	\$673,595	\$43,166	\$472,335	\$87,755	\$60,780	\$131,921	\$199,832

#### Annual Plan

### **Capital Improvement Plan (CIP)**

#### FUNDS IN ADDITION TO ANNUAL FORMULA FUNDING AWARD

Cap Hub	Project Name	DHCD Special		Special DHC	D Awards			Other	Funding	
Project Number		Award Comment	Emergency Reserve	Compliance Reserve	Sustain- ability	Special Awards	CDBG	СРА	Operating Reserve	Other Funds
275044	CDBG: Walkways and Site Lighting		\$0	\$0	\$0	\$0	\$118,116	\$0	\$0	\$0
	FF: Replace Roofs & Gutters - Newton Manor	Air Sealing & Insulation - roof replacement	\$0	\$0	\$38,000	\$0	\$0	\$0	\$0	\$0
_/ 00 10	FY18 Sustainability - Energy - lighting	Lighting - exterior pole	\$0	\$0	\$11,084	\$0	\$0	\$0	\$0	\$0
	FY19 SUS ENERGY ASHP	award for ineligibility for rebates from mass clean for ashp	\$0	\$0	\$0	\$0	\$0	\$0	\$0	\$210,674
270000	Window Replacement at Lathrop Village 667-03 ( Building # 14 and #15)	asbestos window replacement	\$0	\$15,971	\$0	\$0	\$0	\$0	\$0	\$0
	Replace Flooring at DDS		\$0	\$0	\$0	\$0	\$0	\$0	\$0	\$33,868
275064	H&S FY20: Replace concrete panels / blacktop to side walks (Newton, Lathrop 667-2,3)	H&S FY20: Replace concrete panels / blacktop to side walks (Newton, Lathrop 667-2,3)	\$0	\$0	\$0	\$37,500	\$0	\$0	\$0	\$0
TOTALS	/-/		\$0	\$15,971	\$49,084	\$37,500	\$118,116	\$0	\$0	\$244,542

### Capital Improvement Plan (CIP) Narrative

### **Including Requests to DHCD & Supporting Statements**

#### 1. Request for increased spending flexibility.

DHCD designates a spending target (cap share) and an allowable spending range for each year of the CIP. A Housing Authority may request to shift the cap shares of the first three years in order to increase scheduling flexibility. A CIP utilizing this flexibility is called an Alternate CIP. The total spending over three years and over five years must continue to meet the limits set by DHCD. DHCD will approve an Alternate CIP only with acceptable justification and only if funding is available.

South Hadley Housing Authority has submitted an Alternate CIP with the following justification:

• Projected spending on projects currently in bidding or construction exceeds Cap Share in one or more years of the CIP.

Projected spending in Year 1 is forcing us to file an Alternate Plan

#### 2. Request for additional funding.

A Housing Authority may request additional funding from DHCD for projects that qualify as emergencies, required legal compliance upgrades, or sustainability improvements.

South Hadley Housing Authority has not requested additional funding.

#### 3. Overall goals of the Housing Authority's CIP

The overall goals of the South Hadley Housing Authority is to continue to provide safe, decent, affordable housing to low income residents of our community. Windows at Newton Manor are priority for Year 1

#### 4. Changes from the Housing Authority's previous CIP

Every new CIP differs from the previous CIP because projects have been completed and a new year has been added with new projects. These changes and other significant changes to the content of the CIP are highlighted below:

There are no deviations from the last CIP submission

#### 5. Requirements of previous CIP approval

There were no special conditions attached to the approval of our previous CIP.

#### 6. Quarterly capital reports

Our most recent quarterly capital report (form 80 and 90) was submitted on 07/15/2020.

#### 7. Capital Planning System (CPS) updates

Our CPS facility data has been updated with current condition information, including changes resulting from projects completed in the past year, as of .

#### 8. Project priorities

All the projects in our CIP are high priority (Priority 1 and 2 projects).

#### 9. High priority deficiencies

We have included all of our high priority (CPS priority 1 and 2) projects in our CIP.

#### 10. Accessibility

We are not aware of any accessibility deficiencies in our portfolio.

#### **11.** Special needs development

South Hadley Housing Authority has one or more special needs (167 or 689 programs) development. We have completed the service provider input process according to the required procedures detailed in the lease agreement and held an annual meeting with the service provider staff at all special needs developments as of 06/01/2020.

#### 12. Energy and water consumption

Our 12 most recent monthly energy reports are for months 4/2019 to 4/2020.

The following table lists the DHCD thresholds for Per Unit Monthly (PUM) expense for electricity, natural gas, oil, and water use and the developments at the Housing Authority that have expenses in excess of the thresholds, if any.

	Electric PUM > Threshold	Gas PUM > Threshold	Oil PUM > Threshold	Water PUM > Threshold
Threshold PUM:	\$100	\$80	\$50	\$60
	667-01			
	667-02			
	667-03			

Currently there are no projects written to address the higher than expected electricity usage

#### **13.** Energy or water saving initiatives

South Hadley Housing Authority is not currently pursuing any energy or water-saving audits or grants that could affect CIP project scope, costs or timing of projects.

#### 14. Vacancy rate

Our unadjusted vacancy rate reported to DHCD is as follows. (The unadjusted vacancy rate captured in these figures is the percentage of ALL housing units that are vacant, including both offline units being used for other purposes and units with DHCD vacancy waivers.) 1% c. 667 (DHCD Goal 2%)

0% c. 200 (DHCD Goal 2%)

0% c. 705 (DHCD Goal 2%)

#### 15. Vacancies

South Hadley Housing Authority has no units listed as vacant, proposed to be vacant, or at risk of becoming vacant.

Maintenance and Repair Plan

#### Maintenance Objective

The goal of good property maintenance at a public housing authority is to serve the residents by assuring that the homes in which they live are decent, safe, and sanitary.

#### About This Maintenance and Repair Plan

This Maintenance & Repair Plan consists of several subsections describing maintenance systems followed by charts showing typical preventive maintenance, routine maintenance, and unit inspection tasks and schedules. These subsections are:

- a. **Classification and Prioritization of Maintenance Tasks** Defines and prioritizes types of work to be accomplished by maintenance staff and vendors. Explains how the housing authority is expected to respond to work orders (tasks or requests) based on the work order classification.
- b. **Emergency Response System** Defines what constitutes an emergency and how to notify staff of an emergency.
- c. **Normal Maintenance Response System** How to contact the maintenance staff for a non-emergency request.
- d. **Work Order Management** Description of the housing authority's system for managing work orders (tasks and requests).
- e. **Maintenance Plan Narrative & Policy Statement** Self-assessment, basic information, and goals for the coming year, along with a description of the housing authority's maintenance program.
- f. **Preventive Maintenance Schedule** A listing and schedule of tasks designed to keep systems and equipment operating properly, to extend the life these systems and equipment, and to avoid unexpected breakdowns.
- g. **Routine Maintenance Schedule** A listing and schedule of ordinary maintenance tasks such as mopping, mowing, raking, and trash collection required to keep the facilities in good condition.
- h. **Unit Inspections** Scheduling of annual unit inspections.

#### **Classification and Prioritization of Maintenance Tasks**

Maintenance items are tracked as "work orders" and are classified in the following categories. They are prioritized in the order listed. The following classifications and prioritization are required by the Department of Housing and Community Development (DHCD).

- I. **Emergencies** Emergencies are only those conditions which are **immediately threatening** to the life or safety of our residents, staff, or structures.
  - Goal: initiated with 24 to 48 hours.
- II. Vacancy Refurbishment Work necessary to make empty units ready for new tenants.
  - After emergencies, the refurbishment of vacancies for immediate re-occupancy has the highest priority for staff assignments. Everyday a unit is vacant is a day of lost rent.
  - Goal: vacancy work orders are completed within 30 calendar days or if not completed within that timeframe, LHA has a waiver.
- III. **Preventive Maintenance** Work which must be done to **preserve and extend the useful life** of various elements of your physical property and avoid emergency situations.
  - A thorough Preventive Maintenance Program and Schedule that deals with all elements of the physical property is provided later in the document.
  - The Preventive Maintenance Program is reviewed and updated annually and as new systems and facilities are installed.
- IV. Programmed Maintenance Work which is important and is completed to the greatest extent possible within time and budget constraints. Programmed maintenance is grouped and scheduled to make its completion as efficient as possible. Sources of programmed maintenance include:
  - Routine Work includes those tasks that need to be done on a regular basis to keep our physical property in good shape. (Mopping, Mowing, Raking, Trash, etc.)
  - Inspections are the other source of programmed maintenance.
    - o Inspections are visual and operational examinations of parts of our property to determine their condition.
    - o All dwelling units, buildings and sites must be inspected at least annually.
    - Goal: Inspection-generated work orders are completed within 30 calendar days from the date of inspection, OR if cannot be completed within 30 calendar days, are added to the Deferred Maintenance Plan or the Capital Improvement Plan in the case of qualifying capital repairs (unless health/safety issue).
- V. **Requested Maintenance** Work which is requested by residents or others, does not fall into any category above, and should be accomplished as time and funds are available.
  - Requests from residents or others for maintenance work which does not fall into one of the other categories has the lowest priority for staff assignment.
  - Goal: Requested work orders are completed in 14 calendar days from the date of tenant request or if not completed within that timeframe (and not a health or safety issue), the task is added and completed in a timely manner as a part of the Deferred Maintenance Plan and/or CIP.

#### Emergency Request System

For emergency requests call the numbers listed here. Qualifying emergency work requests are listed below.

METHOD	CONTACT INFO.	TIMES
Call LHA at Phone Number	413-532-3194	8AM-4PM
Other	413-827-6022	4PM-8AM

List of Emergencies - Emergencies are those conditions which are immediately threatening to the life or safety of our residents, staff, or structures. The following is a list of typical conditions that warrant an emergency response. If there is an emergency condition whether or not enumerated on this list please notify the office or answering service at the numbers listed above. If you have any questions regarding this list or other matters that may constitute an emergency, please contact the South Hadley Housing Authority main office.

QUALIFYING EMERGENCY WORK REQUESTS
Fires of any kind (Call 911)
Gas leaks/ Gas odor (Call 911)
No electric power in unit
Electrical hazards, sparking outlets
Broken water pipes, flood
No water/ unsafe water
Sewer or toilet blockage
Roof leak
Lock outs
Door or window lock failure
No heat
No hot water
Snow or ice hazard condition
Dangerous structural defects
Inoperable smoke/CO detectors, beeping or chirping

#### Normal Maintenance Request Process

Make normal (non-emergency) maintenance requests using the following methods:

METHOD	CONTACT INFO.	TIMES
Text Phone Number		
Call Answering Service		
Call Housing Authority Office	413-532-3194	8AM-4PM
Submit Online at Website		
Email to Following Email	BSULLIVAN.SHHA@GMAI	ANYTIME
Other		

#### Work Order Management

A. DHCD review of this housing authority's operations shows that the authority uses the following system for tracking work orders:

Type of work order system: DHCD's usual on-site review for this housing authority's work order system was cancelled due to the COVID-19 emergency.

Work order classification used:

Emergency	
Vacancy	
Preventative	
Maintenance	
Routine	
Inspections	
Tenant Requests	

B. We do not track deferred maintenance tasks in our work order system.

C. Our work order process includes the following steps:

Step	Description	Checked steps are used by LHA
1	Maintenance Request taken/submitted per the standard procedures listed above for the Emergency Request System and the Normal Maintenance Request Process.	V
2	Maintenance Requests logged into the work system	$\checkmark$
3	Work Orders generated	$\checkmark$
4	Work Orders assigned	
5	Work Orders tracked	$\checkmark$
6	Work Orders completed/closed out	$\checkmark$
7	Maintenance Reports or Lists generated	

#### **Maintenance Plan Narrative**

Following are South Hadley Housing Authority's answers to questions posed by DHCD.

A. Narrative Question #1: How would you assess your Maintenance Operations based on feedback you've received from staff, tenants, DHCD's Performance Management Review (PMR) & Agreed Upon Procedures (AUP), and any other sources?

All maintenance is tracked by the SHHA office on a weekly schedule to ensure all work is being done in a timely manner

B. Narrative Question #2: What changes have you made to maintenance operations in the past year?

Designated one person with the responsibility of reviewing/updating the Preventive Maintenance Program on a regular basis, as well as in real-time as new equipment is purchased Create a Preventive Maintenance Program/Plan that helps in the upkeep of all buildings and equipment.

C. Narrative Question #3: What are your maintenance goals for this coming year?

continue to develop and implement preventive maintenance to upkeep property of the SHHA.

D. Maintenance Budget Summary

The budget numbers shown below are for the consolidated budget only. They do not include values from supplemental budgets, if any.

	Total Regular Maintenance Budget	Extraordinary Maintenance Budget
Last Fiscal Year Budget	\$199,010.00	\$0.00
Last Fiscal Year Actual Spending	\$190,228.00	\$0.00
Current Fiscal Year Budget	\$220,846.00	\$31,200.00

#### E. Unit Turnover Summary

# Turnovers Last Fiscal Year	17
Average time from date vacated to	
make Unit "Maintenance Ready"	49 days
Average time from date vacated to	
lease up of unit	59 days

#### Attachments

These items have been prepared by the South Hadley Housing Authority and appear on the following pages:

<u>Preventive Maintenance Schedule</u> - a table of preventive maintenance items showing specific tasks, who is responsible (staff or vendor), and the month(s) they are scheduled

<u>Deferred Maintenance Schedule</u> - a table of maintenance items which have been deferred due to lack of resources.

# January Preventative Maintenance Task

- 1. Monitor and issue on-going snow removal work orders.
- 2. Hot air furnace / Boiler winter PM.
- 3. Clean dryer vents.
- 4. Vehicle Inspection:
  - Check all fluid levels: crank case, transmission, etc.
  - Check antifreeze, radiator rust inhibiter, and thermostat.
  - Check windshield washer fluid.
  - Check belts and hoses.
  - Check plugs, wiring, battery, clean and grease terminals.
  - Clean out air cleaner.
  - Check wheel alignment and tire balance (signs of uneven wear).
  - Check heater and defroster.
  - Check wiper blades for wear.
  - Check underbody for corrosion and hose off.
  - Change engine oil in all vehicles. (1<sup>st</sup> quarter)
- 5. Check Smoke and Carbon Monoxide detectors during annual inspections.
- 6. Clean/disinfect compactor and trash chutes.
- 7. Inventory tools, equipment, refrigerators and stoves in stock.
- 8. Inventory of supplies and small parts.
- 9. Unit inspections schedule so as to complete 100% each year.
- 10. Lease enforcement: Snow removal from front and rear egress.
- 11. Keep all exhaust and intake vents free of snow throughout the winter season and keep dryer exhaust vents free of snow throughout the winter season.
- 12. Chimney (Newton Manor) free from all snow.

# February Preventative Maintenance Task

- 1. Monitor and issue on-going snow removal work orders.
- 2. A/C, heat and air handler filter change.
- 3. Clean sanitary systems, lubricate valves and pumps.
- 4. Clean and lubricate trash chutes and doors
- 5. Vehicle Inspection:
  - a. Check all fluid levels: crank case, transmission, etc.
  - b. Check antifreeze, radiator rust inhibiter, and thermostat.
  - c. Check windshield washer fluid.
  - d. Check belts and hoses.
  - e. Check plugs, wiring, battery, clean and grease terminals.
  - f. Clean out air cleaner.
  - g. Check wheel alignment and tire balance (signs of uneven wear).
  - h. Check heater and defroster.
  - i. Check wiper blades for wear.
  - j. Check underbody for corrosion and hose off.
- 6. Check Smoke and Carbon Monoxide detectors during annual inspections.
- 7. Inventory of supplies and small parts.
- 8. Unit inspections schedule so as to complete 100% each year.
- 9. Lease enforcement: Clear common hallways and stairs free from all obstructions. (PHN 2012-12)
  - According to the State Sanitary code 105 CMR 410.451 No person shall obstruct any exit or passageway. The owner is responsible for maintaining free from obstruction every exit used or intended for use by occupants of more than one dwelling unit or rooming unit. The occupant shall be responsible for maintaining free from obstruction all means of exit leading from his unit and not common to the exit of any other unit.
- 10. Keep all exhaust and intake vents free of snow throughout the winter season and keep dryer exhaust vents free of snow throughout the winter season.
- 11. Chimney (Newton Manor) free from all snow.

## March Preventative Maintenance Task

- 1. Second Sunday, reset light timers and clocks for daylight saving time.
- 2. Monitor and issue on-going snow removal work orders.
- 3. Clean storage rooms and maintenance areas.
- 4. Touch up all common area paint.
- 5. Clean heater vents in all common areas.
- 6. Vehicle Inspection:
  - a. Check all fluid levels: crank case, transmission, etc.
  - b. Check antifreeze, radiator rust inhibiter, and thermostat.
  - c. Check windshield washer fluid.
  - d. Check belts and hoses.
  - e. Check plugs, wiring, battery, clean and grease terminals.
  - f. Clean out air cleaner.
  - g. Check wheel alignment and tire balance (signs of uneven wear).
  - h. Check heater and defroster.
  - i. Check wiper blades for wear.
  - j. Check underbody for corrosion and hose off.
- 7. Check Smoke and Carbon Monoxide detectors during annual inspections.
- 8. Unit inspections schedule so as to complete 100% each year.
- 9. Lease enforcement: Furniture, trash and debris free from exteriors.
- 10. Inventory of supplies and small parts.
- 11. Keep all exhaust and intake vents free of snow throughout the winter season and keep dryer exhaust vents free of snow throughout the winter season.
- 12. Chimney (Newton Manor) free from all snow.

# April Preventative Maintenance Task

- 1. Fire extinguisher annual recertification.
- 2. Inspect all entry doors.
- 3. Clean dryer vents, exhaust vents and roof vent motors.
- 4. Service lawn equipment.
- 5. Inspect roofs and siding.
- 6. Clean common area flooring and carpeting.
- 7. Clean/disinfect dumpsters and compactor.
- 8. Cleaning of parking areas, roadways, driveways, walkways and storm drains.
- 9. Inspect trees and trim as needed (maintain 10ft distance from buildings)
- 10. Vehicle Inspection:
  - a. Check all fluid levels: crank case, transmission, etc.
  - b. Check antifreeze, radiator rust inhibiter, and thermostat.
  - c. Check windshield washer fluid.
  - d. Check belts and hoses.
  - e. Check plugs, wiring, battery, clean and grease terminals.
  - f. Clean out air cleaner.
  - g. Check wheel alignment and tire balance (signs of uneven wear).
  - h. Check heater and defroster.
  - i. Check wiper blades for wear.
  - j. Change engine oil in all vehicles (2<sup>nd</sup> quarter)
- 11. Check Smoke and Carbon Monoxide detectors during annual inspections.
- 12. Inventory of supplies and small parts.
- 13. Unit inspections schedule so as to complete 100% each year.
- 14. Lease enforcement: Check for proper AC installation (according to policy)

# May Preventative Maintenance Task

- 1. Clean all manholes.
- 2. Clean A/C condensers.
- 3. Sidewalk and parking lot crack and crevice sealing and repair.
- 4. Weed treatment at all sites.
- 5. Clean/disinfect compactor and dumpsters.
- 6. Prune/trim all shrubs and bushes away from buildings (maintain 2ft clearance from all structures).
- 7. Vehicle Inspection:
  - a. Check all fluid levels: crank case, transmission, etc.
  - b. Check antifreeze, radiator rust inhibiter, and thermostat.
  - c. Check windshield washer fluid.
  - d. Check belts and hoses.
  - e. Check plugs, wiring, battery, clean and grease terminals.
  - f. Clean out air cleaner.
  - g. Check wheel alignment and tire balance (signs of uneven wear).
  - h. Check heater and defroster.
  - i. Check wiper blades for wear.
- 8. Inventory of supplies and small parts.
- 9. Check Smoke and Carbon Monoxide detectors during annual inspections.
- 10. Unit inspections schedule so as to complete 100% each year.
- 11. Lease enforcement: Cooking grills and fire pits/ pools/ bounce houses (according to policy)

### June Preventative Maintenance Task

- 1. Summer boiler shut-down and PM service. (non-heating season June 16<sup>th</sup> to September 14<sup>th</sup>)
- 2. Change A/C, heat and air handler filters.
- 3. Check interior emergency lighting.
- 4. Weed and edge all planting beds every 2 weeks (June  $1^{st}$  to Oct  $1^{st}$ )
- 5. Inspect site railings, walkways and stairs for potential hazards. Identify and repair as needed.
- 6. Clean/disinfect dumpsters and compactor.
- 7. Check flags and replace as needed
- 8. Vehicle Inspection:
  - a. Check all fluid levels: crank case, transmission, etc.
  - b. Check antifreeze, radiator rust inhibiter, and thermostat.
  - c. Check windshield washer fluid.
  - d. Check belts and hoses.
  - e. Check plugs, wiring, battery, clean and grease terminals.
  - f. Clean out air cleaner.
  - g. Check wheel alignment and tire balance (signs of uneven wear).
  - h. Check heater and defroster.
  - i. Check wiper blades for wear.
- 9. Check Smoke and Carbon Monoxide detectors during annual inspections.
- 10. Inventory of supplies and small parts.
- 11. Unit inspections schedule so as to complete 100% each year.
- 12. Lease enforcement: Pools, trampolines and swing-sets (according to policy, see PHN 2003-04)

Furniture, trash and debris free from exterior.

# July Preventative Maintenance Task

- 1. Clean dryer vents, exhaust vents and roof vent motors.
- 2. Inspect gutters, downspouts and splash blocks repair as needed.
- 3. Inspect common area windows (glass, seals, balances and locks).
- 4. Inspect and repair site fencing
- 5. Clean/disinfect dumpsters and compactor.
- 6. Vehicle Inspection:
  - a. Check all fluid levels: crank case, transmission, etc.
  - b. Check antifreeze, radiator rust inhibiter, and thermostat.
  - c. Check windshield washer fluid.
  - d. Check belts and hoses.
  - e. Check plugs, wiring, battery, clean and grease terminals.
  - f. Clean out air cleaner.
  - g. Check wheel alignment and tire balance (signs of uneven wear).
  - h. Check heater and defroster.
  - i. Check wiper blades for wear.
  - j. Change engine oil in all (3<sup>rd</sup> quarter)
- 7. Inventory of supplies and small parts.
- 8. Check Smoke and Carbon Monoxide detectors during annual inspections.
- 9. Unit inspections schedule so as to complete 100% each year.
- 10. Lease enforcement: Pet policy (according to pet policy)

### August Preventative Maintenance Task

- 1. Make up air units PM.
- 2. Clean/disinfect dumpsters compactor.
- 3. Vehicle Inspection:
  - a. Check all fluid levels: crank case, transmission, etc.
  - b. Check antifreeze, radiator rust inhibiter, and thermostat.
  - c. Check windshield washer fluid.
  - d. Check belts and hoses.
  - e. Check plugs, wiring, battery, clean and grease terminals.
  - f. Clean out air cleaner.
  - g. Check wheel alignment and tire balance (signs of uneven wear).
  - h. Check heater and defroster.
  - i. Check wiper blades for wear.
- 4. Inventory of supplies and small parts.
- 5. Check Smoke and Carbon Monoxide detectors during annual inspections.
- 6. Lease enforcement: Common hallways and stairs free from all obstructions. (PHN 2012-12)
  - According to the State Sanitary code 105 CMR 410.451 No person shall obstruct any exit or passageway. The owner is responsible for maintaining free from obstruction every exit used or intended for use by occupants of more than one dwelling unit or rooming unit. The occupant shall be responsible for maintaining free from obstruction all means of exit leading from his unit and not common to the exit of any other unit.
- 7. Unit inspections schedule so as to complete 100% each year.

# September Preventative Maintenance Task

- 1. Check electrical panels in boiler rooms and all common areas.
- 2. Domestic hot water systems PM.
- 3. Clean storage rooms and maintenance areas.
- 4. Touch up all common area paint.
- 5. Clean heater vents in all common areas.
- 6. Clean/disinfect dumpsters and compactor.
- 7. Vehicle Inspection:
  - a. Check all fluid levels: crank case, transmission, etc.
  - b. Check antifreeze, radiator rust inhibiter, and thermostat.
  - c. Check windshield washer fluid.
  - d. Check belts and hoses.
  - e. Check plugs, wiring, battery, clean and grease terminals.
  - f. Clean out air cleaner.
  - g. Check wheel alignment and tire balance (signs of uneven wear).
  - h. Check heater and defroster.
  - i. Check wiper blades for wear.
- 8. Inventory of supplies and small parts.
- 9. Check Smoke and Carbon Monoxide detectors during annual inspections.
- 10. Unit inspections schedule so as to complete 100% each year.
- 11. Lease enforcement: Removal of all AC's (according to policy)

# October Preventative Maintenance Task

- 1. October 7<sup>th</sup> through the 13<sup>th</sup> Fire Prevention Month Perform PM and check all fire systems, sprinklers, fire pumps, fire extinguishers, common area egress, etc.
- 2. Annual cleaning of septic systems.
- 3. Annual sewer station PM.
- 4. Boiler tune-up. (Heating season is September 15<sup>th</sup> through June 15<sup>th</sup>)
- 5. Change A/C, heat and air handler filters.
- 6. Clean/disinfect dumpsters and compactor.
- 7. Annual cleaning of all gutters.
- 8. Leaf removal.
- 9. Prune and trim all shrubs and bushes. (maintain 2ft clearance from all structures)
- 10. Fertilize lawns.
- 11. Buy and stock ice melt for winter.
- 12. Clean dryer vents, exhaust vents and roof vent motors.
- 13. Service snow blowers.
- 14. Cleaning of parking areas, roadways, driveways, walkways and storm drains.
- 15. Clean, service and store lawn equipment.
- 16. Vehicle Inspection:
  - a. Check all fluid levels: crank case, transmission, etc.
  - b. Check antifreeze, radiator rust inhibiter, and thermostat.
  - c. Check windshield washer fluid.
  - d. Check belts and hoses.
  - e. Check plugs, wiring, battery, clean and grease terminals.
  - f. Clean out air cleaner.
  - g. Check wheel alignment and tire balance (signs of uneven wear).
  - h. Check heater and defroster.
  - i. Check wiper blades for wear.
  - j. Change engine oil in all vehicles. (4<sup>th</sup> quarter)
- 17. Inventory of supplies and small parts.
- 18. Check Smoke and Carbon Monoxide detectors during annual inspections.
- 19. Unit inspections schedule so as to complete 100% each year.
  - It is recommended that inspections be completed by an administrative staff member or the Executive Director and a maintenance staff employee. This will ensure that the executive director and administrative staff become aware of the property conditions and any lease enforcement issues.

- It is recommended that you inspect a manageable number of units each month which allows for all maintenance deficiencies to be completed within the DHCD Property Maintenance Guidelines 14-day period.
- 20. Lease enforcement: Decorations (Halloween) cords running through doors and windows.
  - a. Inspect all basements for proper clearance from heating systems (5ft).
  - b. Fire prevention notices to tenants.

# November Preventative Maintenance Task

- 1. First Saturday in November reset light timers and clocks back 1 hour for daylight saving time.
- 2. Monitor and issue on-going snow removal work orders.
- 3. Inspect trees and trim as needed (maintain 10ft clearance from all structures).
- 4. Monitor and issue on-going snow removal work orders.
- 5. Clean common area carpets and flooring.
- 6. Clean/disinfect compactor and trash chutes.
- 7. Vehicle Inspection:
  - a. Check all fluid levels: crank case, transmission, etc.
  - b. Check antifreeze, radiator rust inhibiter, and thermostat.
  - c. Check windshield washer fluid.
  - d. Check belts and hoses.
  - e. Check plugs, wiring, battery, clean and grease terminals.
  - f. Clean out air cleaner.
  - g. Check wheel alignment and tire balance (signs of uneven wear).
  - h. Check heater and defroster.
  - i. Check wiper blades for wear.
  - j. Check underbody for corrosion and hose off.
- 8. Inventory of supplies and small parts.
- 9. Lease enforcement: Blocked egresses.
- 10. Keep all chimneys, exhaust and intake vents free of snow throughout the winter season and keep

dryer exhaust vents free of snow throughout the winter season.

• Blocked chimneys, exhaust vents and intake vents could result in carbon monoxide poisoning and can affect the performance of the furnace.

# December Preventative Maintenance Task

- 1. Monitor and issue on-going snow removal work orders.
- 2. Check and replace flags as needed.
- 3. Clean/disinfect compactor and trash chutes.
- 4. Vehicle Inspection:
  - a. Check all fluid levels: crank case, transmission, etc.
  - b. Check antifreeze, radiator rust inhibiter, and thermostat.
  - c. Check windshield washer fluid.
  - d. Check belts and hoses.
  - e. Check plugs, wiring, battery, clean and grease terminals.
  - f. Clean out air cleaner.
  - g. Check wheel alignment and tire balance (signs of uneven wear).
  - h. Check heater and defroster.
  - i. Check wiper blades for wear.
  - j. Check underbody for corrosion and hose off.
- 5. Inventory of supplies and small parts.
- 6. Lease enforcement: Decorations (Christmas) Cords running through doors and windows.
- 7. Keep all chimneys, exhaust and intake vents free of snow throughout the winter season and keep

dryer exhaust vents free of snow throughout the winter season.

• Blocked chimneys, exhaust vents and intake vents could result in carbon monoxide poisoning and can affect the performance of the furnace.

### Deferred Maintenance Plan

Item	Date added to Deferred Maintenance Plan	Item Description	Location or Unit Number	Reason Deferred	Estimated Cost	Material Needed	Original Work Order Number	Target Completion Date	Actual Completion Date	Other Comments
South Hadley has no deferred work orders										

#### Annual Plan 2021 Annual Operating Budget

#### **Operating Budget**

The tables on the following pages show the approved budget and actual income and spending per budget account (row) for the fiscal year ending 12/31/2019. It also shows the approved budget for the current year (2020) if there is one, and the percent change from last year's spending to this year's approved budget. The final column shows the current approved amount for each account divided by the number of housing units and by 12 months to show the amount per unit per month (PUM). The chart does not show a draft budget for the coming fiscal year as that will typically be developed in the final month of the fiscal year.

The budget format and accounts are mandated by the Department of Housing and Community Development (DHCD). For a better understanding of the accounts and discussion of special situations see the notes following the budget tables and the "Definitions of Accounts" at the end of this section.

The LHA maintains a consolidated budget (400-1) for all state-aided 667 (Elderly), 200 (family), and 705 (scattered site family) developments owned by the LHA. It does not maintain separate budgets for each development.

Refer also to the Performance Management Review (PMR) section of this Annual Report for the LHA's response to a "Corrective Action" finding for the "Adjusted Net Income" rating.

#### Annual Plan 2021 Annual Operating Budget

#### **Operating Reserve**

The LHA's operating reserve is the amount of funds that an LHA sets aside to sustain itself during lean years, or to remedy urgent health and safety concern or address deferred maintenance items. In addition, while DHCD approves a fixed non-utility operating budget level for every LHA (called the Allowable Non-Utility Expense Level, or ANUEL), LHAs can propose a budget that exceeds that level, with the additional cost to be funded from the Operating Reserve, as long as the reserve will still remain above the minimum threshold set by DHCD.

DHCD defines a full (100%) Operating Reserve (OR) amount to be equal to one-half of the previous year's operating expenses and requires LHAs to maintain a minimum OR of 35% of this amount to cover any unplanned but urgent needs that may arise during the year and that can't be funded by the operating budget. If the reserve is between 20% and 35% of the full level, the LHA must obtain prior written approval from DHCD to spend reserve funds, unless the expense is to resolve a health and safety issue. If the reserve is below the 20% level, the LHA can only spend OR funds on health and safety issues. In both cases, the LHA should address the health and safety issue immediately but must retroactively inform DHCD and obtain its approval.

The South Hadley Housing Authority operating reserve at the end of fiscal year 2019 was \$197,605.00, which is 54.3% of the full reserve amount defined above.

### Annual Plan 2021 Annual Operating Budget

Consolidated Budget (400-1) for all state-aided 667 (Elderly), 200 (family), and 705 (scattered site family) developments							
REVENUE	owned by South Hadley Housing Authority. REVENUE						
						2020	
		2019	2019 Actual	2020	% Change	Dollars	
		Approved	Amounts	Approved	from 2019	Budgeted	
Account		Revenue	Received	Revenue	Actual to	per Unit per	
Number	Account Class	Budget		Budget	2020 Budget	Month	
3110	Shelter Rent - Tenants	\$675,000.00	\$696,984.00	\$735,000.00	5.5%	\$413.85	
3111	Shelter Rent - Tenants -	\$0.00	\$0.00	\$0.00	0%	\$0.00	
	Fraud/Retroactive						
3115	Shelter Rent - Federal Section 8	\$0.00	\$0.00	\$0.00	0%	\$0.00	
3190	Nondwelling Rentals	\$0.00	\$0.00	\$0.00	0%	\$0.00	
3400	Administrative Fee - MRVP	\$0.00	\$0.00	\$0.00	0%	\$0.00	
3610	Interest on Investments - Unrestricted	\$200.00	\$224.00	\$400.00	78.6%	\$0.23	
3611	Interest on Investments - Restricted	\$0.00	\$0.00	\$0.00	0%	\$0.00	
3690	Other Revenue	\$5,900.00	\$4,164.00	\$5,900.00	41.7%	\$3.32	
3691	Other Revenue - Retained	\$4,000.00	\$10,357.00	\$4,000.00	-61.4%	\$2.25	
3692	Other Revenue - Operating Reserves	\$0.00	\$0.00	\$0.00	0%	\$0.00	
3693	Other Revenue - Energy Net Meter	\$0.00	\$0.00	\$0.00	0%	\$0.00	
3801	Operating Subsidy - DHCD (4001)	\$93,785.00	\$53,295.00	\$114,415.00	114.7%	\$64.42	
3802	Operating Subsidy - MRVP Landlords	\$0.00	\$0.00	\$0.00	0%	\$0.00	
3803	Restricted Grants Received	\$0.00	\$0.00	\$0.00	0%	\$0.00	
3920	Gain/Loss From Sale/Disp. of Prop.	\$0.00	\$1,560.00	\$0.00	-100%	\$0.00	
3000	TOTAL REVENUE	\$778,885.00	\$766,584.00	\$859,715.00	12.1%	\$484.07	

### Annual Plan 2021 Annual Operating Budget

Consolidated Budget (400-1) for all state-aided 667 (Elderly), 200 (family), and 705 (scattered site family) developments				
owned by South Hadley Housing Authority.				

EXPENSES					
Account Class	2019 Approved Expense Budget	2019 Actual Amounts Spent	2020 Approved Expense Budget	% Change from 2019 Actual to 2020 Budget.	2020 Dollars Budgeted per Unit per Month
Compensated Absences Legal Members Compensation Travel & Related Expenses Accounting Services Audit Costs Penalties & Interest Administrative Other Tenant Organization TOTAL ADMINISTRATION Water Electricity Gas	\$0.00 \$3,500.00 \$0.00 \$3,563.00 \$7,860.00 \$3,780.00 \$39,128.00 \$39,128.00 \$162,078.00 \$70,395.00 \$168,000.00 \$370.00	\$0.00 \$2,147.00 \$0.00 \$1,266.00 \$7,860.00 \$3,780.00 \$42,077.00 \$0.00 \$157,869.00 \$67,171.00 \$151,204.00 \$172.00	\$0.00 \$3,500.00 \$0.00 \$3,563.00 \$8,100.00 \$3,780.00 \$24,603.00 \$888.00 \$148,925.00 \$80,520.00 \$168,000.00 \$130.00	0% 63% 0% 181.4% 3.1% 0% -41.5% 100% -5.7% 19.9% 11.1% -24.4%	\$0.00 \$1.97 \$0.00 \$2.01 \$4.56 \$2.13 \$0.00 \$13.85 \$0.50 \$83.85 \$45.34 \$94.59 \$0.07
Energy Conservation Other Solar Operator Costs Net Meter Utility Credit (Negative Amount)	\$0.00 \$0.00 \$0.00 \$0.00	\$0.00 \$0.00 \$0.00 \$0.00	\$0.00 \$0.00 \$0.00 \$0.00	0% 0% 0%	\$0.00 \$0.00 \$0.00 \$0.00
	Account Class Administrative Salaries Compensated Absences Legal Members Compensation Travel & Related Expenses Accounting Services Audit Costs Penalties & Interest Administrative Other Tenant Organization TOTAL ADMINISTRATION Water Electricity Gas Fuel Energy Conservation Other Solar Operator Costs Net Meter Utility Credit (Negative	2019 Approved ExpenseAccount ClassBudgetAdministrative Salaries\$103,359.00Compensated Absences\$0.00Legal\$3,500.00Members Compensation\$0.00Travel & Related Expenses\$3,563.00Accounting Services\$7,860.00Audit Costs\$3,780.00Penalties & Interest\$0.00Administrative Other\$39,128.00Tenant Organization\$888.00TOTAL ADMINISTRATION\$162,078.00Water\$70,395.00Electricity\$168,000.00Gas\$370.00Fuel\$0.00Conservation\$0.00Solar Operator Costs\$0.00Net Meter Utility Credit (Negative Amount)\$0.00	2019 Approved Expense Budget2019 Actual Amounts SpentAccount ClassBudget2019 Actual AmountsAdministrative Salaries\$103,359.00\$100,739.00Compensated Absences\$0.00\$0.00Legal\$3,500.00\$2,147.00Members Compensation\$0.00\$0.00Travel & Related Expenses\$3,563.00\$1,266.00Accounting Services\$7,860.00\$7,860.00Administrative Other\$3,780.00\$3,780.00Penalties & Interest\$0.00\$0.00Administrative Other\$39,128.00\$42,077.00Tenant Organization\$888.00\$0.00TOTAL ADMINISTRATION\$162,078.00\$157,869.00Water\$70,395.00\$67,171.00Electricity\$168,000.00\$151,204.00Gas\$370.00\$0.00Fuel\$0.00\$0.00Conservation\$0.00\$0.00Solar Operator Costs\$0.00\$0.00Net Meter Utility Credit (Negative\$0.00\$0.00Amount)\$0.00\$0.00	2019 Approved         2019 Expense         2019 Amounts         2019 Amounts         2020 Approved           Account Class         Budget         2019 Actual Amounts         Amounts         Expense         Budget           Administrative Salaries         \$103,359.00         \$100,739.00         \$104,491.00           Compensated Absences         \$0.00         \$0.00         \$0.00           Legal         \$3,500.00         \$2,147.00         \$3,500.00           Members Compensation         \$0.00         \$0.00         \$3,000           Accounting Services         \$3,780.00         \$1,266.00         \$3,780.00           Administrative Other         \$39,128.00         \$3,780.00         \$3,780.00           Penalties & Interest         \$0.00         \$104,071.00         \$24,603.00           Tenant Organization         \$182,078.00         \$148,925.00         \$148,925.00           Water         \$70,395.00         \$151,204.00         \$168,000.00           Electricity         \$168,000.00         \$172.00         \$130.00           Gas         \$370.00         \$172.00         \$130.00           Fuel         \$0.00         \$0.00         \$0.00           Solar Operator Costs         \$0.00         \$0.00         \$0.00	2019 Approved Expense Budget         2019 Actual Amounts         2020 Approved Expense Budget         2020 Approved Expense Budget         % Change from 2019 Actual to 2020 Budget.           Administrative Salaries         \$103,359.00         \$100,739.00         \$104,491.00         3.7%           Compensated Absences         \$0.00         \$0.00         \$0.00         \$0.00         \$0.00         \$0.00           Legal         \$3,500.00         \$2,147.00         \$3,500.00         \$0.00         \$0.00         \$0.00         \$0.00           Tavel & Related Expenses         \$3,563.00         \$1,266.00         \$3,780.00         \$3,780.00         \$3,780.00         \$3,780.00         \$3,780.00         \$3,780.00         \$3,780.00         \$3,780.00         \$3,780.00         \$3,780.00         \$3,780.00         \$3,780.00         \$3,780.00         \$3,780.00         \$42,077.00         \$24,603.00         -41.5%           Penalties & Interest         \$0.00         \$0.00         \$0.00         \$42,077.00         \$24,603.00         -5.7%           Water         \$70,395.00         \$157,7869.00         \$148,925.00         -5.7%           Water         \$70,395.00         \$67,171.00         \$80,520.00         11.1%           Gas         \$370.00         \$12.00.0         \$168,000.00         \$11.2%

Г

### Annual Plan 2021 Annual Operating Budget

	Consolidated Budget (400-1) for all state-aided 667 (Elderly), 200 (family), and 705 (scattered site family) developments						
	owned by South Hadley Housing Authority.						
EXPENSES	5						
		2019	2019 Actual	2020	% Change	2020 Dollars	
		Approved	Amounts	Approved	from 2019	Budgeted per	
Account		Expense	Spent	Expense	Actual to	Unit per	
Number	Account Class	Budget		Budget	2020 Budget	Month	
4410	Maintenance Labor	\$107,298.00	\$102,474.00	\$122,248.00	19.3%	\$68.83	
4420	Materials & Supplies	\$32,212.00	\$26,667.00	\$37,798.00	41.7%	\$21.28	
4430	Contract Costs	\$59,500.00	\$61,087.00	\$60,800.00	-0.5%	\$34.23	
4400	TOTAL MAINTENANCE	\$199,010.00	\$190,228.00	\$220,846.00	16.1%	\$124.35	
4510	Insurance	\$29,049.00	\$28,424.00	\$30,422.00	7%	\$17.13	
4520	Payment in Lieu of Taxes	\$3,740.00	\$3,752.00	\$3,740.00	-0.3%	\$2.11	
4540	Employee Benefits	\$144,251.00	\$125,265.00	\$149,800.00	19.6%	\$84.35	
4541	Employee Benefits - GASB 45	\$0.00	\$69,089.00	\$0.00	-100%	\$0.00	
4542	Pension Expense - GASB 68	\$0.00	\$56,526.00	\$0.00	-100%	\$0.00	
4570	Collection Loss	\$1,500.00	\$3,498.00	\$1,500.00	-57.1%	\$0.84	
4571	Collection Loss - Fraud/Retroactive	\$0.00	\$0.00	\$0.00	0%	\$0.00	
4580	Interest Expense	\$0.00	\$0.00	\$0.00	0%	\$0.00	
4590	Other General Expense	\$0.00	\$0.00	\$0.00	0%	\$0.00	
4500	TOTAL GENERAL EXPENSES	\$178,540.00	\$286,554.00	\$185,462.00	-35.3%	\$104.43	
4610	Extraordinary Maintenance	\$0.00	\$0.00	\$31,200.00	100%	\$17.57	
4611	Equipment Purchases - Non Capitalized	\$0.00	\$0.00	\$5,000.00	100%	\$2.82	
4612	Restricted Reserve Expenditures	\$0.00	\$0.00	\$0.00	0%	\$0.00	
4715	Housing Assistance Payments	\$0.00	\$0.00	\$0.00	0%	\$0.00	
4801	Depreciation Expense	\$0.00	\$229,389.00	\$0.00	-100%	\$0.00	
4600	TOTAL OTHER EXPENSES	\$0.00	\$229,389.00	\$36,200.00	-84.2%	\$20.38	
4000	TOTAL EXPENSES	\$778,393.00	\$1,082,587.00	\$840,083.00	-22.4%	\$473.02	

	Consolidated Budget (400-1) for all state-aided 667 (Elderly), 200 (family), and 705 (scattered site family) developments						
	owned by South Hadley Housing Authority.						
SUMMARY	1	1					
Account Number	Account Class	2019 Approved Budget	2019 Actual Amounts	2020 Approved Budget	% Change from 2019 Actual to 2020 Budget	2020 Dollars Budgeted per Unit per Month	
3000	TOTAL REVENUE	\$778,885.00	\$766,584.00	\$859,715.00	12.1%	\$484.07	
4000	TOTAL EXPENSES	\$778,393.00	\$1,082,587.00	\$840,083.00	-22.4%	\$473.02	
2700	NET INCOME (DEFICIT)	\$492.00	\$-316,003.00	\$19,632.00	-106.2%	\$11.05	
7520	Replacements of Equip Capitalized	\$0.00	\$0.00	\$0.00	0%	\$0.00	
7540	Betterments & Additions - Capitalized	\$0.00	\$0.00	\$0.00	0%	\$0.00	
7500	TOTAL NONOPERATING EXPENDITURES	\$0.00	\$0.00	\$0.00	0%	\$0.00	
7600	EXCESS REVENUE OVER EXPENSES	\$492.00	\$-316 <i>,</i> 003.00	\$19,632.00	-106.2%	\$11.05	

### **Explanation of Budget Accounts**

The following explains how each of the line items is to be prepared.

<u>3110:</u> Shelter Rent: The shelter rent projection should be based on the current rent roll plus anticipated changes expected from annual rent re-determinations or as a result of regulatory amendments.

<u>3111: Shelter Rent – Tenants - Fraud/Retroactive</u>: This account should be used for the reporting of total rent receipts from residents due to unreported income. These are often called fraud or retroactive balances. In cases where deficit LHAs discover, pursue cases, and have entered into a written fraud/retroactive repayment agreement with a present or former tenant who did not report income, the LHA will be allowed to retain two-thirds of the funds recovered. One third of the total dollar amount recovered should be included in the LHA's quarterly or year-end Operating Statement as Shelter Rent, account #3111, and two-thirds of this total dollar amount should be included in Other Revenue-Retained, account #3691.

<u>3115: Shelter Rent - Section 8</u>: This account applies only to those developments receiving support through the federal government's Housing and Urban Development (HUD) Section 8 New Construction and/or Substantial Rehab Programs.

<u>3190: Non-Dwelling Rental:</u> This account should be credited with the rents, other than tenants rents reported in line 3110 and 3115, including charges for utilities and equipment, billed to lessees of non-dwelling facilities as well as apartments rented for non-dwelling purposes, such as social service programs.

<u>3400: Administrative Fee- MRVP/AHVP</u>: This account should be credited with Administrative Fees to be received for the MRVP/AHVP Program. The MRVP/AHVP administrative fee is \$40.00 per unit per month, as of July 1, 2019.

<u>3610:</u> Interest on Investments – Unrestricted: This account should be credited with interest earned on unrestricted administrative fund investments.

<u>3611:</u> Interest on Investments – Restricted: This account should be credited with interest earned on restricted administrative fund investments. For example, an LHA may receive a grant whose use is restricted to a specific purpose, and the interest income earned on that grant may also be restricted to the same purpose.

<u>3690:</u> Other Operating Revenues: This account should be credited with income from the operation of the project that cannot be otherwise classified. Income credits to this account include, but are not limited to, penalties for delinquent payments, rental of equipment, charges for use of community space, charges to other projects or programs for the use of central office management and maintenance space, commissions and profits from vending machines, including washing machines, and certain charges to residents for additional services, materials, and/or repairs of damage caused by neglect or abuse in accordance with the Department's regulations on lease provisions.

<u>3691: Other Revenue – Retained</u>: This account should be credited with certain miscellaneous revenue to be <u>retained</u> by the LHA, and which is not used to reduce the amount of operating subsidy the LHA is due. The most common examples for this account is receipts for the rental of roof antennas to cell phone providers and net meter credits earned on electricity bills from Net Meter Power Purchase Agreements (PPA's). Generally, surplus LHAs may retain 100% of these savings and deficit LHAs may retain 25% of the savings, with

the 75% balance used to offset its need for operating subsidy. However, for the period 7/1/16 through 6/30/19, all deficit LHAs may keep 100% of the net meter credit savings.

<u>3692: Other Revenue - Operating Reserves:</u> This account should be credited with funds that LHAs plan to utilize from their operating reserve accounts in excess of the Allowable Non-Utility Expense Level (ANUEL). To be approvable, LHA must maintain the DHCD prescribed operating reserve minimum level after deducting the amount budgeted. The only exception to this is when the expenses are for health and safety issues.

<u>3693: Other Revenue – Net Meter:</u> This account should be normally be credited with 75% of the total net meter credit savings realized by a deficit LHA, while surplus LHAs with net meter credit savings would enter \$0 here. Savings are calculated as the value of the net meter credits appearing on the LHA's electric bills (or, in some cases, paid in cash to the LHA by their utility company), minus the cost of the payments made to the solar power developer under their Power Purchase Agreement (PPA). Deficit LHAs normally may retain 25% of the savings. That amount should be included as Other Revenue – Retained on line #3691. However, please note that for the period 7/1/16 through 6/30/19 all LHAs may retain 100% of their total net meter credit savings, and should report those savings as Other Revenue – Retained on line #3691

<u>3801:</u> Operating Subsidy – DHCD (400-1): This account represents all state-funded operating subsidy to be received and or to be earned for the fiscal year. At the end of each fiscal year, this account will be adjusted in the operating statement to equal the actual subsidy earned by the LHA.

### <u>3802: Operating Subsidy – MRVP/AHVP Landlords:</u>

The credit balance in this account represents the anticipated total receipts from DHCD during the fiscal year for housing assistance payments to landlords. At the end of each fiscal year this account will be adjusted to equal the actual subsidy earned.

<u>3920:</u> Gain/Loss from Sale or Disposition of Property (Capitalized or Non-Capitalized): The debit or credit balance of this account represents the following items: a) Cash proceeds from the sale of property that was either: 1) non-capitalized; or 2) capitalized and has been fully depreciated, and b) Realized gain or loss from the sale or disposition of capitalized properly that has not been fully depreciated.

<u>4110:</u> Administrative Salaries: This account should be charged with the gross salaries of LHA personnel engaged in administrative duties and in the supervision, planning, and direction of maintenance activities and operating services during the operations period. It should include the salaries of the executive director, assistant executive director, accountants, accounting clerks, clerks, secretaries, project managers, management aides, purchasing agents, engineers, draftsmen, maintenance superintendents, and all other employees assigned to administrative duties.

<u>4120: Compensated Absences:</u> The debit balance in this account represents the actual cost incurred during the fiscal year for vacation, paid holidays, vested sick leave and earned compensatory time. This account includes both the direct compensated absences cost and associated employer payroll expenses (employment taxes, pension cost, etc.).

<u>4130: Legal Expense:</u> This account should be charged with retainers and fees paid to attorneys for legal services relating to the operation of the projects.

<u>4140: Compensation to Authority Members:</u> A local authority may compensate its members for performance of their duties and such other services as they may render to the authority in connection with its Chapter 200 development(s). Compensation for any other program is not authorized. Because of this, LHAs must base such compensation only on the actual rent receipts for these developments plus a prorated share of other operating receipts of funds on a per unit basis. The precise amount that members may be compensated is defined by statute to a maximum of \$40 per member per day, and \$50 for the chairperson per day. The total of all compensation to all board members is not to exceed two percent (2%) of actual gross income of Chapter 200 developments in any given year, consistent with the approved budget amount. In no case shall the payment of compensation exceed \$12,500 annually for the chairperson, or \$10,000 for any member other than the chairperson. Please note the statute requires the member to perform housing authority business in order to receive compensation.

<u>4150:</u> Travel and Related Expense: Legitimate travel expenses incurred by board members and staff in the discharge of their duties for any **state-aided program** are reimbursable from this account, as consistent with Department policy.

<u>4170: Contractual Accounting Services:</u> Fees for accounting services that are provided routinely and are contracted for on an annual basis. Only accounting services performed on a contractual basis (fee accountant) should be included in this item. Full or part-time LHA accounting staff that provides routine accounting services should be included in Account 4110, Administrative Salaries.

<u>4171:</u> Audit Costs: This account includes the state program's prorated share of audit fees paid to an Independent Public Accountant (IPA). The procurement of an IPA is necessary to satisfy the Federal Government's audit requirements. Costs for these services should be shared with all state and federal programs of LHA. Audit costs are to be absorbed within the ANUEL. The new Agreed Upon procedures (AUP) audit costs for state-assisted public housing programs should also be included in this account.

<u>4180:</u> <u>Penalties and Interest:</u> Any expenses incurred from penalties, fees, and interest paid on delinquent accounts shall be included in this line item.

<u>4190: Administrative Other</u>: This account is provided for recording the cost of administrative items for which no specific amount is prescribed in this 4100 group of accounts. It includes, but is not limited to, the cost of such items as: reports and accounting forms; stationery and other office supplies; postage; telephone services; messenger service; rental of office space; advertising for bids; publications; membership dues; collection agency & court costs, training costs; management fees, and fiscal agent fees.

<u>4191: Tenant Organization: LTO Funding by the LHA</u>. Upon request the LHA shall fund all LTOs in a city or town at the annual rate of \$6.00 per state-aided public housing unit occupied or available for occupancy by residents represented by such LTO(s) or an annual total of \$500.00 prorated among all such LTO(s), whichever is more. For more information on the creation and funding of LTOs see 760 CMR 6.09.

Authorities which operate computer learning centers, which are funded by the state consolidated budget or by other sources (which are typically recorded in line #3691 as "Other Revenue Retained", should budget the cost of the centers on this line.

<u>4310:</u> Water: This account should be charged with the cost of water and sewer charges purchased for all purposes.

<u>4320: Electricity</u>: This account should be charged with the total cost of electricity purchased for all purposes. Many LHAs have entered into Net Meter Credit Power Purchase Agreements (PPA's). In these deals, an LHA executes a contract with a solar power developer who constructs and owns an off- site solar electricitygenerating site. In exchange for contracting to purchase a percentage of the solar power produced, the LHA receives a credit on its utility electric bill for each KWH purchased or in some cases receives a direct cash payment from their utility company. Please ensure that the amount charged to this account is the total cost of electricity BEFORE any reductions due to the receipt of net meter credits.

<u>4330: Gas:</u> This account should be charged with the cost of gas (natural, artificial, or liquefied) purchased for all purposes.

<u>4340:</u> Fuel: This account should be charged with the cost of coal, fuel oil, steam purchased, and any other fuels (except electricity and gas) used in connection with Local Housing Authority operation of plants for the heating of space or water supplied to tenants as a part of rent.

<u>4360:</u> Energy Conservation: This account is to be charged with costs incurred for energy conservation measures.

<u>4390:</u> Other Utilities: This account should be charged with the cost of utilities which are not provided for in accounts 4310 through 4360.

<u>4391: Solar Operator Costs:</u> Many LHAs have entered into Net Meter Credit Power Purchase Agreements (PPA's). In these deals, an LHA executes a contract with a solar power developer who constructs and owns an off-site solar electricity-generating site. The LHA makes regular (usually monthly) payments to the developer for its contracted share of the solar electricity produced by the site. Those payments should be entered in this account.

<u>4392: Net Meter Utility Credit (Negative Amount):</u> As noted in account #4391 above, many LHAs have executed Net Meter Credit Power Purchase Agreements (PPA's). In exchange for contracting to purchase a percentage of the solar power produced, the LHA receives a credit on its utility electric bill for each KWH purchased from the developer, which reduces the balance on its electric bill, or, in some cases, the credits are paid in cash to the LHA by the utility company. The total gross amount of the net meter credits that appear on the LHA's utility bills should be carried in this account and entered as a negative number. In cases where credits are paid in cash to the Host LHA, the net balance after paying out the amounts due the participating housing authorities, should also be carried in this account and entered as a negative number.

<u>4410:</u> Maintenance Labor: This account should be charged with the gross salaries and wages, or applicable portions thereof, for LHA personnel engaged in the routine maintenance of the project.

<u>4420:</u> Materials & Supplies: This account should be charged with the cost of materials, supplies, and expendable equipment used in connection with the routine maintenance of the project. This includes the operation and maintenance of automotive and other movable equipment, and the cost of materials, supplies, and expendable equipment used in connection with operating services such as janitorial services, elevator services, extermination of rodents and household pests, and rubbish and garbage collection.

<u>4430: Contract Costs:</u> This account should be charged with contract costs (i.e. the cost of services for labor, materials, and supplies furnished by a firm or by persons other than Local Authority employees) incurred in connection with the routine maintenance of the project, including the maintenance of automotive and other movable equipment. This account should also be charged with contract costs incurred in connection with such operating services as janitorial services, fire alarm and elevator service, extermination of rodents and household pests, rubbish and garbage collection, snow removal, landscape services, oil burner maintenance, etc.

<u>4510:</u> Insurance: Includes the total amount of premiums charged all forms of insurance. Fire and extended coverage, crime, and general liability are handled by DHCD on a statewide basis. All other necessary insurance policies include: Workers' Compensation, boiler, vehicle liability and owner, etc.

### 4520: Payments in Lieu of Taxes:

This account should be charged with all payments in lieu of taxes accruing to a municipality or other local taxing body.

<u>4540:</u> Employee Benefits: This account should be charged with local housing authority contributions to employee benefit plans such as pension, retirement, and health and welfare plans. It should also be charged with administrative expenses paid to the State or other public agencies in connection with a retirement plan, if such payment is required by State Law, and with Trustee's fees paid in connection with a private retirement plan, if such payment is required under the retirement plan contract.

Employee benefits are based upon a given percentage of the total payroll; therefore, the total amount approved in this account will be based on the approved budgeted salaries representing the state's fair share.

<u>4541: Employee Benefits - GASB 45: This line covers "</u>Other Post-Employment Benefits" (OPEB). Of the total benefits offered by employers to attract and retain qualified employees, some benefits, including salaries and active-employee healthcare are taken while the employees are in active service, whereas other benefits, including post-employment healthcare and other OPEB are taken after the employees' services have ended. Nevertheless, both types of benefits constitute compensation for employee services. In accordance with required accounting practices, this amount is not projected in the budget (and is therefore blank) but the estimated future costs of this item is carried in the operating statement.

<u>4542: Pension Expense – GASB 68:</u> The primary objective of GASB 68 Statement is to improve accounting and financial reporting for pension costs. It also improves information provided by state and local governmental employers about financial support for pensions that is provided by other entities. As with account 4541 above, in accordance with required accounting practices, this amount is not projected in the budget (and is therefore blank) but the estimated future costs of this item is carried in the operating statement.

<u>4570:</u> Collection Loss: The balance in this account represents the estimated expense to cover unexpected losses for tenant rents. Note: Do not include losses from fraud/retroactive balances here. Report them in Account 4571 – Collection Loss – Fraud/Retroactive.

<u>4571: Collection Loss – Fraud/Retroactive:</u> The balance in this account represents the estimated expense to cover unexpected losses for tenant rents due to unreported income, i.e. fraud/retroactive balances.

<u>4580:</u> Interest Expense: The debit balance in this account represents the interest expense paid and accrued on loans and notes payable. This debt can be from operating borrowings or capital borrowings.

<u>4590:</u> Other General Expense: This account represents the cost of all items of general expenses for which no specific account is prescribed in the general group of accounts.

<u>4610:</u> Extraordinary Maintenance – Non-Capitalized: This account should be debited with all *costs* (labor, materials and supplies, expendable equipment (such as many tools or routine repair parts), and contract work) of repairs, replacements (but not replacements of non-expendable equipment), and rehabilitation of such a substantial nature that the work is clearly not a part of the routine maintenance and operating program. The items charged to this account should not increase the useful life or value of the asset being repaired. These items are not capitalized and are not added as an increase to fixed assets at the time of completion. Nor are these items depreciated. An example of this would be scheduled repainting of apartments.

<u>4611: Equipment Purchases – Non-Capitalized:</u> This account should be debited with the costs of equipment that does not meet the LHA's criteria for capitalization. Because these items are being expended when paid, they should not be categorized as a fixed asset and therefore will not be depreciated. These items include stoves, refrigerators, small tools, most computers and software, etc.

The budget is a planning tool and as our portfolio ages it is essential that LHAs evaluate their properties annually and plan for extraordinary maintenance. To that end DHCD very strongly recommends that for all 400-1 operating budgets, depending on the age of the portfolio and condition, LHAs spend between \$100 and \$500 a year per unit in Extraordinary Maintenance, Equipment Purchases, Replacement of Equipment, and Betterments & Additions to ensure that the aging public housing stock is preserved.

<u>4715:</u> <u>Housing Assistance Payments:</u> This account should be debited with all housing assistance payments paid to landlords for the MRVP program on a monthly basis.

<u>4801: Depreciation Expense:</u> This account should be debited with annual fixed asset depreciation expenses as determined by the LHA's capitalization policy.

<u>7520:</u> Replacement of Equipment – Capitalized: This account should be debited with the acquisition cost (only the net cash amount) of non-expendable equipment purchased as a replacement of equipment of substantially the same kind. These items, such as vehicles, computers, or furniture, meet the LHA's criteria for capitalization and will also be added to fixed assets and therefore depreciated over the useful life.

<u>7540:</u> Betterments & Additions – Capitalized: This account should be debited with the acquisition cost (only the net cash amount) of non-expendable equipment and major non-routine repairs that are classified as a betterment or addition. These items meet the LHA's criteria for capitalization and will also be added to fixed assets and therefore depreciated over the useful life of the asset. Examples are: major roof replacement, structural repairs such as siding, or major paving work.

In accordance with GAAP accounting, inventory purchases (Replacement of Equipment and Betterments & Additions) are distinguished between capitalized and non-capitalized items. Any inventory or equipment purchase greater than \$5,000 is required by DHCD to be capitalized, inventoried and depreciated. Any inventory or equipment purchase costing \$1,000 to \$4,999 should be inventoried by LHA staff for control

purposes only but is not subject to capitalization or depreciation, it is, however, required to be expensed when the items are paid for. An LHA's inventory listing should include both capitalized and non-capitalized items of \$1,000 and more, as well as all refrigerators and stoves of any value. All items that appear on the inventory listing should be tagged with a unique identification number, and all refrigerators and stoves (regardless of value) should be tagged. LHAs may adopt a capitalization policy that capitalizes inventory purchases at a lesser amount than the \$5,000 requirement (i.e. \$1,000 - \$4,999); however, no capitalization policy can have an amount higher than \$5,000. Any inventory or equipment purchases costing \$0 to \$999 are to be expensed when paid for.

### Narrative Responses to the Performance Management Review (PMR) Findings

The Performance Management Review conducted by the Department of Housing and Community Development (DHCD) for the 2019 LHA fiscal year resulted in the following ratings. Criteria which received a 'Corrective Action' rating show both a reason for the rating and a response by the LHA. The reason indicates South Hadley Housing Authority's understanding of why they received the rating, while the responses describe their goals and the means by which they will meet or improve upon the performance-based assessment standards established by DHCD in the PMR. When the PMR rating is 'Operational Guidance', the LHA may have responded, but was not required to.

Due to the COVID-19 emergency, on-site assessments by the Facilities Management Specialists were cancelled for the December fiscal year end housing authorities. Therefore, there are no ratings for the Facility Management categories.

### **Category: Management**

Criterion: Occupancy Rate - the percentage of units that are occupied on monthly report. Rating: No Findings

Criterion: Tenant Accounts Receivable (TAR) - the percentage of uncollected rent and related charges owed by tenants to the local housing authority (LHA), out of the total amount of rent and related costs charged to tenants.

Rating: Corrective Action

Reason: The Housing Authority was in a transition year and experienced technical difficulties when trying to access report submittals due to log in issues.

Response: After reviewing the submitted reports with the fee accountant and Housing Management Specialist during the PMR it was found that "no findings" would have been found in most areas if it were not for the technical difficulties.

Criterion: Certifications and Reporting Submissions - timely submission of statements and certifications Rating: Operational Guidance

Criterion: Completion of mandatory online board member training

Rating: Operational Guidance

### **Category: Financial**

Criterion: Adjusted Net Income - a measure of overspending or underspending.

Rating: Corrective Action

Reason: The Housing Authority was in a transition year and experienced technical difficulties when trying to access report submittals due to log in issues.

Response: After reviewing the submitted reports with the fee accountant and Housing Management Specialist during the PMR it was found that "no findings" would have been found in most areas if it were not for the technical difficulties.

Criterion: Current Operating Reserve as a percentage of total maximum reserve level. Rating: Corrective Action

Reason: The Housing Authority was in a transition year and experienced technical difficulties when trying to access report submittals due to log in issues.

Response: After reviewing the submitted reports with the fee accountant and Housing Management Specialist during the PMR it was found that "no findings" would have been found in most areas if it were not for the technical difficulties.

### **Category: Capital Planning**

Criterion: Capital Improvement Plan (CIP) submitted on time. Rating: Operational Guidance

Criterion: Timely spending of capital funds awarded under the Formula Funding program Rating: Operational Guidance

### Category: Facility Management - Health & Safety

Criterion: Health and Safety Violations

DHCD has observed conditions at the LHA's developments and reported the following health and safety violations. The LHA has certified the number of corrected violations in each category.

	Number of violations cited	Number of violations corrected
Maintenance related violations		0
Tenant related violations		0

### **Category: Facility Management - Inspections**

Criterion: LHA Conducted 100% of the Unit Inspections. Rating:

Criterion: Inspection reports noted 100% of the necessary repairs in each unit. Rating:

Criterion: 100% of inspection-related work orders were generated. Rating:

Criterion: Work order system identifies, tracks, and can produce reports for inspection work orders. Rating:

Criterion: Inspection work orders were completed within 30 calendar days from the date of inspection, OR if cacnnot be completed with 30 calendar days, are added to the Deferred Maintenance Plan or included in the Capital Improvement Plan in the case of qualifying capital repairs (unless health/safety issue). Rating:

### **Category: Facility Management - Work Order System**

Criterion: Emergency work orders defined per Property Management Guide, identified, tracked, reportable.

Rating:

Criterion: Emergency work orders initiated within 24-48 hours. Rating:

Criterion: Vacancy work orders identified, tracked and reportable. Rating:

Criterion: Vacancy work orders were completed within 30 calendar days or if not completed within that timeframe, LHA has a waiver. Rating:

Criterion: Comprehensive Preventive Maintenance Program exists & preventive work orders identified, tracked, and reportable. Rating:

Criterion: Routine work orders should be identified, tracked, reportable and competed regularly. Rating:

Criterion: Requested work orders identified, tracked and reportable. Rating:

Criterion: Requested work orders were completed in 14 calendar days from the date of tenant request or it not ocmpleted within that timeframe (and not a health or safety issue), the task was added and completed in a timely manner as a part of the Deferred Maintenance Plan and/or CIP. Rating:

### Category: Facility Management - Emergency Response System:

Criterion: Housing authorities has 24 Hour Emergency Response System, Distributed Emergency Definition to Residents, Staff, and Answering Service (if applicable). Rating:

### Additional Remarks:

June 10, 2020

RE: Remote Performance Management Review (PMR) Results

Dear Evelyn Muasya (HMS) and Bruce Budrick (FMS),

The PMR desk audit review for The South Hadley Housing Authority has been completed as of June 8, 2020 In response to the report that includes ratings for the Occupancy Rate, Tenant Account Receivables, Operating Reserves, Board Training completion, CIP Submission, CAP Spending, and Reporting Submission.

The Housing Authority was in a transition year and experienced technical difficulties when trying to access report submittals due to log in issues. After reviewing the submitted reports with the fee accountant and Housing Management Specialist during the PMR it was found that "no findings" would have been found in most areas if it were not for the technical difficulties.

Sincerely,

Bridgette O'Leary Sullivan Executive Director

# Explanation of PMR Criteria Ratings

CRITERION	DESCRIPTION
Management	
Occupancy Rate	<ul> <li>The rating is calculated using the following formula: (Total Number of Occupied units on Monthly Report divided by (Total Number of Units Minus Units that Received a Waiver Minus Number of Units Vacant less than 30 days on Monthly Report)</li> <li>"No Findings": Occupancy Rate is at or above 98%</li> <li>Operational Guidance: Occupancy rate is at 95% up to 97.9%</li> <li>Corrective Action: Adjusted occupancy rate is less than 95%</li> </ul>
Tenant Accounts Receivable (TAR)	<ul> <li>This criterion calculates the percentage of uncollected rent and related charges owed by starting with the amount reported by the LHA, as uncollected balances for the TAR (Account 1122 from the Balance Sheet) minus Normal Repayment Agreements* divided by Shelter (Tenant) Rent (account 3110 from the Operating Statement)</li> <li>"No Findings" : At or below 2%</li> <li>"Operational Guidance": More than 2% , but less than 5%</li> <li>"Corrective Action": 5% or more</li> </ul>
Certifications and Reporting Submissions	<ul> <li>Housing authorities are required to submit 4 quarterly vacancy certifications by end of the month following quarter end; 4 quarterly operating statements and 4 Tenant Accounts Receivable (TAR) reports within 60 days of quarter end.</li> <li>"No Findings": At least 11 of the required 12 reports were submitted and at least 9 were submitted on time.</li> <li>"Operational Guidance": Less than 11 of the required 12 reports were submitted and/or less than 9 were submitted on time.</li> </ul>
Board Member Training	<ul> <li>Percentage of board members that have completed the mandatory online board member training.</li> <li>"No Findings": 80% or more completed training</li> <li>"Operational Guidance": 60-79.9% completed training</li> <li>"Corrective Action": &lt;60 % completed training</li> </ul>

CRITERION	DESCRIPTION
Financial	
Adjusted Net Income	The Adjusted Net Income criterion calculation starts with an LHA's Net Income and subtracts Depreciation, GASB 45 (Retirement Costs), GASB 68 (Retirement Costs), Extraordinary Maintenance (maintenance expense outside of routine/ordinary expenses), and Equipment Purchases – Non Capitalized. This Adjusted Net Income amount is then divided by the Total Expenses of the LHA. If this Adjusted Net Income amount is positive, it means underspending and if it is negative it means overspending. Underspending Rating: • "No Findings" : 0 to 9.9% • "Operational Guidance": 10 to 14.9% • "Corrective Action": 15% or higher Overspending Rating: • "No Findings" : 0 to -4.9% • "Operational Guidance": -5% to -9.9% • "Corrective Action": -10% or below
Operating Reserves	Current Operating Reserve as a percentage of total maximum reserve level. Appropriate reserve level is buffer against any unforeseen events or expenditures. • "No Findings" :35%+ of maximum operating reserve • "Operational Guidance": 20% to 34.9% of maximum operating reserve • "Corrective Action": <20% of maximum operating reserve
Capital Planning	
Capital Improvement Plan (CIP) Submitted	<ul> <li>Housing authorities are required to submit a five-year capital plan every year.</li> <li>"No Findings" =Submitted on time and no modifications required or modifications made within 45 days.</li> <li>"Operational Guidance" =Up to 45 days late and no modifications required or modifications made within 45 days.</li> <li>"Corrective Action" =More than 45 days late or modifications required and not completed within 45 days.</li> </ul>
Capital Spending	<ul> <li>Under the Formula Funding Program (FF), authorities receive undesignated funds to spend on projects in their Capital Improvement Plan. They are rated on the percentage of available funds they have spent over a three-year period</li> <li>"No Findings" = at least 80%</li> <li>"Operational Guidance" = At least 50%</li> <li>"Corrective Action" = Less than 50%</li> </ul>

CRITERION	DESCRIPTION
Health & Safety	
Health & safety violations	DHCD has observed conditions at the LHA's developments and reported health and safety violations. The LHA has certified the number of corrected violations in each category.
Facility Management - Inspections	
Unit Inspections Conducted	<ul> <li>Housing authorities are required to conduct inspections of all their occupied units at least once a year</li> <li>"No Findings": 100 % of sampled units had inspections conducted once during the year</li> <li>"Corrective Action": Fewer than 100% of sample units were inspected during the year</li> </ul>
Inspections Report	<ul> <li>Housing authorities are required to note all of the deficiencies found during inspections</li> <li>"No Findings": 100 % of deficiencies are noted on inspection report</li> <li>"Corrective Action": Fewer than 100% of deficiencies are noted in inspection report</li> </ul>
Inspection Work Order	<ul> <li>Housing authorities are required to generate work orders for all deficiencies noted during inspections</li> <li>"No Findings": 100 % of deficiencies noted on inspection reports generated work orders</li> <li>"Corrective Action": Fewer than 100% of deficiencies noted on inspection reports generated work orders</li> </ul>
Work Order System	<ul> <li>Work order system identifies, tracks, and can produce reports for inspection work orders.</li> <li>"No Findings": Inspection work orders are identified, tracked, and reportable</li> <li>"Operational Guidance": Inspection work orders are not identified, and/or tracked, and/or reportable</li> </ul>
Inspections Work Orders Completed	<ul> <li>Inspection work orders were completed within 30 calendar days from the date of inspection, OR if cannot be completed within 30 calendar days, are added to the Deferred Maintenance Plan or included in the Capital Improvement Plan in the case of qualifying capital repairs (unless health/safety issue).</li> <li>"No Findings": Sampled inspection work orders were completed within 30 days of inspection date or added to deferred maintenance plan and/or CIP</li> <li>"Operational Guidance": Sampled inspection work orders were completed within 31 to 45 calendar days of inspection date and not added to deferred maintenance plan or CIP</li> <li>"Corrective Action": Sampled inspection work orders were completed in over 45 calendar days of inspection date</li> </ul>

CRITERION	DESCRIPTION
Facility Management – Work Order System	
Emergency Work Orders Properly Defined	<ul> <li>Emergency work orders should be defined per <u>Property Management Guide</u>, identified, tracked, reportable.</li> <li>"No Findings": Emergency work orders defined per <u>Property Management Guide</u>, identified, tracked, reportable</li> <li>"Operational Guidance": Emergency work orders are not defined per <u>Property Management Guide</u>, and/or identified, and/or tracked, and/or reportable</li> </ul>
Emergency Work Orders Initiation	<ul> <li>Emergency work orders should be initiated within 24 to 48 hours.</li> <li>"No Findings": Emergency work orders initiated within 24-48 hours</li> <li>"Corrective Action": Emergency work orders not initiated within 24-48 hours</li> </ul>
Vacancy Work Orders	<ul> <li>Vacancy work orders should be identified, tracked and reportable.</li> <li>"No Findings": Vacancy work orders identified, tracked AND reportable</li> <li>"Corrective Action": Vacancy work orders are not identified, and/or tracked, and/or reportable</li> </ul>
Vacancy Work Orders Completed	<ul> <li>Vacancy work orders should be completed within 30 calendar days or if not completed within that timeframe, LHA has a waiver.</li> <li>"No Findings": Vacancy work orders are completed within 30 calendar days or if not completed within timeframe, LHA has a waiver</li> <li>"Operational Guidance": Vacancy work orders completed within 31-60 calendar days</li> <li>"Corrective Action": Vacancy work orders completed 61+ calendar days</li> </ul>
Preventive Maintenance Program	<ul> <li>Housing authorities are required to maintain a comprehensive preventive maintenance program in which preventive work orders are identified, tracked, and reportable.</li> <li>"No Findings": A comprehensive preventive maintenance program exists and work orders are identified, tracked and reportable</li> <li>"Corrective Action": A comprehensive preventive maintenance program does not exist OR work orders are not identified and/or tracked and/or reportable</li> </ul>
Routine Work Orders	<ul> <li>Routine work orders should be identified, tracked, reportable and completed regularly.</li> <li>"No Findings": Routine work orders identified, tracked, reportable and completed regularly</li> <li>"Operational Guidance": Routine work orders are not identified, and/or tracked and/or reportable, and/or completed regularly</li> </ul>

CRITERION	DESCRIPTION				
Requested Work	Requested work orders should be identified, tracked and reportable.				
Orders	<ul> <li>"No Findings": Requested work orders identified, tracked, reportable and completed regularly</li> </ul>				
	• "Operational Guidance": Requested work orders are not identified and/or tracked and/or reportable, and or completed regularly				
Requested Work	Requested work orders should be completed in 14 calendar days from the				
Orders Completion	<ul> <li>date of tenant request or if not completed within that timeframe (and not a health or safety issue), the task should be added and completed in a timely manner as a part of the Deferred Maintenance Plan and/or CIP.</li> <li>"No Findings": Requested work orders are completed within 14 calendar days of tenant request OR added to deferred maintenance plan and/or CIP</li> <li>"Operational Guidance": Requested work orders are completed within 15-30 calendar days from the date of tenant request</li> <li>"Corrective Action": Requested work orders are completed in over 30 calendar days from the date of tenant request OR not completed</li> </ul>				
Emergency Response System	<ul> <li>Housing authorities should have a 24 Hour Emergency Response System and distribute Emergency Definition to Residents, Staff, and Answering Service (if applicable).</li> <li>"No Findings": A 24-hour system for responding to emergencies exists AND definitions of emergencies have been distributed to staff, residents and answering service, if applicable</li> <li>"Operational Guidance": System exists, but no definition has been distributed</li> <li>"Corrective Action": Neither a system nor distributed definitions exist</li> </ul>				

South Hadley Housing Authority (LHA)

## **Policies**

The following policies are currently in force at the South Hadley Housing Authority:

Policy	Last Ratified by Board Vote	Notes
*Rent Collection Policy	06/01/2013	
*Personnel Policy	02/19/2020	
*Capitalization Policy	11/21/2016	
*Procurement Policy	11/21/2016	
*Grievance Policy	01/23/2002	
Other – Define in the 'Notes' column	05/15/2018	Porch and Garden Policy
Other – Define in the 'Notes' column	01/14/2009	Common Grounds Policy
Other – Define in the 'Notes' column	12/16/2010	No Cash Policy
Parking	07/22/2020	

\* Starred policies are required by DHCD. Policies without a "Latest Revision" date are not yet in force.

The list of policies has been provided by the LHA and has not been verified by DHCD.

## <u>Waivers</u>

AP-2021-South Hadley Housing Auth-00132 has no current waivers from the regulations of the Department of Housing and Community Development (DHCD).

### **Attachments**

The following items have been uploaded as attachments to this Annual Plan.

Due to the COVID-19 emergency, on-site Performance Management Review (PMR) assessments by the Facilities Management Specialists were cancelled for the December fiscal year end housing authorities. Therefore, the Facility Management categories have been omitted from the PMR document.

- Public Comments and LHA Responses
- Cover sheet for tenant satisfaction surveys
- Tenant Satisfaction Survey COMBO

# South Hadley Housing Authority

October 23, 2020

The following comments were made during the Public Hearing held on September 23,2020.

-There were no comments at the public hearing

niclatte O'legy Sulliva

Bridgette O'Leary Sullivan

Executive Director



### **Resident Surveys – Background:**

Since 2016 DHCD has been working with the Center for Survey Research at the University of Massachusetts Boston to survey residents in the state public housing units it oversees. The surveys are confidential, mailed directly to the residents and returned to the Center by mail (or, starting in 2019, completed on-line). In Round One of the surveys, conducted over the period 2016-2018, residents of elderly/disabled developments (also known as c. 667 developments) and family units (also known as c. 705 and c. 200 developments) were surveyed in four groups as described below. (Note: there are many more c. 667 units, so they were broken down into three groups).

### ROUND ONE SURVEYS

Spring 2016: (c. 200 and c. 705) Fall 2016: (667 - Group 1) Fall 2017: (667 - Group 2) Fall 2018: (667 - Group 3)

By the end of 2018, all residents were surveyed in Round One with one exception: in the case of the twelve housing authorities with **more than** 225 c. 200 family units, a randomly selected group of 225 c. 200 residents were surveyed. This group was determined to be large enough to generate statistically useful results.

Round Two of the surveys began in 2019. The current plan is to complete all Round Two surveys in four groups as follows:

### ROUND TWO SURVEYS

Fall 2019 (667 - Group 1) - COMPLETED Fall 2020 (200s and 705s) Fall 2021 (667 - Group 2) Fall 2022 (667 - Group 3)

### **Please Note:**

- 1. If there were at least twenty responses from residents of BOTH an authority's c.667 units AND from their c.200/705 units, then there is a separate report for each program.
- 2. If there were fewer than twenty responses in EITHER program, but at least twenty responses combined, then the elderly and family results were combined into a single report.
- To protect resident confidentiality, survey results are generally reported ONLY for authorities that had at least twenty total resident responses from their combined c.667/200/705 residents. Therefore, a few smaller authorities that didn't have twenty responses do not have a published survey report.
- 4. Because the 2019-2022 surveys ask some different questions than the 2016-2018 survey, the results can't be combined (i.e., 2019 c.667 results can't be combined with 2016 c.200/705 results, as described in #2 above.
- 5. Responses from family residents in c.200 and c.705 housing are always combined together.

## SOUTH HADLEY HOUSING AUTHORITY

Chapter 200, 667, and 705 Housing (combined)

Summary 2016 - 2017

DHCD is working with the Center for Survey Research at the University of Massachusetts Boston to survey residents in the housing units it oversees.

- Chapter 200 and 705 housing: In the spring of 2016, surveys were sent to 9772 housing units. 3240 surveys were filled out and returned.
- Chapter 667 housing:
  - In the fall of 2016, surveys were sent to 9624 housing units and 5511 surveys were filled out and returned.
  - In the fall of 2017, surveys were sent to 6024 housing units and 3391 surveys were filled out and returned
- In the **South Hadley Housing Authority**, surveys were sent to a total of **147** Chapter 667, 705, and 200 housing units; **92** surveys were completed.

This report provides some information about how the residents from the **South Hadley Housing Authority** who answered the survey responded. It compares their answers to those from residents in the entire state and to those from small LHAs in Western Massachusetts. These small LHAs in Western Massachusetts include: Adams, Amherst, Athol, Barre, Belchertown, Berkshire County Regional, Brimfield, East Longmeadow, Easthampton, Granby, Great Barrington, Hadley, Hatfield, Holyoke, Lee, Lenox, Ludlow, Monson, Montague, Orange, Palmer, Shelburne, South Hadley, Southwick, Ware, Warren, Wilbraham, and Williamstown.

# Communication

Residents were asked about how they interacted with the South Hadley Housing Authority in the last 12 months. The table below shows what percentage of residents said they did each of the following:

	South Hadley Housing Authority	Small LHAs in Western MA*	Entire State
Contacted management about a problem or concern	86%	78%	80%
Felt they were usually or always treated with courtesy and respect when they contacted management	76%	85%	84%
Saw the Capital Improvement Plan	27%	27%	28%
Saw the Operating Budget	11%	14%	16%
Knew the Executive Director held a meeting with residents	71%	54%	45%

\* Small LHAs in Western Massachusetts include: Adams, Amherst, Athol, Barre, Belchertown, Berkshire County Regional, Brimfield, East Longmeadow, Easthampton, Granby, Great Barrington, Hadley, Hatfield, Holyoke, Lee, Lenox, Ludlow, Monson, Montague, Orange, Palmer, Shelburne, South Hadley, Southwick, Ware, Warren, Wilbraham, and Williamstown.

# **Services and Programs**

**64%** of the South Hadley Housing Authority residents who responded to the survey said they would be interested in services and programs. Here are the services and programs residents said they would be most interested in participating in:

	South Hadley Housing Authority	Small LHAs in Western MA	Entire State
Job training programs	7%	7%	13%
Money management programs ( <i>budgeting</i> , <i>taxes</i> , <i>income building</i> )	14%	15%	15%
Children's programs ( <i>tutoring</i> , <i>childcare</i> , <i>afterschool</i> programs)	3%	8%	12%
Health and Medical Services (visiting nurse, meal programs)	40%	36%	33%
Adult Education (GED, ESL, educational counseling)	4%	9%	15%

# **Maintenance and Repair**

• Who had problems? Less than one-fifth of respondents had a problem with their heating and less than half had a plumbing problem in the last 12 months.

	South Hadley Housing Authority	Small LHAs in Western MA	Entire State
Had a heating problem	16%	19%	25%
Had a problem with water or plumbing	47%	45%	50%

### • Heating Problems

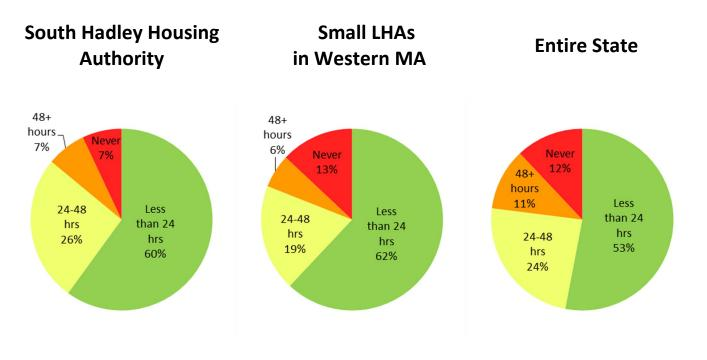
### How many times did residents have heating problems?

The charts below shows how many times respondents had heat problems in the last 12 months. The green part of the bars shows what percentage of residents did not have the problem at all. The yellow shows who had the problem one time. The orange shows those who had the problem 2-3 times. And the red shows those who had the problem 4 or more times in the last 12 months.



### How long did it take to fix the heating problems?

For those respondents who had problems, we asked how long it usually took for the problems to be fixed – less than 24 hours, 24 - 48 hours, more than 48 hours, or never fixed.



### • Water or Plumbing Problems

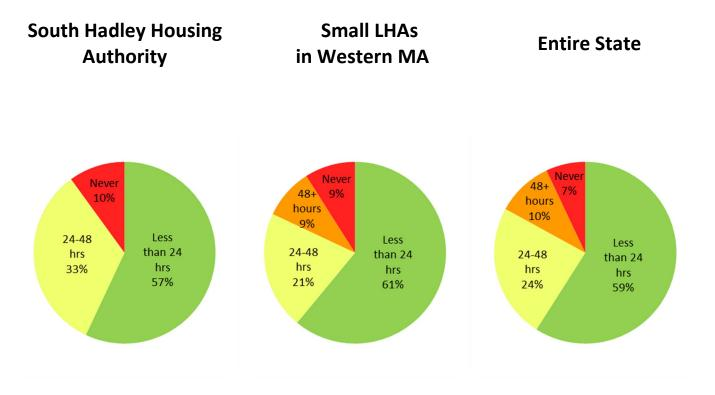
### How many times did residents have problems with their water or plumbing?

The charts below shows how many times respondents had water or plumbing problems in the last 12 months. The green part of the bars shows what percentage of residents did not have the problem at all. The yellow shows who had the problem one time. The orange shows those who had the problem 2-3 times. And the red shows those who had the problem 4 or more times in the last 12 months.

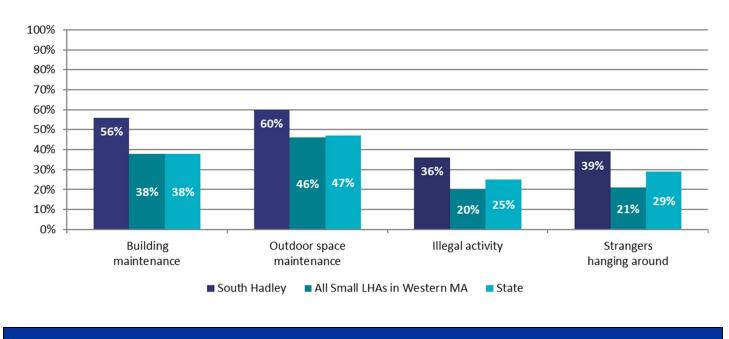


### How long did it take to fix the water or plumbing problems?

For those respondents who had problems, we asked how long it usually took for the problems to be fixed – less than 24 hours, 24 - 48 hours, more than 48 hours, or never fixed.



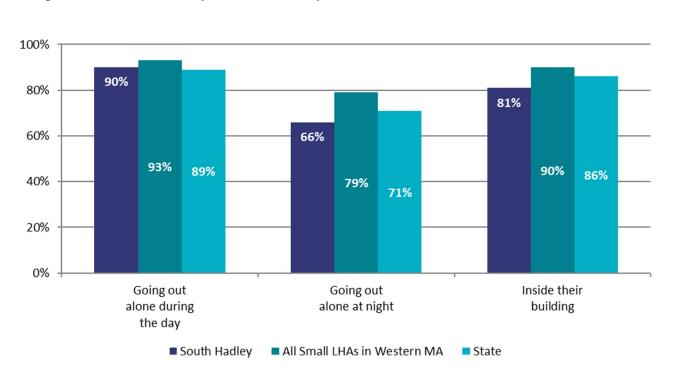
• What other problems did respondents have? Respondents were asked how often they had problems with: building maintenance (such as clean halls and stairways and having lights and elevators that work), outdoor space maintenance (such as litter removal and clear walk ways), illegal activity in the development, and strangers hanging around who should not be there. The chart below shows what percentage of respondents said that they "always" or "sometimes" had this problem in the last 12 months.



Respondents who "always" or "sometimes" had problems with...

## Safety

Respondents were asked how safe they felt in their building and going outside alone. The chart below shows what percentage of people said they felt "very safe" or "mostly" safe.



### Respondents who felt "very safe" or "mostly safe" ....