Annual Plan 2022 Overview and Certification

Canton Housing Authority Annual Plan for Fiscal Year 2022 For State-Aided Public Housing

The Annual Plan is a document compiled by housing authority staff in advance of each new fiscal year. The plan serves as both a tool for the Local Housing Authority (LHA) to reflect upon the prior fiscal year, and as an opportunity to develop a clear and transparent plan that builds on successes, identifies needs, and corrects any issues that have arisen in prior years. Additionally, the Annual Plan is an important tool for tenants, who may use the document to better understand the operations and needs of their housing authority, advocate for changes to policies and procedures, access data about the housing authority, and participate in their housing authority's governance.

In addition to the physical document, the Annual Plan is also a process of public engagement. Throughout the Annual Plan process, the LHA executive director or their designee will be expected to review the Plan with any Local Tenant Organizations (LTO's) and Resident Advisory Board (RAB) before the LHA presents the plan to the LHA Board of Commissioners; make a draft available for review to all residents and the general public; post on the website and make a copy available to each LTO at least 30 business days before the public hearing; hold a hearing on the document; and collect, integrate, and report back on substantive comments. Additionally, the Board will read, offer recommendations, and approve the Annual Plan in advance of its submission to DHCD.

The law that mandates the Annual Plan is An Act Relative to Local Housing Authorities, Massachusetts General Laws, Chapter 121B Section 28A. The regulation that expands upon Section 28A is 760 CMR 4.16. The regulations that address Local Tenant Organization (LTO) and resident participation in the Annual Plan are 760 CMR 6.09 (3)(h) and 760 CMR 6.09(4)(a)(4).

The Canton Housing Authority's Annual Plan for their 2022 fiscal year includes the following components:

- 1. Overview and Certification
- 2. Capital Improvement Plan (CIP)
- 3. Maintenance and Repair Plan
- 4. Operating Budget
- 5. Narrative responses to Performance Management Review (PMR) findings
- 6. Policies
- 7. Waivers
- 8. Glossary
- 9. Other Elements
 - a. Public Comments and LHA Responses
 - b. Cover sheet for tenant satisfaction surveys
 - c. Tenant Satisfaction Survey COMBO

Annual Plan 2022 Overview and Certification

State-Aided Public Housing Developments

The following table identifies the state-aided public housing units with developments of more than 8 units listed separately. Units in developments of 8 or fewer units are aggregated as noted. Units that the LHA provides to assist clients of the Department of Mental Health (DMH), the Department of Developmental Services (DDS), or other agencies are also aggregated separately.

Dev No	Туре	Development Name	Num Bldgs	Year Built	Dwelling Units
667-03	Elderly	HEMENWAY 667-03	4	1912	56
667-02	Elderly	JULIUS RUBIN COURT 667-02	6	1976	74
667-01	Elderly	NEWELL S. HAGAN COURT 667-01	11	1967	72
200-01	Family	VETERAN HOUSING 200-01	13	1948	26
	Other	Special Occupancy units	6		12
	Family	Family units in smaller developments	3		7
Total			43		247

Massachusetts Rental Voucher Program (MRVP)

The Massachusetts Rental Voucher Program (MRVP) is a state-funded program that provides rental subsidies to low-income families and individuals. In most cases, a "mobile" voucher is issued to the household, which is valid for any market-rate housing unit that meets the standards of the state sanitary code and program rent limitations. In some cases, vouchers are "project-based" into a specific housing development; such vouchers remain at the development if the tenant decides to move out.

Canton Housing Authority manages 26 MRVP vouchers.

LHA Central Office

Canton Housing Authority 660 Washington Street, Canton, MA, 02021 Mark Roy, Executive Director

Phone: 781-828-5144

Email: CANTONHOUS@AOL.COM

Annual Plan 2022 Overview and Certification

LHA Board of Commissioners

	<u>Role</u>	<u>Category</u>	<u>From</u>	<u>To</u>
ADAM BROTHERS	Member		04/07/2015	04/07/2019
JOSEPH DEFELICE		State Appointee	07/08/2014	07/08/2021
GLEN HANNINGTON	Vice-Chair		04/06/2016	04/06/2021
JOHN MCSWEENEY	Chair		04/07/2015	04/07/2020
JANET WALROD	Member		04/07/2015	04/07/2018

Plan History

The following required actions have taken place on the dates indicated.

REQ	UIREMENT	DATE	
		COMPLETED	
A.	Advertise the public hearing on the LHA website.	10/14/2020	
В.	Advertise the public hearing in public postings.	10/14/2020	
C.	Notify all LTO's and RAB, if there is one, of the hearing and	NI/A	
	provide access to the Proposed Annual Plan.	N/A	
D.	Post draft AP for tenant and public viewing.	10/23/2020	
E.	Hold quarterly meeting with LTO or RAB to review the draft AP.	N/A	
	(Must occur before the LHA Board reviews the Annual Plan.)	IN/A	
F.	Annual Plan Hearing. Hosted by the LHA Board, with a quorum of members present. (For Boston, the Administrator will host the hearing.)	12/15/2020	
G.	Executive Director presents the Annual Plan to the Board.	01/12/2021	
H.	Board votes to approve the AP. (For Boston Housing Authority, the Administrator approves and submits the AP.)	01/12/2021	

Certification

CERTIFICATION FOR SUBMISSION OF THE ANNUAL PLAN

I, Mark Roy, Executive Director of the Canton Housing Authority, certify on behalf of the Housing Authority that: a) the above actions all took place on the dates listed above; b) all facts and information contained in this Annual Plan are true, correct and complete to the best of my knowledge and belief and c) that the Annual Plan was prepared in accordance with and meets the requirements of the regulations at 760 CMR 4.16 and 6.09.

Date of certification: 01/15/2021

Annual Plan 2022 Prepared for Submittal to DHCD

Overview and Certification

This Annual Plan (AP) will be reviewed by the Department of Housing and Community Development (DHCD) following the public comment period, the public hearing, and LHA approval.

Capital Improvement Plan (CIP)

Annual Plan

Capital Improvement Plan

DHCD Description of CIPs:

The Capital Improvement Plan (CIP) is a five year plan which identifies capital projects, provides a planning scope, schedule and budget for each capital project and identifies options for financing and implementing the plan. The CIP identifies anticipated spending for each Department of Housing and Community Development (DHCD) fiscal year (July 1 to June 30) based on the project schedules.

Local Housing Authorities (LHAs) receive yearly awards from DHCD (Formula Funding Awards) which they target to their most urgent capital needs in their CIP. They may also receive special awards from DHCD for specific projects which meet specific criteria. Special awards may be given for certain emergency, regulation compliance, energy and water conservation, and other projects. The first three years of the CIP are based on actual awards made to the LHA, while years four and five are based on estimated planning amounts, not actual awards.

LHAs may sometimes secure other sources of funding and assistance that you will note in their CIP, such as: Community Preservation Act (CPA) funding, Community Development Block Grant (CDBG) funding, Local Affordable Housing Trust Funds (AHTF), HOME grants, income from leasing a cell tower on their property, savings from net meter credit contracts with solar developers, utility rebates and contracted work from utility providers, and Sheriff's Department work crews. However, not all of these funding sources are available every year, or in all communities.

The CIP includes the following parts:

- A table of available funding sources and amounts
- A list of planned capital projects showing spending per fiscal year
- A table showing special awards and other funding for targeted projects, if any, which supplements Formula Funding awarded to the LHA
- A 'narrative' with a variety of additional information.

Capital Improvement Plan (CIP)

Aggregate Funding Available for Projects in the First Three Years of the CIP:

Category of Funds	Allocation	Planned Spending	Description
Balance of Formula Funding (FF)	\$1,810,301.15	Spending	Total of all FF awards minus prior FF spending
LHA Emergency Reserve	\$271,545.17		Amount to reserve for emergencies
Net FF Funds (First 3 Years of the CIP)	\$1,538,755.98	\$1,675,447.71	Funds to plan & amount actually planned in the first 3 years of the CIP
ADA Set-aside	\$28,656.50	\$28,300.00	Accessibility projects
DMH Set-aside	\$0.00	\$0.00	Dept. of Mental Health facility
DDS Set-aside	\$0.00	\$0.00	Dept. of Developmental Services facility
Unrestricted Formula Funding (FF)	\$1,510,099.48	\$1,647,147.71	Funds awarded by DHCD to be used on projects selected by the LHA and approved by DHCD.
Special DHCD Funding	\$114,558.62	\$114,558.62	Targeted awards from DHCD
Community Development Block Grant (CDBG) Funds	\$0.00	\$0.00	Federal funds awarded by a city or town for specific projects.
Community Preservation Act (CPA) Funds	\$69,984.38	\$69,984.38	Community Preservation Act funds awarded by a city of town for specific projects.
Operating Reserve(OR) Funds	\$0.00	\$0.00	Funds from the LHA's operating budget.
Other Funds	\$8,600.00	\$8,600.00	Funds other than those in the above categories. See explanation below.
Total funds and planned spending	\$1,731,898.97	\$1,868,590.71	Total of all anticipated funding available for planned projects and the total of planned spending.

Additional notes about funding:

We have been awarded \$80,000 from Community Preservation Act (CPA) for siding at our Family handicapped barrier-free housing complex.

Capital Improvement Plan (CIP)

CIP Definitions:

ADA Set-aside is funding allocated within the Formula Funding (FF) for use on projects that improve accessibility for people with disabilities. 10% of FF awards are designated for this purpose.

Available State Bond Funding is the amount of State Bond Funding available to the LHA for the first three years of the CIP. It is calculated by totaling all of FF and Special Awards granted to the LHA through the end of the third year of the plan and subtracting the amount of these funds spent prior to July 1 of the first year of the plan.

Amount spent prior to the plan is the total amount of Formula Funding (FF) and Special Awards spent prior to July 1 of the first year of the plan.

Capital project is a project that adds significant value to an asset or replaces building systems or components. Project cost must be greater than \$1000.

CDBG stands for Community Development Block Grant, a potential source of project funds.

CPA stands for Community Preservation Act, a potential source of project funds.

CapHub Project Number is the number given to projects entered into DHCD's project management system known as CapHub.

DMH Set-aside is funding allocated within the Formula Funding (FF) for use on facilities leased to the Department of Mental Health (DMH) program vendors, if any exist at this LHA.

DDS Set-aside is funding allocated within the Formula Funding (FF) for use on facilities leased to the Department of Developmental Services (DDS) program vendors, if any exist at this LHA.

Formula Funding (FF) is an allocation of state bond funds to each LHA according to the condition (needs) of its portfolio in comparison to the entire state-aided public housing portfolio.

Operating Reserve is an account, funded from the LHA operating budget, primarily used for unexpected operating costs, including certain extraordinary maintenance or capital projects.

Other Funds could include other funding by the city or town or from other sources.

Special Awards are DHCD awards targeted to specific projects. Award programs include funds for emergencies beyond what an LHA can fund, for complying with regulatory requirements, for projects that will save water or energy use, and various other programs the department may run from time to time.

Total Cost is the sum of investigation, design, administration, permitting, and construction costs for a project

Unrestricted Formula Funding (FF) is money awarded to the LHA by DHCD under the Formula Funding program other than amounts set aside (restricted) for accessibility improvements or for facilities operated by DMH or DDS.

Annual Plan Capital Improvement Plan (CIP)

Regional Capital Assistance Team

Canton Housing Authority participates in the Regional Capital Assistance Team (RCAT) program and project implementation responsibilities are as follows:

o For projects with construction cost under \$10,000, the LHA has the sole responsibility to initiate, implement and manage the project. RCAT offers technical assistance upon request.

o For projects with construction cost between \$10,000 and \$100,000 the RCAT will have lead responsibility to initiate, implement and manage the project with both DHCD and LHA involvement and oversight throughout the process. For projects in this range, the LHA will work with the RCAT Project Manager who will contact the LHA to initiate projects.

o For projects with construction cost over \$100,000, or projects below that threshold that are complex or have a subsequent phase that exceeds \$100,000 construction cost, DHCD will take the lead and draft a WO or RFS to hire a designer to prepare plans and specs. RCAT will not be involved in the implementation of projects in this range and the LHA will continue to work directly with the DHCD Project Manager and DHCD design staff.

Capital Improvement Plan (CIP)

Cap Hub Project Number	Project Name	Development(s)	Total Cost	Amount Spent Prior to Plan	fy2021 Spent	fy2021 Planned	fy2022	fy2023	fy2024	fy2025
	2008 FF Master CFA	NEWELL S. HAGAN COURT 667-01	\$1,200	\$0	\$0	\$1,200	\$0	\$0	\$0	\$0
	HILAPP 200-1 Kitchen, bath, doors, windows, insulation upgrades	VETERAN HOUSING 200-01	\$2,207,720	\$2,167,648	\$750	\$0	\$0	\$0	\$0	\$0
	FF: Railing Extension	HEMEN WAY	\$3,000	\$0	\$0	\$0	\$0	\$3,000	\$0	\$0
	FF: Emergency Light batteries	HEMEN WAY	\$10,872	\$9,672	\$0	\$0	\$0	\$1,200	\$0	\$0
1	FF: Elevator minor repairs	HEMEN WAY	\$4,000	\$3,111	\$889	\$0	\$0	\$0	\$0	\$0
1	FF: Unit Turnover Pequit St Unit 69	VETERAN HOUSING 200-01	\$8,600	\$0	\$0	\$0	\$0	\$0	\$0	\$0
	FF: Replace asphalt driveway	CONCORD AVENUE	\$14,870	\$0	\$13,670	\$1,200	\$0	\$0	\$0	\$0
	FF: Retaining wall repair	NEWELL S. HAGAN COURT 667-01	\$12,545	\$0	\$0	\$12,545	\$0	\$0	\$0	\$0
1	FF: Kitchen Floor Replaement	JULIUS RUBIN COURT 667-02	\$10,000	\$0	\$1,054	\$8,947	\$0	\$0	\$0	\$0
	FF: Window Replacement	JULIUS RUBIN COURT 667-02	\$18,680	\$18,680	\$0	\$0	\$0	\$0	\$0	\$0
	FF: Asphalt/walkway Repairs	HEMEN WAY	\$165,290	\$19,340	\$7,550	\$115,298	\$23,602	\$0	\$0	\$0
050135	FF: Bath fan replacement	JULIUS RUBIN COURT 667-02	\$186,884	\$17,757	\$0	\$35,718	\$0	\$0	\$0	\$0
050136	FF: ADA Automatic door	BRAYTON CIRCLE 689-01	\$9,927	\$5,291	\$0	\$4,637	\$0	\$0	\$0	\$0

Capital Improvement Plan (CIP)

Cap Hub Project Number	Project Name	Development(s)	Total Cost	Amount Spent Prior to Plan	fy2021 Spent	fy2021 Planned	fy2022	fy2023	fy2024	fy2025
050139	FF: Community room transfer switch	NEWELL S. HAGAN COURT 667-01	\$32,000	\$32,000	\$0	\$0	\$0	\$0	\$0	\$0
050140	FF: Asphalt Walkways Phase 1	NEWELL S. HAGAN COURT 667-01	\$53,720	\$37,447	\$16,274	\$0	\$0	\$0	\$0	\$0
050141	FF: ADA Automatic Door openers	JULIUS RUBIN COURT 667-02	\$10,000	\$0	\$6,399	\$3,602	\$0	\$0	\$0	\$0
050142	FF: Elevator Lobby Window Replacement	HEMENWAY 667-03	\$302,142	\$7,942	\$0	\$294,200	\$0	\$0	\$0	\$0
050143	FF: Window replacement (unit turnover)	JULIUS RUBIN COURT 667-02	\$10,331	\$10,331	\$0	\$0	\$0	\$0	\$0	\$0
050144	FF: Face Board Replacement	BRAYTON CIRCLE 689-01	\$44,133	\$43,908	\$225	\$0	\$0	\$0	\$0	\$0
050145	Basement handrail replacement	VETERAN HOUSING 200-01	\$4,732	\$4,732	\$0	\$0	\$0	\$0	\$0	\$0
050147	VCT replacement, rear hallway entrances	HEMENWAY 667-03	\$11,435	\$0	\$0	\$11,435	\$0	\$0	\$0	\$0
050148	Common hall/stairway heat repair	NEWELL S. HAGAN COURT 667-01	\$13,150	\$0	\$0	\$13,150	\$0	\$0	\$0	\$0
050149	Wood floor refinishing	NEWELL S. HAGAN COURT 667-01	\$17,135	\$16,910	\$225	\$0	\$0	\$0	\$0	\$0

Annual Plan

Capital Improvement Plan (CIP)

Cap Hub Project Number	Project Name	Development(s)	Total Cost	Amount Spent Prior to Plan	fy2021 Spent	fy2021 Planned	fy2022	fy2023	fy2024	fy2025
050150	Window Replacement.at Unit Turnover	NEWELL S. HAGAN COURT 667-01	\$10,000	\$6,260	\$0	\$3,741	\$0	\$0	\$0	\$0
050151	Genarator Transfer Switch	JULIUS RUBIN COURT 667-02	\$42,488	\$3,940	\$0	\$38,548	\$0	\$0	\$0	\$0
050152	Window Replacement.at Unit Turnover	JULIUS RUBIN COURT 667-02	\$10,000	\$6,757	\$0	\$3,244	\$0	\$0	\$0	\$0
050153	Fire Alarm System Upgrade	HEMENWAY 667-03	\$236,435	\$0	\$500	\$0	\$321,933	\$0	\$0	\$0
050154	Window replacement - Hemenway Phase 2	HEMENWAY 667-03	\$104,871	\$0	\$0	\$2,675	\$102,197	\$0	\$0	\$0
050155	Siding Replacement	BRAYTON CIRCLE 689-01	\$183,735	\$520	\$0	\$113,215	\$0	\$0	\$0	\$0
050156	H&S FY20: create new waste water line from basement - Town violation		\$27,500	\$8,746	\$18,755	\$0	\$0	\$0	\$0	\$0
050157	FF: Termite Damage Repairs	HEMENWAY 667-03	\$120,000	\$0	\$0	\$11,050	\$108,950	\$0	\$0	\$0
050158	CR Request for Asbestos Abatement	HEMENWAY 667-03	\$5,939	\$0	\$4,200	\$1,739	\$0	\$0	\$0	\$0
050159	Emergency Roof Replacement	NEWELL S. HAGAN COURT 667-01	\$32,585	\$0	\$0	\$5,921	\$26,665	\$0	\$0	\$0
•	Kitchen Cabinets and Counter replacement	NEWELL S. HAGAN COURT 667-01	\$245,492	\$0	\$0	\$0	\$0	\$0	\$0	\$20,620

Capital Improvement Plan (CIP)

Cap Hub Project Number	Project Name	Development(s)	Total Cost	Amount Spent Prior to Plan	fy2021 Spent	fy2021 Planned	fy2022	fy2023	fy2024	fy2025
•	Roofing Systems & Trims Replacement	NEWELL S. HAGAN COURT 667-01	\$196,088	\$0	\$0	\$196,088	\$0	\$0	\$0	\$0
•	Window Replacement - Hemenway Phase 3	HEMENWAY 667-03	\$105,443	\$0	\$0	\$0	\$0	\$0	\$105,443	\$0
•	Window Replacement Hemenway Phase 4	HEMENWAY 667-03	\$112,103	\$0	\$0	\$0	\$0	\$0	\$112,103	\$0
•	Metal Column Repairs	HEMENWAY 667-03	\$150,000	\$0	\$0	\$0	\$0	\$0	\$0	\$17,164
•	Partial bath modernization	NEWELL S. HAGAN COURT 667-01	\$53,819	\$0	\$0	\$0	\$0	\$0	\$53,819	\$0
•	Exterior metal stairway replacement - bldg 1, 2, 3	NEWELL S. HAGAN COURT 667-01	\$158,958	\$0	\$0	\$90,854	\$68,105	\$0	\$0	\$0
•	Water gate valve replacements	JULIUS RUBIN COURT 667-02	\$54,469	\$0	\$0	\$0	\$0	\$0	\$0	\$54,469
•	Waste pipe replacement	JULIUS RUBIN COURT 667-02	\$59,467	\$0	\$0	\$0	\$0	\$0	\$0	\$39,311
•	Kitchen GFCI upgrade	JULIUS RUBIN COURT 667-02	\$105,000	\$0	\$0	\$0	\$0	\$0	\$105,000	\$0
•	Common Hallway Flooring Replacement.	JULIUS RUBIN COURT 667-02	\$110,127	\$0	\$0	\$0	\$0	\$0	\$110,127	\$0
•	Water filter installation	HEMENWAY 667-03	\$6,203	\$0	\$0	\$0	\$0	\$0	\$6,203	\$0

Capital Improvement Plan (CIP)

Cap Hub Project Number	Project Name	Development(s)	Total Cost	Amount Spent Prior to Plan	fy2021 Spent	fy2021 Planned	fy2022	fy2023	fy2024	fy2025
•	Baseboard heat panel - Unit Front Hall.	BRAYTON CIRCLE 689-01	\$58,750	\$0	\$0	\$0	\$0	\$0	\$58,750	\$0
•	Exterior Door Replacement	BRAYTON CIRCLE 689-01	\$128,783	\$0	\$0	\$0	\$0	\$0	\$0	\$46,372
•	Building Envelope Upgrades - 27 Howard St.	CONCORD AVENUE 705	\$120,192	\$0	\$0	\$0	\$0	\$0	\$120,192	\$0
TOTALS			\$5,590,808	\$2,420,986	\$70,489	\$969,001	\$651,451	\$4,200	\$671,637	\$177,934

Capital Improvement Plan (CIP)

FUNDS IN ADDITION TO ANNUAL FORMULA FUNDING AWARD

Cap Hub	Project Name	DHCD Special		Special DHC	D Awards			Other	Funding	
Project Number		Award Comment	Emergency	Compliance	Sustain-	Special	CDBG	СРА	Operating	Other
			Reserve	Reserve	ability	Awards			Reserve	Funds
050109	HILAPP 200-1	asbestos and lead	\$0	\$150,335	\$0	\$2,107,178	\$0	\$0	\$0	\$-49,793
	Kitchen, bath,	removal								
	doors, windows,									
	insulation									
	upgrades									
050119	FF: Unit Turnover		\$0	\$0	\$0	\$0	\$0	\$0	\$0	\$8,600
	Pequit St Unit 69									
050135	FF: Bath fan		\$0	\$0	\$0	\$0	\$0	\$80,000	\$0	\$0
	replacement									
050155	Siding		\$0	\$0	\$0	\$0	\$0	\$70,000	\$0	\$0
	Replacement									
050156	H&S FY20: create	H&S FY20: create	\$0	\$0	\$0	\$27,500	\$0	\$0	\$0	\$0
	new waste water	new waste water								
	line from	line from								
	basement - Town	basement - Town								
	violation	violation								
050158	CR Request for	asbestos flooring	\$0	\$5,939	\$0	\$0	\$0	\$0	\$0	\$0
	Asbestos	removal								
	Abatement									
TOTALS			\$0	\$156,274	\$0	\$2,134,678	\$0	\$150,000	\$0	\$-41,193

Capital Improvement Plan (CIP) Narrative

Including Requests to DHCD & Supporting Statements

1. Request for increased spending flexibility.

DHCD designates a spending target (cap share) and an allowable spending range for each year of the CIP. A Housing Authority may request to shift the cap shares of the first three years in order to increase scheduling flexibility. A CIP utilizing this flexibility is called an Alternate CIP. The total spending over three years and over five years must continue to meet the limits set by DHCD. DHCD will approve an Alternate CIP only with acceptable justification and only if funding is available.

Canton Housing Authority has submitted an Alternate CIP with the following justification:

- Projected spending on projects currently in bidding or construction exceeds Cap Share in one or more years of the CIP.
- We have urgent projects that require excess spending in year 1 or 2.

Projected spending on projects currently in bidding or construction exceeds Cap Share in one or more years of the CIP. Also, LHA have urgent projects that require excess spending in year 1.

2. Request for additional funding.

A Housing Authority may request additional funding from DHCD for projects that qualify as emergencies, required legal compliance upgrades, or sustainability improvements.

Canton Housing Authority has not requested additional funding.

3. Overall goals of the Housing Authority's CIP

The Overall goal of Canton HA 2021 CIP is to maintain the house stock for the safety and security of our tenants. The projects chosen in this CIP include window projects, metal stairways, roofs and an alarm system upgrade. All to better the quality of life of our tenants.

4. Changes from the Housing Authority's previous CIP

Every new CIP differs from the previous CIP because projects have been completed and a new year has been added with new projects. These changes and other significant changes to the content of the CIP are highlighted below:

We have several new high priority projects since the last CIP.

5. Requirements of previous CIP approval

There were no special conditions attached to the approval of our previous CIP.

Annual Plan Capital Improvement Plan

Prepared for Submittal to DHCD

6. Quarterly capital reports

Our most recent quarterly capital report (form 80 and 90) was submitted on 08/31/2020.

7. Capital Planning System (CPS) updates

Our CPS facility data has been updated with current condition information, including changes resulting from projects completed in the past year, as of 09/25/2020.

8. Project priorities

All the projects in our CIP are high priority (Priority 1 and 2 projects).

9. High priority deficiencies

We have included all of our high priority (CPS priority 1 and 2) projects in our CIP.

10. Accessibility

We are not aware of any accessibility deficiencies in our portfolio.

11. Special needs development

Canton Housing Authority does not have a special needs (167 or 689 programs) development.

12. Energy and water consumption

Our 12 most recent monthly energy reports are for months 9/2019 to 9/2020.

The following table lists the DHCD thresholds for Per Unit Monthly (PUM) expense for electricity, natural gas, oil, and water use and the developments at the Housing Authority that have expenses in excess of the thresholds, if any.

	Electric PUM > Threshold	Gas PUM > Threshold	Oil PUM > Threshold	Water PUM > Threshold
Threshold PUM:	\$100	\$80	\$50	\$60
	667-01	689-01		200-01
	667-02			705-01
				705-02

We have projects in our CIP to replace windows at 667-1 and 667-2 developments at Unit Turnover. Also, roofs at 667-1.

Annual Plan Capital Improvement Plan

Prepared for Submittal to

DHCD

13. Energy or water saving initiatives

Canton Housing Authority is currently pursuing energy or water-saving audits or grants as noted LEAN has recently evaluated our energy saving needs an done a couple projects such as insulatio sealing and exterior light replacement.

14. Vacancy rate

Our unadjusted vacancy rate reported to DHCD is as follows. (The unadjusted vacancy rate captured in these figures is the percentage of ALL housing units that are vacant, including both offline units being used for other purposes and units with DHCD vacancy waivers.)

1% c. 667 (DHCD Goal 2%)

8% c. 200 (DHCD Goal 2%)

0% c. 705 (DHCD Goal 2%)

Canton Housing Authority will address the excess vacancies in the following manner: Some units were taken off line due to MOD projects. Those projects have now been completed and the vacancy rate will be within state goal.

15. Vacancies

Canton Housing Authority has no units listed as vacant, proposed to be vacant, or at risk of becoming vacant.

Maintenance and Repair Plan

Maintenance Objective

The goal of good property maintenance at a public housing authority is to serve the residents by assuring that the homes in which they live are decent, safe, and sanitary.

About This Maintenance and Repair Plan

This Maintenance & Repair Plan consists of several subsections describing maintenance systems followed by charts showing typical preventive maintenance, routine maintenance, and unit inspection tasks and schedules. These subsections are:

- a. Classification and Prioritization of Maintenance Tasks Defines and prioritizes types of work to be accomplished by maintenance staff and vendors. Explains how the housing authority is expected to respond to work orders (tasks or requests) based on the work order classification.
- b. **Emergency Response System** Defines what constitutes an emergency and how to notify staff of an emergency.
- c. **Normal Maintenance Response System** How to contact the maintenance staff for a non-emergency request.
- d. **Work Order Management** Description of the housing authority's system for managing work orders (tasks and requests).
- e. **Maintenance Plan Narrative & Policy Statement** Self-assessment, basic information, and goals for the coming year, along with a description of the housing authority's maintenance program.
- f. **Preventive Maintenance Schedule** A listing and schedule of tasks designed to keep systems and equipment operating properly, to extend the life these systems and equipment, and to avoid unexpected breakdowns.
- g. **Routine Maintenance Schedule** A listing and schedule of ordinary maintenance tasks such as mopping, mowing, raking, and trash collection required to keep the facilities in good condition.
- h. **Unit Inspections** Scheduling of annual unit inspections.

Classification and Prioritization of Maintenance Tasks

Maintenance items are tracked as "work orders" and are classified in the following categories. They are prioritized in the order listed. The following classifications and prioritization are required by the Department of Housing and Community Development (DHCD).

- I. **Emergencies** Emergencies are only those conditions which are **immediately threatening** to the life or safety of our residents, staff, or structures.
 - Goal: initiated with 24 to 48 hours.
- II. Vacancy Refurbishment Work necessary to make empty units ready for new tenants.
 - After emergencies, the refurbishment of vacancies for immediate re-occupancy
 has the highest priority for staff assignments. Everyday a unit is vacant is a day of
 lost rent.
 - Goal: vacancy work orders are completed within 30 calendar days or if not completed within that timeframe, LHA has a waiver.
- III. **Preventive Maintenance** Work which must be done to **preserve and extend the useful life** of various elements of your physical property and avoid emergency situations.
 - A thorough Preventive Maintenance Program and Schedule that deals with all elements of the physical property is provided later in the document.
 - The Preventive Maintenance Program is reviewed and updated annually and as new systems and facilities are installed.
- IV. Programmed Maintenance Work which is important and is completed to the greatest extent possible within time and budget constraints. Programmed maintenance is grouped and scheduled to make its completion as efficient as possible. Sources of programmed maintenance include:
 - Routine Work includes those tasks that need to be done on a regular basis to keep our physical property in good shape. (Mopping, Mowing, Raking, Trash, etc.)
 - Inspections are the other source of programmed maintenance.
 - o Inspections are visual and operational examinations of parts of our property to determine their condition.
 - o All dwelling units, buildings and sites must be inspected at least annually.
 - O Goal: Inspection-generated work orders are completed within 30 calendar days from the date of inspection, OR if cannot be completed within 30 calendar days, are added to the Deferred Maintenance Plan or the Capital Improvement Plan in the case of qualifying capital repairs (unless health/safety issue).
- V. **Requested Maintenance** Work which is requested by residents or others, does not fall into any category above, and should be accomplished as time and funds are available.
 - Requests from residents or others for maintenance work which does not fall into one of the other categories has the lowest priority for staff assignment.
 - Goal: Requested work orders are completed in 14 calendar days from the date
 of tenant request or if not completed within that timeframe (and not a health or
 safety issue), the task is added and completed in a timely manner as a part of
 the Deferred Maintenance Plan and/or CIP.

Emergency Request System

For emergency requests call the numbers listed here. Qualifying emergency work requests are listed below.

METHOD	CONTACT INFO.	TIMES
Call Answering Service	781-828-5144	Non-business hours
Call LHA at Phone Number	781-828-5144	M-F 8:00AM - 4:00PM

List of Emergencies - Emergencies are those conditions which are immediately threatening to the life or safety of our residents, staff, or structures. The following is a list of typical conditions that warrant an emergency response. If there is an emergency condition whether or not enumerated on this list please notify the office or answering service at the numbers listed above. If you have any questions regarding this list or other matters that may constitute an emergency, please contact the Canton Housing Authority main office.

QUALIFYING EMERGENCY WORK REQUESTS
Fires of any kind (Call 911)
Gas leaks/ Gas odor (Call 911)
No electric power in unit
Electrical hazards, sparking outlets
Broken water pipes, flood
No water/ unsafe water
Sewer or toilet blockage
Roof leak
Lock outs
Door or window lock failure
No heat
No hot water
Snow or ice hazard condition
Dangerous structural defects
Inoperable smoke/CO detectors, beeping or chirping
Elevator stoppage or entrapment
Inoperative Refrigerator

Normal Maintenance Request Process

Make normal (non-emergency) maintenance requests using the following methods:

METHOD	CONTACT INFO.	TIMES
Text Phone Number		
Call Answering Service	781-828-5144	Non-business hours
Call Housing Authority Office	781-828-5144	M-F 8:00AM - 4:00PM
Submit Online at Website		
Email to Following Email		
Other		

Work Order Management

A. DHCD review of this housing authority's operations shows that the authority uses the following system for tracking work orders:

Type of work order system:

Work order classification used:

Emergency	
Vacancy	
Preventative	
Maintenance	
Routine	
Inspections	
Tenant Requests	·

B. We also track deferred maintenance tasks in our work order system.

C. Our work order process includes the following steps:

Step	Description	Checked steps are used by LHA
1	Maintenance Request taken/submitted per the standard procedures listed above for the Emergency Request System and the Normal Maintenance Request Process.	✓
2	Maintenance Requests logged into the work system	\checkmark
3	Work Orders generated	\checkmark
4	Work Orders assigned	√
5	Work Orders tracked	\checkmark
6	Work Orders completed/closed out	✓
7	Maintenance Reports or Lists generated	\checkmark

D. Additional comments by the LHA regarding work order management:

We use PHA Network for Work Orders, all types.

Maintenance Plan Narrative

Following are Canton Housing Authority's answers to questions posed by DHCD.

- A. Narrative Question #1: How would you assess your Maintenance Operations based on feedback you've received from staff, tenants, DHCD's Performance Management Review (PMR) & Agreed Upon Procedures (AUP), and any other sources?
 - Our maintenance staff is reported to be prompt, professional and friendly. They are well-known to the tenants and have been employed at Canton HA for many years.
- B. Narrative Question #2: What changes have you made to maintenance operations in the past year?
 - We have instituted a quick-scan color coded work order system (red for emergency, etc.) to help identify the most urgent work order requests.
- C. Narrative Question #3: What are your maintenance goals for this coming year?
 - We are looking at impending retirement of some of our key maintenance staff within the next few years, so we are looking to hire and train new staff members to seamlessly transition when needed.

D. Maintenance Budget Summary

The budget numbers shown below are for the consolidated budget only. They do not include values from supplemental budgets, if any.

	Total Regular Maintenance Budget	Extraordinary Maintenance Budget
Last Fiscal Year Budget	\$358,992.00	\$43,000.00
Last Fiscal Year Actual Spending	\$390,664.00	\$66,443.00
Current Fiscal Year Budget	\$388,783.00	\$73,000.00

E. Unit Turnover Summary

# Turnovers Last Fiscal Year	32
Average time from date vacated to	
make Unit "Maintenance Ready"	95 days
Average time from date vacated to	
lease up of unit	100 days

Attachments

These items have been prepared by the Canton Housing Authority and appear on the following pages:

<u>Preventive Maintenance Schedule</u> - a table of preventive maintenance items showing specific tasks, who is responsible (staff or vendor), and the month(s) they are scheduled

<u>Deferred Maintenance Schedule</u> - a table of maintenance items which have been deferred due to lack of resources.

Prev	<mark>entive Maint</mark>	<mark>enance</mark>	Sch	dule	and	Che	cklis	it						
LHA NAME: CANTON HA														
Buildings & Grounds Preventive Main	tenance													
Building Envelope														
TASK	Frequency	Ву	Jan	Feb	Mar	Apr	May	Jun	Jul	Aug	Sep	Oct	Nov	Dec
FLAT ROOF - Clear drains/scuppers, debris	Annually	Staff / Vendor											Х	
Check cracks, water pooling, leaks, flashing	Annually	Staff				Χ								
Reseal Joints	Every 5yrs	Vendor					Χ							
SLOPED ROOF - Remove moss, clear debris from gutters/downspouts	Annually	Staff / Vendor										Х		
Recaulk roof flashing	Every 2 Yrs / As Needed	Staff / Vendor				Х								
WALLS - Repair mortar joints, Replace Bricks (as needed)	Annually / As Needed	Staff / Vendor					Х							
WINDOWS - Wash, re-caulk if needed	Annually / As Needed	Staff / Vendor				х								
DOORS - Wash, check weather stripping, re-paint as needed	Annually / As Needed	Staff						Х						
DECKS, EXT STAIRS - Wash	Annually	Staff			Х									
FOUNDATION - Check cracks, vent covers	Annually	Staff							Χ					·
EXTERIOR SURFACES, FIXTURES - Refinish	Every 10yrs	Staff / Vendor												
Building Interior														
WOOD FLOORS - Refinish, polish	As Needed	Staff												<u></u>
VINYL FLOORS - Refinish, polish CEILINGS - Refinish	As Needed As Needed	Staff Staff /												
WALLS - Refinish	As Needed	Vendor Staff /												
WALLS - Recaulk (kitchen and bath)	As Needed	Vendor Staff /	1											
FLOORS - Professionally clean common area	Annually	Vendor				Х								
WALLS - Wash off hand prints and dirt in high	As Needed	Staff												
Pest Control														
PEST CONTROL - Notify residents, Apply Chemicals	Monthly / As Needed	Vendor	Х	Χ	Х	Χ	Χ	Χ	Χ	Х	Х	Χ	Χ	Х

Prev	entive Maint	enance	Sche	dule	and	Che	cklis	st						
LHA NAME: CANTON HA														
Common Kitchen, Laundry														
KITCHEN - Clean Range, Microwave, Refrigerator	Annually	Staff									Х			
LAUNDRY - Wipe surfaces, empty trash, mop floor, clean behind machines, check lint traps and clean as needed		Staff	Х	Х	Х	Х	Х	Х	Х	Х	Х	Х	X	Х
LAUNDRY - Professionally clean dryer vents	Annually	Vendor									Χ			

Prev	<mark>entive Maint</mark>	<mark>enance</mark>	Sch	dule	and	Che	cklis	st						
LHA NAME: CANTON HA														
Buildings & Grounds Preventive Main	tenance													
TASK	Frequency	Ву	Jan	Feb	Mar	Apr	May	Jun	Jul	Aug	Sep	Oct	Nov	Dec
Trash / Recycling Room														
Clean, mop floor, wash out containers	Monthly	Staff	Х	Χ	Χ	Χ	Χ	Χ	Χ	Χ	Χ	Χ	Χ	Χ
Cans (Trash / Recycle) - Regualr pickup	Bi-Weekly / Weekly	Staff	Х	Х	Х	Х	Х	Х	Х	Х	Х	Х	Х	Х
Landscaping														
Aerate lawn/overseed/top dress with compost	Annually	Staff				Χ								
Mulch landscape beds	Annually	Staff				Χ								
Shrubs, Trees (remove broken, dead, deformed branches)	As Needed	Staff			Х							Х		
Remove weeds (don't let weeds go to seed)	As Needed	Staff												
Protect Shrubs (winter)	Seasonally												Χ	
Pest / Disease - Monitor, Integrated Pest Mgmt	·													
& Natural Gardening. DON'T use products	Monthly	Vendor				Х	Х	Χ	Χ	Χ	Χ	Χ		
harmful to environment	·													
Watering/Irrigation - soak (dry out before watering again)	As Needed	Staff								Х				
Grounds														
Signage - inspect, clean, repair as needed	As Needed	Staff			Χ						Х			
Walks, Paving, Curbs - monitor, clean, repair as needed	Monthly	Staff	Х	Х	х	Х	Х	Х	Χ	Х	Х	Х	Х	Х
Parking Lot - Monitor condition, clean and reseal as needed	Annually	Staff / Vendor		_				_	_		Х	_	_	
Fence - monitor condition, clean and repaint as needed	Annually	Staff					Х							

Prev	entive Maint	enance	Sch	edule	and	Che	cklis	st						
LHA NAME: CANTON HA														
Mechanical, Electrical Systems Preve	entive Mainter	nance												
HVAC (Heating, Ventilation, Air Conditioning)														
TASK	Frequency	Ву	Jan	Feb	Mar	Apr	May	Jun	Jul	Aug	Sep	Oct	Nov	Dec
FURNACE, AHU - Filter Changing / Cleaning, Service	Annually	Staff / Vendor									Х			
FCU, Window AC Filters, Duct Cleaning - Clean, Replace as needed	Bi-Annually	Staff					Х						Х	
Water system														
Test / Check Water Temperatures	At Inspections	Staff	Х	Х	Х	Х	Х	Х	Х	Х	Х	Х	Х	Х
Lubricate valves and pumps	Bi-Annually	Vendor	<u> </u>	 ^	 ^	 ^`	X	- ` `		<u> </u>	<u> </u>	X		- ^ -
Clean, Test integrity, Change Washers	Annually	Staff / Vendor									х			
Test pressure	Annually	Staff						Χ						
Plumbing														
Toilets - check for leaks, running water	At Inspections	Staff	Х	Х	Х	Х	Х	Х	Х	Х	Х	Х	Х	Х
Faucets and shut-offs - check for leaks, drips	Annually	Staff						Х						
Boilers/HW Tanks - Inspect, service	Bi-Annually	Vendor			Х								Χ	
Pumps - sump pump in basement, confirm operational	Monthly	Staff	Х	Х	Х	Х	х	Х	Х	Х	Х	Х	Х	Х
Fire Sprinklers														
Inspect, Test Backflow	Annually	Vendor						Χ						
Sanitary system														
Clean, Lubricate valves and pumps	Bi-Annually	Vendor					Х					Х		
Replace toilet mechanism	Every 5yrs	Staff / Vendor									Х			
Test system integrity	Annually	Staff / Vendor									Х			
Storm drain system														
Clean, Lubricate valves and pumps	Annually	Staff / Vendor					Х							

Prev	<mark>entive Maint</mark>	<u>enance</u>	Sche	edule	and	l Che	cklis	st							
LHA NAME: CANTON HA															
Test system integrity	Annually	Staff / Vendor									Х				
Electrical system															
Tighten connections in transformers and junctions	As Needed	Vendor	Recommended by DHCD's Handbook.												
Clean, Test	As Needed	Vendor	However, if this was never performed, then it should be performed by licensed EC an infrared test by a Testing Company								C after				
Fire Alarms															
System (Hardwired) - Clean, Test	Quarterly	Vendor			Χ			Χ			Χ			Χ	
Fire Extinguishers - Test, Recharge, Replace (if necessary)	Annually	Vendor							Χ						

Prev	<mark>entive Maint</mark>	enance	Sch	edule	and	Che	cklis	st						
LHA NAME: CANTON HA														
Mechanical, Electrical Systems Preve	entive Mainte	nance												
Generator														
TASK	Frequency	Ву	Jan	Feb	Mar	Apr	May	Jun	Jul	Aug	Sep	Oct	Nov	Dec
Test	n/a	Automatic												
Lubricate	n/a	Vendor												
Small Generators	n/a	Staff												
Emergency Lighting (Not on Generator)														
Recharge batteries	Annually	Staff							Χ					
Test	Quarterly	Staff			Χ			Χ			Χ			Χ
ALL Light Fixtures														
Lighting - clean fixtures, replace lamps as needed	As Needed	Staff												
Elevator system														
Test lights	Monthly	Vendor			Χ			Χ			Χ			Χ
Mechanical - professional service contract	Monthly	Vendor	Χ	Χ	Х	Х	Х	Χ	Χ	Х	Χ	Χ	Χ	Χ

Preventive Maintenance Schedule and Checklist														
LHA NAME: CANTON HA														
Dwelling Unit Preventive Maintenanc	e													
Heat and smoke detectors														
TASK	Frequency	Ву	Jan	Feb	Mar	Apr	May	Jun	Jul	Aug	Sep	Oct	Nov	Dec
Battery Heat / Smoke Detectors - Test, Change batteries	At Inspections		Х	Х	Х	Х	Х	Х	Х	Х	Х	Χ	Х	Χ
Test hardwired detectors (with System)	At Inspections		Χ	Χ	Χ	Χ	Χ	Χ	Χ	Χ	Χ	Χ	Χ	Χ
Pest control														
Notify Residents, Install Chemicals	Monthly / As Needed	Vendor	Х	Х	Х	Х	Х	Х	Х	Х	Х	Х	Х	Х
Floors														
Refinish floors	At Turnover / As Needed													
Ceilings														
Refinish	At Turnover / As Needed													
Walls		•	•											
Refinish	At Turnover / As Needed													
Recaulk (kitchen and bath)	At Turnover / As Needed													
Kitchen fixtures														
KITCHEN - Clean Range, Microwave, Refrigerator	Annually	Resident												
GAS STOVE - Valve and line cleaning	Annually	Vendor									Χ			
UNIT APPLIANCES - clean interior and exterior, vacuum under and behind	Annually	Resident												
HVAC fixtures														
Air Source Heat Pumps - Vacuum, Clean Condenser	Annually	Staff										Χ		
Unit Forced Hot Water - Check for Air locks, Bleed	Annually	Staff / Vendor									Х	Х		
Unit Electrical Baseboard - Vacuum around fins	Annually	Resident										Χ		
Unit Forced Hot Air - Vacuum Vents	Annually	Resident										Χ		
Unit Bathroom Fans - Inspect, Vacuum, Clean covers	Annually	Resident						Χ						

Preventive Maintenance Schedule and Checklist														
LHA NAME: CANTON HA														
Machine Preventive Maintenance														
Automobile														
TASK	Frequency	Ву	Jan	Feb	Mar	Apr	May	Jun	Jul	Aug	Sep	Oct	Nov	Dec
Lubricate, Change Filters	Per Manufacturers Recommendations	Vendor										Χ		
Change tires		Vendor										Χ		
Replace brakes, other fixed life parts	Per Manufacturers Recommendations	Vendor										Х		
Change brushes on sweepers	Annually	Vendor										Χ		
Annual Sticker (Vehicles, Trailers)	Annually (Varies)	Vendor												
Small Engines														
ALL WORK by Service Contract	Per Manufacturers Recommendations	Vendor										Х		
OIL - Check Level , Change, Replace Filter	Per Manufacturers Recommendations	Staff										Х		
Air Filter - Replace Foam/Paper Air cleaner	Per Manufacturers Recommendations (OR Every Season)	Staff										Х		
Replace Spark Plug, In-line Fuel Filter	Per Manufacturers Recommendations (OR Every 100 Hrs)	Staff										Х		
Prep Work Season Start, Season End)	Bi-Annually	Staff			Х							Х		
Snow Removal and Sanding Equipment	Annually											Χ		

Canton HA Deferred Work Orders

WO number	Date Request	Work Request	Status	Priority	Туре	Location Type	Dev ID
1310	6/20/2018	Sun room ceiling peeling.	Deferred	Normal	Request	Housing Unit	667-3
1320	6/20/2018	Bathroom floor - tiles split/cracked	Deferred	Normal	Request	Housing Unit	667-2
1322	6/20/2018	Storage door frame rotted, needs to be repaired.	Deferred	Normal	Request	Housing Unit	705-2
1360	6/27/2018	Living rm. plate cover missing.	Deferred	Normal	Request	Housing Unit	689
1758	10/12/2018	Kitchen cabinet door missing. Living room walls have 2 big holes. Bathroom ceiling dirty, walls need to be patched. Needs yard work.	Deferred	Normal	Request	Housing Unit	705-1
1763	10/18/2018	replace bath tiles now covered in plactic	Deferred	Normal	Request	Housing Unit	667-1
1866	11/14/2018	Water stain @ back door. Water stain @ bedroom #2 ceiling	Deferred	Normal	Request	Housing Unit	705-1
2040	1/30/2019	Kitchen ceiling peeling.	Deferred	Normal	Request	Housing Unit	689
2057	1/30/2019	Bathroom needs new floor.	Deferred	Normal	Request	Housing Unit	667-2
2097	2/13/2019	Kitchen ceiling needs painting. Needs new kitchen counter. Living room ceiling needs painting.	Deferred	Normal	Request	Housing Unit	689
2153	3/14/2019	Bathroom floor needs to be replaced	Deferred	Normal	Request	Housing Unit	667-2
3052	10/21/2019	MAIN LOBBY WINDOW IN BUILDING B/FRAME IS ROTTING OUT/SEE WO #2837	Deferred	Normal	Request	General/Common Area	667-2
3132	1/2/2020	tiles around bath are loose/see wo #3077	Deferred	Normal	Request	Housing Unit	667-2
3408	5/18/2020	Every window caulking coming away from building including basement window	Deferred	Normal	Request	Housing Unit	200
3410	5/18/2020	radiators are cold	Deferred	Normal	Request	Housing Unit	667-1
3419	5/18/2020	stove needs repairs	Deferred	Normal	Request	Housing Unit	667-3
3420	5/18/2020	medicine cabinet to be replaced	Deferred	Normal	Request	Housing Unit	667-1
3425	5/18/2020	bannisters on first and second floor are loose/post came out when she grabbed the bannister	Deferred	Normal	Request	Housing Unit	200
3438	5/20/2020	bedroom #3/no shade & rip in screen Bedroom #1/needs bulb in fan light	Deferred	Normal	Request	Housing Unit	200
3439	5/20/2020	bedroom #2/needs closet/entry doors bedroom #3/damaged needs knob bathroom#1/door damaged and needs knob hallway/needs doorknob	Deferred	Normal	Request	Housing Unit	200
3440	5/20/2020	needs new kitchen floor	Deferred	Normal	-	Housing Unit	200
3441	5/20/2020	stove missing drawer	Deferred	Normal	Request	Housing Unit	200

Canton HA Deferred Work Orders

WO number	Date Request	Work Request	Status	Priority	Туре	Location Type	Dev ID
3444	5/20/2020	stairs and hallway needs 3 new treads.	Deferred	Normal	Request	Housing Unit	200
3507	6/10/2020	NEEDS NEED BATHROOM DOOR/TEMP FIX DONE 10/23/2018	Deferred	Normal	Request	Housing Unit	689
3508	6/10/2020	Tenant needs another grab bar installed in the tub. Also there has been tiles missing for quite sometime, can this project be completed???	Deferred	Normal	Request	Housing Unit	667-1
3514	6/11/2020	needs need window	Deferred	Normal	Request	Housing Unit	667-3
3874	8/26/2020	kitchen counter burnt/lifting up/old work order #1321	Deferred	Normal	Request	Housing Unit	667-2
4111	10/22/2020	request for back door screen/tenant will pay for it	Deferred	Normal	Request	Housing Unit	689
4114	10/22/2020	original WO#4091 Bathroom ceiling has water stain	Deferred	Normal	Request	Housing Unit	667-2
4115	10/22/2020	siding/rotten wood at entrance/CAPITAL PROJECT 2020 VARIEKA	Deferred	Normal	Request	Housing Unit	689

Annual Plan 2022 Annual Operating Budget

Operating Budget

The tables on the following pages show the approved budget and actual income and spending per budget account (row) for the fiscal year ending 03/31/2020. It also shows the approved budget for the current year (2021) if there is one, and the percent change from last year's spending to this year's approved budget. The final column shows the current approved amount for each account divided by the number of housing units and by 12 months to show the amount per unit per month (PUM). The chart does not show a draft budget for the coming fiscal year as that will typically be developed in the final month of the fiscal year.

The budget format and accounts are mandated by the Department of Housing and Community Development (DHCD). For a better understanding of the accounts and discussion of special situations see the notes following the budget tables and the "Definitions of Accounts" at the end of this section.

The LHA maintains a consolidated budget (400-1) for all state-aided 667 (Elderly), 200 (family), and 705 (scattered site family) developments owned by the LHA. It does not maintain separate budgets for each development.

Operating Reserve

The LHA's operating reserve is the amount of funds that an LHA sets aside to sustain itself during lean years, or to remedy urgent health and safety concern or address deferred maintenance items. In addition, while DHCD approves a fixed non-utility operating budget level for every LHA (called the Allowable Non-Utility Expense Level, or ANUEL), LHAs can propose a budget that exceeds that level, with the additional cost to be funded from the Operating Reserve, as long as the reserve will still remain above the minimum threshold set by DHCD.

DHCD defines a full (100%) Operating Reserve (OR) amount to be equal to one-half of the previous year's operating expenses and requires LHAs to maintain a minimum OR of 35% of this amount to cover any unplanned but urgent needs that may arise during the year and that can't be funded by the operating budget. If the reserve is between 20% and 35% of the full level, the LHA must obtain prior written approval from DHCD to spend reserve funds, unless the expense is to resolve a health and safety issue. If the reserve is below the 20% level, the LHA can only spend OR funds on health and safety issues. In both cases, the LHA should address the health and safety issue immediately but must retroactively inform DHCD and obtain its approval.

The Canton Housing Authority operating reserve at the end of fiscal year 2020 was \$383,302.00, which is 54.4% of the full reserve amount defined above.

Annual Plan 2022 Annual Operating Budget

Consolidated Budget (400-1) for all state-aided 667 (Elderly), 200 (family), and 705 (scattered site family) developments owned by Canton Housing Authority.

		owned by C	anton Housing Au	uthority.		
REVENUE						
						2021
		2020	2020 Actual	2021	% Change	Dollars
		Approved	Amounts	Approved	from 2020	Budgeted
Account		Revenue	Received	Revenue	Actual to	per Unit per
Number	Account Class	Budget		Budget	2021 Budget	Month
3110	Shelter Rent - Tenants	\$1,187,760.00	\$1,208,600.00	\$1,200,000.00	-0.7%	\$401.61
3111	Shelter Rent - Tenants -	\$0.00	\$0.00	\$0.00	0%	\$0.00
	Fraud/Retroactive					
3115	Shelter Rent - Federal Section 8	\$0.00	\$0.00	\$0.00	0%	\$0.00
3190	Nondwelling Rentals	\$0.00	\$0.00	\$0.00	0%	\$0.00
3400	Administrative Fee - MRVP	\$0.00	\$0.00	\$0.00	0%	\$0.00
3610	Interest on Investments -	\$500.00	\$526.00	\$500.00	-4.9%	\$0.17
	Unrestricted					
3611	Interest on Investments - Restricted	\$0.00	\$0.00	\$0.00	0%	\$0.00
3690	Other Revenue	\$14,000.00	\$13,530.00	\$14,000.00	3.5%	\$4.69
3691	Other Revenue - Retained	\$69,418.00	\$77,908.00	\$84,000.00	7.8%	\$28.11
3692	Other Revenue - Operating Reserves	\$0.00	\$0.00	\$0.00	0%	\$0.00
3693	Other Revenue - Energy Net Meter	\$0.00	\$0.00	\$0.00	0%	\$0.00
3801	Operating Subsidy - DHCD (4001)	\$146,507.00	\$106,624.00	\$295,244.00	176.9%	\$98.81
3802	Operating Subsidy - MRVP Landlords	\$0.00	\$0.00	\$0.00	0%	\$0.00
3803	Restricted Grants Received	\$0.00	\$0.00	\$0.00	0%	\$0.00
3920	Gain/Loss From Sale/Disp. of Prop.	\$0.00	\$0.00	\$0.00	0%	\$0.00
3000	TOTAL REVENUE	\$1,418,185.00	\$1,407,188.00	\$1,593,744.00	13.3%	\$533.38

Annual Operating Budget

Consolidated Budget (400-1) for all state-aided 667 (Elderly), 200 (family), and 705 (scattered site family) developments owned by Canton Housing Authority.

owned by Canton Housing Additiontly.										
EXPENSES										
Account Number	Account Class	2020 Approved Expense Budget	2020 Actual Amounts Spent	2021 Approved Expense Budget	% Change from 2020 Actual to 2021 Budget.	2021 Dollars Budgeted per Unit per Month				
4110	Administrative Salaries	\$191,955.00	\$172,712.00	\$211,256.00	22.3%	\$70.70				
4120	Compensated Absences	\$0.00	\$12,107.00	\$0.00	-100%	\$0.00				
4130	Legal	\$1,500.00	\$975.00	\$1,500.00	53.8%	\$0.50				
4140	Members Compensation	\$3,500.00	\$3,500.00	\$3,500.00	0%	\$1.17				
4150	Travel & Related Expenses	\$4,300.00	\$1,279.00	\$4,300.00	236.2%	\$1.44				
4170	Accounting Services	\$10,320.00	\$10,320.00	\$10,800.00	4.7%	\$3.61				
4171	Audit Costs	\$4,200.00	\$4,411.00	\$4,200.00	-4.8%	\$1.41				
4180	Penalties & Interest	\$0.00	\$0.00	\$0.00	0%	\$0.00				
4190	Administrative Other	\$30,000.00	\$34,696.00	\$40,000.00	15.3%	\$13.39				
4191	Tenant Organization	\$0.00	\$0.00	\$0.00	0%	\$0.00				
4100	TOTAL ADMINISTRATION	\$245,775.00	\$240,000.00	\$275,556.00	14.8%	\$92.22				
4310	Water	\$140,000.00	\$129,777.00	\$147,000.00	13.3%	\$49.20				
4320	Electricity	\$290,000.00	\$281,357.00	\$300,000.00	6.6%	\$100.40				
4330	Gas	\$37,000.00	\$36,379.00	\$40,000.00	10%	\$13.39				
4340	Fuel	\$0.00	\$0.00	\$0.00	0%	\$0.00				
4360	Net Meter Utility Debit/Energy Conservation	\$0.00	\$0.00	\$0.00	0%	\$0.00				
4390	Other	\$0.00	\$0.00	\$0.00	0%	\$0.00				
4391	Solar Operator Costs	\$0.00	\$0.00	\$0.00	0%	\$0.00				
4392	Net Meter Utility Credit (Negative Amount)	\$0.00								
4300	TOTAL UTILITIES	\$467,000.00	\$447,513.00	\$487,000.00	8.8%	\$162.99				

Annual Operating Budget

Consolidated Budget (400-1) for all state-aided 667 (Elderly), 200 (family), and 705 (scattered site family) developments owned by Canton Housing Authority.

EXPENSES 2021 Dollars 2021 % Change 2020 2020 Actual Budgeted per from 2020 Approved Approved **Amounts** Unit per Actual to Account Expense Expense Spent Account Class 2021 Budget Month Budget Number Budget \$281,520.00 \$310,614.00 \$288,970.00 -7% Maintenance Labor \$96.71 4410 \$40,000.00 \$49,813.00 Materials & Supplies \$42,408.00 17.5% \$16.67 4420 \$37,472.00 \$37,642.00 \$50,000.00 \$16.73 Contract Costs 32.8% 4430 \$358,992.00 \$390,664.00 \$388,783.00 -0.5% TOTAL MAINTENANCE \$130.11 4400 \$55,000.00 \$48,561.00 \$60,000.00 23.6% \$20.08 Insurance 4510 \$0.00 \$0.00 \$0.00 Payment in Lieu of Taxes \$0.00 0% 4520 Employee Benefits \$219,000.00 \$190,090.00 \$240,000.00 \$80.32 26.3% 4540 \$0.00 \$0.00 \$0.00 \$0.00 Employee Benefits - GASB 45 0% 4541 \$0.00 Pension Expense - GASB 68 \$0.00 \$33,779.00 \$0.00 -100% 4542 \$3,000.00 \$3,405.00 Collection Loss \$12,851.00 -73.5% \$1.14 4570 \$0.00 \$0.00 Collection Loss - Fraud/Retroactive \$0.00 \$0.00 0% 4571 \$0.00 \$0.00 \$0.00 \$0.00 Interest Expense 0% 4580 Other General Expense \$0.00 0% \$0.00 \$0.00 \$0.00 4590 \$277,000.00 \$285,281.00 \$303,405.00 \$101.54 TOTAL GENERAL EXPENSES 6.4% 4500 Extraordinary Maintenance \$43,000.00 \$66,443.00 \$73,000.00 9.9% \$24.43 4610 \$4.69 Equipment Purchases - Non \$17,000.00 \$13,577.00 \$14,000.00 3.1% 4611 Capitalized \$0.00 \$0.00 Restricted Reserve Expenditures \$0.00 0% \$0.00 4612 Housing Assistance Payments \$0.00 \$0.00 \$0.00 \$0.00 0% 4715 Depreciation Expense \$0.00 \$294,885.00 \$0.00 -100% \$0.00 4801 \$60,000.00 \$87,000.00 \$374,905.00 -76.8% TOTAL OTHER EXPENSES \$29.12 4600 \$1,408,767.00 \$1,541,744.00 -11.3% TOTAL EXPENSES \$1,738,363.00 \$515.98 4000

Annual Plan 2022 Annual Operating Budget

Consolidated Budget (400-1) for all state-aided 667 (Elderly), 200 (family), and 705 (scattered site family) developments owned by Canton Housing Authority.

SUMMA	۱RV

SUIVIIVIARY	1					
Account Number	Account Class	2020 Approved Budget		2021 Approved Budget	% Change from 2020 Actual to 2021 Budget	2021 Dollars Budgeted per Unit per Month
3000	TOTAL REVENUE	\$1,418,185.00	\$1,407,188.00	\$1,593,744.00	13.3%	\$533.38
4000	TOTAL EXPENSES	\$1,408,767.00	\$1,738,363.00	\$1,541,744.00	-11.3%	\$515.98
2700	NET INCOME (DEFICIT)	\$9,418.00	\$-331,175.00	\$52,000.00	-115.7%	\$17.40
7520	Replacements of Equip Capitalized	\$0.00	\$0.00	\$47,000.00	100%	\$15.73
7540	Betterments & Additions - Capitalized	\$0.00	\$0.00	\$5,000.00	100%	\$1.67
7500	TOTAL NONOPERATING EXPENDITURES	\$0.00	\$0.00	\$52,000.00	100%	\$17.40
7600	EXCESS REVENUE OVER EXPENSES	\$9,418.00	\$-331,175.00	\$0.00	-100%	\$0.00

Explanation of Budget Accounts

The following explains how each of the line items is to be prepared.

- <u>3110</u>: <u>Shelter Rent:</u> The shelter rent projection should be based on the current rent roll plus anticipated changes expected from annual rent re-determinations or as a result of regulatory amendments.
- 3111: Shelter Rent Tenants Fraud/Retroactive: This account should be used for the reporting of total rent receipts from residents due to unreported income. These are often called fraud or retroactive balances. In cases where deficit LHAs discover, pursue cases, and have entered into a written fraud/retroactive repayment agreement with a present or former tenant who did not report income, the LHA will be allowed to retain two-thirds of the funds recovered. One third of the total dollar amount recovered should be included in the LHA's quarterly or year-end Operating Statement as Shelter Rent, account #3111, and two-thirds of this total dollar amount should be included in Other Revenue-Retained, account #3691.
- <u>3115</u>: Shelter Rent Section 8: This account applies only to those developments receiving support through the federal government's Housing and Urban Development (HUD) Section 8 New Construction and/or Substantial Rehab Programs.
- <u>3190: Non-Dwelling Rental:</u> This account should be credited with the rents, other than tenants rents reported in line 3110 and 3115, including charges for utilities and equipment, billed to lessees of non-dwelling facilities as well as apartments rented for non-dwelling purposes, such as social service programs.
- <u>3400: Administrative Fee- MRVP/AHVP</u>: This account should be credited with Administrative Fees to be received for the MRVP/AHVP Program. The MRVP/AHVP administrative fee is \$40.00 per unit per month, as of July 1, 2019.
- <u>3610: Interest on Investments Unrestricted:</u> This account should be credited with interest earned on unrestricted administrative fund investments.
- <u>3611: Interest on Investments Restricted:</u> This account should be credited with interest earned on restricted administrative fund investments. For example, an LHA may receive a grant whose use is restricted to a specific purpose, and the interest income earned on that grant may also be restricted to the same purpose.
- <u>3690: Other Operating Revenues</u>: This account should be credited with income from the operation of the project that cannot be otherwise classified. Income credits to this account include, but are not limited to, penalties for delinquent payments, rental of equipment, charges for use of community space, charges to other projects or programs for the use of central office management and maintenance space, commissions and profits from vending machines, including washing machines, and certain charges to residents for additional services, materials, and/or repairs of damage caused by neglect or abuse in accordance with the Department's regulations on lease provisions.
- <u>3691: Other Revenue Retained</u>: This account should be credited with certain miscellaneous revenue to be <u>retained</u> by the LHA, and which is not used to reduce the amount of operating subsidy the LHA is due. The most common examples for this account is receipts for the rental of roof antennas to cell phone providers and net meter credits earned on electricity bills from Net Meter Power Purchase Agreements (PPA's). Generally, surplus LHAs may retain 100% of these savings and deficit LHAs may retain 25% of the savings, with

Standard Account Explanations

the 75% balance used to offset its need for operating subsidy. However, for the period 7/1/16 through 6/30/19, all deficit LHAs may keep 100% of the net meter credit savings.

<u>3692: Other Revenue - Operating Reserves:</u> This account should be credited with funds that LHAs plan to utilize from their operating reserve accounts in excess of the Allowable Non-Utility Expense Level (ANUEL). To be approvable, LHA must maintain the DHCD prescribed operating reserve minimum level after deducting the amount budgeted. The only exception to this is when the expenses are for health and safety issues.

3693: Other Revenue — Net Meter: This account should be normally be credited with 75% of the total net meter credit savings realized by a deficit LHA, while surplus LHAs with net meter credit savings would enter \$0 here. Savings are calculated as the value of the net meter credits appearing on the LHA's electric bills (or, in some cases, paid in cash to the LHA by their utility company), minus the cost of the payments made to the solar power developer under their Power Purchase Agreement (PPA). Deficit LHAs normally may retain 25% of the savings. That amount should be included as Other Revenue — Retained on line #3691. However, please note that for the period 7/1/16 through 6/30/19 all LHAs may retain 100% of their total net meter credit savings, and should report those savings as Other Revenue — Retained on line #3691

<u>3801:</u> Operating Subsidy – DHCD (400-1): This account represents all state-funded operating subsidy to be received and or to be earned for the fiscal year. At the end of each fiscal year, this account will be adjusted in the operating statement to equal the actual subsidy earned by the LHA.

3802: Operating Subsidy – MRVP/AHVP Landlords:

The credit balance in this account represents the anticipated total receipts from DHCD during the fiscal year for housing assistance payments to landlords. At the end of each fiscal year this account will be adjusted to equal the actual subsidy earned.

3920: Gain/Loss from Sale or Disposition of Property (Capitalized or Non-Capitalized): The debit or credit balance of this account represents the following items: a) Cash proceeds from the sale of property that was either: 1) non-capitalized; or 2) capitalized and has been fully depreciated, and b) Realized gain or loss from the sale or disposition of capitalized properly that has not been fully depreciated.

<u>4110:</u> Administrative Salaries: This account should be charged with the gross salaries of LHA personnel engaged in administrative duties and in the supervision, planning, and direction of maintenance activities and operating services during the operations period. It should include the salaries of the executive director, assistant executive director, accountants, accounting clerks, clerks, secretaries, project managers, management aides, purchasing agents, engineers, draftsmen, maintenance superintendents, and all other employees assigned to administrative duties.

<u>4120:</u> Compensated Absences: The debit balance in this account represents the actual cost incurred during the fiscal year for vacation, paid holidays, vested sick leave and earned compensatory time. This account includes both the direct compensated absences cost and associated employer payroll expenses (employment taxes, pension cost, etc.).

<u>4130:</u> <u>Legal Expense:</u> This account should be charged with retainers and fees paid to attorneys for legal services relating to the operation of the projects.

- 4140: Compensation to Authority Members: A local authority may compensate its members for performance of their duties and such other services as they may render to the authority in connection with its Chapter 200 development(s). Compensation for any other program is not authorized. Because of this, LHAs must base such compensation only on the actual rent receipts for these developments plus a prorated share of other operating receipts of funds on a per unit basis. The precise amount that members may be compensated is defined by statute to a maximum of \$40 per member per day, and \$50 for the chairperson per day. The total of all compensation to all board members is not to exceed two percent (2%) of actual gross income of Chapter 200 developments in any given year, consistent with the approved budget amount. In no case shall the payment of compensation exceed \$12,500 annually for the chairperson, or \$10,000 for any member other than the chairperson. Please note the statute requires the member to perform housing authority business in order to receive compensation.
- <u>4150:</u> Travel and Related Expense: Legitimate travel expenses incurred by board members and staff in the discharge of their duties for any **state-aided program** are reimbursable from this account, as consistent with Department policy.
- <u>4170</u>: <u>Contractual Accounting Services</u>: Fees for accounting services that are provided routinely and are contracted for on an annual basis. Only accounting services performed on a contractual basis (fee accountant) should be included in this item. Full or part-time LHA accounting staff that provides routine accounting services should be included in Account 4110, Administrative Salaries.
- <u>4171:</u> Audit Costs: This account includes the state program's prorated share of audit fees paid to an Independent Public Accountant (IPA). The procurement of an IPA is necessary to satisfy the Federal Government's audit requirements. Costs for these services should be shared with all state and federal programs of LHA. **Audit costs are to be absorbed within the ANUEL.** The new Agreed Upon procedures (AUP) audit costs for state-assisted public housing programs should also be included in this account.
- <u>4180:</u> <u>Penalties and Interest:</u> Any expenses incurred from penalties, fees, and interest paid on delinquent accounts shall be included in this line item.
- <u>4190:</u> Administrative Other: This account is provided for recording the cost of administrative items for which no specific amount is prescribed in this 4100 group of accounts. It includes, but is not limited to, the cost of such items as: reports and accounting forms; stationery and other office supplies; postage; telephone services; messenger service; rental of office space; advertising for bids; publications; membership dues; collection agency & court costs, training costs; management fees, and fiscal agent fees.
- 4191: Tenant Organization: LTO Funding by the LHA. Upon request the LHA shall fund all LTOs in a city or town at the annual rate of \$6.00 per state-aided public housing unit occupied or available for occupancy by residents represented by such LTO(s) or an annual total of \$500.00 prorated among all such LTO(s), whichever is more. For more information on the creation and funding of LTOs see 760 CMR 6.09.

Authorities which operate computer learning centers, which are funded by the state consolidated budget or by other sources (which are typically recorded in line #3691 as "Other Revenue Retained", should budget the cost of the centers on this line.

<u>4310:</u> Water: This account should be charged with the cost of water and sewer charges purchased for all purposes.

<u>4320: Electricity</u>: This account should be charged with the total cost of electricity purchased for all purposes. Many LHAs have entered into Net Meter Credit Power Purchase Agreements (PPA's). In these deals, an LHA executes a contract with a solar power developer who constructs and owns an off- site solar electricity-generating site. In exchange for contracting to purchase a percentage of the solar power produced, the LHA receives a credit on its utility electric bill for each KWH purchased or in some cases receives a direct cash payment from their utility company. Please ensure that the amount charged to this account is the total cost of electricity BEFORE any reductions due to the receipt of net meter credits.

<u>4330:</u> Gas: This account should be charged with the cost of gas (natural, artificial, or liquefied) purchased for all purposes.

<u>4340:</u> Fuel: This account should be charged with the cost of coal, fuel oil, steam purchased, and any other fuels (except electricity and gas) used in connection with Local Housing Authority operation of plants for the heating of space or water supplied to tenants as a part of rent.

<u>4360:</u> Energy Conservation: This account is to be charged with costs incurred for energy conservation measures.

<u>4390:</u> Other <u>Utilities:</u> This account should be charged with the cost of utilities which are not provided for in accounts 4310 through 4360.

<u>4391: Solar Operator Costs:</u> Many LHAs have entered into Net Meter Credit Power Purchase Agreements (PPA's). In these deals, an LHA executes a contract with a solar power developer who constructs and owns an off-site solar electricity-generating site. The LHA makes regular (usually monthly) payments to the developer for its contracted share of the solar electricity produced by the site. Those payments should be entered in this account.

4392: Net Meter Utility Credit (Negative Amount): As noted in account #4391 above, many LHAs have executed Net Meter Credit Power Purchase Agreements (PPA's). In exchange for contracting to purchase a percentage of the solar power produced, the LHA receives a credit on its utility electric bill for each KWH purchased from the developer, which reduces the balance on its electric bill, or, in some cases, the credits are paid in cash to the LHA by the utility company. The total gross amount of the net meter credits that appear on the LHA's utility bills should be carried in this account and entered as a negative number. In cases where credits are paid in cash to the Host LHA, the net balance after paying out the amounts due the participating housing authorities, should also be carried in this account and entered as a negative number.

<u>4410: Maintenance Labor:</u> This account should be charged with the gross salaries and wages, or applicable portions thereof, for LHA personnel engaged in the routine maintenance of the project.

<u>4420:</u> Materials & Supplies: This account should be charged with the cost of materials, supplies, and expendable equipment used in connection with the routine maintenance of the project. This includes the operation and maintenance of automotive and other movable equipment, and the cost of materials, supplies, and expendable equipment used in connection with operating services such as janitorial services, elevator services, extermination of rodents and household pests, and rubbish and garbage collection.

<u>4430: Contract Costs:</u> This account should be charged with contract costs (i.e. the cost of services for labor, materials, and supplies furnished by a firm or by persons other than Local Authority employees) incurred in connection with the routine maintenance of the project, including the maintenance of automotive and other movable equipment. This account should also be charged with contract costs incurred in connection with such operating services as janitorial services, fire alarm and elevator service, extermination of rodents and household pests, rubbish and garbage collection, snow removal, landscape services, oil burner maintenance, etc.

<u>4510: Insurance:</u> Includes the total amount of premiums charged all forms of insurance. Fire and extended coverage, crime, and general liability are handled by DHCD on a statewide basis. All other necessary insurance policies include: Workers' Compensation, boiler, vehicle liability and owner, etc.

4520: Payments in Lieu of Taxes:

This account should be charged with all payments in lieu of taxes accruing to a municipality or other local taxing body.

<u>4540</u>: Employee Benefits: This account should be charged with local housing authority contributions to employee benefit plans such as pension, retirement, and health and welfare plans. It should also be charged with administrative expenses paid to the State or other public agencies in connection with a retirement plan, if such payment is required by State Law, and with Trustee's fees paid in connection with a private retirement plan, if such payment is required under the retirement plan contract.

Employee benefits are based upon a given percentage of the total payroll; therefore, the total amount approved in this account will be based on the approved budgeted salaries representing the state's fair share.

<u>4541</u>: Employee Benefits - GASB 45: This line covers "Other Post-Employment Benefits" (OPEB). Of the total benefits offered by employers to attract and retain qualified employees, some benefits, including salaries and active-employee healthcare are taken while the employees are in active service, whereas other benefits, including post-employment healthcare and other OPEB are taken after the employees' services have ended. Nevertheless, both types of benefits constitute compensation for employee services. In accordance with required accounting practices, this amount is not projected in the budget (and is therefore blank) but the estimated future costs of this item is carried in the operating statement.

<u>4542: Pension Expense – GASB 68:</u> The primary objective of GASB 68 Statement is to improve accounting and financial reporting for pension costs. It also improves information provided by state and local governmental employers about financial support for pensions that is provided by other entities. As with account 4541 above, in accordance with required accounting practices, this amount is not projected in the budget (and is therefore blank) but the estimated future costs of this item is carried in the operating statement.

<u>4570:</u> Collection Loss: The balance in this account represents the estimated expense to cover unexpected losses for tenant rents. Note: Do not include losses from fraud/retroactive balances here. Report them in Account 4571 – Collection Loss – Fraud/Retroactive.

<u>4571:</u> Collection Loss – Fraud/Retroactive: The balance in this account represents the estimated expense to cover unexpected losses for tenant rents due to unreported income, i.e. fraud/retroactive balances.

<u>4580</u>: Interest Expense: The debit balance in this account represents the interest expense paid and accrued on loans and notes payable. This debt can be from operating borrowings or capital borrowings.

<u>4590:</u> Other General Expense: This account represents the cost of all items of general expenses for which no specific account is prescribed in the general group of accounts.

4610: Extraordinary Maintenance – Non-Capitalized: This account should be debited with all *costs* (labor, materials and supplies, expendable equipment (such as many tools or routine repair parts), and contract work) of repairs, replacements (but not replacements of non-expendable equipment), and rehabilitation of such a substantial nature that the work is clearly not a part of the routine maintenance and operating program. The items charged to this account should not increase the useful life or value of the asset being repaired. These items are not capitalized and are not added as an increase to fixed assets at the time of completion. Nor are these items depreciated. An example of this would be scheduled repainting of apartments.

<u>4611:</u> Equipment Purchases – Non-Capitalized: This account should be debited with the costs of equipment that does not meet the LHA's criteria for capitalization. Because these items are being expended when paid, they should not be categorized as a fixed asset and therefore will not be depreciated. These items include stoves, refrigerators, small tools, most computers and software, etc.

The budget is a planning tool and as our portfolio ages it is essential that LHAs evaluate their properties annually and plan for extraordinary maintenance. To that end DHCD very strongly recommends that for all 400-1 operating budgets, depending on the age of the portfolio and condition, LHAs spend between \$100 and \$500 a year per unit in Extraordinary Maintenance, Equipment Purchases, Replacement of Equipment, and Betterments & Additions to ensure that the aging public housing stock is preserved.

<u>4715</u>: Housing Assistance Payments: This account should be debited with all housing assistance payments paid to landlords for the MRVP program on a monthly basis.

<u>4801:</u> <u>Depreciation Expense:</u> This account should be debited with annual fixed asset depreciation expenses as determined by the LHA's capitalization policy.

<u>7520</u>: Replacement of Equipment – Capitalized: This account should be debited with the acquisition cost (only the net cash amount) of non-expendable equipment purchased as a replacement of equipment of substantially the same kind. These items, such as vehicles, computers, or furniture, meet the LHA's criteria for capitalization and will also be added to fixed assets and therefore depreciated over the useful life.

<u>7540</u>: Betterments & Additions — Capitalized: This account should be debited with the acquisition cost (only the net cash amount) of non-expendable equipment and major non-routine repairs that are classified as a betterment or addition. These items meet the LHA's criteria for capitalization and will also be added to fixed assets and therefore depreciated over the useful life of the asset. Examples are: major roof replacement, structural repairs such as siding, or major paving work.

In accordance with GAAP accounting, inventory purchases (Replacement of Equipment and Betterments & Additions) are distinguished between capitalized and non-capitalized items. Any inventory or equipment purchase greater than \$5,000 is required by DHCD to be capitalized, inventoried and depreciated. Any inventory or equipment purchase costing \$1,000 to \$4,999 should be inventoried by LHA staff for control

Annual Plan
Operating Budget

Standard Account Explanations

purposes only but is not subject to capitalization or depreciation, it is, however, required to be expensed when the items are paid for. An LHA's inventory listing should include both capitalized and non-capitalized items of \$1,000 and more, as well as all refrigerators and stoves of any value. All items that appear on the inventory listing should be tagged with a unique identification number, and all refrigerators and stoves (regardless of value) should be tagged. LHAs may adopt a capitalization policy that capitalizes inventory purchases at a lesser amount than the \$5,000 requirement (i.e. \$1,000 - \$4,999); however, no capitalization policy can have an amount higher than \$5,000. Any inventory or equipment purchases costing \$0 to \$999 are to be expensed when paid for.

Annual Plan 2022 PMR Narrative Responses

Narrative Responses to the Performance Management Review (PMR) Findings

DHCD has cancelled publication of Performance Management Reviews for fiscal years ending 3/31/2020 through 12/31/2020 due to disruptions of normal operations in response to the COVID-19 virus. Therefore, there are no ratings included in this report.

Explanation of PMR Criteria Ratings

CRITERION	DESCRIPTION
Management	
Occupancy Rate	The rating is calculated using the following formula: (Total Number of Occupied units on Monthly Report divided by (Total Number of Units Minus Units that Received a Waiver Minus Number of Units Vacant less than 30 days on Monthly Report) • "No Findings": Occupancy Rate is at or above 98% • Operational Guidance: Occupancy rate is at 95% up to 97.9% • Corrective Action: Adjusted occupancy rate is less than 95%
Tenant Accounts Receivable (TAR)	This criterion calculates the percentage of uncollected rent and related charges owed by starting with the amount reported by the LHA, as uncollected balances for the TAR (Account 1122 from the Balance Sheet) minus Normal Repayment Agreements* divided by Shelter (Tenant) Rent (account 3110 from the Operating Statement) • "No Findings": At or below 2% • "Operational Guidance": More than 2%, but less than 5% • "Corrective Action": 5% or more
Certifications and Reporting Submissions	Housing authorities are required to submit 4 quarterly vacancy certifications by end of the month following quarter end; 4 quarterly operating statements and 4 Tenant Accounts Receivable (TAR) reports within 60 days of quarter end. • "No Findings": At least 11 of the required 12 reports were submitted and at least 9 were submitted on time. • "Operational Guidance": Less than 11 of the required 12 reports were submitted and/or less than 9 were submitted on time.
Board Member Training	Percentage of board members that have completed the mandatory online board member training. • "No Findings": 80% or more completed training • "Operational Guidance": 60-79.9% completed training • "Corrective Action": <60 % completed training

CRITERION	DESCRIPTION
Financial	
Adjusted Net Income	The Adjusted Net Income criterion calculation starts with an LHA's Net Income and subtracts Depreciation, GASB 45 (Retirement Costs), GASB 68 (Retirement Costs), Extraordinary Maintenance (maintenance expense outside of routine/ordinary expenses), and Equipment Purchases – Non Capitalized. This Adjusted Net Income amount is then divided by the Total Expenses of the LHA. If this Adjusted Net Income amount is positive, it means underspending and if it is negative it means overspending. Underspending Rating: "No Findings": 0 to 9.9% "Operational Guidance": 10 to 14.9% "Corrective Action": 15% or higher
	Overspending Rating: • "No Findings": 0 to -4.9% • "Operational Cuidenes": 50/ to 0.00/
	 "Operational Guidance": -5% to -9.9% "Corrective Action": -10% or below
Operating Reserves	Current Operating Reserve as a percentage of total maximum reserve level. Appropriate reserve level is buffer against any unforeseen events or expenditures. "No Findings":35%+ of maximum operating reserve "Operational Guidance": 20% to 34.9% of maximum operating reserve "Corrective Action": <20% of maximum operating reserve
Capital Planning	
Capital Improvement Plan (CIP) Submitted	 Housing authorities are required to submit a five-year capital plan every year. "No Findings" =Submitted on time and no modifications required or modifications made within 45 days. "Operational Guidance" =Up to 45 days late and no modifications required or modifications made within 45 days. "Corrective Action" =More than 45 days late or modifications required and not completed within 45 days.
Capital Spending	Under the Formula Funding Program (FF), authorities receive undesignated funds to spend on projects in their Capital Improvement Plan. They are rated on the percentage of available funds they have spent over a three-year period • "No Findings" = at least 80% • "Operational Guidance" = At least 50% • "Corrective Action" = Less than 50%

CRITERION	DESCRIPTION
Health & Safety	
Health & safety violations	DHCD has observed conditions at the LHA's developments and reported health and safety violations. The LHA has certified the number of corrected violations in each category.
Facility Management - Inspections	
Unit Inspections Conducted	Housing authorities are required to conduct inspections of all their occupied units at least once a year • "No Findings": 100 % of sampled units had inspections conducted once during the year • "Corrective Action": Fewer than 100% of sample units were inspected during the year
Inspections Report	Housing authorities are required to note all of the deficiencies found during inspections • "No Findings": 100 % of deficiencies are noted on inspection report • "Corrective Action": Fewer than 100% of deficiencies are noted in inspection report
Inspection Work Order	Housing authorities are required to generate work orders for all deficiencies noted during inspections • "No Findings": 100 % of deficiencies noted on inspection reports generated work orders • "Corrective Action": Fewer than 100% of deficiencies noted on inspection reports generated work orders
Work Order System	Work order system identifies, tracks, and can produce reports for inspection work orders. • "No Findings": Inspection work orders are identified, tracked, and reportable • "Operational Guidance": Inspection work orders are not identified, and/or tracked, and/or reportable
Inspections Work Orders Completed	Inspection work orders were completed within 30 calendar days from the date of inspection, OR if cannot be completed within 30 calendar days, are added to the Deferred Maintenance Plan or included in the Capital Improvement Plan in the case of qualifying capital repairs (unless health/safety issue). • "No Findings": Sampled inspection work orders were completed within 30 days of inspection date or added to deferred maintenance plan and/or CIP • "Operational Guidance": Sampled inspection work orders were completed within 31 to 45 calendar days of inspection date and not added to deferred maintenance plan or CIP • "Corrective Action": Sampled inspection work orders were completed in over 45 calendar days of inspection date

CRITERION	DESCRIPTION
Facility Management	
– Work Order System	
Emergency Work Orders Properly Defined	 Emergency work orders should be defined per Property Management Guide, identified, tracked, reportable. "No Findings": Emergency work orders defined per Property Management Guide, identified, tracked, reportable "Operational Guidance": Emergency work orders are not defined per Property Management Guide, and/or identified, and/or tracked, and/or reportable
Emergency Work Orders Initiation	Emergency work orders should be initiated within 24 to 48 hours. • "No Findings": Emergency work orders initiated within 24-48 hours • "Corrective Action": Emergency work orders not initiated within 24-48 hours
Vacancy Work Orders	Vacancy work orders should be identified, tracked and reportable. • "No Findings": Vacancy work orders identified, tracked AND reportable • "Corrective Action": Vacancy work orders are not identified, and/or tracked, and/or reportable
Vacancy Work Orders Completed	Vacancy work orders should be completed within 30 calendar days or if not completed within that timeframe, LHA has a waiver. • "No Findings": Vacancy work orders are completed within 30 calendar days or if not completed within timeframe, LHA has a waiver • "Operational Guidance": Vacancy work orders completed within 31-60 calendar days • "Corrective Action": Vacancy work orders completed 61+ calendar days
Preventive Maintenance Program	Housing authorities are required to maintain a comprehensive preventive maintenance program in which preventive work orders are identified, tracked, and reportable. • "No Findings": A comprehensive preventive maintenance program exists and work orders are identified, tracked and reportable • "Corrective Action": A comprehensive preventive maintenance program does not exist OR work orders are not identified and/or tracked and/or reportable
Routine Work Orders	Routine work orders should be identified, tracked, reportable and completed regularly. • "No Findings": Routine work orders identified, tracked, reportable and completed regularly • "Operational Guidance": Routine work orders are not identified, and/or tracked and/or reportable, and/or completed regularly

CRITERION	DESCRIPTION
Requested Work Orders	Requested work orders should be identified, tracked and reportable. • "No Findings": Requested work orders identified, tracked, reportable and completed regularly • "Operational Guidance": Requested work orders are not identified and/or tracked and/or reportable, and or completed regularly
Requested Work Orders Completion	Requested work orders should be completed in 14 calendar days from the date of tenant request or if not completed within that timeframe (and not a health or safety issue), the task should be added and completed in a timely manner as a part of the Deferred Maintenance Plan and/or CIP. • "No Findings": Requested work orders are completed within 14 calendar days of tenant request OR added to deferred maintenance plan and/or CIP • "Operational Guidance": Requested work orders are completed within 15-30 calendar days from the date of tenant request • "Corrective Action": Requested work orders are completed in over 30 calendar days from the date of tenant request OR not completed
Emergency Response System	Housing authorities should have a 24 Hour Emergency Response System and distribute Emergency Definition to Residents, Staff, and Answering Service (if applicable). • "No Findings": A 24-hour system for responding to emergencies exists AND definitions of emergencies have been distributed to staff, residents and answering service, if applicable • "Operational Guidance": System exists, but no definition has been distributed • "Corrective Action": Neither a system nor distributed definitions exist

Department of Housing & Community Development

Annual Plan PMR Narrative Responses

Standard Criteria Descriptions

Policies

The following policies are currently in force at the Canton Housing Authority:

Policy	Last Ratified by Board Vote	Notes
*Rent Collection Policy	07/15/2014	
*Personnel Policy	07/09/2019	
*Capitalization Policy	04/19/2016	
*Procurement Policy	04/19/2016	
*Grievance Policy	11/22/2005	
Criminal Offender Records Information (CORI) Policy	06/12/2012	
Credit/Debit Card Policy	03/15/2016	
Other – Define in the 'Notes' column	06/14/2016	Disposition Policy
Other – Define in the 'Notes' column	03/15/2016	Fraud/Whistleblower Policy
Investment Policy	04/19/2016	
Smoking Policy	07/01/2013	
Travel Policy	04/19/2016	

^{*} Starred policies are required by DHCD. Policies without a "Latest Revision" date are not yet in force.

The list of policies has been provided by the LHA and has not been verified by DHCD.

Waivers

Canton Housing Authority has received the following waivers from DHCD's regulations. This list does not include vacancy waivers, pet waivers, or any waivers that would release personally identifiable tenant or applicant data.

Description	Reason	Date Waiver Approved by DHCD	Date Expired
Biennial recertification of c.667 rents	Per CHA request to DHCD to relieve administrative burden on CHA staff	09/27/2007	

The list of waivers has been provided by the LHA and has not been verified by DHCD.

Attachments

The following items have been uploaded as attachments to this Annual Plan.

Due to the COVID-19 emergency, on-site Performance Management Review (PMR) assessments by the Facilities Management Specialists were cancelled for the December fiscal year end housing authorities. Therefore, the Facility Management categories have been omitted from the PMR document.

- Public Comments and LHA Responses
- Cover sheet for tenant satisfaction surveys
- Tenant Satisfaction Survey COMBO

CANTON HOUSING AUTHORITY

660 WASHINGTON STREET CANTON, MASSACHUSETTS 02021 PHONE (781) 828-5144

CERTIFICATION OF EXTRACTS OF MEETING MINUTES

Extracts from the minutes of the special meeting of the Canton Housing Authority held on Tuesday, December 15, 2020. The members of the Canton Housing Authority met virtually in special session at 6:00 pm.

The meeting was called to order by Chairman McSweeney and the members present were as follows:

Present: John McSweeney, Glen Hannington, Joseph DeFelice, Janet Walrod, Adam Brothers Mark Roy, E.D.

Absent:

The following motion was acted upon:

New Business:

Annual Plan - There were no comments presented regarding the Annual Plan

No vote was taken at this time

- 1. J. DeFelice moved to adjourn the meeting at 6:12 pm.
 - J. Walrod seconded

5 in favor 0 opposed 0 absent

This is to certify that these are true extracts of the meeting and appear in the permanent record of the Authority.

Mark Roy,

Executive Director/Secretary to the Board of the Canton Housing Authority

Resident Surveys – Background:

Since 2016 DHCD has been working with the Center for Survey Research at the University of Massachusetts Boston to survey residents in the state public housing units it oversees. The surveys are confidential, mailed directly to the residents and returned to the Center by mail (or, starting in 2019, completed on-line). In Round One of the surveys, conducted over the period 2016-2018, residents of elderly/disabled developments (also known as c. 667 developments) and family units (also known as c. 705 and c. 200 developments) were surveyed in four groups as described below. (Note: there are many more c. 667 units, so they were broken down into three groups).

ROUND ONE SURVEYS

Spring 2016: (c. 200 and c. 705) Fall 2016: (667 - Group 1) Fall 2017: (667 - Group 2) Fall 2018: (667 - Group 3)

By the end of 2018, all residents were surveyed in Round One with one exception: in the case of the twelve housing authorities with **more than** 225 c. 200 family units, a randomly selected group of 225 c. 200 residents were surveyed. This group was determined to be large enough to generate statistically useful results.

Round Two of the surveys began in 2019. The current plan is to complete all Round Two surveys in four groups as follows:

ROUND TWO SURVEYS

Fall 2019 (667 - Group 1) - COMPLETED Fall 2020 (200s and 705s) Fall 2021 (667 - Group 2) Fall 2022 (667 - Group 3)

Please Note:

- 1. If there were at least twenty responses from residents of BOTH an authority's c.667 units AND from their c.200/705 units, then there is a separate report for each program.
- 2. If there were fewer than twenty responses in EITHER program, but at least twenty responses combined, then the elderly and family results were combined into a single report.
- 3. To protect resident confidentiality, survey results are generally reported ONLY for authorities that had at least twenty total resident responses from their combined c.667/200/705 residents. Therefore, a few smaller authorities that didn't have twenty responses do not have a published survey report.
- 4. Because the 2019-2022 surveys ask some different questions than the 2016-2018 survey, the results can't be combined (i.e., 2019 c.667 results can't be combined with 2016 c.200/705 results, as described in #2 above.
- 5. Responses from family residents in c.200 and c.705 housing are always combined together.

CANTON HOUSING AUTHORITY

Chapter 200, 667 & 705 Housing Summary Spring & Fall 2016

DHCD is working with the Center for Survey Research at the University of Massachusetts Boston to survey residents in the housing units it oversees.

- Chapter 200 and 705 housing: In the spring of 2016, surveys were sent to 9772 housing units. 3240 surveys were filled out and returned.
- **Chapter 667 housing:** In the fall of 2016, surveys were sent to 9624 housing units. 5511 surveys were filled out and returned.
- In the **Canton Housing Authority**, surveys were sent to a total of **229** Chapter 667, 705 and 200 housing units; **127** surveys were completed.

This report provides some information about how the residents from the **Canton Housing Authority** who answered the survey responded. It compares answers to those from the entire state and to those from medium LHAs in Greater Boston. These medium LHAs in the Greater Boston area include: Belmont, Brockton, Brookline, Canton, Dedham, Milford, Natick, Norwood, Stoughton, Wellesley, Weymouth, and Winthrop.

Communication

Residents were asked about how they interacted with the Canton Housing Authority in the last 12 months. The table below shows what percentage of residents said they did each of the following:

	Canton Housing Authority	Medium LHAs in Greater Boston*	Entire State
Contacted management about a problem or concern	81%	86%	80%
Felt they were usually or always treated with courtesy and respect when they contacted management	81%	81%	83%
Saw the Capital Improvement Plan	50%	29%	27%
Saw the Operating Budget	38%	18%	16%
Knew the Executive Director held a meeting with residents	78%	42%	41%

^{*} Medium LHAs in the Greater Boston area include: Belmont, Brockton, Brookline, Canton, Dedham, Milford, Natick, Norwood, Stoughton, Wellesley, Weymouth, and Winthrop.

Services and Programs

60% of the Canton Housing Authority residents who responded to the survey said they would be interested in services and programs. Here are the services and programs residents said they would be most interested in participating in:

	Canton Housing Authority	Medium LHAs in Greater Boston	Entire State
Job training programs	13%	22%	15%
Money management programs (budgeting, taxes, income building)	16%	23%	16%
Children's programs (tutoring, childcare, afterschool programs)	5%	21%	16%
Health and Medical Services (visiting nurse, meal programs)	32%	32%	32%
Adult Education (GED, ESL, educational counseling)	16%	20%	17%

Maintenance and Repair

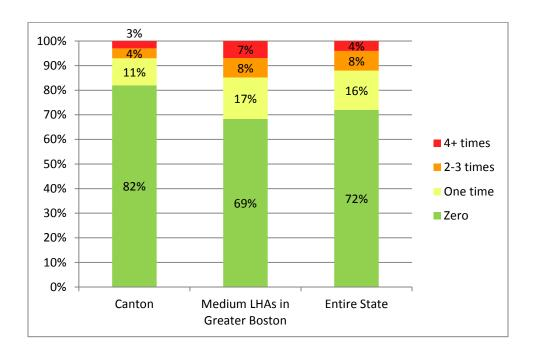
• Who had problems? Less than one-fifth of respondents had a problem with their heating and about half had a plumbing problem in the last 12 months.

	Canton Housing Authority	Medium LHAs in Greater Boston	Entire State
Had a heating problem.	18%	31%	27%
Had a problem with water or plumbing	53%	57%	51%

Heating Problems

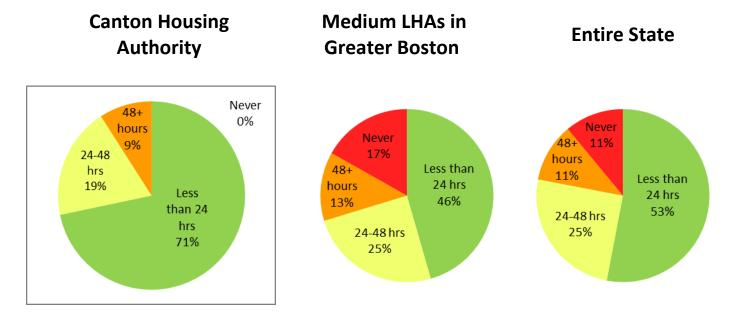
How many times did residents have heating problems?

The charts below shows how many times respondents had heat problems in the last 12 months. The green part of the bars shows what percentage of residents did not have the problem at all. The yellow shows who had the problem one time. The orange shows those who had the problem 2-3 times. And the red shows those who had the problem 4 or more times in the last 12 months.



How long did it take to fix the heating problems?

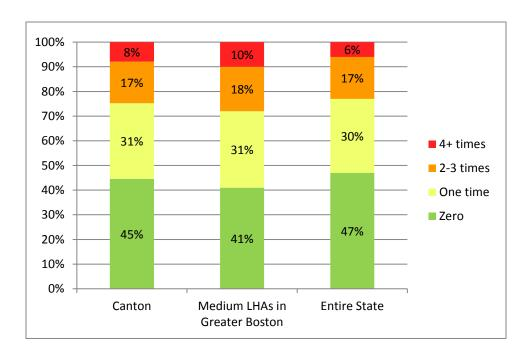
For those respondents who had problems, we asked how long it usually took for the problems to be fixed – less than 24 hours, 24 - 48 hours, more than 48 hours, or never fixed.



• Water or Plumbing Problems

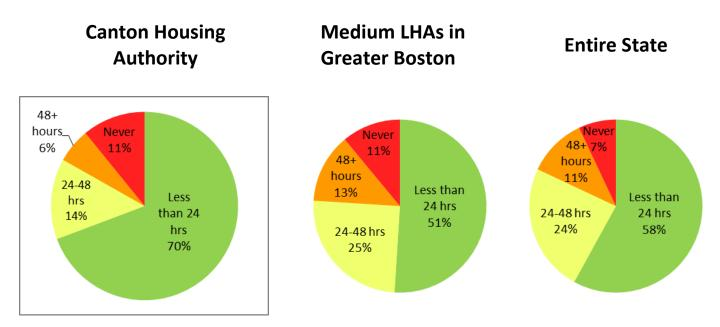
How many times did residents have problems with their water or plumbing?

The charts below shows how many times respondents had water or plumbing problems in the last 12 months. The green part of the bars shows what percentage of residents did not have the problem at all. The yellow shows who had the problem one time. The orange shows those who had the problem 2-3 times. And the red shows those who had the problem 4 or more times in the last 12 months.



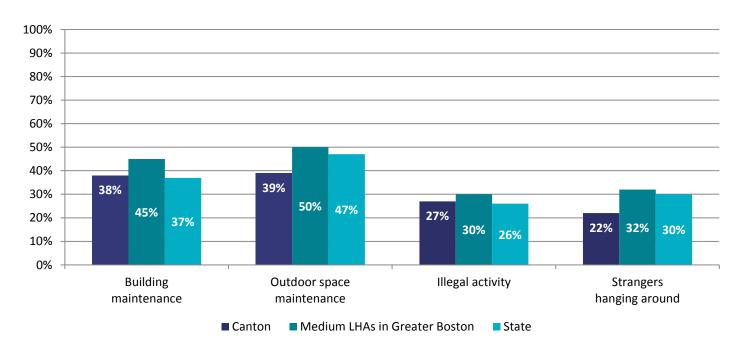
How long did it take to fix the water or plumbing problems?

For those respondents who had problems, we asked how long it usually took for the problems to be fixed – less than 24 hours, 24 - 48 hours, more than 48 hours, or never fixed.



• What other problems did respondents have? Respondents were asked how often they had problems with: building maintenance (such as clean halls and stairways and having lights and elevators that work), outdoor space maintenance (such as litter removal and clear walk ways), illegal activity in the development, and strangers hanging around who should not be there. The chart below shows what percentage of respondents said that they "always" or "sometimes" had this problem in the last 12 months.

Respondents who "always" or "sometimes" had problems with...



Safety

Respondents were asked how safe they felt in their building and going outside alone. The chart below shows what percentage of people said they felt "very safe" or "mostly" safe.

Respondents who felt "very safe" or "mostly safe"

