# Annual Plan 2022 Overview and Certification

# Reading Housing Authority Annual Plan for Fiscal Year 2022 For State-Aided Public Housing

The Annual Plan is a document compiled by housing authority staff in advance of each new fiscal year. The plan serves as both a tool for the Local Housing Authority (LHA) to reflect upon the prior fiscal year, and as an opportunity to develop a clear and transparent plan that builds on successes, identifies needs, and corrects any issues that have arisen in prior years. Additionally, the Annual Plan is an important tool for tenants, who may use the document to better understand the operations and needs of their housing authority, advocate for changes to policies and procedures, access data about the housing authority, and participate in their housing authority's governance.

In addition to the physical document, the Annual Plan is also a process of public engagement. Throughout the Annual Plan process, the LHA executive director or their designee will be expected to review the Plan with any Local Tenant Organizations (LTO's) and Resident Advisory Board (RAB) before the LHA presents the plan to the LHA Board of Commissioners; make a draft available for review to all residents and the general public; post on the website and make a copy available to each LTO at least 30 business days before the public hearing; hold a hearing on the document; and collect, integrate, and report back on substantive comments. Additionally, the Board will read, offer recommendations, and approve the Annual Plan in advance of its submission to DHCD.

The law that mandates the Annual Plan is An Act Relative to Local Housing Authorities, Massachusetts General Laws, Chapter 121B Section 28A. The regulation that expands upon Section 28A is 760 CMR 4.16. The regulations that address Local Tenant Organization (LTO) and resident participation in the Annual Plan are 760 CMR 6.09 (3)(h) and 760 CMR 6.09(4)(a)(4).

The Reading Housing Authority's Annual Plan for their 2022 fiscal year includes the following components:

- 1. Overview and Certification
- 2. Capital Improvement Plan (CIP)
- 3. Maintenance and Repair Plan
- 4. Operating Budget
- 5. Narrative responses to Performance Management Review (PMR) findings
- 6. Policies
- 7. Waivers
- 8. Glossary
- 9. Other Elements
  - a. Substantial Comments
  - b. Cover Sheet
  - c. Tenant Satisfaction Survey

# Overview and Certification

## **State-Aided Public Housing Developments**

The following table identifies the state-aided public housing units with developments of more than 8 units listed separately. Units in developments of 8 or fewer units are aggregated as noted. Units that the LHA provides to assist clients of the Department of Mental Health (DMH), the Department of Developmental Services (DDS), or other agencies are also aggregated separately.

Dev No	Type	Development Name	Num Bldgs	Year Built	Dwelling Units
667-01	Elderly	TANNERVILLE 1 667-01	6	1966	40
667-02	Elderly	TANNERVILLE 2 667-02	5	1970	40
	Other	Special Occupancy units	1		8
	Family	Family units in smaller developments	4		10
Total			16		98

## **Federally Assisted Developments**

Reading Housing Authority also manages Federally-assisted public housing developments and/or federal rental subsidy vouchers serving 125 households.

# **LHA Central Office**

Reading Housing Authority 22 Frank D. Tanner Drive, Reading, MA, 01867

Kathryn Gallant, Executive Director

Phone: 781-944-6755

Email: kgallant@readinghousing.org

# **LHA Board of Commissioners**

	<u>Role</u>	Category	<u>From</u>	<u>To</u>
Charles L. Adams	Member		07/01/2018	06/30/2022
Diane L. Cohen		State Appointee	03/01/2004	05/03/2021
Marie T. Hanson		State Tenant Rep	07/01/2019	06/30/2023
Timothy J. Kelley	Vice-Chair		06/10/1996	06/30/2024
Richard Robbins	Chair		07/01/2015	06/30/2025

# Annual Plan 2022 Overview and Certification

## **Plan History**

The following required actions have taken place on the dates indicated.

REQ	REQUIREMENT			
		COMPLETED		
A.	Advertise the public hearing on the LHA website.	02/16/2021		
В.	Advertise the public hearing in public postings.	02/16/2021		
C.	Notify all LTO's and RAB, if there is one, of the hearing and	NI/A		
	provide access to the Proposed Annual Plan.	N/A		
D.	Post draft AP for tenant and public viewing.	02/16/2021		
E.	Hold quarterly meeting with LTO or RAB to review the draft AP.	NI/A		
	(Must occur before the LHA Board reviews the Annual Plan.)	N/A		
F.	Annual Plan Hearing. Hosted by the LHA Board, with a quorum of members present. (For Boston, the Administrator will host the hearing.)	04/05/2021		
G.	Executive Director presents the Annual Plan to the Board.	04/05/2021		
H.	Board votes to approve the AP. (For Boston Housing Authority, the Administrator approves and submits the AP.)	04/05/2021		

## **Certification**

#### CERTIFICATION FOR SUBMISSION OF THE ANNUAL PLAN

I, Kathryn Gallant, Executive Director of the Reading Housing Authority, certify on behalf of the Housing Authority that: a) the above actions all took place on the dates listed above; b) all facts and information contained in this Annual Plan are true, correct and complete to the best of my knowledge and belief and c) that the Annual Plan was prepared in accordance with and meets the requirements of the regulations at 760 CMR 4.16 and 6.09.

Date of certification: 04/23/2021

This Annual Plan (AP) will be reviewed by the Department of Housing and Community Development (DHCD) following the public comment period, the public hearing, and LHA approval.

# Annual Plan Capital Improvement Plan (CIP)

## **Capital Improvement Plan**

#### **DHCD Description of CIPs:**

The Capital Improvement Plan (CIP) is a five year plan which identifies capital projects, provides a planning scope, schedule and budget for each capital project and identifies options for financing and implementing the plan. The CIP identifies anticipated spending for each Department of Housing and Community Development (DHCD) fiscal year (July 1 to June 30) based on the project schedules.

Local Housing Authorities (LHAs) receive yearly awards from DHCD (Formula Funding Awards) which they target to their most urgent capital needs in their CIP. They may also receive special awards from DHCD for specific projects which meet specific criteria. Special awards may be given for certain emergency, regulation compliance, energy and water conservation, and other projects. The first three years of the CIP are based on actual awards made to the LHA, while years four and five are based on estimated planning amounts, not actual awards.

LHAs may sometimes secure other sources of funding and assistance that you will note in their CIP, such as: Community Preservation Act (CPA) funding, Community Development Block Grant (CDBG) funding, Local Affordable Housing Trust Funds (AHTF), HOME grants, income from leasing a cell tower on their property, savings from net meter credit contracts with solar developers, utility rebates and contracted work from utility providers, and Sheriff's Department work crews. However, not all of these funding sources are available every year, or in all communities.

The CIP includes the following parts:

- A table of available funding sources and amounts
- A list of planned capital projects showing spending per fiscal year
- A table showing special awards and other funding for targeted projects, if any, which supplements Formula Funding awarded to the LHA
- A 'narrative' with a variety of additional information.

#### **Additional Remarks by Reading Housing Authority**

One of the main goals in the RHA's CIP is to address the needs of an aging population who have an increasing need for ADA compliance units, while also while protecting by conducting feasibility studies to assess how we can best accommodate such requests. The CIP asserts we would conduct an onsite feasibility study to determine if a fully ADA unit or units are possible and at what costs so that we may plan accordingly.

### **Capital Improvement Plan (CIP)**

# Aggregate Funding Available for Projects in the First Three Years of the CIP:

Category of Funds	Allocation	Planned Spending	Description
Balance of Formula Funding (FF)	\$214,951.74		Total of all FF awards minus prior FF spending
LHA Emergency Reserve	\$21,495.17		Amount to reserve for emergencies
Net FF Funds (First 3 Years of the CIP)	\$193,456.57		Funds to plan & amount actually planned in the first 3 years of the CIP
ADA Set-aside	\$1,558.82	\$1,558.82	Accessibility projects
DMH Set-aside	\$0.00	\$0.00	Dept. of Mental Health facility
DDS Set-aside	\$3,246.88	\$3,246.88	Dept. of Developmental Services facility
Unrestricted Formula Funding (FF)	\$188,650.87	\$225,939.49	Funds awarded by DHCD to be used on projects selected by the LHA and approved by DHCD.
Special DHCD Funding	\$1,800.00	\$1,800.00	Targeted awards from DHCD
Community Development Block Grant (CDBG) Funds	\$0.00	\$0.00	Federal funds awarded by a city or town for specific projects.
Community Preservation Act (CPA) Funds	\$0.00	\$0.00	Community Preservation Act funds awarded by a city of town for specific projects.
Operating Reserve(OR) Funds	\$0.00	\$0.00	Funds from the LHA's operating budget.
Other Funds	\$0.00	\$0.00	Funds other than those in the above categories. See explanation below.
Total funds and planned spending	\$195,256.57	\$232,545.19	Total of all anticipated funding available for planned projects and the total of planned spending.

#### Capital Improvement Plan (CIP)

#### **CIP Definitions:**

**ADA Set-aside** is funding allocated within the Formula Funding (FF) for use on projects that improve accessibility for people with disabilities. 10% of FF awards are designated for this purpose.

**Available State Bond Funding** is the amount of State Bond Funding available to the LHA for the first three years of the CIP. It is calculated by totaling all of FF and Special Awards granted to the LHA through the end of the third year of the plan and subtracting the amount of these funds spent prior to July 1 of the first year of the plan.

**Amount spent prior to the plan** is the total amount of Formula Funding (FF) and Special Awards spent prior to July 1 of the first year of the plan.

**Capital project** is a project that adds significant value to an asset or replaces building systems or components. Project cost must be greater than \$1000.

CDBG stands for Community Development Block Grant, a potential source of project funds.

CPA stands for Community Preservation Act, a potential source of project funds.

**CapHub Project Number** is the number given to projects entered into DHCD's project management system known as CapHub.

**DMH Set-aside** is funding allocated within the Formula Funding (FF) for use on facilities leased to the Department of Mental Health (DMH) program vendors, if any exist at this LHA.

**DDS Set-aside** is funding allocated within the Formula Funding (FF) for use on facilities leased to the Department of Developmental Services (DDS) program vendors, if any exist at this LHA.

**Formula Funding** (FF) is an allocation of state bond funds to each LHA according to the condition (needs) of its portfolio in comparison to the entire state-aided public housing portfolio.

**Operating Reserve** is an account, funded from the LHA operating budget, primarily used for unexpected operating costs, including certain extraordinary maintenance or capital projects.

**Other Funds** could include other funding by the city or town or from other sources.

**Special Awards** are DHCD awards targeted to specific projects. Award programs include funds for emergencies beyond what an LHA can fund, for complying with regulatory requirements, for projects that will save water or energy use, and various other programs the department may run from time to time.

Total Cost is the sum of investigation, design, administration, permitting, and construction costs for a project

**Unrestricted Formula Funding (FF)** is money awarded to the LHA by DHCD under the Formula Funding program other than amounts set aside (restricted) for accessibility improvements or for facilities operated by DMH or DDS.

# Annual Plan Capital Improvement Plan (CIP)

#### **Regional Capital Assistance Team**

Reading Housing Authority participates in the Regional Capital Assistance Team (RCAT) program and project implementation responsibilities are as follows:

o For projects with construction cost under \$10,000, the LHA has the sole responsibility to initiate, implement and manage the project. RCAT offers technical assistance upon request.

o For projects with construction cost between \$10,000 and \$100,000 the RCAT will have lead responsibility to initiate, implement and manage the project with both DHCD and LHA involvement and oversight throughout the process. For projects in this range, the LHA will work with the RCAT Project Manager who will contact the LHA to initiate projects.

o For projects with construction cost over \$100,000, or projects below that threshold that are complex or have a subsequent phase that exceeds \$100,000 construction cost, DHCD will take the lead and draft a WO or RFS to hire a designer to prepare plans and specs. RCAT will not be involved in the implementation of projects in this range and the LHA will continue to work directly with the DHCD Project Manager and DHCD design staff.

## **Capital Improvement Plan (CIP)**

Formula Funding and Special DHCD Award Planned Spending - Other funding not included

Cap Hub Project Number	Project Name	Development(s)	Total Cost	Amount Spent Prior to Plan	Remaining Planned for 2021	fy2022 Planned	fy2023	fy2024	fy2025	fy2026
246017	2008 FF Master CFA	TANNERVILLE 1 667-01	\$7,900	\$7,900	\$0	\$0	\$0	\$0	\$0	\$0
246062	FF: Exterior Door Replacment, Entrance & Balcony Area Repairs 667-1 & 2	TANNERVILLE 1 667-01	\$191,734	\$133,451	\$0	\$0	\$0	\$0	\$0	\$0
246065	Installation of new locksets in elderly complex (Bldgs 4-17) and (Bldgs 29-37)	TANNERVILLE 1 667-01	\$18,995	\$18,700	\$0	\$0	\$0	\$0	\$0	\$0
246066	Thermostats Dev Wide 667-1, 667-2	TANNERVILLE 1 667-01	\$26,031	\$14,879	\$16,859	\$500	\$0	\$0	\$0	\$0
246068	H&S FY20: Repairing of sidewalks and trip hazards/paving		\$9,000	\$7,200	\$1,800	\$0	\$0	\$0	\$0	\$0
246069	Bathroom Exhaust Fans Dev-Wide	667-1, 667-2	\$91,848	\$3,500	\$16,509	\$75,340	\$0	\$0	\$0	\$0
246070	Replace Waste Line / Excavation and Paving	Parker/Pleasant 705-02	\$22,475	\$20,475	\$0	\$0	\$0	\$0	\$0	\$0
•	FISH 246055 Replacement of Water Heaters_667-1 & 667-2	TANNERVILLE 1 & 2	\$16,553	\$0	\$16,553	\$0	\$0	\$0	\$0	\$0

## **Capital Improvement Plan (CIP)**

Formula Funding and Special DHCD Award Planned Spending - Other funding not included

Cap Hub Project Number	Project Name	Development(s)	Total Cost	Amount Spent Prior to Plan	Remaining Planned for 2021	fy2022 Planned	fy2023	fy2024	fy2025	fy2026
•	667-1 and 667-2 Acoustic Insulation Dev-Wide	TANNERVILLE 1 667-01	\$120,000	\$0	\$0	\$0	\$59,978	\$60,023	\$0	\$0
•	Feasibility Study for Fully ADA Unit	TANNERVILLE 1 667-01	\$9,900	\$0	\$0	\$0	\$9,900	\$0	\$0	\$0
•	New Bathroom LED Light Fixtures and Under Cabinet Lights	TANNERVILLE 1 667-01	\$50,600	\$0	\$0	\$0	\$0	\$0	\$50,600	\$0
•	Front Door ADA Openers	TANNERVILLE 1 667-01	\$55,000	\$0	\$0	\$0	\$0	\$0	\$0	\$55,000
•	Standby Generator Installation	TANNERVILLE 1 667-01	\$63,125	\$0	\$0	\$0	\$0	\$30,317	\$32,809	\$0
•	Replace the drafty basement windows	BANCROFT 689-01	\$2,577	\$0	\$0	\$0	\$2,577	\$0	\$0	\$0
•	Replace Existing Fence	BANCROFT 689-01	\$9,900	\$0	\$0	\$0	\$9,900	\$0	\$0	\$0
TOTALS			\$695,637	\$206,104	\$51,721	\$75,840	\$82,355	\$90,340	\$83,409	\$55,000

## **Capital Improvement Plan (CIP)**

#### FUNDS IN ADDITION TO ANNUAL FORMULA FUNDING AWARD

Cap Hub	Project Name	DHCD Special		Special DHCD Awards			Other Funding			
Project Number		Award Comment	Emergency Reserve	Compliance Reserve	Sustain- ability	Special Awards	CDBG	СРА	Operating Reserve	Other Funds
246062 246068	FF: Exterior Door Replacment, Entrance & Balcony Area Repairs 667-1 & 2 H&S FY20:	H&S FY20:	\$0 \$0	\$0 \$0	\$0 \$0	\$0 \$9,000	\$0 \$0	\$0 \$0	\$0 \$0	\$40,000 \$0
TOTALS	Repairing of sidewalks and trip hazards/paving	Repairing of sidewalks and trip hazards/paving	\$0	\$0	\$0	\$9,000	\$0	\$0	\$0	\$40,000

## Capital Improvement Plan (CIP) Narrative

## **Including Requests to DHCD & Supporting Statements**

#### 1. Request for increased spending flexibility.

DHCD designates a spending target (cap share) and an allowable spending range for each year of the CIP. A Housing Authority may request to shift the cap shares of the first three years in order to increase scheduling flexibility. A CIP utilizing this flexibility is called an Alternate CIP. The total spending over three years and over five years must continue to meet the limits set by DHCD. DHCD will approve an Alternate CIP only with acceptable justification and only if funding is available.

Reading Housing Authority has submitted an Alternate CIP with the following justification:

• We have urgent projects that require excess spending in year 1 or 2.

Our Capshare of existing projects exceeds our allowance in year 1. We still fall within the allowable range for our 3 and 5 year total.

#### 2. Request for additional funding.

A Housing Authority may request additional funding from DHCD for projects that qualify as emergencies, required legal compliance upgrades, or sustainability improvements.

Reading Housing Authority has not requested additional funding.

#### 3. Overall goals of the Housing Authority's CIP

Our goal of our CIP is to address the needs of an aging population while also while protecting our housing assets. We're putting an emphasis on future ADA projects with feasibility studies

#### 4. Changes from the Housing Authority's previous CIP

Every new CIP differs from the previous CIP because projects have been completed and a new year has been added with new projects. These changes and other significant changes to the content of the CIP are highlighted below:

We've added an ADA feasibility study to determine if a fully ADA unit or units are possible. We also would like the cost associated with doing so for planning purposes.

We also added a lighting project as well as a fence.

#### 5. Requirements of previous CIP approval

There were no special conditions attached to the approval of our previous CIP.

# Annual Plan Capital Improvement Plan

Prepared for Submittal to DHCD

#### 6. Quarterly capital reports

Our most recent quarterly capital report (form 80 and 90) was submitted on 11/03/2020.

#### 7. Capital Planning System (CPS) updates

Our CPS facility data has been updated with current condition information, including changes resulting from projects completed in the past year, as of 12/15/2020.

#### 8. Project priorities

All the projects in our CIP are high priority (Priority 1 and 2 projects).

#### 9. High priority deficiencies

We have not been able to include all of our high priority (CPS priority 1 and 2) projects in our CIP:

See attached:

#### 10. Accessibility

We have identified the following accessibility deficiencies in our portfolio:

We have no ADA Units and built in a feasibility study to hopefully change that.

We have incorporated the following projects in our CIP to address accessibility deficiencies: ADA Feasibility Study

#### 11. Special needs development

Reading Housing Authority has one or more special needs (167 or 689 programs) development. We have completed the service provider input process according to the required procedures detailed in the lease agreement and held an annual meeting with the service provider staff at all special needs developments as of 11/16/2020.

#### 12. Energy and water consumption

Our 12 most recent monthly energy reports are for months 11/2019 to 10/2020.

The following table lists the DHCD thresholds for Per Unit Monthly (PUM) expense for electricity, natural gas, oil, and water use and the developments at the Housing Authority that have expenses in excess of the thresholds, if any.

# Annual Plan Capital Improvement Plan

Prepared for Submittal to DHCD

	Electric PUM > Threshold	Gas PUM > Threshold	Oil PUM > Threshold	Water PUM > Threshold
Threshold PUM:	\$100	\$80	\$50	\$60
	667-01			705-01
	667-02			667-01
				667-02
				705-02

Our 667-1 and 2 are electric heat. We are on municipal electric and do not qualify for LEAN incentive programs.

We had a grant in 2012 and replaced all toilets with low flow toilets.

-We're adding low flow shower heads through operating

#### 13. Energy or water saving initiatives

Reading Housing Authority is not currently pursuing any energy or water-saving audits or grants that could affect CIP project scope, costs or timing of projects.

#### 14. Vacancy rate

Our unadjusted vacancy rate reported to DHCD is as follows. (The unadjusted vacancy rate captured in these figures is the percentage of ALL housing units that are vacant, including both offline units being used for other purposes and units with DHCD vacancy waivers.)

0% c. 667 (DHCD Goal 2%)

0% c. 200 (DHCD Goal 2%)

0% c. 705 (DHCD Goal 2%)

#### 15. Vacancies

Reading Housing Authority has no units listed as vacant, proposed to be vacant, or at risk of becoming vacant.

#### 16. Other comments

We're hoping the feasibility study determines we're able to convert some of our existing units to ADA in the near future.

#### Maintenance and Repair Plan

#### **Maintenance Objective**

The goal of good property maintenance at a public housing authority is to serve the residents by assuring that the homes in which they live are decent, safe, and sanitary.

#### **About This Maintenance and Repair Plan**

This Maintenance & Repair Plan consists of several subsections describing maintenance systems followed by charts showing typical preventive maintenance, routine maintenance, and unit inspection tasks and schedules. These subsections are:

- a. Classification and Prioritization of Maintenance Tasks Defines and prioritizes types of work to be accomplished by maintenance staff and vendors. Explains how the housing authority is expected to respond to work orders (tasks or requests) based on the work order classification.
- b. **Emergency Response System** Defines what constitutes an emergency and how to notify staff of an emergency.
- c. **Normal Maintenance Response System** How to contact the maintenance staff for a non-emergency request.
- d. **Work Order Management** Description of the housing authority's system for managing work orders (tasks and requests).
- e. **Maintenance Plan Narrative & Policy Statement** Self-assessment, basic information, and goals for the coming year, along with a description of the housing authority's maintenance program.
- f. **Preventive Maintenance Schedule** A listing and schedule of tasks designed to keep systems and equipment operating properly, to extend the life these systems and equipment, and to avoid unexpected breakdowns.
- g. **Routine Maintenance Schedule** A listing and schedule of ordinary maintenance tasks such as mopping, mowing, raking, and trash collection required to keep the facilities in good condition.
- h. **Unit Inspections** Scheduling of annual unit inspections.

#### **Classification and Prioritization of Maintenance Tasks**

Maintenance items are tracked as "work orders" and are classified in the following categories. They are prioritized in the order listed. The following classifications and prioritization are required by the Department of Housing and Community Development (DHCD).

- I. **Emergencies** Emergencies are only those conditions which are **immediately threatening** to the life or safety of our residents, staff, or structures.
  - Goal: initiated with 24 to 48 hours.
- II. Vacancy Refurbishment Work necessary to make empty units ready for new tenants.
  - After emergencies, the refurbishment of vacancies for immediate re-occupancy
    has the highest priority for staff assignments. Everyday a unit is vacant is a day of
    lost rent.
  - Goal: vacancy work orders are completed within 30 calendar days or if not completed within that timeframe, LHA has a waiver.
- III. **Preventive Maintenance** Work which must be done to **preserve and extend the useful life** of various elements of your physical property and avoid emergency situations.
  - A thorough Preventive Maintenance Program and Schedule that deals with all elements of the physical property is provided later in the document.
  - The Preventive Maintenance Program is reviewed and updated annually and as new systems and facilities are installed.
- IV. **Programmed Maintenance** Work which is important and is completed to the greatest extent possible within time and budget constraints. Programmed maintenance is grouped and scheduled to make its completion as efficient as possible. Sources of programmed maintenance include:
  - Routine Work includes those tasks that need to be done on a regular basis to keep our physical property in good shape. (Mopping, Mowing, Raking, Trash, etc.)
  - Inspections are the other source of programmed maintenance.
    - o Inspections are visual and operational examinations of parts of our property to determine their condition.
    - o All dwelling units, buildings and sites must be inspected at least annually.
    - O Goal: Inspection-generated work orders are completed within 30 calendar days from the date of inspection, OR if cannot be completed within 30 calendar days, are added to the Deferred Maintenance Plan or the Capital Improvement Plan in the case of qualifying capital repairs (unless health/safety issue).
- V. **Requested Maintenance** Work which is requested by residents or others, does not fall into any category above, and should be accomplished as time and funds are available.
  - Requests from residents or others for maintenance work which does not fall into one of the other categories has the lowest priority for staff assignment.
  - Goal: Requested work orders are completed in 14 calendar days from the date
    of tenant request or if not completed within that timeframe (and not a health or
    safety issue), the task is added and completed in a timely manner as a part of
    the Deferred Maintenance Plan and/or CIP.

Additional Remarks by the Reading Housing Authority PHA web.

# Annual Plan 2022 Maintenance and Repair Plan

#### **Emergency Request System**

For emergency requests call the numbers listed here. Qualifying emergency work requests are listed below.

METHOD	CONTACT INFO.	TIMES	
Call LHA at Phone Number	781-944-6755	Mon-Friday 9am to 4pm	
Other	781-944-6755	all other times	

List of Emergencies - Emergencies are those conditions which are immediately threatening to the life or safety of our residents, staff, or structures. The following is a list of typical conditions that warrant an emergency response. If there is an emergency condition whether or not enumerated on this list please notify the office or answering service at the numbers listed above. If you have any questions regarding this list or other matters that may constitute an emergency, please contact the Reading Housing Authority main office.

QUALIFYING EMERGENCY WORK REQUESTS
Fires of any kind (Call 911)
Gas leaks/ Gas odor (Call 911)
No electric power in unit
Electrical hazards, sparking outlets
Broken water pipes, flood
No water/ unsafe water
Sewer or toilet blockage
Roof leak
Lock outs
Door or window lock failure
No heat
No hot water
Snow or ice hazard condition
Dangerous structural defects
Inoperable smoke/CO detectors, beeping or chirping

#### **Normal Maintenance Request Process**

Make normal (non-emergency) maintenance requests using the following methods:

METHOD	CONTACT INFO.	TIMES
Text Phone Number		
Call Answering Service		
Call Housing Authority Office	781-944-6755	Mon-Friday 9am to 4pm
Submit Online at Website		
Email to Following Email		
Other	781-944-6755	all other times

#### **Work Order Management**

A. DHCD review of this housing authority's operations shows that the authority uses the following system for tracking work orders:

Type of work order system: DHCD's usual on-site review for this housing authority's work order system was cancelled due to the COVID-19 emergency.

Work order classification used:

Emergency	
Vacancy	
Preventative	
Maintenance	
Routine	
Inspections	
Tenant Requests	

B. We also track deferred maintenance tasks in our work order system.

C. Our work order process includes the following steps:

Step	Description	Checked steps are used by LHA
1	Maintenance Request taken/submitted per the standard procedures listed above for the Emergency Request System and the Normal Maintenance Request Process.	<b>V</b>
2	Maintenance Requests logged into the work system	<b>✓</b>
3	Work Orders generated	$\checkmark$
4	Work Orders assigned	<b>✓</b>
5	Work Orders tracked	$\checkmark$
6	Work Orders completed/closed out	<b>✓</b>
7	Maintenance Reports or Lists generated	$\checkmark$

#### Maintenance Plan Narrative

Following are Reading Housing Authority's answers to questions posed by DHCD.

A. Narrative Question #1: How would you assess your Maintenance Operations based on feedback you've received from staff, tenants, DHCD's Performance Management Review (PMR) & Agreed Upon Procedures (AUP), and any other sources?

Over the past two years, the RHA maintenance operations has become more cost effective by reducing contract costs and utilizing inhouse force account labor for non-routine maintenance. The ability to incorporate non-routine maintenance into day to day operations has proved practical in efforts to maintain solvency. Additionally, residents have expressed that they prefer when work is completed in their unit, that it be done by our long time maintenance staff, who they know and trust. Residents often communicate that they believe the RHA has a rapid response system in place for resolving work orders.

B. Narrative Question #2: What changes have you made to maintenance operations in the past year?

n/a

C. Narrative Question #3: What are your maintenance goals for this coming year?

To work with maintenance and tenant selection staff in reducing vacant unit turnover time by establishing and adhering to time performance benchmarks within the authority. Aging units are requiring more updating and maintenance upon vacancy, coupled with difficulties filling units via the CHAMP system has impacted turnover time.

# Annual Plan 2022 Maintenance and Repair Plan

#### D. Maintenance Budget Summary

The budget numbers shown below are for the consolidated budget only. They do not include values from supplemental budgets, if any.

	Total Regular Maintenance Budget	Extraordinary Maintenance Budget
Last Fiscal Year Budget	\$158,023.00	\$53,450.00
Last Fiscal Year Actual Spending	\$162,676.00	\$43,607.00
Current Fiscal Year Budget	\$157,301.00	\$46,231.00

#### E. Unit Turnover Summary

# Turnovers Last Fiscal Year	6
Average time from date vacated to make Unit "Maintenance Ready"	23 days
Average time from date vacated to	23 day3
lease up of unit	56 days

#### **Attachments**

These items have been prepared by the Reading Housing Authority and appear on the following pages:

<u>Preventive Maintenance Schedule</u> - a table of preventive maintenance items showing specific tasks, who is responsible (staff or vendor), and the month(s) they are scheduled

<u>Deferred Maintenance Schedule</u> - a table of maintenance items which have been deferred due to lack of resources.

# Reading Housing Authority Maintenance Plan

(FINAL Draft)

Table of Contents Pages #

MAINTENANCE PLAN DOCUMENT – DESCRIPTION & INSTRUCTIONS	1
SECTION 1 – MAINTENANCE PLAN SUMMARY	1
Housing Authority General Maintenance & Repair Statement of Priorities	1
Emergency Response System-Standard Operating Procedure (SOP) (2 pages)	2
Normal Maintenance Response System-Standard Operating Procedure (SOP)	4
Maintenance Plan Narrative	5
Work Order Management	6
SECTION 2 – MAINTENANCE SCHEDULES & CHECKLISTSError! Bookmark not defined.	
Routine Maintenance Schedule &	
Checklist Error! Bookmark not defined.	
Preventive Maintenance Schedule &	
Checklist Error! Bookmark not defined.	
Inspection Schedule - Buildings, Grounds &	
UnitsError! Bookmark not defined.	

#### **MAINTENANCE PLAN DOCUMENT - DESCRIPTION & INSTRUCTIONS**

The **Maintenance Plan (MP) document** has separate <u>fillable sections</u> for the Maintenance Plan Summary and the Maintenance Schedules and Checklists.

#### 1. Maintenance Plan Summary (in Word)

#### a. Statement of Priorities

• Definitions of Emergency, Vacancy Refurbishment, Preventive Maintenance, Programmed Maintenance, Requested Maintenance.

#### b. Emergency Response Standard Operating Procedure or SOP

 How the Reading Housing Authority (RHA) responds to an emergency call and how the Staff and Residents are informed about what constitutes an Emergency.

#### c. Normal Maintenance Response SOP

 How the Reading Housing Authority (RHA) responds to a Regular Maintenance Call (a nonemergency) and how the Staff and Residents are informed about what constitutes a Regular Maintenance Call.

#### d. Maintenance Plan Narrative

• A summary of Budgets and Deferred Maintenance.

#### e. Work Order Management

How Work Orders are managed by the RHA.

#### 2. Maintenance Schedules and Checklists (Word, Excel file is available).

#### a. Work Plan for Preventive and Routine Maintenance, and Inspections

- A Schedule and Checklist of various Maintenance and Inspections items.
- The Checklist items and the Schedule (when work is performed) are both editable by the RHA and Maintenance to suit specific local conditions and procedures.

#### **SECTION 1 – MAINTENANCE PLAN SUMMARY**

#### Instructions

- 1. RHA should review and complete this document by providing the information requested.
- 2. The completed document should be kept on file by the RHA and submitted as part of the Annual Plan submission (see attached Memorandum, dated May 9, 2018).

## Housing Authority General Maintenance & Repair Statement of Priorities

- I. <u>Emergencies</u> Emergencies are only those conditions which are **immediately threatening** to the life or safety of our residents, staff, or structures.
  - Goal: initiated with 24 to 48 hours.
- II. <u>Vacancy Refurbishment</u> Work necessary to make empty units ready for new tenants.
  - After emergencies the refurbishment of vacancies for immediate re-occupancy has the highest priority for staff assignments. **Everyday a unit is vacant is a day of lost rent**.
  - Goal: vacancy work orders are completed within 30 calendar days or if not completed within that timeframe, RHA has a waiver.
- III. <u>Preventive Maintenance</u> Work which must be done to preserve and extend the useful life of various elements of your physical property and avoid emergency situations.
  - A thorough Preventive Maintenance Program and Schedule that deals with all elements of the physical property is provided later in the document.
  - The Preventive Maintenance Program is reviewed and updated annually and as new systems and facilities are installed.
- IV. <u>Programmed Maintenance</u> Work which is important and is completed to the greatest extent possible within time and budget constraint. Programmed maintenance is grouped and scheduled to make their completion as efficient as possible. Sources of programmed maintenance include:
  - 1. <u>Routine Work</u> includes those tasks that need to be done on a regular basis to keep our physical property in good shape. (Mopping, Mowing, Raking, Trash, etc.)
  - 2. <u>Inspections</u> are the other source of programmed maintenance.
    - Inspections are visual and operational examinations of parts of our property to determine their condition.
    - All dwelling units, buildings and properties must be inspected at least annually.
    - Goal: Inspection work orders are completed within 30 calendar days from the date of inspection, OR if cannot be completed within 30 calendar days, are added to the Deferred Maintenance Plan or the Capital Improvement Plan in the case of qualifying capital repairs (unless health/safety issue).
- V. <u>Requested Maintenance</u> Work which is **requested by residents or others**, does not fall into any category above, and should be accomplished as time and funds are available.
  - Requests from residents or others for maintenance work which does not fall into one of the other categories has the lowest priority for staff assignment.
  - Goal: Requested work orders are completed in 14 calendar days from the date of tenant request or if not completed within that timeframe (and not a health or safety issue), the task is added and completed in a timely manner as a part of the Deferred Maintenance Plan and/or CIP.

Note: If RHA has any examples, please list them below with any other additional comments.

additional RHA comments/content:	

# Emergency Response System-Standard Operating Procedure (SOP) (2 pages)

#### **Emergency Response System – Two Key Parts:**

- 1) System for responding to Emergencies: There exists an after-hours on call system to respond to emergency maintenance requests 24 hours a day and the system documents the results of that response.
- 2) Distributed Definition of What an Emergency is: RHA maintains a list (see list below) of items that are considered an emergency. Residents and staff should have a clear definition of what an emergency is.

#### **System for Responding to Emergencies:**

1. Does RHA have a 24 hour system for responding to emergencies?

YES	NO
х	

2. List of Emergencies.

The following is a list of matters that DHCD, the State Sanitary Code and RHA deems an Emergency. If you have any questions regarding this list or other matters that may constitute an Emergency, please contact RHA main office.

EMERGENCY
Fires of any kind
Gas leaks
Electric power failures
Water leaks
Toilet or sink blockage
Smoke or CO2 detectors
Roof leak
Security lock failure
Lock outs
No heat
No hot water
Inoperative refrigerator
Damage to building
Snow or ice storm

NOT CONSIDERED EMERGENCIES		
Faucet dripping	A hole in a wall	
Closet door off track	A door squeaking	
Screen with a hole in it	Cobwebs in a corner	
Stove burner not working	Paint is peeling	

3. How can tenants get in contact with the RHA if they have an **Emergency** at any time day or night?

METHOD	CONTACT INFO.	TIMES
Can Call Office during non-business hours	781-944-6755	24 hours 7 days a week
and select "emergency #" when		
<u>prompted</u>		
Can Call RHA at Phone Number	781-944-6755	9:00 AM to 4 PM M-TR
		9:00 AM to 12PM F

4. Has RHA distributed this Emergency Contact procedure to:

	YES	NO
Tenants	Х	
Staff	х	

## Normal Maintenance Response System-Standard Operating Procedure (SOP)

#### **Non-Emergency Response System:**

• 1) System for Responding to **Non-Emergencies**: There exists a contact system to respond to **Non-Emergency** maintenance requests the system documents the results of that response.

#### **System for Responding to Non-Emergencies:**

1. Does RHA have a system for responding to normal maintenance (Non-emergencies)?

YES	NO
X	

2. How can tenants get in contact with RHA if they have a **Non-emergency** at any time day or night?

METHOD	CONTACT INFO.	TIMES
Can Call RHA at Phone Number	781-944-6755	24 hours a day they can leave a
		message for non-emergencies
Or walk in- During Business Hours		

3. Has RHA distributed this Contact procedure to:

	YES	NO
Tenants	X	
Staff	Х	

# Maintenance Plan Narrative

Narrative Question # 1	How would you assess your Maintenance Operations based on feedback your received from staff, tenants, DHCD (PMR & AUP), and any other sources?	
We've received no complaints from tenants on our maintenance operations. Our PMR revealed we need to focus		
more attention to our paper trail which we are actively working on. Including the creation of this maintenance		
nlan document		

Narrative Question # 2	What changes have you made to maintenance operations since your last Annual Plan submission?
	plete our annual inspections upon apartment recertification. This will ensure arise from inspections can be addressed in a timely fashion.

Narrative Question #	What are your maintenance goals for this coming year?
3	
We are focusing on follow	wing and documenting our new maintenance plan.

Maintenance Budget Summary			
	Overall	Extraordinary	Date
	Budget	Maintenance	
<b>Current Fiscal Year Budget</b>			
Current Fiscal Year Spent to date			
This upcoming Fiscal year Budget			

Unit Turnover Summary		
# Turnovers last Fiscal year		
Average time to make Unit "Maintenance Ready"		
Average time to Lease –up unit		

Additional RHA comments/content:		

# Work Order Management

RHA Uses the following type of Work Order System to record and track all work completed. **Type of Work Order System** Check Comments

One	
X	PHA WEB

Work orders are created using the foll types/categories: (check all that apply	•
Emergency	х
Vacancy	х
Preventive Maintenance	х
Inspections	х
Routine	х
Tenant Requests	х

## **Work Order Process:**

Step	Step Description	YES/NO
1	Maintenance Request taken/submitted per the Standard Operating procedures above	х
2	Maintenance Requests logged into a computerized system or manual log	X
3	Maintenance Report(s) or List(s) generated	X
4	Work Orders Generated	X
5	Work Orders Assigned	X
6	Work Orders Tracked	X
7	Work Orders Completed/Closed Out	х

If the above process differs for any of the categories of Work Orders please describe how the process differs:

# Reading Housing Authority Deferred Work Order Report

Filter Criteria Includes: 1) Project: All Projects, 2) Deferred Type: All Types, 3) Deferred Note: N/A, 4) Completed: From 1/1/2019

Work Order Number	Completed Date/Time	Deferred Note	Deferred Type
3380	9/26/2019 9:03 AM	89 Oakland replace 2nd floor bathroom ceiling.	Deferred Maintenance Plan
3381	9/26/2019 9:12 AM	32-8 Replace bathroom fan motor.	Deferred Maintenance Plan
3382	9/26/2019 9:16 AM	36-8 Replace bathroom fan motor.	Deferred Maintenance Plan
3383	9/26/2019 9:17 AM	32-3 Replace bathroom fan motor.	Deferred Maintenance Plan
3384	9/26/2019 9:19 AM	30-4 Replace bathroom fan motor.	Deferred Maintenance Plan
3385	9/26/2019 9:20 AM	32-1 Replace bathroom fan motor.	Deferred Maintenance Plan
3386	9/26/2019 9:21 AM	29-7 Replace bathroom fan motor.	Deferred Maintenance Plan
3387	9/26/2019 9:23 AM	29-4 Replace bathroom fan motor.	Deferred Maintenance Plan
3843	4/17/2020 8:00 AM	4-7 Replace bathroom fan motor.	Deferred Maintenance Plan

**End of Report** 

#### **Operating Budget**

The tables on the following pages show the approved budget and actual income and spending per budget account (row) for the fiscal year ending 06/30/2020. It also shows the approved budget for the current year (2021) if there is one, and the percent change from last year's spending to this year's approved budget. The final column shows the current approved amount for each account divided by the number of housing units and by 12 months to show the amount per unit per month (PUM). The chart does not show a draft budget for the coming fiscal year as that will typically be developed in the final month of the fiscal year.

The budget format and accounts are mandated by the Department of Housing and Community Development (DHCD). For a better understanding of the accounts and discussion of special situations see the notes following the budget tables and the "Definitions of Accounts" at the end of this section.

The LHA maintains a consolidated budget (400-1) for all state-aided 667 (Elderly), 200 (family), and 705 (scattered site family) developments owned by the LHA. It does not maintain separate budgets for each development.

#### **LHA Comments**

We submitted our Budget to DHCD and awaiting approval.

#### **Operating Reserve**

The LHA's operating reserve is the amount of funds that an LHA sets aside to sustain itself during lean years, or to remedy urgent health and safety concern or address deferred maintenance items. In addition, while DHCD approves a fixed non-utility operating budget level for every LHA (called the Allowable Non-Utility Expense Level, or ANUEL), LHAs can propose a budget that exceeds that level, with the additional cost to be funded from the Operating Reserve, as long as the reserve will still remain above the minimum threshold set by DHCD.

DHCD defines a full (100%) Operating Reserve (OR) amount to be equal to one-half of the previous year's operating expenses and requires LHAs to maintain a minimum OR of 35% of this amount to cover any unplanned but urgent needs that may arise during the year and that can't be funded by the operating budget. If the reserve is between 20% and 35% of the full level, the LHA must obtain prior written approval from DHCD to spend reserve funds, unless the expense is to resolve a health and safety issue. If the reserve is below the 20% level, the LHA can only spend OR funds on health and safety issues. In both cases, the LHA should address the health and safety issue immediately but must retroactively inform DHCD and obtain its approval.

The Reading Housing Authority operating reserve at the end of fiscal year 2020 was \$258,886.00, which is 99% of the full reserve amount defined above.

Consolidated Budget (400-1) for all state-aided 667 (Elderly), 200 (family), and 705 (scattered site family) developments owned by Reading Housing Authority.

owned by Reading Housing Authority.										
REVENUE										
Account Number	Account Class	2020 Approved Revenue Budget	2020 Actual Amounts Received	2021 Approved Revenue Budget	% Change from 2020 Actual to 2021 Budget	2021 Dollars Budgeted per Unit per Month				
3110	Shelter Rent - Tenants	\$474,000.00	\$482,127.00	\$0.00	0%	\$0.00				
3111	Shelter Rent - Tenants - Fraud/Retroactive	\$0.00	\$0.00	\$0.00	0%	\$0.00				
3115	Shelter Rent - Federal Section 8	\$0.00	\$0.00	\$0.00	0%	\$0.00				
3190	Nondwelling Rentals	\$0.00	\$0.00	\$0.00	0%	\$0.00				
3400	Administrative Fee - MRVP	\$0.00	\$0.00	\$0.00	0%	\$0.00				
3610	Interest on Investments - Unrestricted	\$400.00	\$812.00	\$0.00	0%	\$0.00				
3611	Interest on Investments - Restricted	\$0.00	\$0.00	\$0.00	0%	\$0.00				
3690	Other Revenue	\$4,840.00	\$4,147.00	\$0.00	0%	\$0.00				
3691	Other Revenue - Retained	\$0.00	\$3,188.00	\$0.00	0%	\$0.00				
3692	Other Revenue - Operating Reserves	\$0.00	\$0.00	\$0.00	0%	\$0.00				
3693	Other Revenue - Energy Net Meter	\$0.00	\$0.00	\$0.00	0%	\$0.00				
3801	Operating Subsidy - DHCD (4001)	\$53,286.00	\$24,600.00	\$0.00	0%	\$0.00				
3802	Operating Subsidy - MRVP Landlords	\$0.00	\$0.00	\$0.00	0%	\$0.00				
3803	Restricted Grants Received	\$0.00	Ī	\$0.00	0%	\$0.00				
3920	Gain/Loss From Sale/Disp. of Prop.	\$0.00	\$0.00	\$0.00	0%	\$0.00				
3000	TOTAL REVENUE	\$532,526.00	\$514,874.00	\$0.00	0%	\$0.00				

Consolidated Budget (400-1) for all state-aided 667 (Elderly), 200 (family), and 705 (scattered site family) developments owned by Reading Housing Authority.

#### **EXPENSES** 2021 % Change 2021 2020 **Dollars** from 2020 2020 Actual **Approved** Approved Budgeted Actual to Amounts Account Expense Expense 2021 Budget. per Unit per Spent Number Account Class Budget **Budget** Month \$63,591.00 \$60,591.00 \$0.00 0% \$0.00 4110 Administrative Salaries \$0.00 \$0.00 0% \$0.00 4120 \$0.00 Compensated Absences \$500.00 \$0.00 \$0.00 0% \$0.00 4130 Legal \$0.00 \$0.00 0% \$0.00 4140 Members Compensation \$0.00 0% \$0.00 4150 Travel & Related Expenses \$740.00 \$0.00 \$0.00 \$0.00 0% \$0.00 Accounting Services \$6,912.00 \$7,262.00 4170 \$0.00 0% \$0.00 \$6,820.00 \$5,286.00 4171 Audit Costs 0% \$0.00 \$0.00 4180 Penalties & Interest \$0.00 \$0.00 4190 Administrative Other \$17,646.00 \$12,560.00 \$0.00 0% \$0.00 \$0.00 \$1,850.00 \$1,710.00 \$0.00 0% 4191 Tenant Organization \$87,409.00 0% \$0.00 4100 TOTAL ADMINISTRATION \$98,059.00 \$0.00 \$0.00 4310 lWater \$57,000.00 \$44,685.00 \$0.00 0% 4320 \$103,000.00 \$84,452.00 \$0.00 0% \$0.00 Electricity \$400.00 \$0.00 \$-14.00 \$0.00 0% 4330 lGas \$0.00 0% \$0.00 4340 lFuel \$0.00 \$0.00 4360 Net Meter Utility Debit/Energy \$0.00 \$0.00 \$0.00 0% \$0.00 Conservation \$0.00 \$0.00 4390 Other \$0.00 \$0.00 0% Solar Operator Costs \$0.00 \$0.00 \$0.00 0% \$0.00 4391 \$0.00 \$0.00 \$0.00 \$0.00 Net Meter Utility Credit (Negative 0% 4392 (Amount \$0.00 4300 TOTAL UTILITIES \$160,400.00 \$129,123.00 0% \$0.00

Consolidated Budget (400-1) for all state-aided 667 (Elderly), 200 (family), and 705 (scattered site family) developments owned by Reading Housing Authority.

#### **EXPENSES**

LAFLINGLS		_	ı	T	1	1
		2020	2020 Actual	2021	% Change	2021 Dollars
		Approved	Amounts	Approved	from 2020	Budgeted per
Account		Expense	Spent	Expense	Actual to	Unit per
Number	Account Class	Budget		Budget	2021 Budget	Month
4410	Maintenance Labor	\$99,131.00	\$99,976.00	\$0.00	0%	\$0.00
4420	Materials & Supplies	\$13,375.00	\$16,016.00	\$0.00	0%	\$0.00
4430	Contract Costs	\$45,517.00	\$46,684.00	\$0.00	0%	\$0.00
4400	TOTAL MAINTENANCE	\$158,023.00	\$162,676.00	\$0.00	0%	\$0.00
4510	Insurance	\$19,613.00	\$18,847.00	\$0.00	0%	\$0.00
4520	Payment in Lieu of Taxes	\$3,126.00	\$3,126.00	\$0.00	0%	\$0.00
4540	Employee Benefits	\$68,705.00	\$66,839.00	\$0.00	0%	\$0.00
4541	Employee Benefits - GASB 45	\$0.00	\$89,574.00	\$0.00	0%	\$0.00
4542	Pension Expense - GASB 68	\$0.00	\$0.00	\$0.00	0%	\$0.00
4570	Collection Loss	\$0.00	\$0.00	\$0.00	0%	\$0.00
4571	Collection Loss - Fraud/Retroactive	\$0.00	\$0.00	\$0.00	0%	\$0.00
4580	Interest Expense	\$0.00	\$0.00	\$0.00	0%	\$0.00
4590	Other General Expense	\$0.00	\$0.00	\$0.00	0%	\$0.00
4500	TOTAL GENERAL EXPENSES	\$91,444.00	\$178,386.00	\$0.00	0%	\$0.00
4610	Extraordinary Maintenance	\$53,450.00	\$43,607.00	\$0.00	0%	\$0.00
4611	Equipment Purchases - Non	\$15,650.00	\$11,228.00	\$0.00	0%	\$0.00
	Capitalized					
4612	Restricted Reserve Expenditures	\$0.00	\$0.00	\$0.00	0%	\$0.00
4715	Housing Assistance Payments	\$0.00	\$0.00	\$0.00	0%	\$0.00
4801	Depreciation Expense	\$0.00	\$65,232.00	\$0.00	0%	\$0.00
4600	TOTAL OTHER EXPENSES	\$69,100.00	\$120,067.00	\$0.00	0%	\$0.00
4000	TOTAL EXPENSES	\$577,026.00	\$677,661.00	\$0.00	0%	\$0.00

# **Annual Plan 2022 Annual Operating Budget**

Consolidated Budget (400-1) for all state-aided 667 (Elderly), 200 (family), and 705 (scattered site family) developments owned by Reading Housing Authority.

#### SHMMARY

SUMMARY						
Account Number	Account Class	2020 Approved Budget	2020 Actual Amounts	2021 Approved Budget	% Change from 2020 Actual to 2021 Budget	2021 Dollars Budgeted per Unit per Month
3000	TOTAL REVENUE	\$532,526.00	\$514,874.00	\$0.00	0%	\$0.00
4000	TOTAL EXPENSES	\$577,026.00	\$677,661.00	\$0.00	0%	\$0.00
2700	NET INCOME (DEFICIT)	\$-44,500.00	\$-162,787.00	\$0.00	0%	\$0.00
7520	Replacements of Equip Capitalized	\$0.00	\$0.00	\$0.00	0%	\$0.00
7540	Betterments & Additions - Capitalized	\$0.00	\$0.00	\$0.00	0%	\$0.00
7500	TOTAL NONOPERATING EXPENDITURES	\$0.00	\$0.00	\$0.00	0%	\$0.00
7600	EXCESS REVENUE OVER EXPENSES	\$-44,500.00	\$-162,787.00	\$0.00	0%	\$0.00

## **Explanation of Budget Accounts**

The following explains how each of the line items is to be prepared.

- <u>3110</u>: <u>Shelter Rent:</u> The shelter rent projection should be based on the current rent roll plus anticipated changes expected from annual rent re-determinations or as a result of regulatory amendments.
- 3111: Shelter Rent Tenants Fraud/Retroactive: This account should be used for the reporting of total rent receipts from residents due to unreported income. These are often called fraud or retroactive balances. In cases where deficit LHAs discover, pursue cases, and have entered into a written fraud/retroactive repayment agreement with a present or former tenant who did not report income, the LHA will be allowed to retain two-thirds of the funds recovered. One third of the total dollar amount recovered should be included in the LHA's quarterly or year-end Operating Statement as Shelter Rent, account #3111, and two-thirds of this total dollar amount should be included in Other Revenue-Retained, account #3691.
- <u>3115</u>: Shelter Rent Section 8: This account applies only to those developments receiving support through the federal government's Housing and Urban Development (HUD) Section 8 New Construction and/or Substantial Rehab Programs.
- <u>3190: Non-Dwelling Rental:</u> This account should be credited with the rents, other than tenants rents reported in line 3110 and 3115, including charges for utilities and equipment, billed to lessees of non-dwelling facilities as well as apartments rented for non-dwelling purposes, such as social service programs.
- <u>3400:</u> Administrative Fee- MRVP/AHVP: This account should be credited with Administrative Fees to be received for the MRVP/AHVP Program. The MRVP/AHVP administrative fee is \$40.00 per unit per month, as of July 1, 2019.
- <u>3610: Interest on Investments Unrestricted:</u> This account should be credited with interest earned on unrestricted administrative fund investments.
- <u>3611: Interest on Investments Restricted:</u> This account should be credited with interest earned on restricted administrative fund investments. For example, an LHA may receive a grant whose use is restricted to a specific purpose, and the interest income earned on that grant may also be restricted to the same purpose.
- <u>3690: Other Operating Revenues</u>: This account should be credited with income from the operation of the project that cannot be otherwise classified. Income credits to this account include, but are not limited to, penalties for delinquent payments, rental of equipment, charges for use of community space, charges to other projects or programs for the use of central office management and maintenance space, commissions and profits from vending machines, including washing machines, and certain charges to residents for additional services, materials, and/or repairs of damage caused by neglect or abuse in accordance with the Department's regulations on lease provisions.
- <u>3691: Other Revenue Retained</u>: This account should be credited with certain miscellaneous revenue to be <u>retained</u> by the LHA, and which is not used to reduce the amount of operating subsidy the LHA is due. The most common examples for this account is receipts for the rental of roof antennas to cell phone providers and net meter credits earned on electricity bills from Net Meter Power Purchase Agreements (PPA's). Generally, surplus LHAs may retain 100% of these savings and deficit LHAs may retain 25% of the savings, with

Standard Account Explanations

the 75% balance used to offset its need for operating subsidy. However, for the period 7/1/16 through 6/30/19, all deficit LHAs may keep 100% of the net meter credit savings.

<u>3692: Other Revenue - Operating Reserves:</u> This account should be credited with funds that LHAs plan to utilize from their operating reserve accounts in excess of the Allowable Non-Utility Expense Level (ANUEL). To be approvable, LHA must maintain the DHCD prescribed operating reserve minimum level after deducting the amount budgeted. The only exception to this is when the expenses are for health and safety issues.

3693: Other Revenue — Net Meter: This account should be normally be credited with 75% of the total net meter credit savings realized by a deficit LHA, while surplus LHAs with net meter credit savings would enter \$0 here. Savings are calculated as the value of the net meter credits appearing on the LHA's electric bills (or, in some cases, paid in cash to the LHA by their utility company), minus the cost of the payments made to the solar power developer under their Power Purchase Agreement (PPA). Deficit LHAs normally may retain 25% of the savings. That amount should be included as Other Revenue — Retained on line #3691. However, please note that for the period 7/1/16 through 6/30/19 all LHAs may retain 100% of their total net meter credit savings, and should report those savings as Other Revenue — Retained on line #3691

<u>3801:</u> Operating Subsidy – DHCD (400-1): This account represents all state-funded operating subsidy to be received and or to be earned for the fiscal year. At the end of each fiscal year, this account will be adjusted in the operating statement to equal the actual subsidy earned by the LHA.

#### 3802: Operating Subsidy – MRVP/AHVP Landlords:

The credit balance in this account represents the anticipated total receipts from DHCD during the fiscal year for housing assistance payments to landlords. At the end of each fiscal year this account will be adjusted to equal the actual subsidy earned.

3920: Gain/Loss from Sale or Disposition of Property (Capitalized or Non-Capitalized): The debit or credit balance of this account represents the following items: a) Cash proceeds from the sale of property that was either: 1) non-capitalized; or 2) capitalized and has been fully depreciated, and b) Realized gain or loss from the sale or disposition of capitalized properly that has not been fully depreciated.

<u>4110:</u> Administrative Salaries: This account should be charged with the gross salaries of LHA personnel engaged in administrative duties and in the supervision, planning, and direction of maintenance activities and operating services during the operations period. It should include the salaries of the executive director, assistant executive director, accountants, accounting clerks, clerks, secretaries, project managers, management aides, purchasing agents, engineers, draftsmen, maintenance superintendents, and all other employees assigned to administrative duties.

<u>4120:</u> Compensated Absences: The debit balance in this account represents the actual cost incurred during the fiscal year for vacation, paid holidays, vested sick leave and earned compensatory time. This account includes both the direct compensated absences cost and associated employer payroll expenses (employment taxes, pension cost, etc.).

<u>4130:</u> <u>Legal Expense:</u> This account should be charged with retainers and fees paid to attorneys for legal services relating to the operation of the projects.

- 4140: Compensation to Authority Members: A local authority may compensate its members for performance of their duties and such other services as they may render to the authority in connection with its Chapter 200 development(s). Compensation for any other program is not authorized. Because of this, LHAs must base such compensation only on the actual rent receipts for these developments plus a prorated share of other operating receipts of funds on a per unit basis. The precise amount that members may be compensated is defined by statute to a maximum of \$40 per member per day, and \$50 for the chairperson per day. The total of all compensation to all board members is not to exceed two percent (2%) of actual gross income of Chapter 200 developments in any given year, consistent with the approved budget amount. In no case shall the payment of compensation exceed \$12,500 annually for the chairperson, or \$10,000 for any member other than the chairperson. Please note the statute requires the member to perform housing authority business in order to receive compensation.
- <u>4150:</u> Travel and Related Expense: Legitimate travel expenses incurred by board members and staff in the discharge of their duties for any **state-aided program** are reimbursable from this account, as consistent with Department policy.
- <u>4170</u>: <u>Contractual Accounting Services</u>: Fees for accounting services that are provided routinely and are contracted for on an annual basis. Only accounting services performed on a contractual basis (fee accountant) should be included in this item. Full or part-time LHA accounting staff that provides routine accounting services should be included in Account 4110, Administrative Salaries.
- <u>4171:</u> Audit Costs: This account includes the state program's prorated share of audit fees paid to an Independent Public Accountant (IPA). The procurement of an IPA is necessary to satisfy the Federal Government's audit requirements. Costs for these services should be shared with all state and federal programs of LHA. **Audit costs are to be absorbed within the ANUEL.** The new Agreed Upon procedures (AUP) audit costs for state-assisted public housing programs should also be included in this account.
- <u>4180:</u> <u>Penalties and Interest:</u> Any expenses incurred from penalties, fees, and interest paid on delinquent accounts shall be included in this line item.
- <u>4190:</u> Administrative Other: This account is provided for recording the cost of administrative items for which no specific amount is prescribed in this 4100 group of accounts. It includes, but is not limited to, the cost of such items as: reports and accounting forms; stationery and other office supplies; postage; telephone services; messenger service; rental of office space; advertising for bids; publications; membership dues; collection agency & court costs, training costs; management fees, and fiscal agent fees.
- 4191: Tenant Organization: LTO Funding by the LHA. Upon request the LHA shall fund all LTOs in a city or town at the annual rate of \$6.00 per state-aided public housing unit occupied or available for occupancy by residents represented by such LTO(s) or an annual total of \$500.00 prorated among all such LTO(s), whichever is more. For more information on the creation and funding of LTOs see 760 CMR 6.09.

Authorities which operate computer learning centers, which are funded by the state consolidated budget or by other sources (which are typically recorded in line #3691 as "Other Revenue Retained", should budget the cost of the centers on this line.

<u>4310:</u> Water: This account should be charged with the cost of water and sewer charges purchased for all purposes.

<u>4320: Electricity</u>: This account should be charged with the total cost of electricity purchased for all purposes. Many LHAs have entered into Net Meter Credit Power Purchase Agreements (PPA's). In these deals, an LHA executes a contract with a solar power developer who constructs and owns an off- site solar electricity-generating site. In exchange for contracting to purchase a percentage of the solar power produced, the LHA receives a credit on its utility electric bill for each KWH purchased or in some cases receives a direct cash payment from their utility company. Please ensure that the amount charged to this account is the total cost of electricity BEFORE any reductions due to the receipt of net meter credits.

<u>4330:</u> Gas: This account should be charged with the cost of gas (natural, artificial, or liquefied) purchased for all purposes.

<u>4340:</u> Fuel: This account should be charged with the cost of coal, fuel oil, steam purchased, and any other fuels (except electricity and gas) used in connection with Local Housing Authority operation of plants for the heating of space or water supplied to tenants as a part of rent.

<u>4360:</u> Energy Conservation: This account is to be charged with costs incurred for energy conservation measures.

<u>4390:</u> Other <u>Utilities:</u> This account should be charged with the cost of utilities which are not provided for in accounts 4310 through 4360.

<u>4391: Solar Operator Costs:</u> Many LHAs have entered into Net Meter Credit Power Purchase Agreements (PPA's). In these deals, an LHA executes a contract with a solar power developer who constructs and owns an off-site solar electricity-generating site. The LHA makes regular (usually monthly) payments to the developer for its contracted share of the solar electricity produced by the site. Those payments should be entered in this account.

4392: Net Meter Utility Credit (Negative Amount): As noted in account #4391 above, many LHAs have executed Net Meter Credit Power Purchase Agreements (PPA's). In exchange for contracting to purchase a percentage of the solar power produced, the LHA receives a credit on its utility electric bill for each KWH purchased from the developer, which reduces the balance on its electric bill, or, in some cases, the credits are paid in cash to the LHA by the utility company. The total gross amount of the net meter credits that appear on the LHA's utility bills should be carried in this account and entered as a negative number. In cases where credits are paid in cash to the Host LHA, the net balance after paying out the amounts due the participating housing authorities, should also be carried in this account and entered as a negative number.

<u>4410: Maintenance Labor:</u> This account should be charged with the gross salaries and wages, or applicable portions thereof, for LHA personnel engaged in the routine maintenance of the project.

<u>4420:</u> Materials & Supplies: This account should be charged with the cost of materials, supplies, and expendable equipment used in connection with the routine maintenance of the project. This includes the operation and maintenance of automotive and other movable equipment, and the cost of materials, supplies, and expendable equipment used in connection with operating services such as janitorial services, elevator services, extermination of rodents and household pests, and rubbish and garbage collection.

<u>4430: Contract Costs:</u> This account should be charged with contract costs (i.e. the cost of services for labor, materials, and supplies furnished by a firm or by persons other than Local Authority employees) incurred in connection with the routine maintenance of the project, including the maintenance of automotive and other movable equipment. This account should also be charged with contract costs incurred in connection with such operating services as janitorial services, fire alarm and elevator service, extermination of rodents and household pests, rubbish and garbage collection, snow removal, landscape services, oil burner maintenance, etc.

<u>4510</u>: <u>Insurance</u>: <u>Includes the total amount of premiums charged all forms of insurance. Fire and extended coverage, crime, and general liability are handled by DHCD on a statewide basis. All other necessary insurance policies include: Workers' Compensation, boiler, vehicle liability and owner, etc.</u>

#### 4520: Payments in Lieu of Taxes:

This account should be charged with all payments in lieu of taxes accruing to a municipality or other local taxing body.

<u>4540</u>: Employee Benefits: This account should be charged with local housing authority contributions to employee benefit plans such as pension, retirement, and health and welfare plans. It should also be charged with administrative expenses paid to the State or other public agencies in connection with a retirement plan, if such payment is required by State Law, and with Trustee's fees paid in connection with a private retirement plan, if such payment is required under the retirement plan contract.

Employee benefits are based upon a given percentage of the total payroll; therefore, the total amount approved in this account will be based on the approved budgeted salaries representing the state's fair share.

<u>4541</u>: Employee Benefits - GASB 45: This line covers "Other Post-Employment Benefits" (OPEB). Of the total benefits offered by employers to attract and retain qualified employees, some benefits, including salaries and active-employee healthcare are taken while the employees are in active service, whereas other benefits, including post-employment healthcare and other OPEB are taken after the employees' services have ended. Nevertheless, both types of benefits constitute compensation for employee services. In accordance with required accounting practices, this amount is not projected in the budget (and is therefore blank) but the estimated future costs of this item is carried in the operating statement.

<u>4542: Pension Expense – GASB 68:</u> The primary objective of GASB 68 Statement is to improve accounting and financial reporting for pension costs. It also improves information provided by state and local governmental employers about financial support for pensions that is provided by other entities. As with account 4541 above, in accordance with required accounting practices, this amount is not projected in the budget (and is therefore blank) but the estimated future costs of this item is carried in the operating statement.

<u>4570:</u> Collection Loss: The balance in this account represents the estimated expense to cover unexpected losses for tenant rents. Note: Do not include losses from fraud/retroactive balances here. Report them in Account 4571 – Collection Loss – Fraud/Retroactive.

<u>4571:</u> Collection Loss – Fraud/Retroactive: The balance in this account represents the estimated expense to cover unexpected losses for tenant rents due to unreported income, i.e. fraud/retroactive balances.

<u>4580</u>: Interest Expense: The debit balance in this account represents the interest expense paid and accrued on loans and notes payable. This debt can be from operating borrowings or capital borrowings.

<u>4590:</u> Other General Expense: This account represents the cost of all items of general expenses for which no specific account is prescribed in the general group of accounts.

4610: Extraordinary Maintenance – Non-Capitalized: This account should be debited with all *costs* (labor, materials and supplies, expendable equipment (such as many tools or routine repair parts), and contract work) of repairs, replacements (but not replacements of non-expendable equipment), and rehabilitation of such a substantial nature that the work is clearly not a part of the routine maintenance and operating program. The items charged to this account should not increase the useful life or value of the asset being repaired. These items are not capitalized and are not added as an increase to fixed assets at the time of completion. Nor are these items depreciated. An example of this would be scheduled repainting of apartments.

<u>4611:</u> Equipment Purchases – Non-Capitalized: This account should be debited with the costs of equipment that does not meet the LHA's criteria for capitalization. Because these items are being expended when paid, they should not be categorized as a fixed asset and therefore will not be depreciated. These items include stoves, refrigerators, small tools, most computers and software, etc.

The budget is a planning tool and as our portfolio ages it is essential that LHAs evaluate their properties annually and plan for extraordinary maintenance. To that end DHCD very strongly recommends that for all 400-1 operating budgets, depending on the age of the portfolio and condition, LHAs spend between \$100 and \$500 a year per unit in Extraordinary Maintenance, Equipment Purchases, Replacement of Equipment, and Betterments & Additions to ensure that the aging public housing stock is preserved.

<u>4715</u>: Housing Assistance Payments: This account should be debited with all housing assistance payments paid to landlords for the MRVP program on a monthly basis.

<u>4801:</u> <u>Depreciation Expense:</u> This account should be debited with annual fixed asset depreciation expenses as determined by the LHA's capitalization policy.

<u>7520</u>: Replacement of Equipment – Capitalized: This account should be debited with the acquisition cost (only the net cash amount) of non-expendable equipment purchased as a replacement of equipment of substantially the same kind. These items, such as vehicles, computers, or furniture, meet the LHA's criteria for capitalization and will also be added to fixed assets and therefore depreciated over the useful life.

<u>7540</u>: Betterments & Additions — Capitalized: This account should be debited with the acquisition cost (only the net cash amount) of non-expendable equipment and major non-routine repairs that are classified as a betterment or addition. These items meet the LHA's criteria for capitalization and will also be added to fixed assets and therefore depreciated over the useful life of the asset. Examples are: major roof replacement, structural repairs such as siding, or major paving work.

In accordance with GAAP accounting, inventory purchases (Replacement of Equipment and Betterments & Additions) are distinguished between capitalized and non-capitalized items. Any inventory or equipment purchase greater than \$5,000 is required by DHCD to be capitalized, inventoried and depreciated. Any inventory or equipment purchase costing \$1,000 to \$4,999 should be inventoried by LHA staff for control

Annual Plan
Operating Budget

Standard Account Explanations

purposes only but is not subject to capitalization or depreciation, it is, however, required to be expensed when the items are paid for. An LHA's inventory listing should include both capitalized and non-capitalized items of \$1,000 and more, as well as all refrigerators and stoves of any value. All items that appear on the inventory listing should be tagged with a unique identification number, and all refrigerators and stoves (regardless of value) should be tagged. LHAs may adopt a capitalization policy that capitalizes inventory purchases at a lesser amount than the \$5,000 requirement (i.e. \$1,000 - \$4,999); however, no capitalization policy can have an amount higher than \$5,000. Any inventory or equipment purchases costing \$0 to \$999 are to be expensed when paid for.

# Annual Plan 2022

## **PMR Narrative Responses**

# Narrative Responses to the Performance Management Review (PMR) Findings

DHCD has cancelled publication of Performance Management Reviews for fiscal years ending 3/31/2020 through 12/31/2020 due to disruptions of normal operations in response to the COVID-19 virus. Therefore, there are no ratings included in this report.

# **Explanation of PMR Criteria Ratings**

CRITERION	DESCRIPTION
Management	
Occupancy Rate	The rating is calculated using the following formula: (Total Number of Occupied units on Monthly Report divided by (Total Number of Units Minus Units that Received a Waiver Minus Number of Units Vacant less than 30 days on Monthly Report)  • "No Findings": Occupancy Rate is at or above 98%  • Operational Guidance: Occupancy rate is at 95% up to 97.9%  • Corrective Action: Adjusted occupancy rate is less than 95%
Tenant Accounts Receivable (TAR)	This criterion calculates the percentage of uncollected rent and related charges owed by starting with the amount reported by the LHA, as uncollected balances for the TAR (Account 1122 from the Balance Sheet) minus Normal Repayment Agreements* divided by Shelter (Tenant) Rent (account 3110 from the Operating Statement)  • "No Findings": At or below 2%  • "Operational Guidance": More than 2%, but less than 5%  • "Corrective Action": 5% or more
Certifications and Reporting Submissions	Housing authorities are required to submit 4 quarterly vacancy certifications by end of the month following quarter end; 4 quarterly operating statements and 4 Tenant Accounts Receivable (TAR) reports within 60 days of quarter end.  • "No Findings": At least 11 of the required 12 reports were submitted and at least 9 were submitted on time.  • "Operational Guidance": Less than 11 of the required 12 reports were submitted and/or less than 9 were submitted on time.
Board Member Training	Percentage of board members that have completed the mandatory online board member training.  • "No Findings": 80% or more completed training  • "Operational Guidance": 60-79.9% completed training  • "Corrective Action": <60 % completed training

CRITERION	DESCRIPTION
Financial	
Adjusted Net Income	The Adjusted Net Income criterion calculation starts with an LHA's Net Income and subtracts Depreciation, GASB 45 (Retirement Costs), GASB 68 (Retirement Costs), Extraordinary Maintenance (maintenance expense outside of routine/ordinary expenses), and Equipment Purchases – Non Capitalized. This Adjusted Net Income amount is then divided by the Total Expenses of the LHA. If this Adjusted Net Income amount is positive, it means underspending and if it is negative it means overspending.  Underspending Rating:  "No Findings": 0 to 9.9%  "Operational Guidance": 10 to 14.9%  "Corrective Action": 15% or higher
	Overspending Rating:  • "No Findings": 0 to -4.9%  • "Operational Guidance": -5% to -9.9%  • "Corrective Action": -10% or below
Operating Reserves	Current Operating Reserve as a percentage of total maximum reserve level.  Appropriate reserve level is buffer against any unforeseen events or expenditures.
	<ul> <li>"No Findings":35%+ of maximum operating reserve</li> <li>"Operational Guidance": 20% to 34.9% of maximum operating reserve</li> <li>"Corrective Action": &lt;20% of maximum operating reserve</li> </ul>
Capital Planning	
Capital Improvement Plan (CIP) Submitted	<ul> <li>Housing authorities are required to submit a five-year capital plan every year.</li> <li>"No Findings" =Submitted on time and no modifications required or modifications made within 45 days.</li> <li>"Operational Guidance" =Up to 45 days late and no modifications required or modifications made within 45 days.</li> <li>"Corrective Action" =More than 45 days late or modifications required and not completed within 45 days.</li> </ul>
Capital Spending	Under the Formula Funding Program (FF), authorities receive undesignated funds to spend on projects in their Capital Improvement Plan. They are rated on the percentage of available funds they have spent over a three-year period  • "No Findings" = at least 80%  • "Operational Guidance" = At least 50%  • "Corrective Action" = Less than 50%

CRITERION	DESCRIPTION
Health & Safety	
Health & safety violations	DHCD has observed conditions at the LHA's developments and reported health and safety violations. The LHA has certified the number of corrected violations in each category.
Facility Management - Inspections	
Unit Inspections Conducted	Housing authorities are required to conduct inspections of all their occupied units at least once a year  • "No Findings": 100 % of sampled units had inspections conducted once during the year  • "Corrective Action": Fewer than 100% of sample units were inspected during the year
Inspections Report	Housing authorities are required to note all of the deficiencies found during inspections  • "No Findings": 100 % of deficiencies are noted on inspection report  • "Corrective Action": Fewer than 100% of deficiencies are noted in inspection report
Inspection Work Order	Housing authorities are required to generate work orders for all deficiencies noted during inspections  • "No Findings": 100 % of deficiencies noted on inspection reports generated work orders  • "Corrective Action": Fewer than 100% of deficiencies noted on inspection reports generated work orders
Work Order System	Work order system identifies, tracks, and can produce reports for inspection work orders.  • "No Findings": Inspection work orders are identified, tracked, and reportable  • "Operational Guidance": Inspection work orders are not identified, and/or tracked, and/or reportable
Inspections Work Orders Completed	Inspection work orders were completed within 30 calendar days from the date of inspection, OR if cannot be completed within 30 calendar days, are added to the Deferred Maintenance Plan or included in the Capital Improvement Plan in the case of qualifying capital repairs (unless health/safety issue).  • "No Findings": Sampled inspection work orders were completed within 30 days of inspection date or added to deferred maintenance plan and/or CIP  • "Operational Guidance": Sampled inspection work orders were completed within 31 to 45 calendar days of inspection date and not added to deferred maintenance plan or CIP  • "Corrective Action": Sampled inspection work orders were completed in over 45 calendar days of inspection date

CRITERION	DESCRIPTION
Facility Management	
– Work Order System	
Emergency Work Orders Properly Defined	<ul> <li>Emergency work orders should be defined per Property Management Guide, identified, tracked, reportable.</li> <li>"No Findings": Emergency work orders defined per Property Management Guide, identified, tracked, reportable</li> <li>"Operational Guidance": Emergency work orders are not defined per Property Management Guide, and/or identified, and/or tracked, and/or reportable</li> </ul>
Emergency Work Orders Initiation	Emergency work orders should be initiated within 24 to 48 hours.  • "No Findings": Emergency work orders initiated within 24-48 hours  • "Corrective Action": Emergency work orders not initiated within 24-48 hours
Vacancy Work Orders	Vacancy work orders should be identified, tracked and reportable.  • "No Findings": Vacancy work orders identified, tracked AND reportable  • "Corrective Action": Vacancy work orders are not identified, and/or tracked, and/or reportable
Vacancy Work Orders Completed	Vacancy work orders should be completed within 30 calendar days or if not completed within that timeframe, LHA has a waiver.  • "No Findings": Vacancy work orders are completed within 30 calendar days or if not completed within timeframe, LHA has a waiver  • "Operational Guidance": Vacancy work orders completed within 31-60 calendar days  • "Corrective Action": Vacancy work orders completed 61+ calendar days
Preventive Maintenance Program	Housing authorities are required to maintain a comprehensive preventive maintenance program in which preventive work orders are identified, tracked, and reportable.  • "No Findings": A comprehensive preventive maintenance program exists and work orders are identified, tracked and reportable  • "Corrective Action": A comprehensive preventive maintenance program does not exist OR work orders are not identified and/or tracked and/or reportable
Routine Work Orders	Routine work orders should be identified, tracked, reportable and completed regularly.  • "No Findings": Routine work orders identified, tracked, reportable and completed regularly  • "Operational Guidance": Routine work orders are not identified, and/or tracked and/or reportable, and/or completed regularly

CRITERION	DESCRIPTION
Requested Work Orders	Requested work orders should be identified, tracked and reportable.  • "No Findings": Requested work orders identified, tracked, reportable and completed regularly  • "Operational Guidance": Requested work orders are not identified and/or tracked and/or reportable, and or completed regularly
Requested Work Orders Completion	Requested work orders should be completed in 14 calendar days from the date of tenant request or if not completed within that timeframe (and not a health or safety issue), the task should be added and completed in a timely manner as a part of the Deferred Maintenance Plan and/or CIP.  • "No Findings": Requested work orders are completed within 14 calendar days of tenant request OR added to deferred maintenance plan and/or CIP  • "Operational Guidance": Requested work orders are completed within 15-30 calendar days from the date of tenant request  • "Corrective Action": Requested work orders are completed in over 30 calendar days from the date of tenant request OR not completed
Emergency Response System	Housing authorities should have a 24 Hour Emergency Response System and distribute Emergency Definition to Residents, Staff, and Answering Service (if applicable).  • "No Findings": A 24-hour system for responding to emergencies exists AND definitions of emergencies have been distributed to staff, residents and answering service, if applicable  • "Operational Guidance": System exists, but no definition has been distributed  • "Corrective Action": Neither a system nor distributed definitions exist

Department of Housing & Community Development

Annual Plan PMR Narrative Responses

Standard Criteria Descriptions

# **Policies**

The following policies are currently in force at the Reading Housing Authority:

Policy	Last Ratified by Board Vote	Notes
*Rent Collection Policy	02/01/2021	
*Personnel Policy	05/04/2015	
*Capitalization Policy	04/03/2006	
*Procurement Policy	10/05/2015	
*Grievance Policy	03/01/2011	
Criminal Offender Records Information (CORI) Policy	12/03/2007	
Language Access Plan	09/14/2020	
Pet Policy	11/05/2001	
Smoking Policy	04/07/2014	

**Annual Plan 2022** 

The list of policies has been provided by the LHA and has not been verified by DHCD.

<sup>\*</sup> Starred policies are required by DHCD. Policies without a "Latest Revision" date are not yet in force.

# **Waivers**

AP-2022-Reading Housing Authority-00243 has no current waivers from the regulations of the Department of Housing and Community Development (DHCD).

# **Attachments**

The following items have been uploaded as attachments to this Annual Plan.

Due to the COVID-19 emergency, on-site Performance Management Review (PMR) assessments by the Facilities Management Specialists were cancelled for the December fiscal year end housing authorities. Therefore, the Facility Management categories have been omitted from the PMR document.

- Substantial Comments
- Cover Sheet
- Tenant Satisfaction Survey

# Reading Housing Authority Annual Plan hearing – Substantial – Public Comments

We had our Annual Plan Hearing on April 5<sup>th</sup>, 2021. There were no Public-Substantial comments.

Kathryn Gallant Executive Director

#### **Resident Surveys – Background:**

Since 2016 DHCD has been working with the Center for Survey Research at the University of Massachusetts Boston to survey residents in the state public housing units it oversees. The surveys are confidential, mailed directly to the residents and returned to the Center by mail (or, starting in 2019, completed on-line). In Round One of the surveys, conducted over the period 2016-2018, residents of elderly/disabled developments (also known as c. 667 developments) and family units (also known as c. 705 and c. 200 developments) were surveyed in four groups as described below. (Note: there are many more c. 667 units, so they were broken down into three groups).

## **ROUND ONE SURVEYS**

Spring 2016: (c. 200 and c. 705) Fall 2016: (667 - Group 1) Fall 2017: (667 - Group 2) Fall 2018: (667 - Group 3)

By the end of 2018, all residents were surveyed in Round One with one exception: in the case of the twelve housing authorities with **more than** 225 c. 200 family units, a randomly selected group of 225 c. 200 residents were surveyed. This group was determined to be large enough to generate statistically useful results.

Round Two of the surveys began in 2019. The current plan is to complete all Round Two surveys in four groups as follows:

#### **ROUND TWO SURVEYS**

Fall 2019 (667 - Group 1) - COMPLETED Fall 2020 (200s and 705s) Fall 2021 (667 - Group 2) Fall 2022 (667 - Group 3)

#### **Please Note:**

- 1. If there were at least twenty responses from residents of BOTH an authority's c.667 units AND from their c.200/705 units, then there is a separate report for each program.
- 2. If there were fewer than twenty responses in EITHER program, but at least twenty responses combined, then the elderly and family results were combined into a single report.
- 3. To protect resident confidentiality, survey results are generally reported ONLY for authorities that had at least twenty total resident responses from their combined c.667/200/705 residents. Therefore, a few smaller authorities that didn't have twenty responses do not have a published survey report.
- 4. Because the 2019-2022 surveys ask some different questions than the 2016-2018 survey, the results can't be combined (i.e., 2019 c.667 results can't be combined with 2016 c.200/705 results, as described in #2 above.
- 5. Responses from family residents in c.200 and c.705 housing are always combined together.

# READING HOUSING AUTHORITY

Chapter 200, 667, and 705 Housing (combined) Summary 2016 - 2018

DHCD is working with the Center for Survey Research at the University of Massachusetts Boston to survey residents in the housing units it oversees.

• Chapter 200 and 705 housing: In the spring of 2016, surveys were sent to 9772 housing units. 3240 surveys were filled out and returned.

#### • Chapter 667 housing:

- In the fall of 2016, surveys were sent to 9624 housing units and 5511 surveys were filled out and returned.
- In the fall of 2017, surveys were sent to 6024 housing units and 3391 surveys were filled out and returned
- In the fall of 2018, surveys were sent to 13,304 housing units and 6717 surveys were filled out and returned.
- In the **Reading Housing Authority**, surveys were sent to a total of **90** Chapter 667, 705, and 200 housing units; **51** surveys were completed.

This report provides some information about how the residents from the **Reading Housing Authority** who answered the survey responded. It compares answers to those from the entire state and to those from small LHAs in Northeastern Massachusetts include: Bedford, Burlington, Chelmsford, Danvers, Dracut, Essex, Georgetown, Hamilton, Haverhill, Lexington, Lowell, Lynnfield, Manchester, Merrimac, Middleton, Nahant, Newburyport, North Andover, North Reading, Reading, Rockport, Rowley, Salisbury, Swampscott, Tewksbury, Topsfield, Tyngsborough, Wakefield, Wenham, West Newbury, and Wilmington.

# Communication

Residents were asked about how they interacted with the Reading Housing Authority in the last 12 months. The table below shows what percentage of residents said they did each of the following:

	Reading Housing Authority	Small LHAs in Northeastern MA*	Entire State
Contacted management about a problem or concern	74%	79%	79%
Felt they were usually or always treated with courtesy and respect when they contacted management	92%	86%	85%
Saw the Capital Improvement Plan	42%	32%	28%
Saw the Operating Budget	18%	18%	16%
Knew the Executive Director held a meeting with residents.	64%	55%	48%

<sup>\*</sup> Small LHAs in Northeastern Massachusetts include: Bedford, Burlington, Chelmsford, Danvers, Dracut, Essex, Georgetown, Hamilton, Haverhill, Lexington, Lowell, Lynnfield, Manchester, Merrimac, Middleton, Nahant, Newburyport, North Andover, North Reading, Reading, Rockport, Rowley, Salisbury, Swampscott, Tewksbury, Topsfield, Tyngsborough, Wakefield, Wenham, West Newbury, and Wilmington.

# **Services and Programs**

**58%** of the Reading Housing Authority residents who responded to the survey said they would be interested in services and programs. Here are the services and programs residents said they would be most interested in participating in:

	Reading Housing Authority	Small LHAs in Northeastern MA	Entire State
Job training programs	4%	8%	11%
Money management programs (budgeting, taxes, income building)	18%	12%	13%
Children's programs (tutoring, childcare, afterschool programs)	0%	6%	8%
Health and Medical Services (visiting nurse, meal programs)	38%	32%	33%
Adult Education (GED, ESL, educational counseling)	6%	10%	13%

# Maintenance and Repair

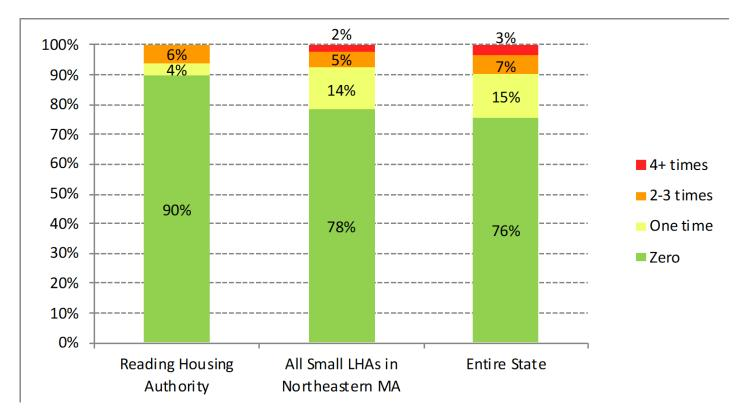
• Who had problems? A tenth of respondents had a problem with their heating and about two fifths had a plumbing problem in the last 12 months.

	Reading Housing Authority	Small LHAs in Northeastern MA	Entire State
Had a heating problem	10%	22%	24%
Had a problem with water or plumbing	42%	52%	50%

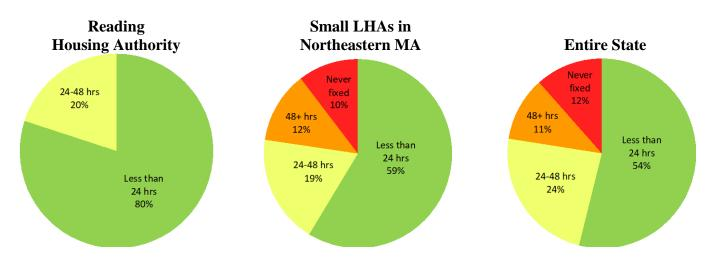
# Heating Problems

## How many times did residents have heating problems?

The chart below shows how many times respondents had heat problems in the last 12 months. The green part of the bars shows what percentage of residents did not have the problem at all. The yellow shows who had the problem one time. The orange shows those who had the problem 2-3 times. And the red shows those who had the problem 4 or more times in the last 12 months.



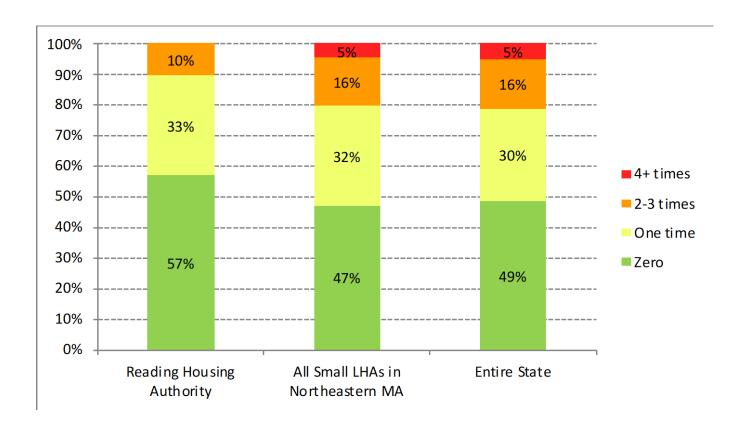
**How long did it take to fix the heating problems?** For those respondents who had problems, we asked how long it usually took for the problems to be fixed – less than 24 hours, 24 - 48 hours, more than 48 hours, or never fixed.



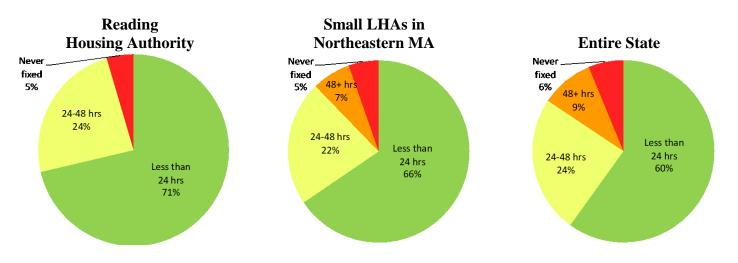
# • Water or Plumbing Problems

## How many times did residents have problems with their water or plumbing?

The chart below shows how many times respondents had water or plumbing problems in the last 12 months. The green part of the bars shows what percentage of residents did not have the problem at all. The yellow shows who had the problem one time. The orange shows those who had the problem 2-3 times. And the red shows those who had the problem 4 or more times in the last 12 months.

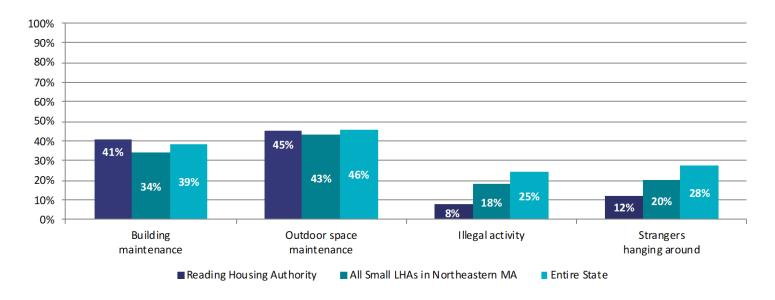


**How long did it take to fix the water or plumbing problems?** For those respondents who had problems, we asked how long it usually took for the problems to be fixed – less than 24 hours, 24 - 48 hours, more than 48 hours, or never fixed.



• What other problems did respondents have? Respondents were asked how often they had problems with: building maintenance (such as clean halls and stairways and having lights and elevators that work), outdoor space maintenance (such as litter removal and clear walk ways), illegal activity in the development, and strangers hanging around who should not be there. The chart below shows what percentage of respondents said that they "always" or "sometimes" had this problem in the last 12 months.

## Respondents who "always" or "sometimes" had problems with....



## **Safety**

Respondents were asked how safe they felt in their building and going outside alone. The chart below shows what percentage of people said they felt "very safe" or "mostly" safe.

#### Respondents who felt "very safe" or "mostly safe" ....

