#### **Notice of Public Hearing**

# The Leicester Housing Authority invites all tenants and the general public to a review of the Authority's Proposed Annual Plan for Fiscal Year 2022

The Annual Plan is intended to provide insight into the Authority's operations and plans for the coming fiscal year as they affect the Authority's state-aided public housing. The Proposed Annual Plan is comprised of the following elements:

- 1. Proposed Capital Improvement Plan (5-year)
- 2. Proposed Maintenance and Repair Plan
- 3. Current Operating Budget
- 4. Responses to the Performance Management Review (PMR) findings
- 5. List of housing authority policies
- 6. List of waivers from governing regulations of the Department of Housing and Community Development (DHCD)
- 7. Other elements

Hearing time and date: 4:00 PM on 06/21/2021

Hearing location: Virtual

See Special Instructions Below:

Residents and the general public are invited to review the Annual Plan before the hearing and may submit public comments as noted below. The Authority shall consider the concerns of any Local Tenants' Organization (LTO) or Resident Advisory Board (RAB) regarding needs and priorities and incorporate some or all of such needs and priorities in the draft plan if deemed by the Authority to be consistent with sound management. Substantive comments will be summarized and included in the Annual Plan when it is submitted to the Department of Housing and Community Development (DHCD).

- o Copies of the Annual Plan are available at the Authority's office or may be reviewed online at <a href="https://tinyurl.com/LHA-MA-AnnualPlan">https://tinyurl.com/LHA-MA-AnnualPlan</a>
- o Comments may be submitted orally at the hearing, by emailing the housing authority office, or by submitting written comments at the housing authority office. Comments must be received no later than the close of the public hearing.
- o For reasonable accommodation requests contact the housing authority office by 06/07/2021 at 4:00 PM.
- o Contact information for Leicester Housing Authority:

Office: 1075 Main Street, Leicester, MA 01524

Phone: (508) 892-4620

Email: leicesterha@charter.net

Leicester Annual Plan Hearing-Board Meeting

June 21st, 2021 at 4 PM

Please join my meeting from your computer, tablet or smartphone.

https://global.gotomeeting.com/join/385110013

You can also dial in using your phone.

United States (Toll Free): 1 866 899 4679

Access Code: 385-110-013
To View Our Annual Plan

Click or Enter the Link Below:

#### Aviso de audiencia pública

#### El/La Leicester Housing Authority

## invita a todos los arrendatarios y al público en general a una revisión del Plan Anual Propuesto por la autoridad para el año fiscal 2022

El Plan anual tiene como objetivo dar a conocer las operaciones de la autoridad y sus planes para el año fiscal entrante en lo que respecta a sus iniciativas de vivienda pública con financiamiento estatal. El Plan anual propuesto comprende los siguientes elementos:

- 1. Plan de mejoras de capital propuesto (5 años)
- 2. Plan de mantenimiento y reparaciones propuesto
- 3. Presupuesto operativo actual
- 4. Respuestas a los hallazgos en la Revisión de gestión del desempeño (PMR)
- 5. Listado de las políticas de la autoridad de vivienda
- 6. Listado de las exenciones a las normas vigentes del Departamento de Vivienda y Desarrollo Comunitario (DHCD)
- 7. Otros elementos

Fecha y hora de la audiencia: 4:00 PM del 06/21/2021

Lugar de la audiencia: Virtual

See Special Instructions Below:

Invitamos a los residentes y al público en general a leer el Plan anual antes de la audiencia y a hacer comentarios públicos por los medios que se indican más abajo. La autoridad tomará en consideración las inquietudes de cualquier organización de arrendatarios locales (LTO) o junta asesora de residentes (RAB) en relación con las necesidades y prioridades. Si las considera consistentes con los principios de buena gestión, la autoridad incorporará dichas necesidades y prioridades -en parte o en su totalidaden la versión preliminar del plan. Los comentarios sustantivos se resumirán e incluirán en el Plan anual cuando este se envíe al Departamento de Vivienda y Desarrollo Comunitario (DHCD).

- o Puede obtener copias del Plan anual en la oficina de la autoridad o consultar el Plan por Internet en <a href="https://tinyurl.com/LHA-MA-AnnualPlan">https://tinyurl.com/LHA-MA-AnnualPlan</a>. El Plan está disponible únicamente en inglés.
- o Si desea hacer comentarios, puede hacerlo oralmente en la audiencia o enviar los comentarios por correo electrónico o postal a la oficina de la autoridad de vivienda. Los comentarios se deben recibir antes del cierre de la audiencia pública.
- o Si tiene una solicitud razonable en relación con una discapacidad, póngase en contacto con la oficina de la autoridad de vivienda antes del 06/07/2021 a las 4:00 PM.
- o Información de contacto de Leicester Housing Authority:

Oficina: 1075 Main Street, Leicester, MA 01524

Teléfono: (508) 892-4620

Correo electrónico: leicesterha@charter.net

Leicester Annual Plan Hearing-Board Meeting

June 21st, 2021 at 4 PM

Please join my meeting from your computer, tablet or smartphone.

https://global.gotomeeting.com/join/385110013

You can also dial in using your phone.

United States (Toll Free): 1 866 899 4679

Access Code: 385-110-013
To View Our Annual Plan

Click or Enter the Link Below:

#### សចេក្ដីជួនដំណឹងអំពីសវនការសាធារណ:

### Leicester Housing Authority អញជ**ើញអុនក**ដួល និងសាធារណជនទូទ**ៅទាំងអស់ឲ្**យទ**ៅពិនិត្**យម**ើលឡ**ើងវិញនូវជនែការ បុរចាំឆ្**នាំ**ដលែបានដាក់សុន**ើរបស់អាជ្**ញាធរសម្**រាប់ឆ្**នាំសារព**ើ**ពន្**ធ**

#### 2022

ជនែការបុរចាំឆុនាំមានគេ្យលបំណងផុតល់ការយល់នឹងអំពីបុរតិបតុតិការ និងជនែការរបស់អាជុញ្ញាធ រសម្សាប់ឆុនាំសារពេ៍ពនុធខាងមុខនេះ ពុរោះវាប់ះពាល់ដល់លំន**ៅ**ឌុឋានសាធារណៈដលែដួយដ**ោយ** រដ្ឋបរបស់អាជុញ្ញាធរ។ ជនែការបុរចាំឆុនាំដលែបានដាក់សុន**ើ** មានធាតុដូចខាងកុរ**ោ**ម៖

- 1. ជនែការកលែមអរដ្ឋបធានីដលែបានដាក់សុន ើ (5 ឆុនាំ)
- 2. ជនែការជួសជុល និងថទោំដលែបានដាក់សុន ើ
- 3. ថវិកាបុរតិបតុតិការបច្ចុច្ចបុបនុន
- 4. ការឆុល៊េយតបនឹងលទ្ធជលនកោរពិនិត្ថយម**៊ែលឡ**ើងវិញនូវការគុរប់គុរងការបំពញ្លេការងារ (PMR)
- 5. បញ្ជីគរោលនយរោបាយអាជ្ញាធរលំនរៅដូឋាន
- 6. បញ្ជូជីការលះបង់សិទ្ធជិពីបទបុបញ្ញញ្ញតុតិគុរប់គុរងរបស់កុរសួងអភិវឌ្*ធាសហគមន៍ និងលំន*ៅឌុឋាន (DHCD)
- 7. ធាតុផុសងេទៀត

កាលបរិច្ចឆទេ និងម៉ោងសវនការ៖

4:00 PM isi 06/21/2021

ទឹកនុលដែសវនការ៖ Virtual

See Special Instructions Below:

#### គេហជន

និងសាធារណជនទូទៅត្សូវបានអញជ**ើ**ញឱ្យយពិនិត្តយម**ើ**លឡូែងវិញនូវជនែការបុរចាំឆុនាំមុនពលេបរីកសវនាការ ហរើយអាចបញ្ជូនមតិសាធារណៈដូចបានកត់សមុគាល់ខាងកុរេាម។ អាជុញ្ញាធរត្សូវគិតគូរពីកង្វល់នានារបស់អង្គការរបស់អុនកដួលកុនុងមូលដុឋាន (LTO) ឬកុរុមបុរីកុសាយេាបល់គហេជន (RAB) អំពីតម្សូវការ និងអាទិភាពនានា ហរីយបញ្ជចូលតម្សូវការ និងអាទិភាពទាំងន**ោះមួយចំនួន** ឬទាំងអស់ទៅកុនុងសចេកគីពុរាងជនែការ បរីអាជុញ្ញាធរយល់ថាសមសុរបជាមួយការគុរប់គុរងដលែតុរីមត្សូវ។ មតិសំខាន់ ៗនឹងត្សូវបានសងុខបេ និងបញ្ជចូលទៅកុនុងជនែការបុរចាំឆុនាំ ន**ៅពលេវាត្**រូវបានដាក់ជូនកុរសួងអភិវឌុឍសហគមន៍ និងលំន**ៅ**ដុឋាន (DHCD)។

- o សចេកុដីចម្លល់ងនផៃនៃការបុរចាំឆុនាំ មានន**ៅការិយាល័យរបស់អា**ជុញ្ញាធរ ឬអាចពិនិតុយម**ើលឡ**ើងវិញល**ើ**បណុឌាញភាមរយៈ <a href="https://tinyurl.com/LHA-MA-AnnualPlan>។">https://tinyurl.com/LHA-MA-AnnualPlan>។</a> មានដាភាសាអង់គុលសេតប៉ែុណុណ**េះ**។
- ០ មតិនានាអាចក្សូវបានផុដល់ដ ោយផុទាល់មាត់ន ៅកុនុងសវនាការ ដ ោយផុញ ើអ៊ីមលែទ ៅការិយាល័យអាជុញាធរលំន ៅដុឋាន ឬដ ោយដាក់មតិជាលាយលកុខណ៍អកុសរន ៅការិយាល័យអាជុញាធរលំន ៅដុឋាន។ មតិនានាត្យូវតផ្ដែដល់ឱ្យយបានមុនពលេបិទសវនាការសាធារណៈ។
- o សម្សាប់សំណ**៊ីសុំការសុនាក់ន**ៅសមរម្មយ សូមទាក់ទងការិយាល័យអាជុញាធរលំន**ៅ**ឌុឋានតុរីមថុង ៃ06/07/2021 នៅម៉ោង 4:00 PM។
- o ព័ត៌មានទំនាក់ទំនងសម្សាប់ Leicester Housing Authority៖

ការិយាល័យ៖ 1075 Main Street, Leicester, MA 01524

ទូរស័ព្ទ៖ (508) 892-4620

អ៊ីមែល៖ leicesterha@charter.net

Leicester Annual Plan Hearing-Board Meeting

June 21st, 2021 at 4 PM

Please join my meeting from your computer, tablet or smartphone.

https://global.gotomeeting.com/join/385110013

You can also dial in using your phone.

United States (Toll Free): 1 866 899 4679

Access Code: 385-110-013
To View Our Annual Plan

Click or Enter the Link Below:

#### Thông báo Điều trần Công khai

#### **Leicester Housing Authority**

xin mời tất cả những người thuê nhà và cộng đồng đến tham dự buổi đánh giá Kế hoạch Hàng năm Đề xuất cho Năm Tài chính của Cơ quan Quản lý 2022

Kế hoạch Hàng năm này nhằm đem lại cái nhìn sâu sắc đối với các hoạt động của Cơ quan Quản lý và các kế hoạch cho năm tài chính sắp tới vì chúng ảnh hưởng đến vấn đề gia cư công cộng có sự trợ giúp của tiểu bang của Cơ quan Quản lý. Kế hoạch Hàng năm Đề xuất bao gồm các thành phần sau:

- 1. Kế hoạch Cải tạo Cơ bản Đề xuất (5 năm)
- 2. Kế hoach Bảo trì và Sửa chữa Đề xuất
- 3. Ngân sách Vận hành Hiện tại
- 4. Trả lời đối với những phát hiện trong bản Đánh giá Quản lý Hoạt động (PMR)
- 5. Danh sách các chính sách của cơ quan quản lý gia cư
- 6. Danh sách các quyết định miễn tuân thủ các quy định chi phối của Sở Gia cư và Phát triển Cộng đồng (DHCD)
- 7. Các thành phần khác

Ngày và giờ điều trần: 4:00 PM và 06/21/2021

Địa điểm điều trần: Virtual

See Special Instructions Below:

Các cư dân và cộng đồng được mời tham gia xem xét Kế hoạch Hàng năm trước phiên điều trần và có thể gửi ý kiến đóng góp của công chúng như được mô tả dưới đây. Cơ quan Quản lý phải cân nhắc các quan ngại của bất kỳ Tổ chức của Người Thuê nhà Địa phương (LTO) hay Hội đồng Cố vấn Cư dân (RAB) nào về các nhu cầu và ưu tiên và kết hợp một số hoặc tất cả các nhu cầu và ưu tiên đó trong bản thảo kế hoạch nếu Cơ quan Quản lý coi là phù hợp với việc quản lý hợp lý. Các ý kiến đóng góp có cơ sở sẽ được tóm tắt và đưa vào nội dung Kế hoạch Hàng năm khi nộp cho Sở Gia cư và Phát triển Cộng đồng (DHCD).

- o Các bản sao của Kế hoạch Hàng năm sẵn có tại văn phòng Cơ quan Quản lý hoặc quý vị có thể xem trực tuyến tại <a href="https://tinyurl.com/LHA-MA-AnnualPlan">https://tinyurl.com/LHA-MA-AnnualPlan</a>. Các bản này chỉ có bằng Tiếng Anh.
- o Các ý kiến đóng góp có thể được nộp bằng lời tại buổi điều trần, gửi email cho văn phòng cơ quan quản lý gia cư, hoặc nộp ý kiến bằng văn bản tại văn phòng cơ quan quản lý gia cư. Các ý kiến đóng góp phải được nhận không muộn hơn giờ kết thúc phiên điều trần.
- o Để đưa ra các yêu cầu về biện pháp điều chỉnh đặc biệt hợp lý, hãy liên hệ với văn với văn phòng cơ quan quản lý gia cư trước 06/07/2021 lúc 4:00 PM.
- o Thông tin liên hệ cho Leicester Housing Authority:

Văn phòng: 1075 Main Street, Leicester, MA 01524

Điện thoại: (508) 892-4620 Email: leicesterha@charter.net

Leicester Annual Plan Hearing-Board Meeting

June 21st, 2021 at 4 PM

Please join my meeting from your computer, tablet or smartphone.

https://global.gotomeeting.com/join/385110013

You can also dial in using your phone.

United States (Toll Free): 1 866 899 4679

Access Code: 385-110-013
To View Our Annual Plan

Click or Enter the Link Below:

### 开公众听证会的通知

### Leicester Housing Authority 邀请所有租户和公众 对本管理局的 2022 财政年度建议的《年度计划》进行审查

该《年度计划》旨在深入了解本管理局的运作和下一财政年度的计划,因为它们会影响到理局的由马萨诸塞州资助和管理的公共住房。建议的年度计划包括以下内容:

- 1. 建议的资本改善计划(5年)
- 2. 建议的维修计划
- 3. 当前的运营预算
- 4. 对绩效管理审查(PMR)调查结果的回应
- 5. 住房管理局政策一览表
- 6. 从住房和社区发展部(DHCD)的法规可豁免的条例清单
- 7. 其他基本点

听证会时间和日期: 4:00 PM 在 06/21/2021

听证会地点: Virtual

See Special Instructions Below:

请租户和公众在听证会之前审阅《年度计划》,并可以按照以下说明提交公众意见。本管理局将考虑任何地方租户组织(LTO)或居民咨询委员会(RAB)对需求和需优先考虑的事项的关注,并在管理局认为是与明智、稳妥的管理相一致的情况下,将部分或全部此类需求和需优先考虑的事项纳入计划草案。公众的实质性意见会被汇总并纳入《年度计划》,然后被提交给住房和社区发展部(DHCD)。

- 各位要提出评论,可以在听证会上通过口头方式、或通过向住房管理局的办公室发送电子邮件、或在住房管理局的办公室当面提交书面评论。所有评论必须在公众听证会结束之前收到。
- 对于合理的需通融的要求,请在 06/07/2021 之前通过 4:00 PM 与住房管理局的办公室联系。
- Leicester Housing Authority 的联系方式:

办公室: 1075 Main Street, Leicester, MA 01524

电话: (508) 892-4620

电子邮件: leicesterha@charter.net

Leicester Annual Plan Hearing-Board Meeting

June 21st, 2021 at 4 PM

Please join my meeting from your computer, tablet or smartphone.

https://global.gotomeeting.com/join/385110013

You can also dial in using your phone.

United States (Toll Free): 1 866 899 4679

Access Code: 385-110-013
To View Our Annual Plan

Click or Enter the Link Below:

#### Aviso de Audiência Pública

#### O Leicester Housing Authority

## convida todos os locatários e o público em geral para uma revisão do plano anual proposto pela Autoridade para o ano fiscal 2022

O Plano Anual é destinado a fornecer insights sobre as operações e planos da Autoridade para o próximo ano fiscal, uma vez que afetam as habitações públicas da Autoridade estadual. O plano anual proposto é composto pelos seguintes elementos:

- 1. Plano de melhoria de capital proposto (5 anos)
- 2. Plano de manutenção e reparação proposto
- 3. Orçamento operacional atual
- 4. Respostas aos achados da Revisão de Gerenciamento de Desempenho (PMR)
- 5. Lista de políticas da autoridade habitacional
- 6. Lista de isenções de regulamentos aplicáveis do Departamento de Habitação e Desenvolvimento Comunitário (DHCD)
- 7. Outros elementos

Data e hora da audiência: 4:00 PM em 06/21/2021

Local da audiência: Virtual

See Special Instructions Below:

Os residentes e o público em geral são convidados a revisar o Plano Anual antes da audiência e podem enviar comentários públicos, conforme indicado abaixo. A Autoridade deve considerar as preocupações de qualquer Organização de Locatários Locais (LTO) ou Conselho Consultivo de Residentes (RAB) em relação às necessidades e prioridades e incorporar algumas ou todas essas necessidades e prioridades ao projeto do plano se a Autoridade considerar que é consistente com a boa gestão. Os comentários substanciais serão resumidos e incluídos no Plano Anual quando este for submetido ao Departamento de Habitação e Desenvolvimento Comunitário (DHCD).

- Cópias do Plano Anual estão disponíveis no escritório da Autoridade ou podem ser analisadas on-line em <a href="https://tinyurl.com/LHA-MA-AnnualPlan">https://tinyurl.com/LHA-MA-AnnualPlan</a>. Estas estão apenas no idioma inglês.
- Os comentários podem ser apresentados oralmente na audiência, por e-mail para o escritório da autoridade habitacional ou por escrito para o escritório da autoridade habitacional. Os comentários devem ser recebidos, no máximo, até o encerramento da audiência pública.
- Para solicitações razoáveis de acomodação, entre em contato com o escritório da autoridade habitacional em 06/07/2021 às 4:00 PM.
- Informações de contato para Leicester Housing Authority:

Escritório: 1075 Main Street, Leicester, MA 01524

Telefone: (508) 892-4620

E-mail: leicesterha@charter.net

Leicester Annual Plan Hearing-Board Meeting

June 21st, 2021 at 4 PM

Please join my meeting from your computer, tablet or smartphone.

https://global.gotomeeting.com/join/385110013

You can also dial in using your phone.

United States (Toll Free): 1 866 899 4679

Access Code: 385-110-013
To View Our Annual Plan

Click or Enter the Link Below:

#### Уведомление о публичном слушании

# Leicester Housing Authority приглашает всех жильцов и представител общественности принять участие в рассмотрении предлагаемого Жили управлением Годового плана на фискальный год 2022

Целью Годового плана является представление сведений о деятельности и планах Жилищного управления на предстоящий фискальный год в том, что касается предоставления социального жилья Жилищным управлением при поддержке штата Массачусетс. Предлагаемый Годовой план включает следующие разделы:

- 1. Предлагаемый план капитального ремонта (5-летний);
- 2. Предлагаемый план технического обслуживания и ремонта;
- 3. Текущий операционный бюдж;
- 4. Ответы по результатам оценки организации хозяйственной деятельности (PMR);
- 5. Список политик Жилищного управления;
- 6. Список отказов от постановлений Департамента жилищного хозяйства и общественного развития (DHCD);
- 7. Другие разделы.

Время слушания: 4:00 PM Дата слушания 06/21/2021

Место проведения Virtual

слушания: See Special Instructions Below:

Жильцы и представители общественности приглашаются принять участие в рассмотрении Годового плана перед началом слушания и могут делать открытые замечания, как указано ниже. Жилищное управление рассмотрит замечания Местной жилищной организации (LTO) или Жилищного консультационного совета (RAB), касающиеся потребностей и приоритетов жильцов, и включит все такие приоритеты и потребности или их часть в проект плана, если Жилищное управление посчитает, что они соответствуют принципам рационального управления. Содержательные замечания будут резюмированы и включены в Годовой план при его подаче в Департамент жилищного хозяйства и общественного развития (DHCD).

- о Копии Годового плана можно получить в офисе Жилищного управления или на сайте: <a href="https://tinyurl.com/LHA-MA-AnnualPlan">https://tinyurl.com/LHA-MA-AnnualPlan</a>. Документы доступны только на английском языке.
- о Замечания можно сделать устно в ходе слушания, а также отправить их по электронной почте в офис Жилищного управления или оставив их в письменном виде в офисе Жилищного управления. Замечания должны быть получены до закрытия публичного слушания.
- о Разумные запросы о размещении можно направить в офис Жилищного управления до 06/07/2021 4:00 PM.
- о Контактная информация Leicester Housing Authority:

Офис: 1075 Main Street, Leicester, MA 01524

Телефон: (508) 892-4620

Адрес эл. почты: leicesterha@charter.net

04/30/2021 Russian Hearing Notice

Leicester Annual Plan Hearing-Board Meeting

June 21st, 2021 at 4 PM

Please join my meeting from your computer, tablet or smartphone.

https://global.gotomeeting.com/join/385110013

You can also dial in using your phone.

United States (Toll Free): 1 866 899 4679

Access Code: 385-110-013
To View Our Annual Plan

Click or Enter the Link Below:

#### Avi Odisyon Piblik

# The Leicester Housing Authority ap envite tout lokatè ak piblik la an jeneral nan yon revizyon Plan Anyèl pou Ane Fiskal la ke Administrasyon an Pwopoze 2022

Plan Anyèl la fèt nan entansyon pou bay apèsi sou operasyon Otorite a ak plan pou ane fiskal k ap vini a nan fason k ap afekte lojman piblik Administrasyon ke eta a finanse. Plan Anyèl yo pwopoze a te gen eleman sa yo ladann:

- 1. Plan Amelyorasyon Kapital yo Pwopoze (5-an)
- 2. Plan Antretyen ak Reparasyon yo Pwopoze
- 3. Bidjè Operasyon Aktyèl
- 4. Rezilta Revizyon Repons Jesyon Pèfòmans lan (Performance Management Review, PMR)
- 5. Lis règleman administrasyon lojman yo
- 6. Lis egzonerasyon règlemantasyon k ap fè otorite nan Depatman Lojman ak Devlopman Kominotè a (Department of Housing and Community Development, DHCD)
- 7. Lòt eleman yo

Dat ak lè odisyon: 4:00 PM nan dat 06/21/2021

Adrès odisyon an: Virtual

See Special Instructions Below:

N ap envite rezidan yo ak piblik la an jeneral pou vin fè revizyon Plan Anyèl la avan odisyon an epi yo gendwa soumèt kòmantè piblik jan sa note annapre a. Administrasyon an pral konsidere enkyetid nenpòt Òganizasyon Lokatè Lokal (LTO) oswa Komite Konsiltatif Rezidan (Resident Advisory Board, RAB) anrapò ak bezwen preyorite epi enkòpore kèlke nan yo oswa tout nan bezwen sa yo ak priyorite yo nan dokiman plan an si Administrasyon an jije ke sa nesesè pou on bon jesyon. Y ap fè rezime kòmantè enpòtan yo epi mete yo nan Plan Anyèl la lè yo te soumèt li bay Depatman Lojman ak Devlopman Kominotè (Department of Housing and Community Development, DHCD).

- Kopi Plan Anyèl yo disponib nan biwo Administrasyon an oswa w ka revize anliy nan <a href="https://tinyurl.com/LHA-MA-AnnualPlan">https://tinyurl.com/LHA-MA-AnnualPlan</a>. Sa yo se nan lang Anglè sèlman.
- Yo gendwa soumèt kòmantè yo vèbalman nan odisyon an, pa imèl bay biwo administrasyon lojman an, oswa nan soumisyon kòmantè ekri w yo nan biwo administrasyon lojman an. Yo ta dwe voye kòmantè yo nan yon moman ki pa pi ta pase odisyon piblik la.
- Pou demand akomodasyon rezonab kontakte biwo administrasyon lojman an kote w ap 06/07/2021 a 4:00 PM.
- Enfòmasyon kontak pou Leicester Housing Authority:

Biwo: 1075 Main Street, Leicester, MA 01524

Telefòn: (508) 892-4620

Imèl: leicesterha@charter.net

Leicester Annual Plan Hearing-Board Meeting

June 21st, 2021 at 4 PM

Please join my meeting from your computer, tablet or smartphone.

https://global.gotomeeting.com/join/385110013

You can also dial in using your phone.

United States (Toll Free): 1 866 899 4679

Access Code: 385-110-013
To View Our Annual Plan

Click or Enter the Link Below:

## Annual Plan 2022 Overview and Certification

## Leicester Housing Authority Proposed Annual Plan for Fiscal Year 2022 For State-Aided Public Housing

The Annual Plan is a document compiled by housing authority staff in advance of each new fiscal year. The plan serves as both a tool for the Local Housing Authority (LHA) to reflect upon the prior fiscal year, and as an opportunity to develop a clear and transparent plan that builds on successes, identifies needs, and corrects any issues that have arisen in prior years. Additionally, the Annual Plan is an important tool for tenants, who may use the document to better understand the operations and needs of their housing authority, advocate for changes to policies and procedures, access data about the housing authority, and participate in their housing authority's governance.

In addition to the physical document, the Annual Plan is also a process of public engagement. Throughout the Annual Plan process, the LHA executive director or their designee will be expected to review the Plan with any Local Tenant Organizations (LTO's) and Resident Advisory Board (RAB) before the LHA presents the plan to the LHA Board of Commissioners; make a draft available for review to all residents and the general public; post on the website and make a copy available to each LTO at least 30 business days before the public hearing; hold a hearing on the document; and collect, integrate, and report back on substantive comments. Additionally, the Board will read, offer recommendations, and approve the Annual Plan in advance of its submission to DHCD.

The law that mandates the Annual Plan is An Act Relative to Local Housing Authorities, Massachusetts General Laws, Chapter 121B Section 28A. The regulation that expands upon Section 28A is 760 CMR 4.16. The regulations that address Local Tenant Organization (LTO) and resident participation in the Annual Plan are 760 CMR 6.09 (3)(h) and 760 CMR 6.09(4)(a)(4).

The Leicester Housing Authority's Annual Plan for their 2022 fiscal year includes the following components:

- 1. Overview and Certification
- 2. Capital Improvement Plan (CIP)
- 3. Maintenance and Repair Plan
- 4. Operating Budget
- 5. Narrative responses to Performance Management Review (PMR) findings
- 6. Policies
- 7. Waivers
- 8. Glossary
- 9. Other Elements
  - a. Cover sheet for AP Survey
  - b. Tenant Satisfaction Survey 667 Program

#### **Annual Plan 2022 Overview and Certification**

#### **State-Aided Public Housing Developments**

The following table identifies the state-aided public housing units with developments of more than 8 units listed separately. Units in developments of 8 or fewer units are aggregated as noted. Units that the LHA provides to assist clients of the Department of Mental Health (DMH), the Department of Developmental Services (DDS), or other agencies are also aggregated separately.

Dev No	Туре	Development Name	Num Bldgs	Year Built	Dwelling Units
667-01	Elderly	PLEASANT GARDENS 667-01	2	1964	40
667-03	Elderly	RAINBOW TERRACE 667-03	1	1976	44
667-02	Elderly	SUNSET GARDENS 667-02	1	1970	40
	Other	Special Occupancy units	1		8
Total			5		132

#### **LHA Central Office**

Leicester Housing Authority 1075 Main Street, Leicester, MA, 01524 Nancy Hagglund, Executive Director

Phone: 508-892-4620

Email: nhagglund@leicesterha.org

#### **LHA Board of Commissioners**

	<u>Role</u>	<u>Category</u>	<u>From</u>	<u>To</u>
Richard Hammarstrom	Vice-Chair	State Appointee	06/20/2013	06/20/2018
Andrew Kularskis	Member		10/02/2017	06/20/2023
Robert Small	Chair		06/20/2015	06/20/2020
Robin Wood	Treasurer		10/16/2019	06/20/2020

## Annual Plan 2022 Overview and Certification

#### **Plan History**

The following required actions have taken place on the dates indicated.

REQ	REQUIREMENT			
		COMPLETED		
A.	Advertise the public hearing on the LHA website.	04/30/2021		
В.	Advertise the public hearing in public postings.	04/30/2021		
C.	Notify all LTO's and RAB, if there is one, of the hearing and	N1/A		
	provide access to the Proposed Annual Plan.	N/A		
D.	Post draft AP for tenant and public viewing.	04/30/2021		
E.	Hold quarterly meeting with LTO or RAB to review the draft AP.	NI/A		
	(Must occur before the LHA Board reviews the Annual Plan.)	N/A		
F.	Annual Plan Hearing. Hosted by the LHA Board, with a quorum of members present. (For Boston, the Administrator will host the hearing.)			
G.	Executive Director presents the Annual Plan to the Board.			
H.	Board votes to approve the AP. (For Boston Housing Authority, the Administrator approves and submits the AP.)			

This Annual Plan (AP) will be reviewed by the Department of Housing and Community Development (DHCD) following the public comment period, the public hearing, and LHA approval.

## Annual Plan Capital Improvement Plan (CIP)

#### **Capital Improvement Plan**

#### **DHCD Description of CIPs:**

The Capital Improvement Plan (CIP) is a five year plan which identifies capital projects, provides a planning scope, schedule and budget for each capital project and identifies options for financing and implementing the plan. The CIP identifies anticipated spending for each Department of Housing and Community Development (DHCD) fiscal year (July 1 to June 30) based on the project schedules.

Local Housing Authorities (LHAs) receive yearly awards from DHCD (Formula Funding Awards) which they target to their most urgent capital needs in their CIP. They may also receive special awards from DHCD for specific projects which meet specific criteria. Special awards may be given for certain emergency, regulation compliance, energy and water conservation, and other projects. The first three years of the CIP are based on actual awards made to the LHA, while years four and five are based on estimated planning amounts, not actual awards.

LHAs may sometimes secure other sources of funding and assistance that you will note in their CIP, such as: Community Preservation Act (CPA) funding, Community Development Block Grant (CDBG) funding, Local Affordable Housing Trust Funds (AHTF), HOME grants, income from leasing a cell tower on their property, savings from net meter credit contracts with solar developers, utility rebates and contracted work from utility providers, and Sheriff's Department work crews. However, not all of these funding sources are available every year, or in all communities.

The CIP includes the following parts:

- A table of available funding sources and amounts
- A list of planned capital projects showing spending per fiscal year
- A table showing special awards and other funding for targeted projects, if any, which supplements Formula Funding awarded to the LHA
- A 'narrative' with a variety of additional information.

## Annual Plan Capital Improvement Plan (CIP)

#### Aggregate Funding Available for Projects in the First Three Years of the CIP:

Category of Funds	Allocation	Planned	Description
Balance of Formula Funding (FF)	\$524,578.81	Spending	Total of all FF awards minus prior FF spending
LHA Emergency Reserve	\$52,457.88		Amount to reserve for emergencies
Net FF Funds (First 3 Years of the CIP)	\$472,120.93		Funds to plan & amount actually planned in the first 3 years of the CIP
ADA Set-aside	\$-0.00	\$0.00	Accessibility projects
DMH Set-aside	\$0.00	\$0.00	Dept. of Mental Health facility
DDS Set-aside	\$6,953.00	\$6,953.00	Dept. of Developmental Services facility
Unrestricted Formula Funding (FF)	\$465,167.93	\$471,853.25	Funds awarded by DHCD to be used on projects selected by the LHA and approved by DHCD.
Special DHCD Funding	\$14,766.00	\$14,766.00	Targeted awards from DHCD
Community Development Block Grant (CDBG) Funds	\$0.00	\$0.00	Federal funds awarded by a city or town for specific projects.
Community Preservation Act (CPA) Funds	\$0.00	\$0.00	Community Preservation Act funds awarded by a city of town for specific projects.
Operating Reserve(OR) Funds	\$0.00	\$0.00	Funds from the LHA's operating budget.
Other Funds	\$0.00	\$0.00	Funds other than those in the above categories. See explanation below.
Total funds and planned spending	\$486,886.93	\$493,572.25	Total of all anticipated funding available for planned projects and the total of planned spending.

#### Capital Improvement Plan (CIP)

#### **CIP Definitions:**

**ADA Set-aside** is funding allocated within the Formula Funding (FF) for use on projects that improve accessibility for people with disabilities. 10% of FF awards are designated for this purpose.

**Available State Bond Funding** is the amount of State Bond Funding available to the LHA for the first three years of the CIP. It is calculated by totaling all of FF and Special Awards granted to the LHA through the end of the third year of the plan and subtracting the amount of these funds spent prior to July 1 of the first year of the plan.

**Amount spent prior to the plan** is the total amount of Formula Funding (FF) and Special Awards spent prior to July 1 of the first year of the plan.

**Capital project** is a project that adds significant value to an asset or replaces building systems or components. Project cost must be greater than \$1000.

CDBG stands for Community Development Block Grant, a potential source of project funds.

CPA stands for Community Preservation Act, a potential source of project funds.

**CapHub Project Number** is the number given to projects entered into DHCD's project management system known as CapHub.

**DMH Set-aside** is funding allocated within the Formula Funding (FF) for use on facilities leased to the Department of Mental Health (DMH) program vendors, if any exist at this LHA.

**DDS Set-aside** is funding allocated within the Formula Funding (FF) for use on facilities leased to the Department of Developmental Services (DDS) program vendors, if any exist at this LHA.

**Formula Funding** (FF) is an allocation of state bond funds to each LHA according to the condition (needs) of its portfolio in comparison to the entire state-aided public housing portfolio.

**Operating Reserve** is an account, funded from the LHA operating budget, primarily used for unexpected operating costs, including certain extraordinary maintenance or capital projects.

**Other Funds** could include other funding by the city or town or from other sources.

**Special Awards** are DHCD awards targeted to specific projects. Award programs include funds for emergencies beyond what an LHA can fund, for complying with regulatory requirements, for projects that will save water or energy use, and various other programs the department may run from time to time.

Total Cost is the sum of investigation, design, administration, permitting, and construction costs for a project

**Unrestricted Formula Funding (FF)** is money awarded to the LHA by DHCD under the Formula Funding program other than amounts set aside (restricted) for accessibility improvements or for facilities operated by DMH or DDS.

## Annual Plan Capital Improvement Plan (CIP)

#### **Regional Capital Assistance Team**

Leicester Housing Authority participates in the Regional Capital Assistance Team (RCAT) program and project implementation responsibilities are as follows:

o For projects with construction cost under \$10,000, the LHA has the sole responsibility to initiate, implement and manage the project. RCAT offers technical assistance upon request.

o For projects with construction cost between \$10,000 and \$100,000 the RCAT will have lead responsibility to initiate, implement and manage the project with both DHCD and LHA involvement and oversight throughout the process. For projects in this range, the LHA will work with the RCAT Project Manager who will contact the LHA to initiate projects.

o For projects with construction cost over \$100,000, or projects below that threshold that are complex or have a subsequent phase that exceeds \$100,000 construction cost, DHCD will take the lead and draft a WO or RFS to hire a designer to prepare plans and specs. RCAT will not be involved in the implementation of projects in this range and the LHA will continue to work directly with the DHCD Project Manager and DHCD design staff.

#### **Capital Improvement Plan (CIP)**

Formula Funding and Special DHCD Award Planned Spending - Other funding not included

Cap Hub Project Number	Project Name	Development(s)	Total Cost	Amount Spent Prior to Plan	Remaining Planned for 2021	fy2022 Planned	fy2023	fy2024	fy2025	fy2026
151022	2008 FF Master CFA	RAINBOW TERRACE 667-1A	\$9,250	\$9,250	\$0	\$0	\$0	\$0	\$0	\$0
151040	FF: community room	RAINBOW TERRACE 667-1A	\$13,200	\$0	\$13,200	\$0	\$0	\$0	\$0	\$0
151042	FF: Parking lot re-paving	SUNSET GARDENS 667-02	\$157,382	\$134,819	\$22,564	\$0	\$0	\$0	\$0	\$0
151044	FF: roofs	RAINBOW TERRACE 667-1A	\$92,455	\$91,255	\$0	\$1,200	\$0	\$0	\$0	\$0
151046	FF: Sewer line from the Community room	RAINBOW TERRACE 667-1A	\$4,533	\$0	\$228	\$4,306	\$0	\$0	\$0	\$0
151048	Replacement of entry doors and new locks	PLEASANT GARDENS 667-01	\$134,740	\$2,100	\$81	\$132,559	\$0	\$0	\$0	\$0
151049	Sidewalk Replacement	RAINBOW TERRACE 667-1A	\$45,692	\$2,145	\$31,698	\$11,849	\$0	\$0	\$0	\$0
151051	Window Replacement (Priority windows)	MULBERRY HOUSE 689-01	\$7,728	\$0	\$631	\$7,098	\$0	\$0	\$0	\$0
151052	Kitchen GFCI and vent fan installation	SUNSET GARDENS 667-02	\$10,607	\$0	\$1,173	\$9,435	\$0	\$0	\$0	\$0
151053	Repair Underslab Hot Water Leak	SUNSET GARDENS 667-02	\$5,000	\$0	\$165	\$4,836	\$0	\$0	\$0	\$0
151054	Replace Central Heating System	MULBERRY HOUSE 689-01	\$34,720	\$23,050	\$1,650	\$0	\$0	\$0	\$0	\$0
151055	Emergency Boiler Replacement	PLEASANT GARDENS 667-01	\$15,000	\$11,850	\$1,350	\$0	\$0	\$0	\$0	\$0

#### **Capital Improvement Plan (CIP)**

Formula Funding and Special DHCD Award Planned Spending - Other funding not included

Cap Hub Project Number	Project Name	Development(s)	Total Cost	Amount Spent Prior to Plan	Remaining Planned for 2021	fy2022 Planned	fy2023	fy2024	fy2025	fy2026
151056	EMERGENCY AHU REPLACEMENT	MULBERRY HOUSE 689-01	\$28,448	\$26,144	\$1,130	\$1,175	\$0	\$0	\$0	\$0
151057	ROOF REPLACEMENT	MULBERRY HOUSE 689-01	\$48,833	\$0	\$0	\$0	\$0	\$0	\$0	\$0
151058	Replace Aging Kitchen Countertops	MULBERRY HOUSE 689-01	\$3,120	\$0	\$489	\$2,632	\$0	\$0	\$0	\$0
151059	Replace bathroom sinks	MULBERRY HOUSE 689-01	\$3,096	\$0	\$319	\$2,778	\$0	\$0	\$0	\$0
•	Roof Replacement	PLEASANT GARDENS 667-01	\$122,788	\$0	\$0	\$0	\$0	\$44,623	\$78,166	\$0
•	Community Room HVAC Upgrades	PLEASANT GARDENS 667-01	\$72,000	\$0	\$0	\$12,805	\$59,196	\$0	\$0	\$0
•	Flooring Upgrades to Community Room	PLEASANT GARDENS 667-01	\$25,000	\$0	\$0	\$0	\$25,000	\$0	\$0	\$0
•	Partial Kitchen Remodel	SUNSET GARDENS 667-02	\$139,206	\$0	\$0	\$0	\$0	\$0	\$11,019	\$128,188
•	Roof Replacement	SUNSET GARDENS 667-02	\$162,097	\$0	\$0	\$0	\$74,960	\$87,138	\$0	\$0
•	Window replacement	MULBERRY HOUSE 689-01	\$43,404	\$0	\$0	\$0	\$0	\$0	\$43,404	\$0
TOTALS			\$1,178,298	\$300,612	\$74,674	\$190,669	\$159,156	\$131,760	\$132,589	\$128,188

#### **Capital Improvement Plan (CIP)**

#### FUNDS IN ADDITION TO ANNUAL FORMULA FUNDING AWARD

Cap Hub	Project Name	DHCD Special	Special DHCD Awards			Other Funding				
Project Number		Award Comment	Emergency Reserve	Compliance Reserve	Sustain- ability	Special Awards	CDBG	СРА	Operating Reserve	Other Funds
151054	Replace Central Heating System	HVAC central heating & cooling replacement	\$34,720	\$0	\$0	\$0	\$0	\$0	\$0	\$0
151059	Replace bathroom sinks	install HP sinks	\$0	\$3,096	\$0	\$0	\$0	\$0	\$0	\$0
TOTALS			\$34,720	\$3,096	\$0	\$0	\$0	\$0	\$0	\$0

## Annual Plan Capital Improvement Plan

**Draft Plan for Public Posting** 

#### **Capital Improvement Plan (CIP) Narrative**

#### **Including Requests to DHCD & Supporting Statements**

#### 1. Request for increased spending flexibility.

DHCD designates a spending target (cap share) and an allowable spending range for each year of the CIP. A Housing Authority may request to shift the cap shares of the first three years in order to increase scheduling flexibility. A CIP utilizing this flexibility is called an Alternate CIP. The total spending over three years and over five years must continue to meet the limits set by DHCD. DHCD will approve an Alternate CIP only with acceptable justification and only if funding is available.

Leicester Housing Authority has not submitted an Alternate CIP.

#### 2. Request for additional funding.

A Housing Authority may request additional funding from DHCD for projects that qualify as emergencies, required legal compliance upgrades, or sustainability improvements.

Leicester Housing Authority has not requested additional funding.

#### 3. Overall goals of the Housing Authority's CIP

The goals of the 2022 CIP is to get the Roof Replacement Projects for Pleasant Gardens and Sunset Gardens underway. We are also getting ready to start a Sidewalk Replacement project at Pleasant Gardens that RCAT is handling

#### 4. Changes from the Housing Authority's previous CIP

Every new CIP differs from the previous CIP because projects have been completed and a new year has been added with new projects. These changes and other significant changes to the content of the CIP are highlighted below:

There are no substantial changes in this years CIP over last years

#### 5. Requirements of previous CIP approval

There were no special conditions attached to the approval of our previous CIP.

#### 6. Quarterly capital reports

Our most recent quarterly capital report (form 80 and 90) was submitted on 04/13/2021.

## Annual Plan Capital Improvement Plan

Draft Plan for Public Posting

#### 7. Capital Planning System (CPS) updates

Our CPS facility data has been updated with current condition information, including changes resulting from projects completed in the past year, as of .

#### 8. Project priorities

All the projects in our CIP are high priority (Priority 1 and 2 projects).

#### 9. High priority deficiencies

We have included all of our high priority (CPS priority 1 and 2) projects in our CIP.

#### 10. Accessibility

We are not aware of any accessibility deficiencies in our portfolio.

#### 11. Special needs development

Leicester Housing Authority has one or more special needs (167 or 689 programs) development. We have completed the service provider input process according to the required procedures detailed in the lease agreement and held an annual meeting with the service provider staff at all special needs developments as of 03/15/2021.

#### 12. Energy and water consumption

Our 12 most recent monthly energy reports are for months 2/2020 to 1/2021.

The following table lists the DHCD thresholds for Per Unit Monthly (PUM) expense for electricity, natural gas, oil, and water use and the developments at the Housing Authority that have expenses in excess of the thresholds, if any.

	Electric PUM > Threshold	Gas PUM > Threshold	Oil PUM > Threshold	Water PUM > Threshold	
Threshold PUM:	\$100	\$80	\$50	\$60	
	667-02		667-01	667-03	
	667-03				

## Annual Plan Capital Improvement Plan

Draft Plan for Public Posting

Water rates continually rise in the Town of Leicester. It is hard to control these costs. In 2012 we did a toilet conversion to low flow toilets on all of our 667 properties. We've added a Sustainability project to convert oil fired Boilers to Gas at our 667-01. Leicester HA gets credits back from National Grid for being on a Community Solar program as well.

#### 13. Energy or water saving initiatives

Leicester Housing Authority is not currently pursuing any energy or water-saving audits or grants that could affect CIP project scope, costs or timing of projects.

#### 14. Vacancy rate

Our unadjusted vacancy rate reported to DHCD is as follows. (The unadjusted vacancy rate captured in these figures is the percentage of ALL housing units that are vacant, including both offline units being used for other purposes and units with DHCD vacancy waivers.)

0% c. 667 (DHCD Goal 2%)

0% c. 200 (DHCD Goal 2%)

0% c. 705 (DHCD Goal 2%)

#### 15. Vacancies

Leicester Housing Authority has no units listed as vacant, proposed to be vacant, or at risk of becoming vacant.

#### Maintenance and Repair Plan

#### **Maintenance Objective**

The goal of good property maintenance at a public housing authority is to serve the residents by assuring that the homes in which they live are decent, safe, and sanitary.

#### **About This Maintenance and Repair Plan**

This Maintenance & Repair Plan consists of several subsections describing maintenance systems followed by charts showing typical preventive maintenance, routine maintenance, and unit inspection tasks and schedules. These subsections are:

- a. Classification and Prioritization of Maintenance Tasks Defines and prioritizes types of work to be accomplished by maintenance staff and vendors. Explains how the housing authority is expected to respond to work orders (tasks or requests) based on the work order classification.
- b. **Emergency Response System** Defines what constitutes an emergency and how to notify staff of an emergency.
- c. **Normal Maintenance Response System** How to contact the maintenance staff for a non-emergency request.
- d. **Work Order Management** Description of the housing authority's system for managing work orders (tasks and requests).
- e. **Maintenance Plan Narrative & Policy Statement** Self-assessment, basic information, and goals for the coming year, along with a description of the housing authority's maintenance program.
- f. **Preventive Maintenance Schedule** A listing and schedule of tasks designed to keep systems and equipment operating properly, to extend the life these systems and equipment, and to avoid unexpected breakdowns.
- g. **Routine Maintenance Schedule** A listing and schedule of ordinary maintenance tasks such as mopping, mowing, raking, and trash collection required to keep the facilities in good condition.
- h. **Unit Inspections** Scheduling of annual unit inspections.

#### **Classification and Prioritization of Maintenance Tasks**

Maintenance items are tracked as "work orders" and are classified in the following categories. They are prioritized in the order listed. The following classifications and prioritization are required by the Department of Housing and Community Development (DHCD).

- I. **Emergencies** Emergencies are only those conditions which are **immediately threatening** to the life or safety of our residents, staff, or structures.
  - Goal: initiated with 24 to 48 hours.
- II. Vacancy Refurbishment Work necessary to make empty units ready for new tenants.
  - After emergencies, the refurbishment of vacancies for immediate re-occupancy
    has the highest priority for staff assignments. Everyday a unit is vacant is a day of
    lost rent.
  - Goal: vacancy work orders are completed within 30 calendar days or if not completed within that timeframe, LHA has a waiver.
- III. **Preventive Maintenance** Work which must be done to **preserve and extend the useful life** of various elements of your physical property and avoid emergency situations.
  - A thorough Preventive Maintenance Program and Schedule that deals with all elements of the physical property is provided later in the document.
  - The Preventive Maintenance Program is reviewed and updated annually and as new systems and facilities are installed.
- IV. **Programmed Maintenance** Work which is important and is completed to the greatest extent possible within time and budget constraints. Programmed maintenance is grouped and scheduled to make its completion as efficient as possible. Sources of programmed maintenance include:
  - Routine Work includes those tasks that need to be done on a regular basis to keep our physical property in good shape. (Mopping, Mowing, Raking, Trash, etc.)
  - Inspections are the other source of programmed maintenance.
    - o Inspections are visual and operational examinations of parts of our property to determine their condition.
    - o All dwelling units, buildings and sites must be inspected at least annually.
    - O Goal: Inspection-generated work orders are completed within 30 calendar days from the date of inspection, OR if cannot be completed within 30 calendar days, are added to the Deferred Maintenance Plan or the Capital Improvement Plan in the case of qualifying capital repairs (unless health/safety issue).
- V. **Requested Maintenance** Work which is requested by residents or others, does not fall into any category above, and should be accomplished as time and funds are available.
  - Requests from residents or others for maintenance work which does not fall into one of the other categories has the lowest priority for staff assignment.
  - Goal: Requested work orders are completed in 14 calendar days from the date
    of tenant request or if not completed within that timeframe (and not a health or
    safety issue), the task is added and completed in a timely manner as a part of
    the Deferred Maintenance Plan and/or CIP.

**Additional Remarks by the Leicester Housing Authority** PHA network

## Annual Plan 2022 Maintenance and Repair Plan

#### **Emergency Request System**

For emergency requests call the numbers listed here. Qualifying emergency work requests are listed below.

METHOD	CONTACT INFO.	TIMES
Call Answering Service	508-892-4620	All other times
Call LHA at Phone Number	508-892-4620	Mon-Fri 7:30am - 4:00 pm
Other	508-892-4620	anytime

Tenants have been given a detailed list of emergencies and when they should call 911

List of Emergencies - Emergencies are those conditions which are immediately threatening to the life or safety of our residents, staff, or structures. The following is a list of typical conditions that warrant an emergency response. If there is an emergency condition whether or not enumerated on this list please notify the office or answering service at the numbers listed above. If you have any questions regarding this list or other matters that may constitute an emergency, please contact the Leicester Housing Authority main office.

QUALIFYING EMERGENCY WORK REQUESTS
Fires of any kind (Call 911)
No electric power in unit
Electrical hazards, sparking outlets
Broken water pipes, flood
No water/ unsafe water
Sewer or toilet blockage
Roof leak
Lock outs
Door or window lock failure
No heat
No hot water
Snow or ice hazard condition
Dangerous structural defects
Inoperable smoke/CO detectors, beeping or chirping
Elevator stoppage or entrapment

#### **Normal Maintenance Request Process**

Make normal (non-emergency) maintenance requests using the following methods:

METHOD	CONTACT INFO.	TIMES		
Text Phone Number				
Call Answering Service	508-892-4620	Anytime		
Call Housing Authority Office	508-892-4620	Mon-Fri. 7:30 am - 4:00 pm		
Submit Online at Website				
Email to Following Email				
Other				

#### **Work Order Management**

A. DHCD review of this housing authority's operations shows that the authority uses the following system for tracking work orders:

Type of work order system: DHCD's usual on-site review for this housing authority's work order system was cancelled due to the COVID-19 emergency.

Work order classification used:

Emergency	
Vacancy	
Preventative	
Maintenance	
Routine	
Inspections	
Tenant Requests	

B. We also track deferred maintenance tasks in our work order system.

C. Our work order process includes the following steps:

Step	Description	Checked steps are used by LHA
1	Maintenance Request taken/submitted per the standard procedures listed above for the Emergency Request System and the Normal Maintenance Request Process.	<b>V</b>
2	Maintenance Requests logged into the work system	$\checkmark$
3	Work Orders generated	$\checkmark$
4	Work Orders assigned	<b>✓</b>
5	Work Orders tracked	$\checkmark$
6	Work Orders completed/closed out	<b>✓</b>
7	Maintenance Reports or Lists generated	$\checkmark$

#### **Maintenance Plan Narrative**

Following are Leicester Housing Authority's answers to questions posed by DHCD.

A. Narrative Question #1: How would you assess your Maintenance Operations based on feedback you've received from staff, tenants, DHCD's Performance Management Review (PMR) & Agreed Upon Procedures (AUP), and any other sources?

Excellent

B. Narrative Question #2: What changes have you made to maintenance operations in the past year?

Completely changed over to PHA network

C. Narrative Question #3: What are your maintenance goals for this coming year?

Undetermined at this time

### Annual Plan 2022 Maintenance and Repair Plan

#### D. Maintenance Budget Summary

The budget numbers shown below are for the consolidated budget only. They do not include values from supplemental budgets, if any.

	Total Regular Maintenance Budget	Extraordinary Maintenance Budget
Last Fiscal Year Budget	\$161,179.00	\$40,600.00
Last Fiscal Year Actual Spending	\$159,272.00	\$31,654.00
Current Fiscal Year Budget	\$167,730.00	\$51,786.00

#### E. Unit Turnover Summary

# Turnovers Last Fiscal Year	10
Average time from date vacated to	
make Unit "Maintenance Ready"	16 days
Average time from date vacated to	
lease up of unit	19 days

#### **Attachments**

These items have been prepared by the Leicester Housing Authority and appear on the following pages:

<u>Preventive Maintenance Schedule</u> - a table of preventive maintenance items showing specific tasks, who is responsible (staff or vendor), and the month(s) they are scheduled

<u>Deferred Maintenance Schedule</u> - a table of maintenance items which have been deferred due to lack of resources.

Attend Training sessions	Annual	Staff				Х								
Clean and sharpen tools	Monthly	Staff	Х	Х	Х	Х	Х	Х	Х	Х	X	Х	Х	Х
Sharpen mower blades (after each Mowing)	Weekly / Monthly	Staff				Х	Х	Х	Х	Х	Х			
			-											

## NOTE:Routine(andEmergency)WorkOrderswillbecreateddueto resultsfromInspectionsMaintenanceTasks.

#### **Preventive Maintenance Schedule and Checklist**

Preventive Maintenance Schedule and Checklist														
Leicester Housing	DEVELOPMENT: Pleasant Garden 667-1													
Buildings & Grounds Preventive Maintenance														
Building Envelope														
TASK	Frequency	Ву	Jan	Feb	Mar	Apr	May	Jun	Jul	Aug	Sep	Oct	Nov	Dec
<b>FLAT ROOF</b> - Clear drains/scuppers, debris	Monthly / Bi- Annually	Staff / Vendor												
Check cracks, water pooling, leaks, flashing	Monthly	Staff	х	Х	Х	Х	Х	Χ	Х	Х	Х	Х	Х	Х
Reseal Joints	Every 5yrs	Vendor					Х							
SLOPED ROOF - Remove moss, clear debris from gutters / downspouts	Bi-Annually	Staff / Vendor				x						х		
Recaulk roof flashing	Every 2 Yrs / As Needed	Staff / Vendor				х								
WALLS - Repair mortar joints, Replace Bricks (as needed)	Annually / As Needed	Staff / Vendor		,		Х								
WINDOWS - Wash, re- caulk if needed	Annually	Staff / Vendor				Х								
DOORS - Wash, check weather stripping, re- paint as needed	Annually	Staff				Х								

DECKS, EXT STAIRS - Wash	Annually	Staff		Χ					
FOUNDATION - Check cracks, vent covers	Annually	Staff		Χ					
EXTERIOR SURFACES, FIXTURES - Refinish	Every 10yrs	Staff / Vendor							
					. 11		7		
						1			

Prevent	ive Main	tenan	се	Sch	edul	e ar	nd C	Chec	ckli	st				
Leicester Housing	Authority	DEV	ELO	PMEN	IT: PI	easa	nt Ga	arder	ıs 66	7-1				
Buildings & Grounds	Preventive	Mainten	ance											
Building Interior						<u> </u>								
TASK	Frequency	Ву	Jan	Feb	Mar	Apr	May	Jun	Jul	Aug	Sep	Oct	Nov	Dec
WOOD FLOORS - Refinish	As Needed	Staff / Vendor												
VINYL FLOORS - Refinish, polish	As Needed	Staff												
CEILINGS - Refinish	As Needed	Staff / Vendor												
WALLS - Refinish	As Needed	Staff / Vendor												
WALLS - Recaulk (kitchen and bath)	As Needed	Staff / Vendor												
FLOORS - Professionally clean common area carpet	Annually	Vendor				Х								

WALLS - Wash off hand prints and dirt in high traffic areas	Weekly	Staff	X	X	Х	Х	Х	Х	х	Х	X	х	Х	х
Pest Control														
PEST CONTROL - Notify residents, Apply Chemicals	Monthly / As Needed	Vendor	X	х	X	Х	Х	X	х	х	Х	x	X	х
Common Kitchen, Laundry														
KITCHEN - Clean Range, Microwave, Refrigerator	Monthly / Annually	Staff	X	X	Х	X	Х	Х	Х	X	Х	х	Х	Х
GAS STOVE - Valve and line cleaning	Annually	Vendor					1 1 2 1 = 5							
LAUNDRY - Wipe surfaces, empty trash, mop floor, clean behind machines, check lint traps and clean as needed	Weekly	Staff	X	X	X	Х	Х	Х	х	X	X	х	X	х
LAUNDRY - Professionally clean dryer vents	Annually	Vendor									X			

Trash / Recycling Room														
TASK	Frequency	Ву	Jan	Feb	Mar	Apr	May	Jun	Jul	Aug	Sep	Oct	Nov	Dec
Clean, mop floor, wash out containers	Weekly	Staff	Х	X	X	X	Х	Х	Х	X	Х	Х	Х	Х
Cans (Trash / Recycle) Regular pickup	Bi-Weekly / Weekly	Staff	Х	Χ	Х	Х	X	Χ	Х	Х	Х	Х	Х	Х

				N. I.										
								4						
Landscaping														
Aerate														
lawn/overseed/top dress with compost	Annually	Staff				Х								
Mulch landscape beds	Annually	Staff				Χ								
Shrubs, Trees (remove broken, dead, deformed branches)	Weekly / Seasonal	Staff	Х	Х	Х	Х	Х	Х	х	Х	Х	Х	Х	X
Remove weeds (don't let weeds go to seed)	Daily	Staff	X	X	Х	Χ	X	Х	Х	X	X	Х	X	Х
Protect Shrubs (winter)	Seasonally											Χ	Х	
Pest / Disease - Monitor, Integrated Pest Mgmt & Natural Gardening. DON'T use products harmful to environment	Monthly	Staff				х	x	X	X	х	х	×		
Watering/Irrigation - soak (dry out before watering again)	Weekly / Seasonal	Staff				х	Х	X	Х	Х	X	х		
Irrigation System														
Spring (Start) / Fall (Shutdown) - blow out lines	Bi-Annually	Vendor					Х					х		
Grounds														
Signage - inspect, clean, repair as needed	Monthly	Staff	Х	Х	Х	Х	Х	Х	Х	Х	Х	Х	Х	Х
Walks, Paving, Curbs monitor, clean, repair as needed	Monthly	Staff	Х	X	Х	Х	Х	Х	х	X	Х	X	X	Х
Parking Lot - Monitor condition, clean and reseal as needed	Annually	Staff / Vendor									Х			

Fence - monitor condition, clean and repaint as needed	Annually	Staff			X				
			'						

HVAC (Heating, Ventilation, Air														
Conditioning)														
TASK	Frequency	Ву	Jan	Feb	Mar	Apr	May	Jun	Jul	Aug	Sep	Oct	Nov	Dec
FURNACE, AHU - Filter Changing / Cleaning, Service	Annually	Staff / Vendor									Х			
FCU, Window AC Filters, Duct Cleaning - Clean, Replace as needed	Bi-Annually	Staff					x						X	
Air Source Heat Pumps Check Oil	Monthly	Staff	Х	Х	Х	X	X	Х	Х	X	X	Х	X	Х
Co-Gen System	Bi-Annually	Vendor					Х						Х	
						1, 1,				-				
Water system														
Test / Check Water Temperatures	Bi- Annually / Annually	Staff					х					х		
Lubricate valves and pumps	Bi- Annually	Vendor					Х					Х		
Clean, Test integrity, Change Washers	Annually	Staff / Vendor									Х			
Test pressure	Weekly	Staff	Х	Х	Х	Х	Х	Х	Х	Х	Х	Х	Х	Х
														V
Plumbing														
<b>Toilets</b> - check for leaks, running water	Annually	Staff						Х						
Faucets and shut-offs check for leaks, drips	Annually	Staff						Х						

Boilers/HW Tanks - Inspect, service	Quarterly	Staff / Vendor			Х			Х			X			X
Pumps - sump pump in basement, confirm operational	Weekly / Monthly	Staff	Х	х	Х	X	Х	Х	х	Х	х	Х	х	Х
Fire Sprinklers														
Inspect, Test Backflow	Annually	Vendor						Х						
Sanitary system														
Clean, Lubricate valves and pumps	Bi-Annually	Vendor					Х					Х		
Replace toilet mechanism	Every 5yrs	Staff / Vendor									Х			
Test system integrity	Annually	Staff / Vendor									Х			

Storm drain system														
TASK	Frequency	Ву	Jan	Feb	Mar	Apr	May	Jun	Jul	Aug	Sep	Oct	Nov	Dec
Clean, Lubricate valves and pumps	Bi-Annually	Vendor					Х					Х		
Test system integrity	Annually	Staff / Vendor									Х			
Electrical system														
Tighten connections to electrical panels	As Needed	Vendor		Howe						D's Ha <b>rmed</b> ,			uld be	•
Clean, Test	As Needed	Vendor	р	erforn	ned b	y lice	nsed I	EC aft	er an	infrar	ed te	ct by	Tooti	
											cu tc.	St by a	resu	ng
Fire Alarms									pany		cu tc.	St Dy a	resu	ng
	Annually	Vendor			4-1-1							St Dy a	resti	ng
System (Hardwired)	Annually	Vendor			1_5				pany			St by a	resti	ng

Generator														
Test	Monthly	Automatic	Χ	Х	Х	Х	Х	Х	Х	Х	Х	Х	Х	Х
Lubricate	Every 10hrs use	Vendor												
Small Generators	Monthly	Staff	Χ	Х	Х	Х	Х	Х	Х	Х	Х	X	Х	X
Emergency Lighting (Not on Generator)														
Recharge batteries	Annually	Staff							X					
Test	Monthly / Quarterly	Staff	Х	Х	Х	Х	Х	Х	Х	Х	Х	Х	Х	Х
ALL Light Fixtures														
Lighting - clean fixtures, replace lamps as needed	Monthly	Staff	Х	Х	Х	Х	Х	Х	Х	Х	х	х	х	х
Security systems														
Test system	Monthly	Staff	Х	Х	Х	Х	Х	Х	Х	Χ	Χ	Х	Х	Х
Elevator system														
Test lights	Monthly	Staff							,					
Mechanical - professional service contract	Quarterly / Annually	Vendor												
Solid waste disposal system														
Clean compactors, Lubricate machinery	Monthly	Staff												
Lubricate trash chute doors	Bi- Annually	Staff												
					1024-13							. 20		

Dwelling Unit Prev	entive Mainte	nance												
Heat and smoke detectors														
TASK	Frequency	Ву	Jan	Feb	Mar	Apr	May	Jun	Jul	Aug	Sep	Oct	Nov	Dec

Battery Heat / Smoke Detectors - Test, Change batteries	Annually										х			
Test hardwired detectors (with System)	Annually										х			
Pest control														
Notify Residents, Install Chemicals	Monthly / As Needed	Vendor	Х	Х	Х	Х	Х	Х	Х	Х	Х	Х	Х	Х
Floors														
Refinish floors	At Turnover / As Needed													
Ceilings	As Needed													
Refinish	At Turnover / As Needed													
Walls										7 71-				
Refinish	At Turnover / As Needed													
Recaulk (kitchen and bath)	At Turnover / As Needed													
Kitchen fixtures														
<b>KITCHEN</b> - Clean Range, Microwave, Refrigerator	Annually										х			
GAS STOVE - Valve and line cleaning	Annually	Vendor									Х			
UNIT APPLIANCES - clean interior and exterior, vacuum under and behind	Annually	Resident Staff						х						
HVAC fixtures														
Air Source Heat Pumps Vacuum, Clean Condenser	Annually	Staff										X		

Unit Forced Hot Water Check for Air locks, Bleed	Annually	Staff / Vendor						Х	Х	
Unit Electrical Baseboard - Vacuum around fins	Annually	Resident								
Unit Forced Hot Air - Vacuum Vents	Annually	Resident	*= =	100					Х	
Unit Bathroom Fans Inspect, Vacuum, Clean covers	Annually	Resident				х				
							1 2			

<b>Machine Preventive</b>	Maintenance	)		1										
Automobile														
TASK	Frequency	Ву	Jan	Feb	Mar	Apr	May	Jun	Jul	Aug	Sep	Oct	Nov	Dec
Lubricate, Change Filters	Per Manufact urers Recomme ndations	Vendor										х		
Change tires	Rotate Annually	Vendor		1								Х		
Replace brakes, other fixed life parts	Per Manufact urers Recomme ndations	Vendor										Х		
Change brushes on sweepers	Annually	Vendor										Х		
Annual Sticker (Vehicles, Trailers)	Annually (Varies)	Vendor												
Small Engines														
<b>ALL WORK b</b> y Service Contract	Per Manufact urers Recomme ndations	Vendor										х		

# Maintenance Schedules and Checklists

		_	_	_	_	1							
Per Manufact urers Recomme ndations	Staff										х		
Per Manufact urers Recomme ndations ( <b>OR</b> Every Season)	Staff										X		
Per Manufact urers Recomme ndations ( <b>OR</b> Every 100 Hrs)	Staff										Х		
Bi- Annually	Staff			х							Х		
Annually											Х		
	urers Recomme ndations  Per Manufact urers Recomme ndations (OR Every Season)  Per Manufact urers Recomme ndations (OR Every 100 Hrs)  Bi- Annually	Manufact urers Recomme ndations  Per Manufact urers Recomme ndations (OR Every Season)  Staff  Per Manufact urers Recomme ndations (OR Every Season)  Staff  Pinch Staff  Staff  Staff  Staff  Bi- Annually  Staff	Manufact urers Recomme ndations  Per Manufact urers Recomme ndations (OR Every Season)  Staff  Per Manufact urers Recomme ndations (OR Every Season)  Staff  Par Manufact urers Recomme ndations (OR Every 100 Hrs)  Staff  Staff	Manufact urers Recomme ndations  Per Manufact urers Recomme ndations (OR Every Season)  Staff  Per Manufact urers Recomme ndations (OR Every Season)  Staff  Staff	Manufact urers Recomme ndations  Per Manufact urers Recomme ndations (OR Every Season)  Staff  Per Manufact urers Recomme ndations (OR Every Season)  Staff  X  Staff  Staff  Staff  Staff  Staff	Manufact urers Recomme ndations Staff  Per Manufact urers Recomme ndations (OR Every Season) Staff  Per Manufact urers Recomme ndations (OR Every Season) Staff  X Staff  Staff  X Staff	Manufact urers Recomme ndations  Per Manufact urers Recomme ndations (OR Every Season)  Staff  Per Manufact urers Recomme ndations (OR Every Season)  Staff  X  Staff  Staff  X  Staff	Manufact urers Recomme ndations Staff  Per Manufact urers Recomme ndations (OR Every Season) Staff  Per Manufact urers Recomme ndations (OR Every 100 Hrs) Staff  X  Staff	Manufact urers Recomme ndations  Per Manufact urers Recomme ndations (OR Every Season)  Staff  Per Manufact urers Recomme ndations (OR Every Season)  Staff  X  Staff   X  Staff	Manufact urers Recomme ndations Staff  Per Manufact urers Recomme ndations (OR Every Season) Staff  Per Manufact urers Recomme ndations (OR Every 100 Hrs) Staff  Staff  X Staff	Manufact urers Recomme ndations Staff  Per Manufact urers Recomme ndations (OR Every Season) Staff  Per Manufact urers Recomme ndations (OR Every 100 Hrs) Staff  X  Staff	Manufact urers Recomme ndations Staff  Per Manufact urers Recomme ndations (OR Every Season) Staff  Per Manufact urers Recomme ndations (OR Every 100 Hrs) Staff  X  X  X  X  X  X  X  X  X  X  X  X	Manufact urers Recomme ndations Staff  Per Manufact urers Recomme ndations (OR Every Season) Staff  Per Manufact urers Recomme ndations (OR Every Season) Staff  X  X  X  X  X  X  X  X  X  X  X  X

# **Inspection Schedule - Buildings, Grounds and Units**

		Inspect	tions	Sche	dule	and (	Chec	klist						
Leicester Housing	Authority		DEVE Gard			T: PI	easa	nt						
Buildings & Grounds Ir	spections													
Building Envelope														
TASK	Frequency	Ву	Jan	Feb	Mar	Apr	May	Jun	Jul	Aug	Sep	Oct	Nov	Dec
ROOFS - Sloped/Flat and EPDM/Shingle/Metal	Bi-Annually / Annually	Staff				Х						Х		
ROOFS - Cracks, water pooling, leaks, flashing	Bi-Annually / Annually	Staff				Х						Х		
<b>WALLS</b> - Brick, Vinyl, Shingle	Annually	Staff				Х		1 .						
WINDOWS, DOORS - Seals, Operators	Annually	Staff				х								
DECKS, EXT STAIRS - Wash	Annually	Staff				Х								
FOUNDATIONS - Cracks, vent covers	Annually	Staff				Х								
Building Interior														
<b>FLOORS</b> - Wood, Vinyl, Carpet	Annually	Staff				Х								
CEILINGS	Annually	Staff				Х								
WALLS	Annually	Staff				X								
Pest Control														
PEST CONTROL - Pests	Monthly / As Needed	Vendor	х	Х	Х	Х	Х	Х	X	Х	X	Х	X	Х
Common Kitchen, Laundr	у													
KITCHEN - Inspect Appliances	Annually	Staff										Х		
GAS STOVE - Inspect	Annually	Vendor										Χ		7,
Kitchen, Bath - Cabinets, fixtures	Annually	Staff										Х		
<b>LAUNDRY</b> - Machines operational	Bi-Annually	Staff				Х	,					X		

Trash / Recycling Room														
Trash Container leaks	Monthly	Staff	Х	Х	Х	Х	Х	Х	Х	Х	Х	Х	Х	Х
Trash Chute doors	Monthly	Staff												
Trash / Recycle Cans	Weekly / Bi-Monthly	Staff	Х	X	Х	Х	Х	Х	Х	Х	Х	Х	Х	Х

TASK	Frequency	Ву	Jan	Feb	Mar	Apr	May	Jun	Jul	Aug	Sep	Oct	Nov	Dec
Lawn, Shrubs, Landscape Beds	Annually	Staff				X				9	СОР			
Pest / Disease - Monitor, Integrated Pest Mgmt	Monthly	Vendor			Х	Х	х	Х	х	х	Х	х		
Irrigation System														
<b>Heads, Controls</b> - Check	End/Start of Season	Staff				х						X		
Grounds														
Signage - Inspect	Monthly	Staff	Х	X	Х	Х	Х	Х	Х	Х	X	Х	Х	X
Walks, Paving, Curbs Cracks, broken curbs	Monthly	Staff	Х	Х	Х	Х	Х	Х	Х	х	Х	Х	Х	Х
Parking Lot - Cracks, and Water Ponding	Bi-Annually	Staff			Х						X			
Fence - Holes, Falling over	Bi-Annually	Staff			Х						Х			
Mechanical, Electric		Inspectio	ns											
HVAC (Heating, Ventil Conditioning)		spootio												

FURNACE, AHU -														
Condenser clear of	Bi-Annually	Staff /				X								
leaves and other	Di-Ailliually	Vendor				^						X		
debris														
FCU, Window AC														
Filters - Inspect for	Bi-Annually	Staff				X						X		
season														
Air source Heat	Monthly	Staff	X	Х	X	X	X	Х	X	Х	V		V	V
Pumps Check Coil	Wichting	2. 2. 2. 1. 1.	^	^	^	^	^	^	^	^	Х	X	X	X
Co-Gen System -	Bi-Annually	Vendor			7 7 7	X						X		
Inspect														
Water system														
Inspect - Valves,	Bi-Annually	Staff					Х					Х		
Pumps														
Test pressure	Weekly	Staff	Χ	Х	Х	Х	Х	Х	Х	Χ	Х	Х	Х	Х
Plumbing														
<b>Toilets</b> - Leaks	Annually	Staff						Х						
Faucets and shut-														
offs -	Annually	Staff						X						
Leaks									n, 200					
Boilers/HW Tanks	0	21-10			.,									
Leaks	Quarterly	Staff			Х			X			Χ			X
Pumps - Operating	Monthly	Staff	Χ	Х	Χ	Х	Х	Χ	Х	Χ	Χ	Х	X	Х
Fire Sprinklers														
Inspect, Test Backflow	Annually	Vendor				Х								
Sanitary system														
Inspect - Valves,	Bi-Annually	Vendor					Х					Χ		
Pumps														
Test system integrity	Annually	Staff / Vendor									Х			

Storm drain system														
TASK	Frequency	Ву	Jan	Feb	Mar	Apr	May	Jun	Jul	Aug	Sep	Oct	Nov	Dec
Inspect - Valves, Pumps	Bi-Annually	Vendor				Х						Х		
Test system integrity	Annually	Staff / Vendor									х			
Electrical system														
Inspect connections in panels	As needed	Vendor		Perfo							dbook.		nges	

Fire Alarms														
System (Hardwired) - Inspect Common / Public Areas	Bi-Annually	Staff / Vendor				Х						х		
System (Hardwired) - FA Panel for Trouble	Annually	Staff / Vendor									Х			
Fire Extinguishers - Check Gauge for Replacement need	Annually	Vendor									х			
Generator														
Test	Monthly	Automat ic	Х	Х	Х	Х	Х	Х	Х	Х	Х	Х	Х	Х
Emergency Lighting (Not on Generator)														
Inspect and Test	Monthly / Quarterly	Staff	Х	X	Х	Χ	Χ	Х	X	Χ	Х	Х	Х	Х
<b>ALL Light Fixtures</b>														
Lighting - Lights working	Monthly	Staff	Х	Х	Х	Х	Х	Х	X	Х	Х	Х	Х	Х
Security systems	FARME													
System working	Monthly	Staff	Х	Х	Х	Х	Х	Х	Х	X	Х	Х	Х	Х
Elevator system														
Elevator Equipment	Bi-Annually / Annually	Vendor				Х						Х		
Test lights	Monthly	Staff / Vendor	Х	Х	Х	Х	Х	X	х	Х	Х	Х	X	Х
Solid waste disposal system									1,515					
Compactor machinery, trash Chute	Quarterly	Staff												
							7							
										2				
	The state of the s		z = -											

Automobile														
TASK	Frequency	Ву	Jan	Feb	Mar	Apr	May	Jun	Jul	Aug	Sep	Oct	Nov	Dec
Check Oil	Weekly	Staff	Х	Х	Х	Х	Х	Х	X	Х	Х	Х	Х	Х
Check tires	Monthly	Staff	Х	Х	X	Х	Х	Х	X	Х	Х	X	Х	Х
Check Brakes	Weekly	Staff	Х	Х	Х	Х	Х	Х	Х	Х	Х	X	X	Х
Inspection Sticker	Annually (Varies)	Staff												
Small Engines														
Check Oil Level	Every 5 Hrs	Staff			X	Х	Х	Х	Х	Х				
Check Fuel (in Tank and Stored)	After Use, Season End/Start	Staff		X	х	х	Х	Х	Х	Х	Х			
Inspect Machine / Equipment	Before and after Use	Staff			Х	Х	Х	Х	х	Х				

NOTE:InspectionswillgenerateadditionalRoutine(and Emergency)WorkOrders.

	obdip	ai i i old			Certifications and					
	red in Future	usseM ed oT	×		Master Ledger					
	red in Future	usseM ed oT			Accounts Payable					
No Findings	Not Applicable	Applicable	JoN	egnibni∃ oM	Receivable (TAR)					
Sumulative	0.200	30Y.0		₹88.ɔ	Tenant Accounts					
No Findings	upancy Rate No Findings Not Applicable Not Applicable No Findings									
Sumulative	C.200 Cumulative									
	fneme	Manag								
	2ating	Score/l			Criteria					
S	Wilzor Exantu			Vanagement Specialist	Racilities T					
е	Evelyn Muasy			Management Specialist	I gnisuoH					
	8102/06/9	-		scal Year Ending	Si <sup>-</sup>					
ytinority	A gnisuoH retsesieJ			yfinodfuA gnisuc	PH					
	DEVELOPMENT (DHCD)	COMMUNITY C		ООН ЭО ТИЭМТЯАЧЭО						

Report Date: 12/24/2018

Operating Reserves

Variance

Budget to Actual

Reporting Submissions

No Findings

Corrective Action

Financial

No Findings

# PMR Capital Benchmarks for LHA Fiscal Year 2018

UNITY DEVELOPMENT (DHCD)	DEPARTMENT OF HOUSING AND COMMI PMR Fiscal Year 2018
Score/Rating	Criteria
Capital	
sgnibnii oM	Capital Improvement Plan (CIP) Submitted
sgnibnii oM	Capital Spending

					_		_	_	_							
Facilities Management Specialists	Project Managers	Housing Management Specialists	DHCD Contacts	Legal Counsel	Legal Counsel		Fee Accountant		Maintenance Foreman	Chief Procurement Officer	Executive Director	Current LHA Staff	Fax#:	Phone #:	FYE:	
Wilzor Exantus	Ali Makke	Evelyn Muasya	Name			Attorney Name	Fenton, Ewald & Associates	Account	Daniel True	Nancy Hagglund	Nancy Hagglund	Name	508-892-0270	508-892-4620	09/30/2018	Leicester Hou
617-573-1227	617-573-1178	617-573-1243	Phone Number			Firm Name	Regional Attorney	ting/Legal	508-335-5979	508-892-4620	508-892-4620	Phone Number		After Hours or Weekend Emergency # :	After Hours or Weekend Emergency Contact :	Leicester Housing Authority
Wilzor.Exantus@mass.gov	Ali.Makke@massmail.state.ma.us	Evelyn.Muasya@state.ma.us	Email				Karen Ahlers		leicesterha@charter.net	leicesterha@charter.net	leicesterha@charter.net	Email		508-450-2572	Nancy Hagglund	
	Wilzor Exantus 617-573-1227	Ali Makke 617-573-1178  Wilzor Exantus 617-573-1227	Evelyn Muasya 617-573-1243  Ali Makke 617-573-1178  Wilzor Exantus 617-573-1227	Name         Phone Number           Evelyn Muasya         617-573-1243           Ali Makke         617-573-1178           Wilzor Exantus         617-573-1227	Name         Phone Number           Evelyn Muasya         617-573-1243           Ali Makke         617-573-1178           Wilzor Exantus         617-573-1227	Name         Phone Number           Evelyn Muasya         617-573-1243           Ali Makke         617-573-1178           Wilzor Exantus         617-573-1227	Attorney Name  Name Phone Number  Evelyn Muasya Ali Makke Wilzor Exantus  Firm Name  617-573-1243  617-573-1178	Fenton, Ewald & Associates  Attorney Name  Firm Name  Name  Phone Number  Evelyn Muasya  Ali Makke  Wilzor Exantus  Regional Attorney  Firm Name  Firm Name  617-573-1243  617-573-1178	Accounting/Legal  Fenton, Ewald & Associates  Attorney Name  Name  Phone Number  Evelyn Muasya Ali Makke  Wilzor Exantus  Accounting/Legal  Regional Attorney  Firm Name  617-573-1243  617-573-1273	Daniel True         508-335-5979           Accounting/Legal           Fenton, Ewald & Associates         Regional Attorney           Attorney Name         Firm Name           Name         Phone Number           Evelyn Muasya         617-573-1243           Ali Makke         617-573-1178           Wilzor Exantus         617-573-1227	Nancy Hagglund         508-892-4620           Accounting/Legal           Fenton, Ewald & Associates         Regional Attorney           Attorney Name         Firm Name           Name         Phone Number           Evelyn Muasya         617-573-1243           Ali Makke         617-573-1178           Wilzor Exantus         617-573-1227	Nancy Hagglund         508-892-4620           Nancy Hagglund         508-892-4620           Daniel True         508-335-5979           Accounting/Legal         Fenton, Ewald & Associates           Attorney Name         Firm Name           Name         Phone Number           Evelyn Muasya         617-573-1243           Ali Makke         617-573-1178           Wilzor Exantus         617-573-1227	Name         Phone Number         Number           Nancy Hagglund         508-892-4620         508-892-4620           Nancy Hagglund         508-892-4620         508-892-4620           Daniel True         508-335-5979         Fenton, Ewald & Associates         Regional Attorney           Attorney Name         Firm Name         Firm Name           Name         Phone Number         617-573-1243           Ali Makke         617-573-1178         617-573-127	Name         Phone Number         508-892-0270           Nancy Hagglund         508-892-4620         508-892-4620           Nancy Hagglund         508-892-4620         508-892-4620           Daniel True         508-335-5979         Fenton, Ewald & Associates         Regional Attorney           Attorney Name         Firm Name         Firm Name           Name         Phone Number         Evelyn Muasya         617-573-1243           Ali Makke         617-573-127         617-573-1227	S08-892-4620         After Hours or Weekend Emergency #:           S08-892-0270         Emergency #:           Name         Phone Number           Nancy Hagglund         508-892-4620           Nancy Hagglund         508-892-4620           Daniel True         508-892-4620           Fenton, Ewald & Associates         Regional Attorney           Attorney Name         Firm Name           Name         Phone Number           Evelyn Muasya         617-573-1243           Ali Makke         617-573-1227	09/30/2018         After Hours or Weekend Emergency Contact :           508-892-4620         After Hours or Weekend Emergency # :           508-892-0270         Emergency # :           Name         Phone Number           Nancy Hagglund         508-892-4620           Nancy Hagglund         508-892-4620           Daniel True         508-892-4620           Accounting/Legal         Fenton, Ewald & Associates           Fenton, Ewald & Associates         Regional Attorney           Attorney Name         Firm Name           Name         Phone Number           Evelyn Muasya         617-573-1243           Ali Makke         617-573-1178           Wilzor Exantus         617-573-1227

# PMR Occupand ate Report

LHA: Leicester Housing Authority 1st Quarter (12/31/2017) Planning Year Report Date: 12/24/2018

	1st Qu	1st Quarter (12/31/2017)	31/2017)	2nd Q	2nd Quarter (3/31/2018)	31/2018)	3rd Q	3rd Quarter (6/30/2018)	30/2018)	4th Q	4th Quarter (9/30/2018)	30/2018)		
Month of Quarter	Occ. Units	Units Avail for Occ.	Occ. Rate	Occ. Units	Units Avail for Occ.	Occ. Rate	Occ. Units	Units Avail for Occ.	Occ. Rate	Occ. Units	Units Avail for Occ.	Occ. Rate	Annual Average	Rating
Program Number: 200,	umber:		Total Units in Program: 0	Progran	n: 0									
1st	0	0	100.0%	0	0	100.0%	0	0	100.0%	0	0	100.0%		
2nd	0	0	100.0%	0	0	100.0%	0	0	100.0%	0	0	100.0%		
3rd	0	0	100.0%	0	0	100.0%	0	0	100.0%	0	0	100.0%		
Quarter Total:			100.0%			100.0%			100.0%			100.0%	100.0%	Not Applicable
				)										
1st 123	123	124	99.2% 123 12	123	103	100 0%	10/	104	100 00/	20	2	2000		
2st	123	123	100.0%	124	124	100.0%	123	123	100.0%	124	124	100.0%		
3rd	124	124	100.0%	124	124	100.0%	124	124	100.0%	124	124	100.0%		
Quarter Total:			99.7%			100.0%			100.0%			100.0%	99.9%	No Findings
Program Number: 705.	umber:		Total Units in Program: 0	Progran	1.0									
1st	0	0	100.0%	0	0	100.0%	0	0	100.0%	0	0	100.0%		
2nd	0	0	100.0%	0	0	100.0%	0	0	100.0%	0	0	100.0%		
3rd	0	0	100.0%	0	0	100.0%	0	0	100.0%	0	0	100.0%		
Quarter Total:			100.0%			100.0%			100.0%			100.0%	100.0%	Not Applicable
Program Number: All,	umber: /		Total Units in Program: 124	rogram	: 124									
1st	123	124	99.2%	123	123	100.0%	124	124	100.0%	124	124	100.0%		
2nd	123	123	100.0%	124	124	100.0%	123	123	100.0%	124	124	100.0%		
3rd	124	124	100.0%	124	124	100.0%	124	124	100.0%	124	124	100.0%		
Quarter Total:			99.7%			100.0%			100.0%			100.0%	99.9%	No Findings

Note: Units Available for Occupancy are units that do not have a vacancy waiver and vacant more than 30 days.

# Department of Housing and Com **PMR Budget Variance Analysis Report** nity Development

Planning Year

LHA: Leicester

Fiscal Year:

2018

Report Date: 12/24/2018

							AC
4000	4600	4500	4400	4300	4100	3000	ACCT NO Acct Class
4000 TOTAL EXPENSES	TOTAL OTHER EXPENSES	TOTAL GENERAL EXPENSES	4400 TOTAL MAINT	4300 TOTAL UTILITIES	4100 TOTAL ADMIN	3000 TOTAL REVENUE	Acct C
EXPE	OTHE	GENE USES	TOTAL MAINTENANCE	_ UTILI	TOTAL ADMINISTRATION	REVE	Class
NSES	77	FRAL	CE .	TIES	TION	NUE	
							<u> </u>
\$161,651	\$35,745	\$30,915	\$28,221	\$41,841	\$24,929	\$146,008	1 st Quarter YTD 12/31/2017
651	745	915	221	841	929	800	YTD SI 2017
							% of Budget Spent 1Q YTD
24%	55%	25%	19%	18%	22%	23%	udget 2 YTD
€						↔	2 nd ( 03/
\$314,775	\$44,526	\$60,743	\$62,533	\$91,759	\$55,214	\$291,688	2 nd Quarter YTD 03/31/2018
01	O,	w	ω	0	4	σ.	entrolle see (poor parentes)
							% of Budget Spent 2Q YTD
47%	69%	50%	43%	40%	49%	46%	udget Q YTD
↔		€9	€9	60		<del>(0</del>	3 rd 06
\$487,262	\$60,632	\$108,962	\$104,690	\$131,114	\$81,864	\$435,244	3 rd Quarter YTD 06/30/2018
2	2	2	0	4	4	4	
7	9	œ	7	(J)	7	0	% of Budget Spent 3Q YTD
72%	93%	89%	72%	58%	73%	69%	
\$67	\$	\$12	\$14	\$23	\$ 1	\$69	FY END YTD 09/30/2018
\$679,385	\$67,155	\$126,604	\$143,718	\$231,221	\$110,687	\$693,489	Y END YTD 09/30/2018
							09/3 Varia
1.0%	3.4%	3.3%	-1.0%	1.6%	-1.3%	10.1%	09/30/2018 Variance %

Note: The seven accounts LHAs cannot budget for are backed out of the table above.

(Acct #3920-Gain/Loss From Sale/Disp. of Prop., Acct #4120-Compensated Absences, Acct #4180-Penalties & Interest, Acct #4541-Employee Benefits - GASB 45, Acct #4542-Pension Expense - GASB 68, Acct #4612-Restricted Reserve Expenditures, Acct #4801-Depreciation Expense)

Operating Reserve Maximum (at 100%)(Full Reserve)

Your Current Operating Reserve

Percent of your Maximum Operating reserve at Fiscal Year End

Budget to Actual Variance Rating:

Operating Reserve Rating:

\$341,625

\$203,917

60%

Corrective Action

No Findings

# Department of Housing and Community Development HAFIS - PMR Tenants Accounts Receivables (TAR) Report

HA: Leicester Report Date: 12/24/2018

ZOT gnits AAT evitslumu				Not Applicable
Netric for TAR Overall				
Shelter Rent (Account 3110 from the Operating Statement)	0\$	0\$	0\$	0\$
AR Balance Minus Normal Repayment Agreements	0\$	0\$	0\$	)\$
Vormal Repayment Agreement Balances (from TAR application)	0\$	0\$	0\$	0\$
TAR Balance (Account 1122 from the Balance Sheet)	0\$	0\$	0\$	)\$ .
307 - AAT əvisslumu⊃		2 nd Quarter 03/31/2018	3 rd Quarter 06/30/2018	4 th Quarter / FY END 09/30/2018
Cumulative TAR Rating 667				No Findings
AAT not Jetric for TAC Overall	% 8.0	% 9.0	% 6.0	% Z <sup>*</sup> O
Shelter Rent (Account 3110 from the Operating Statement)	899'771\$	£37,18 <u>2</u> \$	677,027\$	£260,347
TAR Balance Minus Normal Repayment Agreements	811,18	618'1\$	<b>₽</b> 6Z'L\$	066\$
Normal Repayment Agreement Balances (from TAR application)	0\$	0\$	0\$	\$
TAR Balance (Account 1122 from the Balance Sheet)	811,18	618,18	<b>⊅</b> 6Z'↓\$	66\$
799 - AAT əvitslumuO	1 st Quarter 12/31/2017	2 nd Quarter 8102\15\20	3 rd Quarter 06/30/2018	4 th Quarter / FY END 09/30/2018
Oos gnits AAT evitslumu 2				Not Applicable
TAR Metric for TAR Overall				
Shelter Rent (Account 3110 from the Operating Statement)	0\$	0\$	0\$	\$
TAR Balance Minus Normal Repayment Agreements	0\$	0\$	0\$	\$
Normal Repayment Agreement Balances (from TAR application)	0\$	0\$	0\$	\$
TAR Balance (Account 1122 from the Balance Sheet)	0\$	0\$	0\$	\$
Cumulative TAR - 200	1 st Quarter 12/31/2017	2 nd Quarter 03/31/2018	3 rd Quarter 06/30/2018	4 th Quarter / FY END 09/30/2018

# Department of Housing and Community Development HAFIS - PMR Tenants Accounts Receivables (TAR) Report

Cumulative TAR Rating ALL				No Findings
AAT Metric for TAA Overall	% 8.0	% 9.0	% E.O	% Z.0
Shelter Rent (Account 3110 from the Operating Statement)	899'7†1\$	\$281,753	644,024\$	<b>∠</b> ₽£'09 <b>\$</b> \$
TAR Balance Minus Normal Repayment Agreements	811'1\$	618,18	<b>⊅</b> 6Z'l\$	066\$
Normal Repayment Agreement Balances (from TAR application)	0\$	0\$	0\$	0\$
TAR Balance (Account 1122 from the Balance Sheet)	811,18	618'1\$	<b>⊅</b> 62'l\$	066\$
JJA - AAT əvijslumu	1 st Quarter 12/31/2017	2 nd Quarter 03/31/2018	3 rd Quarter 06/30/2018	4 th Quarter / FY END 09/30/2018

# PMR Capital Benchmarks for LHA Fiscal Year 2018

1. During the 3-Year reporting period, the housing authority's Formula Funding usage was as shown in the following table. (Note that benchmark spending only includes Formula Funding, not any special awards such as Compliance Reserve or Sustainability).

	<b>Capital Spending F</b>	Capital Spending For DHCD fy 2016 Through DHCD fy 2018
Category	Amount per DHCD Records	Definitions
Formula Funding Balance at beginning of 3-Year reporting period	\$284,558	Sum of all Formula Funding awarded for fiscal years from 2011 through 2018 minus funds spent prior to fiscal year 2016.
Net Formula Funding Available (after taking out LHA Emergency Reserve)	\$256,102	Amount above (Formula Funding Balance) minus LHA Emergency Reserve.
Formula Funding Disbursed during the 3-Year reporting period.	\$256,488	Formula Funding Disbursed during the 3-Year reporting period.
% of Net Formula Funding Available disbursed during the 3-Year period	100%	Formula Funding Disbursed during the 3-Year period as a % of Net Formula Funding Available.
Capital Spending Rating	No Findings	Less than 50% - "Corrective Action"; 50% to 80% - "Operational Guidance"; otherwise "No Findings".

Table updated 9/4/2018 10:56:58 AM

2. According to DHCD records, your most recently required Capital Improvement Plan was submitted as noted

	No Findings	Performance	
	On Time	Days Late	
Submitted up to 45 days late> "Operational Guidance"  Submitted more than 45 days late> "Corrective Action"	7/26/2018	Capital Plan Submitted	
Performance Criteria  Submitted on or before the due date> "No Findings"	8/30/2018	Capital Plan Due Date	
Capital Improvement Plan CIP-2019	Capital Imp		

Table updated 11/30/2018 3:25:20 PM

3. Projects which had disbursements during the 3-year reporting period:

Project Datail for Renchm

FISH Number	FISH Project Description	FISH TDC	Special Award Special Spent FF	Special Spent	FF Spent Prior Period	Spent Prior FF Spent This Period Period	Special Contracted	FF Contracted
151022	2008 FF Master CFA	\$5,350	\$0	\$0	\$1,750	\$3,600	\$0	\$0
151035	FY15 Generator Initiative	\$118,936	\$118,936	\$118,936	\$0	\$0	\$0	\$0
151038	FF: Window replacement	\$15,281	\$14,000	\$14,000	\$553	\$728	\$0	\$0
151039	FF: New water line / hydrant	\$115,102	\$0	\$0	\$0	\$112,709	\$0	\$2,393
151041	FF: Replace flooring with seamless vinyl	\$20,548	\$0	\$0	\$0	\$20,548	\$0	\$0
151042	FF: Parking lot re-paving	\$157,382	\$0	\$0	\$0	\$15,798	\$0	\$141,584
151043	FF: 17 Extraordinary Maintenance	\$26,400	\$26,400	\$26,400	\$0	\$0	\$0	\$0
151044	FF: roofs	\$92,455	\$0	\$0	\$0	\$91,255	\$0	\$1,200
151045	FF: Boiler Replacement 30 Pleasant St.	\$11,850	\$0	\$0	\$0	\$11,850	\$0	\$0
Totals		\$563,304	\$159,336	\$159,336	\$2,303	\$256,488	\$0	\$145,177

#### Leicester Housing Authority Deferred Maintenance Plan:

Deferred Maintenance is maintenance, upgrades, or repairs that are deferred to a future budget cycle or postponed for some other reason. The purpose of a Deferred Maintenance Plan is to ensure that an identified deficiency is not overlooked when that deficiency cannot be addressed immediately.

Deferred Maintenance should not be confused with Capital Improvement Projects (CIP). Large projects that will fall under our "Formula Funding" are still added to our CIP project list.

Items are added to our Deferred Maintenance List when an existing work order needs to be deferred.

Some of the reasons we defer a deficiency are:

# 1. Items Best Completed When Unit is Vacant

 Anything noticed during an inspection that can and should wait until the unit is vacant would be added to our Deferred Maintenance Plan and then completed when the unit becomes vacant.

# 2. <u>Items that cannot be completed because of the season.</u>

• Example: Landscaping, Exterior painting. These would be added to our Deferred Maintenance Plan and completed when the season permits.

#### 3. Lack of Funding

During annual inspection, it was noticed that the common areas needed to be repainted. Because
of a severe winter, the operating budget does not have sufficient funds to complete all the
necessary painting at this time. The work order is moved to the "Deferred Maintenance Plan". It
will be completed as the operating budget permits.

# 4. Efficiency – Items can be grouped together by location, task or trade

• Example: A contractor is required for several work orders, they are deferred and scheduled to be completed all at once.

#### 5. Vacancy Crisis

• When the housing authority experiences an unusually high vacancy count, low priority work orders will be moved to the deferred list to allow vacancies to be turned over.

### 6. Organizational and Upkeep Tasks

 Any tasks that occur infrequently enough that they don't fall under the category of routine work orders. Painting offices or common areas, etc. Any tasks that occur infrequently enough that they don't fall under the category of routine work orders.

The Deferred Maintenance List will be reviewed and prioritized weekly.

## **Operating Budget**

The tables on the following pages show the approved budget and actual income and spending per budget account (row) for the fiscal year ending 09/30/2020. It also shows the approved budget for the current year (2021) if there is one, and the percent change from last year's spending to this year's approved budget. The final column shows the current approved amount for each account divided by the number of housing units and by 12 months to show the amount per unit per month (PUM). The chart does not show a draft budget for the coming fiscal year as that will typically be developed in the final month of the fiscal year.

The budget format and accounts are mandated by the Department of Housing and Community Development (DHCD). For a better understanding of the accounts and discussion of special situations see the notes following the budget tables and the "Definitions of Accounts" at the end of this section.

The LHA maintains a consolidated budget (400-1) for all state-aided 667 (Elderly), 200 (family), and 705 (scattered site family) developments owned by the LHA. It does not maintain separate budgets for each development.

#### **Operating Reserve**

The LHA's operating reserve is the amount of funds that an LHA sets aside to sustain itself during lean years, or to remedy urgent health and safety concern or address deferred maintenance items. In addition, while DHCD approves a fixed non-utility operating budget level for every LHA (called the Allowable Non-Utility Expense Level, or ANUEL), LHAs can propose a budget that exceeds that level, with the additional cost to be funded from the Operating Reserve, as long as the reserve will still remain above the minimum threshold set by DHCD.

DHCD defines a full (100%) Operating Reserve (OR) amount to be equal to one-half of the previous year's operating expenses and requires LHAs to maintain a minimum OR of 35% of this amount to cover any unplanned but urgent needs that may arise during the year and that can't be funded by the operating budget. If the reserve is between 20% and 35% of the full level, the LHA must obtain prior written approval from DHCD to spend reserve funds, unless the expense is to resolve a health and safety issue. If the reserve is below the 20% level, the LHA can only spend OR funds on health and safety issues. In both cases, the LHA should address the health and safety issue immediately but must retroactively inform DHCD and obtain its approval.

The Leicester Housing Authority operating reserve at the end of fiscal year 2020 was \$333,313.00, which is 97.8% of the full reserve amount defined above.

Consolidated Budget (400-1) for all state-aided 667 (Elderly), 200 (family), and 705 (scattered site family) developments owned by Leicester Housing Authority.

		owned by Le	icester Housing A	uthority.		
REVENUE						
		2020	2020 Actual	2021	% Change	2021 Dollars
		Approved	Amounts	Approved	from 2020	Budgeted
Account		Revenue	Received	Revenue	Actual to	per Unit per
Number	Account Class	Budget		Budget	2021 Budget	Month
3110	Shelter Rent - Tenants	\$605,417.00	\$606,227.00	\$591,002.00	-2.5%	\$397.18
3111	Shelter Rent - Tenants - Fraud/Retroactive	\$0.00	\$0.00	\$0.00	0%	\$0.00
3115	Shelter Rent - Federal Section 8	\$0.00	\$0.00	\$0.00	0%	\$0.00
3190	Nondwelling Rentals	\$0.00	\$0.00	\$0.00	0%	\$0.00
3400	Administrative Fee - MRVP	\$0.00	\$0.00	\$0.00	0%	\$0.00
3610	Interest on Investments - Unrestricted	\$5,153.00	\$2,755.00	\$700.00	-74.6%	\$0.47
3611	Interest on Investments - Restricted	\$0.00	\$0.00	\$0.00	0%	\$0.00
3690	Other Revenue	\$6,300.00	\$5,789.00	\$6,300.00	8.8%	\$4.23
3691	Other Revenue - Retained	\$0.00	\$62,438.00	\$0.00	-100%	\$0.00
3692	Other Revenue - Operating Reserves	\$0.00	\$0.00	\$0.00	0%	\$0.00
3693	Other Revenue - Energy Net Meter	\$0.00	\$53.00	\$0.00	-100%	\$0.00
3801	Operating Subsidy - DHCD (4001)	\$112,882.00	\$127,731.00	\$132,428.00	3.7%	\$89.00
3802	Operating Subsidy - MRVP Landlords	\$0.00	\$0.00	\$0.00	0%	\$0.00
3803	Restricted Grants Received	\$0.00	\$0.00	\$0.00	0%	\$0.00
3920	Gain/Loss From Sale/Disp. of Prop.	\$0.00	\$0.00	\$0.00	0%	\$0.00
3000	TOTAL REVENUE	\$729,752.00	\$804,993.00	\$730,430.00	-9.3%	\$490.88

Consolidated Budget (400-1) for all state-aided 667 (Elderly), 200 (family), and 705 (scattered site family) developments owned by Leicester Housing Authority.

#### **EXPENSES** % Change 2021 2021 2020 **Dollars** from 2020 2020 Actual **Approved** Approved Budgeted Actual to Amounts Account Expense Expense 2021 Budget. per Unit per Spent Number Account Class Budget **Budget** Month 24.9% \$68.16 4110 Administrative Salaries \$100,253.00 \$81.210.00 \$101,425.00 \$0.00 0% \$0.00 4120 \$0.00 \$0.00 Compensated Absences \$0.00 \$0.00 0% \$0.00 \$0.00 4130 Legal \$0.00 \$0.00 \$0.00 4140 Members Compensation \$0.00 0% \$0.45 4150 Travel & Related Expenses \$665.00 \$0.00 \$665.00 100% 3% \$4.73 Accounting Services \$6,840.00 4170 \$6,840.00 \$7,044.00 0% \$2.54 \$3,780.00 \$3,780.00 \$3,780.00 4171 Audit Costs \$0.00 4180 Penalties & Interest \$0.00 \$0.00 \$0.00 0% 4190 Administrative Other \$17,273.00 \$18,870.00 \$19,273.00 2.1% \$12.95 \$0.00 4191 Tenant Organization \$0.00 \$400.00 \$0.00 -100% \$128,811.00 \$111,100.00 \$132,187.00 \$88.84 4100 TOTAL ADMINISTRATION 19% 4310 lWater \$48,036.00 \$48,501.00 \$48,504.00 0% \$32.60 4320 \$147,284.00 \$154,467.00 \$103.81 Electricity \$153,355.00 0.7% \$0.00 \$0.00 \$0.00 \$0.00 4330 lGas 0% \$56,822.00 \$49,463.00 \$33.24 4340 lFuel \$33,892.00 45.9% \$0.00 4360 Net Meter Utility Debit/Energy \$0.00 \$62,491.00 -100% \$0.00 Conservation \$0.00 4390 Other \$0.00 \$0.00 \$0.00 0% Solar Operator Costs \$0.00 \$0.00 -100% \$0.00 4391 \$71,533.00 \$0.00 \$0.00 Net Meter Utility Credit (Negative \$-134,044.00 4392 \$0.00 -100% (Amount 4300 TOTAL UTILITIES \$252,142.00 \$235,728.00 \$252,434.00 7.1% \$169.65

Consolidated Budget (400-1) for all state-aided 667 (Elderly), 200 (family), and 705 (scattered site family) developments owned by Leicester Housing Authority.

## **EXPENSES**

LAFLINGES		1	ı	T	1	1
		2020	2020 Actual	2021	% Change	2021 Dollars
		Approved	Amounts	Approved	from 2020	Budgeted per
Account		Expense	Spent	Expense	Actual to	Unit per
Number	Account Class	Budget		Budget	2021 Budget	Month
4410	Maintenance Labor	\$116,913.00	\$115,322.00	\$118,906.00	3.1%	\$79.91
4420	Materials & Supplies	\$15,227.00	\$14,219.00	\$15,227.00	7.1%	\$10.23
4430	Contract Costs	\$29,039.00	\$29,731.00	\$33,597.00	13%	\$22.58
4400	TOTAL MAINTENANCE	\$161,179.00	\$159,272.00	\$167,730.00	5.3%	\$112.72
4510	Insurance	\$22,055.00	\$21,719.00	\$27,647.00	27.3%	\$18.58
4520	Payment in Lieu of Taxes	\$0.00	\$0.00	\$0.00	0%	\$0.00
4540	Employee Benefits	\$114,056.00	\$117,019.00	\$122,950.00	5.1%	\$82.63
4541	Employee Benefits - GASB 45	\$0.00	\$6,860.00	\$0.00	-100%	\$0.00
4542	Pension Expense - GASB 68	\$0.00	\$-5,291.00	\$0.00	-100%	\$0.00
4570	Collection Loss	\$0.00	\$1,295.00	\$0.00	-100%	\$0.00
4571	Collection Loss - Fraud/Retroactive	\$0.00	\$0.00	\$0.00	0%	\$0.00
4580	Interest Expense	\$0.00	\$0.00	\$0.00	0%	\$0.00
4590	Other General Expense	\$0.00	\$0.00	\$0.00	0%	\$0.00
4500	TOTAL GENERAL EXPENSES	\$136,111.00	\$141,602.00	\$150,597.00	6.4%	\$101.21
4610	Extraordinary Maintenance	\$40,600.00	\$31,654.00	\$51,786.00	63.6%	\$34.80
4611	Equipment Purchases - Non	\$10,620.00	\$3,716.00	\$7,620.00	105.1%	\$5.12
	Capitalized					
4612	Restricted Reserve Expenditures	\$0.00	\$0.00	\$0.00	0%	\$0.00
4715	Housing Assistance Payments	\$0.00	\$0.00	\$0.00	0%	\$0.00
4801	Depreciation Expense	\$0.00	\$44,346.00	\$0.00	-100%	\$0.00
4600	TOTAL OTHER EXPENSES	\$51,220.00	\$79,716.00	\$59,406.00	-25.5%	\$39.92
4000	TOTAL EXPENSES	\$729,463.00	\$727,418.00	\$762,354.00	4.8%	\$512.33

Consolidated Budget (400-1) for all state-aided 667 (Elderly), 200 (family), and 705 (scattered site family) developments owned by Leicester Housing Authority.

#### SUMMARY

SUIVIIVIAKI	<u> </u>					
Account Number	Account Class	2020 Approved Budget	2020 Actual Amounts	2021 Approved Budget	% Change from 2020 Actual to 2021 Budget	2021 Dollars Budgeted per Unit per Month
3000	TOTAL REVENUE	\$729,752.00	\$804,993.00	\$730,430.00	-9.3%	\$490.88
4000	TOTAL EXPENSES	\$729,463.00	\$727,418.00	\$762,354.00	4.8%	\$512.33
2700	NET INCOME (DEFICIT)	\$289.00	\$77,575.00	\$-31,924.00	-141.2%	\$-21.45
7520	Replacements of Equip Capitalized	\$0.00	\$5,310.00	\$0.00	-100%	\$0.00
7540	Betterments & Additions - Capitalized	\$19,000.00	\$0.00	\$14,000.00	100%	\$9.41
7500	TOTAL NONOPERATING EXPENDITURES	\$19,000.00	\$5,310.00	\$14,000.00	163.7%	\$9.41
7600	EXCESS REVENUE OVER EXPENSES	\$-18,711.00	\$72,265.00	\$-45,924.00	-163.5%	\$-30.86

# **Explanation of Budget Accounts**

The following explains how each of the line items is to be prepared.

- <u>3110</u>: <u>Shelter Rent:</u> The shelter rent projection should be based on the current rent roll plus anticipated changes expected from annual rent re-determinations or as a result of regulatory amendments.
- 3111: Shelter Rent Tenants Fraud/Retroactive: This account should be used for the reporting of total rent receipts from residents due to unreported income. These are often called fraud or retroactive balances. In cases where deficit LHAs discover, pursue cases, and have entered into a written fraud/retroactive repayment agreement with a present or former tenant who did not report income, the LHA will be allowed to retain two-thirds of the funds recovered. One third of the total dollar amount recovered should be included in the LHA's quarterly or year-end Operating Statement as Shelter Rent, account #3111, and two-thirds of this total dollar amount should be included in Other Revenue-Retained, account #3691.
- <u>3115</u>: Shelter Rent Section 8: This account applies only to those developments receiving support through the federal government's Housing and Urban Development (HUD) Section 8 New Construction and/or Substantial Rehab Programs.
- <u>3190: Non-Dwelling Rental:</u> This account should be credited with the rents, other than tenants rents reported in line 3110 and 3115, including charges for utilities and equipment, billed to lessees of non-dwelling facilities as well as apartments rented for non-dwelling purposes, such as social service programs.
- <u>3400: Administrative Fee- MRVP/AHVP</u>: This account should be credited with Administrative Fees to be received for the MRVP/AHVP Program. The MRVP/AHVP administrative fee is \$50.00 per unit per month, as of July 1, 2020.
- <u>3610: Interest on Investments Unrestricted:</u> This account should be credited with interest earned on unrestricted administrative fund investments.
- <u>3611: Interest on Investments Restricted:</u> This account should be credited with interest earned on restricted administrative fund investments. For example, an LHA may receive a grant whose use is restricted to a specific purpose, and the interest income earned on that grant may also be restricted to the same purpose.
- <u>3690: Other Operating Revenues</u>: This account should be credited with income from the operation of the project that cannot be otherwise classified. Income credits to this account include, but are not limited to, penalties for delinquent payments, rental of equipment, charges for use of community space, charges to other projects or programs for the use of central office management and maintenance space, commissions and profits from vending machines, including washing machines, and certain charges to residents for additional services, materials, and/or repairs of damage caused by neglect or abuse in accordance with the Department's regulations on lease provisions.
- <u>3691: Other Revenue Retained</u>: This account should be credited with certain miscellaneous revenue to be <u>retained</u> by the LHA, and which is not used to reduce the amount of operating subsidy the LHA is due. The most common examples for this account is receipts for the rental of roof antennas to cell phone providers and net meter credits earned on electricity bills from Net Meter Power Purchase Agreements (PPA's). Generally, surplus LHAs may retain 100% of these savings and deficit LHAs may retain 25% of the savings, with

the 75% balance used to offset its need for operating subsidy. However, for the period 7/1/16 through 6/30/20, all deficit LHAs may keep 100% of the net meter credit savings, while they can keep 50% effective 7/1/2020.

3692: Other Revenue - Operating Reserves: This account should be credited with funds that LHAs plan to utilize from their operating reserve accounts in excess of the Allowable Non-Utility Expense Level (ANUEL). To be approvable, LHA must maintain the DHCD prescribed operating reserve minimum level after deducting the amount budgeted. The only exception to this is when the expenses are for health and safety issues.

3693: Other Revenue – Net Meter: This account should normally be credited with 75% of the total net meter credit savings realized by a deficit LHA, while surplus LHAs with net meter credit savings would enter \$0 here. Savings are calculated as the value of the net meter credits appearing on the LHA's electric bills (or, in some cases, paid in cash to the LHA by their utility company), minus the cost of the payments made to the solar power developer under their Power Purchase Agreement (PPA). Deficit LHAs normally may retain 25% of the savings. That amount should be included as Other Revenue – Retained on line #3691. However, please note that for the period 7/1/16 through 6/30/20 all LHAs may retain 100% of their total net meter credit savings, and should report those savings as Other Revenue – Retained on line #3691. LHAs can keep 50% of savings effective 7/1/2020.

<u>3801</u>: Operating Subsidy – DHCD (400-1): This account represents all state-funded operating subsidy to be received and or to be earned for the fiscal year. At the end of each fiscal year, this account will be adjusted in the operating statement to equal the actual subsidy earned by the LHA.

#### 3802: Operating Subsidy – MRVP/AHVP Landlords:

The credit balance in this account represents the anticipated total receipts from DHCD during the fiscal year for housing assistance payments to landlords. At the end of each fiscal year this account will be adjusted to equal the actual subsidy earned.

<u>3920: Gain/Loss from Sale or Disposition of Property (Capitalized or Non-Capitalized):</u> The debit or credit balance of this account represents the following items: a) Cash proceeds from the sale of property that was either: 1) non-capitalized; or 2) capitalized and has been fully depreciated, and b) Realized gain or loss from the sale or disposition of capitalized properly that has not been fully depreciated.

4110: Administrative Salaries: This account should be charged with the gross salaries of LHA personnel engaged in administrative duties and in the supervision, planning, and direction of maintenance activities and operating services during the operations period. It should include the salaries of the executive director, assistant executive director, accountants, accounting clerks, clerks, secretaries, project managers, management aides, purchasing agents, engineers, draftsmen, maintenance superintendents, and all other employees assigned to administrative duties.

<u>4120: Compensated Absences:</u> The debit balance in this account represents the actual cost incurred during the fiscal year for vacation, paid holidays, vested sick leave and earned compensatory time. This account includes both the direct compensated absences cost and associated employer payroll expenses (employment taxes, pension cost, etc.).

<u>4130:</u> <u>Legal Expense:</u> This account should be charged with retainers and fees paid to attorneys for legal services relating to the operation of the projects.

- 4140: Compensation to Authority Members: A local authority may compensate its members for performance of their duties and such other services as they may render to the authority in connection with its Chapter 200 development(s). Compensation for any other program is not authorized. Because of this, LHAs must base such compensation only on the actual rent receipts for these developments plus a prorated share of other operating receipts of funds on a per unit basis. The precise amount that members may be compensated is defined by statute to a maximum of \$40 per member per day, and \$50 for the chairperson per day. The total of all compensation to all board members is not to exceed two percent (2%) of actual gross income of Chapter 200 developments in any given year, consistent with the approved budget amount. In no case shall the payment of compensation exceed \$12,500 annually for the chairperson, or \$10,000 for any member other than the chairperson. Please note the statute requires the member to perform housing authority business in order to receive compensation.
- <u>4150</u>: <u>Travel and Related Expense</u>: <u>Legitimate travel expenses incurred by board members and staff in the discharge of their duties for any **state-aided program** are reimbursable from this account, as consistent with Department policy.</u>
- 4170: Contractual Accounting Services: Fees for accounting services that are provided routinely and are contracted for on an annual basis. Only accounting services performed on a contractual basis (fee accountant) should be included in this item. Full or part-time LHA accounting staff that provides routine accounting services should be included in Account 4110, Administrative Salaries.
- <u>4171:</u> Audit Costs: This account includes the state program's prorated share of audit fees paid to an Independent Public Accountant (IPA). The procurement of an IPA is necessary to satisfy the Federal Government's audit requirements. Costs for these services should be shared with all state and federal programs of LHA. **Audit costs are to be absorbed within the ANUEL.** The new Agreed Upon procedures (AUP) audit costs for state-assisted public housing programs should also be included in this account.
- <u>4180:</u> Penalties and Interest: Any expenses incurred from penalties, fees, and interest paid on delinquent accounts shall be included in this line item.
- <u>4190:</u> Administrative Other: This account is provided for recording the cost of administrative items for which no specific amount is prescribed in this 4100 group of accounts. It includes, but is not limited to, the cost of such items as: reports and accounting forms; stationery and other office supplies; postage; telephone services; messenger service; rental of office space; advertising for bids; publications; membership dues; collection agency & court costs, training costs; management fees, and fiscal agent fees.
- 4191: Tenant Organization: LTO Funding by the LHA. Upon request the LHA shall fund all LTOs in a city or town at the annual rate of \$6.00 per state-aided public housing unit occupied or available for occupancy by residents represented by such LTO(s) or an annual total of \$500.00 prorated among all such LTO(s), whichever is more. For more information on the creation and funding of LTOs see 760 CMR 6.09.

Authorities which operate computer learning centers, which are funded by the state consolidated budget or by other sources (which are typically recorded in line #3691 as "Other Revenue Retained", should budget the cost of the centers on this line.

<u>4310:</u> Water: This account should be charged with the cost of water and sewer charges purchased for all purposes.

<u>4320: Electricity</u>: This account should be charged with the total cost of electricity purchased for all purposes. Many LHAs have entered into Net Meter Credit Power Purchase Agreements (PPA's). In these deals, an LHA executes a contract with a solar power developer who constructs and owns an off- site solar electricity-generating site. In exchange for contracting to purchase a percentage of the solar power produced, the LHA receives a credit on its utility electric bill for each KWH purchased or in some cases receives a direct cash payment from their utility company. Please ensure that the amount charged to this account is the total cost of electricity BEFORE any reductions due to the receipt of net meter credits.

4330: Gas: This account should be charged with the cost of gas (natural, artificial, or liquefied) purchased for all purposes.

<u>4340</u>: Fuel: This account should be charged with the cost of coal, fuel oil, steam purchased, and any other fuels (except electricity and gas) used in connection with Local Housing Authority operation of plants for the heating of space or water supplied to tenants as a part of rent.

<u>4360: Net Meter Utility Debit/Energy Conservation:</u> This account is to be charged with costs incurred for energy conservation measures.

4390: Other Utilities: This account should be charged with the cost of utilities which are not provided for in accounts 4310 through 4360. In addition, for all quarterly or year-end operating statements 9/30/20 or later, and all budgets 6/30/21 or later, please use this line to record the total net meter credits earned as reported in Line 4392, MINUS the Solar Operator Costs reported in Line 4391, with the result expressed as a positive number. For example, if you reported -\$20,000 in Net Meter Utility Credits in Line 4392 and \$15,000 in Solar Operator Costs in Line 4391, you would subtract the \$15,000 reported on Line 4391 from the -\$20,000 reported on Line 4392, and post the remainder of \$5,000 on Line 4360, as a positive number. This number essentially represents the "net" savings the LHA earned from its net meter credit contract.

<u>4391: Solar Operator Costs:</u> Many LHAs have entered into Net Meter Credit Power Purchase Agreements (PPA's). In these deals, an LHA executes a contract with a solar power developer who constructs and owns an off-site solar electricity-generating site. The LHA makes regular (usually monthly) payments to the developer for its contracted share of the solar electricity produced by the site. Those payments should be entered in this account.

4392: Net Meter Utility Credit (Negative Amount): As noted in account #4391 above, many LHAs have executed Net Meter Credit Power Purchase Agreements (PPA's). In exchange for contracting to purchase a percentage of the solar power produced, the LHA receives a credit on its utility electric bill for each KWH purchased from the developer, which reduces the balance on its electric bill, or, in some cases, the credits are paid in cash to the LHA by the utility company. The total gross amount of the net meter credits that appear on the LHA's utility bills should be carried in this account and entered as a negative number. In cases where credits are paid in cash to the Host LHA, the net balance after paying out the amounts due the participating housing authorities, should also be carried in this account and entered as a negative number.

<u>4410: Maintenance Labor:</u> This account should be charged with the gross salaries and wages, or applicable portions thereof, for LHA personnel engaged in the routine maintenance of the project.

<u>4420</u>: <u>Materials & Supplies</u>: This account should be charged with the cost of materials, supplies, and expendable equipment used in connection with the routine maintenance of the project. This includes the operation and maintenance of automotive and other movable equipment, and the cost of materials, supplies, and expendable equipment used in connection with operating services such as janitorial services, elevator services, extermination of rodents and household pests, and rubbish and garbage collection.

<u>4430: Contract Costs:</u> This account should be charged with contract costs (i.e. the cost of services for labor, materials, and supplies furnished by a firm or by persons other than Local Authority employees) incurred in connection with the routine maintenance of the project, including the maintenance of automotive and other movable equipment. This account should also be charged with contract costs incurred in connection with such operating services as janitorial services, fire alarm and elevator service, extermination of rodents and household pests, rubbish and garbage collection, snow removal, landscape services, oil burner maintenance, etc.

<u>4510: Insurance:</u> Includes the total amount of premiums charged all forms of insurance. Fire and extended coverage, crime, and general liability are handled by DHCD on a statewide basis. All other necessary insurance policies include: Workers' Compensation, boiler, vehicle liability and owner, etc.

#### 4520: Payments in Lieu of Taxes:

This account should be charged with all payments in lieu of taxes accruing to a municipality or other local taxing body.

<u>4540</u>: Employee Benefits: This account should be charged with local housing authority contributions to employee benefit plans such as pension, retirement, and health and welfare plans. It should also be charged with administrative expenses paid to the State or other public agencies in connection with a retirement plan, if such payment is required by State Law, and with Trustee's fees paid in connection with a private retirement plan, if such payment is required under the retirement plan contract.

Employee benefits are based upon a given percentage of the total payroll; therefore, the total amount approved in this account will be based on the approved budgeted salaries representing the state's fair share.

<u>4541</u>: Employee Benefits - GASB 45: This line covers "Other Post-Employment Benefits" (OPEB). Of the total benefits offered by employers to attract and retain qualified employees, some benefits, including salaries and active-employee healthcare are taken while the employees are in active service, whereas other benefits, including post-employment healthcare and other OPEB are taken after the employees' services have ended. Nevertheless, both types of benefits constitute compensation for employee services. In accordance with required accounting practices, this amount is not projected in the budget (and is therefore blank) but the estimated future costs of this item is carried in the operating statement.

<u>4542: Pension Expense – GASB 68:</u> The primary objective of GASB 68 Statement is to improve accounting and financial reporting for pension costs. It also improves information provided by state and local governmental employers about financial support for pensions that is provided by other entities. As with account 4541 above, in accordance with required accounting practices, this amount is not projected in the budget (and is therefore blank) but the estimated future costs of this item is carried in the operating statement.

- <u>4570</u>: Collection Loss: The balance in this account represents the estimated expense to cover unexpected losses for tenant rents. Note: Do not include losses from fraud/retroactive balances here. Report them in Account 4571 Collection Loss Fraud/Retroactive.
- <u>4571: Collection Loss Fraud/Retroactive:</u> The balance in this account represents the estimated expense to cover unexpected losses for tenant rents due to unreported income, i.e. fraud/retroactive balances.
- <u>4580</u>: Interest Expense: The debit balance in this account represents the interest expense paid and accrued on loans and notes payable. This debt can be from operating borrowings or capital borrowings.
- <u>4590:</u> Other General Expense: This account represents the cost of all items of general expenses for which no specific account is prescribed in the general group of accounts.
- 4610: Extraordinary Maintenance Non-Capitalized: This account should be debited with all costs (labor, materials and supplies, expendable equipment (such as many tools or routine repair parts), and contract work) of repairs, replacements (but not replacements of non-expendable equipment), and rehabilitation of such a substantial nature that the work is clearly not a part of the routine maintenance and operating program. The items charged to this account should not increase the useful life or value of the asset being repaired. These items are not capitalized and are not added as an increase to fixed assets at the time of completion. Nor are these items depreciated. An example of this would be scheduled repainting of apartments.
- <u>4611: Equipment Purchases Non-Capitalized:</u> This account should be debited with the costs of equipment that does not meet the LHA's criteria for capitalization. Because these items are being expended when paid, they should not be categorized as a fixed asset and therefore will not be depreciated. These items include stoves, refrigerators, small tools, most computers and software, etc.

The budget is a planning tool and as our portfolio ages it is essential that LHAs evaluate their properties annually and plan for extraordinary maintenance. To that end DHCD very strongly recommends that for all 400-1 operating budgets, depending on the age of the portfolio and condition, LHAs spend between \$100 and \$500 a year per unit in Extraordinary Maintenance, Equipment Purchases, Replacement of Equipment, and Betterments & Additions to ensure that the aging public housing stock is preserved.

- <u>4715</u>: Housing Assistance Payments: This account should be debited with all housing assistance payments paid to landlords for the MRVP program on a monthly basis.
- <u>4801:</u> <u>Depreciation Expense:</u> This account should be debited with annual fixed asset depreciation expenses as determined by the LHA's capitalization policy.
- <u>7520</u>: Replacement of Equipment Capitalized: This account should be debited with the acquisition cost (only the net cash amount) of non-expendable equipment purchased as a replacement of equipment of substantially the same kind. These items, such as vehicles, computers, or furniture, meet the LHA's criteria for capitalization and will also be added to fixed assets and therefore depreciated over the useful life.
- <u>7540</u>: Betterments & Additions Capitalized: This account should be debited with the acquisition cost (only the net cash amount) of non-expendable equipment and major non-routine repairs that are classified as a betterment or addition. These items meet the LHA's criteria for capitalization and will also be added to fixed

assets and therefore depreciated over the useful life of the asset. Examples are: major roof replacement, structural repairs such as siding, or major paving work.

In accordance with GAAP accounting, inventory purchases (Replacement of Equipment and Betterments & Additions) are distinguished between capitalized and non-capitalized items. Any inventory or equipment purchase greater than \$5,000 is required by DHCD to be capitalized, inventoried and depreciated. Any inventory or equipment purchase costing \$1,000 to \$4,999 should be inventoried by LHA staff for control purposes only but is not subject to capitalization or depreciation, it is, however, required to be expensed when the items are paid for. An LHA's inventory listing should include both capitalized and non-capitalized items of \$1,000 and more, as well as all refrigerators and stoves of any value. All items that appear on the inventory listing should be tagged with a unique identification number, and all refrigerators and stoves (regardless of value) should be tagged. LHAs may adopt a capitalization policy that capitalizes inventory purchases at a lesser amount than the \$5,000 requirement (i.e. \$1,000 - \$4,999); however, no capitalization policy can have an amount higher than \$5,000. Any inventory or equipment purchases costing \$0 to \$999 are to be expensed when paid for.

# Annual Plan 2022

**PMR Narrative Responses** 

## Narrative Responses to the Performance Management Review (PMR) Findings

DHCD has cancelled publication of Performance Management Reviews for fiscal years ending 3/31/2020 through 12/31/2020 due to disruptions of normal operations in response to the COVID-19 virus. Therefore, there are no ratings included in this report.

# **Explanation of PMR Criteria Ratings**

CRITERION	DESCRIPTION
Management	
Occupancy Rate	The rating is calculated using the following formula: (Total Number of Occupied units on Monthly Report divided by (Total Number of Units Minus Units that Received a Waiver Minus Number of Units Vacant less than 30 days on Monthly Report)  • "No Findings": Occupancy Rate is at or above 98%  • Operational Guidance: Occupancy rate is at 95% up to 97.9%  • Corrective Action: Adjusted occupancy rate is less than 95%
Tenant Accounts Receivable (TAR)	This criterion calculates the percentage of uncollected rent and related charges owed by starting with the amount reported by the LHA, as uncollected balances for the TAR (Account 1122 from the Balance Sheet) minus Normal Repayment Agreements* divided by Shelter (Tenant) Rent (account 3110 from the Operating Statement)  • "No Findings": At or below 2%  • "Operational Guidance": More than 2%, but less than 5%  • "Corrective Action": 5% or more
Certifications and Reporting Submissions	Housing authorities are required to submit 4 quarterly vacancy certifications by end of the month following quarter end; 4 quarterly operating statements and 4 Tenant Accounts Receivable (TAR) reports within 60 days of quarter end.  • "No Findings": At least 11 of the required 12 reports were submitted and at least 9 were submitted on time.  • "Operational Guidance": Less than 11 of the required 12 reports were submitted and/or less than 9 were submitted on time.
Board Member Training	Percentage of board members that have completed the mandatory online board member training.  • "No Findings": 80% or more completed training  • "Operational Guidance": 60-79.9% completed training  • "Corrective Action": <60 % completed training

CRITERION	DESCRIPTION	
Financial		
Adjusted Net Income	The Adjusted Net Income criterion calculation starts with an LHA's Net Income and subtracts Depreciation, GASB 45 (Retirement Costs), GASB 68 (Retirement Costs), Extraordinary Maintenance (maintenance expense outside of routine/ordinary expenses), and Equipment Purchases – Non Capitalized. This Adjusted Net Income amount is then divided by the Total Expenses of the LHA. If this Adjusted Net Income amount is positive, it mea underspending and if it is negative it means overspending.  Underspending Rating:  "No Findings": 0 to 9.9%  "Operational Guidance": 10 to 14.9%  "Corrective Action": 15% or higher	
	Overspending Rating:  • "No Findings": 0 to -4.9%  • "Operational Guidance": -5% to -9.9%  • "Corrective Action": -10% or below	
Operating Reserves	Current Operating Reserve as a percentage of total maximum reserve level.  Appropriate reserve level is buffer against any unforeseen events or expenditures.	
	<ul> <li>"No Findings":35%+ of maximum operating reserve</li> <li>"Operational Guidance": 20% to 34.9% of maximum operating reserve</li> <li>"Corrective Action": &lt;20% of maximum operating reserve</li> </ul>	
Capital Planning		
Capital Improvement Plan (CIP) Submitted	<ul> <li>Housing authorities are required to submit a five-year capital plan every year.</li> <li>"No Findings" =Submitted on time and no modifications required or modifications made within 45 days.</li> <li>"Operational Guidance" =Up to 45 days late and no modifications required or modifications made within 45 days.</li> <li>"Corrective Action" =More than 45 days late or modifications required and not completed within 45 days.</li> </ul>	
Capital Spending	Under the Formula Funding Program (FF), authorities receive undesignated funds to spend on projects in their Capital Improvement Plan. They are rated on the percentage of available funds they have spent over a three-year period  • "No Findings" = at least 80%  • "Operational Guidance" = At least 50%  • "Corrective Action" = Less than 50%	

CRITERION	DESCRIPTION	
Health & Safety		
Health & safety violations	DHCD has observed conditions at the LHA's developments and reported health and safety violations. The LHA has certified the number of corrected violations in each category.	
Facility Management - Inspections		
Unit Inspections Conducted	Housing authorities are required to conduct inspections of all their occupied units at least once a year  • "No Findings": 100 % of sampled units had inspections conducted once during the year  • "Corrective Action": Fewer than 100% of sample units were inspected during the year	
Inspections Report	Housing authorities are required to note all of the deficiencies found during inspections  • "No Findings": 100 % of deficiencies are noted on inspection report  • "Corrective Action": Fewer than 100% of deficiencies are noted in inspection report	
Inspection Work Order	Housing authorities are required to generate work orders for all deficiencies noted during inspections  • "No Findings": 100 % of deficiencies noted on inspection reports generated work orders  • "Corrective Action": Fewer than 100% of deficiencies noted on inspection reports generated work orders	
Work Order System	Work order system identifies, tracks, and can produce reports for inspection work orders.  • "No Findings": Inspection work orders are identified, tracked, and reportable  • "Operational Guidance": Inspection work orders are not identified, and/or tracked, and/or reportable	
Inspections Work Orders Completed	Inspection work orders were completed within 30 calendar days from the date of inspection, OR if cannot be completed within 30 calendar days, are added to the Deferred Maintenance Plan or included in the Capital Improvement Plan in the case of qualifying capital repairs (unless health/safety issue).  • "No Findings": Sampled inspection work orders were completed within 30 days of inspection date or added to deferred maintenance plan and/or CIP  • "Operational Guidance": Sampled inspection work orders were completed within 31 to 45 calendar days of inspection date and not added to deferred maintenance plan or CIP  • "Corrective Action": Sampled inspection work orders were completed in over 45 calendar days of inspection date	

CRITERION	DESCRIPTION
Facility Management	
– Work Order System	
Emergency Work Orders Properly Defined	<ul> <li>Emergency work orders should be defined per Property Management Guide, identified, tracked, reportable.</li> <li>"No Findings": Emergency work orders defined per Property Management Guide, identified, tracked, reportable</li> <li>"Operational Guidance": Emergency work orders are not defined per Property Management Guide, and/or identified, and/or tracked, and/or reportable</li> </ul>
Emergency Work Orders Initiation	Emergency work orders should be initiated within 24 to 48 hours.  • "No Findings": Emergency work orders initiated within 24-48 hours  • "Corrective Action": Emergency work orders not initiated within 24-48 hours
Vacancy Work Orders	Vacancy work orders should be identified, tracked and reportable.  • "No Findings": Vacancy work orders identified, tracked AND reportable  • "Corrective Action": Vacancy work orders are not identified, and/or tracked, and/or reportable
Vacancy Work Orders Completed	Vacancy work orders should be completed within 30 calendar days or if not completed within that timeframe, LHA has a waiver.  • "No Findings": Vacancy work orders are completed within 30 calendar days or if not completed within timeframe, LHA has a waiver  • "Operational Guidance": Vacancy work orders completed within 31-60 calendar days  • "Corrective Action": Vacancy work orders completed 61+ calendar days
Preventive Maintenance Program	Housing authorities are required to maintain a comprehensive preventive maintenance program in which preventive work orders are identified, tracked, and reportable.  • "No Findings": A comprehensive preventive maintenance program exists and work orders are identified, tracked and reportable  • "Corrective Action": A comprehensive preventive maintenance program does not exist OR work orders are not identified and/or tracked and/or reportable
Routine Work Orders	Routine work orders should be identified, tracked, reportable and completed regularly.  • "No Findings": Routine work orders identified, tracked, reportable and completed regularly  • "Operational Guidance": Routine work orders are not identified, and/or tracked and/or reportable, and/or completed regularly

CRITERION	DESCRIPTION
Requested Work Orders	Requested work orders should be identified, tracked and reportable.  • "No Findings": Requested work orders identified, tracked, reportable and completed regularly  • "Operational Guidance": Requested work orders are not identified and/or tracked and/or reportable, and or completed regularly
Requested Work Orders Completion	Requested work orders should be completed in 14 calendar days from the date of tenant request or if not completed within that timeframe (and not a health or safety issue), the task should be added and completed in a timely manner as a part of the Deferred Maintenance Plan and/or CIP.  • "No Findings": Requested work orders are completed within 14 calendar days of tenant request OR added to deferred maintenance plan and/or CIP  • "Operational Guidance": Requested work orders are completed within 15-30 calendar days from the date of tenant request  • "Corrective Action": Requested work orders are completed in over 30 calendar days from the date of tenant request OR not completed
Emergency Response System	Housing authorities should have a 24 Hour Emergency Response System and distribute Emergency Definition to Residents, Staff, and Answering Service (if applicable).  • "No Findings": A 24-hour system for responding to emergencies exists AND definitions of emergencies have been distributed to staff, residents and answering service, if applicable  • "Operational Guidance": System exists, but no definition has been distributed  • "Corrective Action": Neither a system nor distributed definitions exist

Department of Housing & Community Development

Annual Plan PMR Narrative Responses

Standard Criteria Descriptions

# **Policies**

The following policies are currently in force at the Leicester Housing Authority:

Policy	Last Ratified by Board Vote	Notes
*Rent Collection Policy	01/23/2016	
*Personnel Policy	05/13/2019	
*Capitalization Policy	06/21/2016	
*Procurement Policy	01/17/2017	
*Grievance Policy	04/15/2010	
Credit/Debit Card Policy	09/19/2017	
Criminal Offender Records Information (CORI) Policy	04/25/2011	
Investment Policy	01/23/2016	
Pet Policy	04/27/2018	
Smoking Policy	03/19/2018	
Travel Policy	05/13/2019	
Other – Define in the 'Notes' column	01/23/2016	Fraud Policy
Other – Define in the 'Notes' column	09/17/2018	Security Camera Policy
Other – Define in the 'Notes' column	01/23/2016	Disposition of Real Property & Equipment
Other – Define in the 'Notes' column	06/17/2019	Wage Match Policy

<sup>\*</sup> Starred policies are required by DHCD. Policies without a "Latest Revision" date are not yet in force.

The list of policies has been provided by the LHA and has not been verified by DHCD.

## **Waivers**

Leicester Housing Authority has received the following waivers from DHCD's regulations. This list does not include vacancy waivers, pet waivers, or any waivers that would release personally identifiable tenant or applicant data.

Description	Reason	Date Waiver Approved by DHCD	Date Expired
Biennial recertification of c.667 rents	Covid	05/15/2020	

The list of waivers has been provided by the LHA and has not been verified by DHCD.

## Glossary

**ADA**: Americans with Disabilities Act. Often used as shorthand for accessibility related issues or improvements.

**AHVP**: Alternative Housing Voucher Program

**Alternative Housing Voucher Program** provides rental vouchers to disabled applicants who are not elderly and who have been determined eligible for Chapter 667 (elderly and disabled) housing.

**Allowable Non-Utility Expense Level (ANUEL)** is the amount of non-utility expense allowed for each local housing authority based upon the type(s) of housing programs administered.

**ANUEL**: Allowable Non-Utility Expense Level

**AP**: Annual Plan

**Annual Plan**: A document prepared by each Local Housing Authority, incorporating the Capital Improvement Plan (CIP), Maintenance and Repair Plan, Budget, responses to the Performance Management Review, and other elements.

**Cap Share** is the amount of Formula Funding spending approved by DHCD for each year.

**Capital Funds**: Funds provided by DHCD to an LHA for the modernization and preservation of state-aided public housing, including Formula Funds and Special Capital Funds.

Capital Needs Assessment, similar to the CIP, often used for developments in the Section 8 New Construction/Substantial Rehabilitation program. Such developments are generally not eligible for state capital funds and therefore do not participate in the CIP process. However, to track their ongoing capital needs and plan for construction projects to address those needs, they often conduct a CNA to determine when building systems will wear out and need to be replaced, and what replacement will cost, so they can plan the ensure that the necessary funding will be available

**Capital Projects** are projects that add significant value to an asset or replace building systems or components. Project cost must be greater than \$1000.

CIMS is a web-based software system used for creating CIP's and Annual Plans. For the CIP, the CIMS program allows the LHA to prioritize, select and schedule projects, assign funding sources and direct project spending to specific fiscal years to create a CIP that is consistent with the LHA's FF award amount and FF cap shares, plus any additional funding resources the LHA has identified. The LHA submits its CIP and DHCD conducts its review of the LHA's CIP in CIMS. For the Annual Plan CIMS imports data from other DHCD systems and combines that with data entered by the LHA.

CIP: A Capital Improvement Plan (CIP) is a five (5) year plan which identifies capital projects, provides a planning scope, schedule and budget for each capital project and identifies options for financing and implementing the plan. The contents of a CIP are limited to available resources. An approved CIP is required in order to receive Formula Funds.

**CNA:** Capital Needs Assessment

**CPS** is DHCD's transparent Web-based capital planning system that catalogues the condition of every building and site in the statewide public housing portfolio, providing LHAs with detailed technical information to make strategic long-term capital investments. It includes a Facility Condition Index (FCI) for every development that compares the value of expired components of a development relative to its replacement cost.

**Deferred Maintenance** is maintenance, upgrades, or repairs that are deferred to a future budget cycle or postponed for some other reason. Sometimes it is referred to as extraordinary maintenance.

**Deficit housing authority:** a housing authority whose income (mainly from rent) does not cover all its normal operating costs in its approved operating budget, and which therefore operates at a deficit and requires operating subsidy from DHCD.

**DHCD**: Massachusetts Department of Housing & Community Development

**Extraordinary Maintenance**: see the description for budget line 4610 in the Explanation of Budget Accounts in the Budget Section of this Annual Plan.

**FF**: Formula Funding

**Formula Funding** is state bond funding allocated to each LHA according to the condition (needs) of its portfolio in comparison to the entire state-aided public housing portfolio.

**FYE**: Fiscal Year End

**HHA Administrative Fee** is the fee paid to an HHA from the RCAT Program budget.

**HHA**: Host Housing Authority for the RCAT program.

Host Housing Authority (HHA). An LHA selected by the Department to employ and oversee an RCAT.

**HUD**: U.S. Department of Housing and Urban Development

**LHA**: Local Housing Authority

LTO: Local Tenants Organization

Management and Occupancy Report: This is an annual HUD review process that is used to evaluate the performance of developments in various HUD housing programs, including the Section 8 New Construction/Substantial Rehabilitation program, which some LHAs operate. It is similar to the state PMR process in that it evaluates LHA performance on variety of financial, housing quality, and other standards

Massachusetts Rental Voucher Program (MRVP) is a state-funded program that provides rental subsidies to low-income families and individuals.

**MOR:** Management and Occupancy Report

MRVP: Massachusetts Rental V DHCD's annual review of each housing authority's performance. It pulls together data on the authority's occupancy rates, tenant accounts receivables, accounts payable, budget variance, operating reserve, capital improvement plan submission, capital spending, annual inspections and work order and maintenance systems to identify and address areas of strength and areas for development. Its goal is to allow DHCD and the LHA to

take a deep dive into the data, lift up best practices, and work together towards improving operations oucher Program.

### Performance Management Review (PMR):

**PMR**: Performance Management Review

**RCAT**: Regional Capital Assistance Team

**Regional Capital Assistance Team**: One of three organizations employed at HHAs designated by the Department to carry out the RCAT Program.

Sec.8 NC/SR (or S8NCSR): Section 8 New Construction and Substantial Rehabilitation

- Section 8 New Construction and Substantial Rehabilitation (Sec.8 NC/SR): This term refers to a federal HUD housing program operated at a small number of state public housing developments whose construction was funded by state grants, but whose ongoing operating costs are supported by project-based subsidies from HUD's federal Section 8 program, rather than from state public housing operating funds..
- **Special Awards**: In addition to allocations to each LHA, DHCD has created limited set aside funds to provide for extreme emergency or code compliance needs which are beyond the capacity of an LHA's current FF balance.
- **Surplus housing authority:** a housing authority whose income (mainly from rent) covers all its normal operating costs in its approved operating budget, and which therefore operates at a surplus and does not require operating subsidy from DHCD.

April 28, 2020 Sec. 8.1 - Glossary Page 3 of 3

## **Attachments**

The following items have been uploaded as attachments to this Annual Plan.

Due to the COVID-19 emergency, on-site Performance Management Review (PMR) assessments by the Facilities Management Specialists were cancelled for the December fiscal year end housing authorities. Therefore, the Facility Management categories have been omitted from the PMR document.

- Cover sheet for AP Survey
- Tenant Satisfaction Survey 667 Program

#### Resident Surveys - Background

Since 2016 DHCD has been working with the Center for Survey Research (CSR) at the University of Massachusetts Boston to survey residents in the state public housing units it oversees. The surveys are confidential, mailed directly to the residents and returned to the Center by mail (or, starting in 2019, completed on-line). CSR surveys residents of elderly/disabled units (also known as c. 667 developments) and family units (also known as c. 705 and c. 200 developments).

During each round, all individual residents are mailed surveys, with one exception: in the case of the twelve housing authorities with more than 225 c. 200 family units, a randomly selected group of 225 residents was surveyed at each housing authority. This group was determined to be large enough to generate statistically useful results. In both rounds, responses from c.200 and c.705 residents are always combined together.

#### **Round One Surveys (2016 – 2018)**

In Round One of the surveys, CSR surveyed residents of elderly/disabled developments (c. 667) in three groups in the Fall of 2016, 2017 and 2018. CSR surveyed residents of family units (c. 705 and c. 200 developments) in the Spring of 2016. (Note: there are many more c. 667 units, so they were broken down into three groups).

#### Notes re: Round One Surveys

- 1. Generally, if there were at least twenty responses from residents of an authority's c.667 units or from their c.200/705 units, then there is a separate report for that program.
- 2. To protect resident confidentiality, survey results are generally reported ONLY for authorities that had at least twenty total resident responses from their combined c.667/200/705 residents. Therefore, authorities that didn't have twenty responses do not have a published survey report.

#### **Round Two Surveys (2019 – 2022)**

Round Two of the surveys began in 2019. CSR surveyed about one-third of the elderly/disabled residents in Fall 2019 and all of the family residents in Fall 2020. We expect the remaining elderly/disabled residents to be surveyed in Fall 2021 and Fall 2022.

#### Notes re: Round Two Surveys

- 1. We refined our reporting methodology and will issue survey results for any program (c. 667 or c. 200/705) meeting these requirements:
  - o 8-19 completed surveys received, if the response rate is at least 40%
  - o 20-29 completed surveys received, if the response rate is at least 20%
  - 30+ completed surveys received, if the response rate is at least 15%
- 2. Responses from the family units will not be combined with responses from elderly/disabled units as they were in Round One. Since the variance between the results of the elderly/disabled and family programs was sometimes significant, combining the two was determined to yield less accurate results.

## **Leicester Housing Authority**

Chapter 667 Housing Fall 2019

DHCD is working with the Center for Survey Research at the University of Massachusetts Boston to survey residents in the housing units it oversees.

In the Fall of 2019, surveys were sent to 7172 housing units (Chapter 667). 3421 surveys were filled out and returned.

In the Leicester Housing Authority, surveys were sent to a total of 124 Leicester housing units (Chapter 667); 75 surveys were completed.

This report provides some information about how the residents from the **Leicester Housing Authority** who answered the survey responded. It compares their answers to those from residents in the entire state and to those from small LHAs in Central Massachusetts. These small LHAs in Central Massachusetts include: Charlton, Clinton, Hopkinton, Hudson, Leicester, Lunenburg, Northborough, Northbridge, Sudbury, Sutton, Templeton, Westford, and Winchendon.

## Communication

• Communication with management: Residents were asked about how they interacted with their Housing Authorities in this peer group in the last 12 months. The table below shows what percentage of residents said they did each of the following:

	Leicester Housing Authority	Small LHAs in Central MA *	Entire State
Felt they were usually or always treated with courtesy and respect when they contacted management	93%	88%	87%
Knew the Executive Director held a meeting with residents	41%	57%	54%

<sup>\*</sup> Small LHAs in Central Massachusetts include: Charlton, Clinton, Hopkinton, Hudson, Leicester, Lunenburg, Northborough, Northbridge, Sudbury, Sutton, Templeton, Westford, and Winchendon.

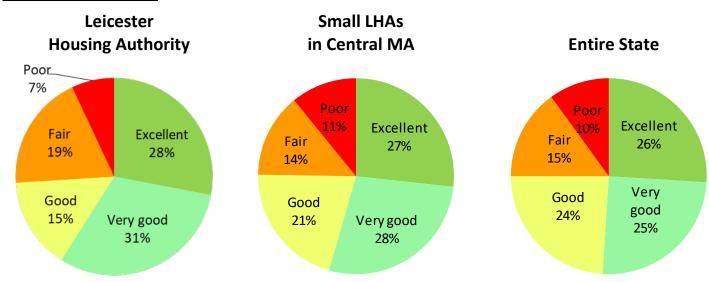
# Maintenance and Repair

• Communication with maintenance staff: Residents were asked about their interactions with the Leicester Housing Authority maintenance staff in the last 12 months.

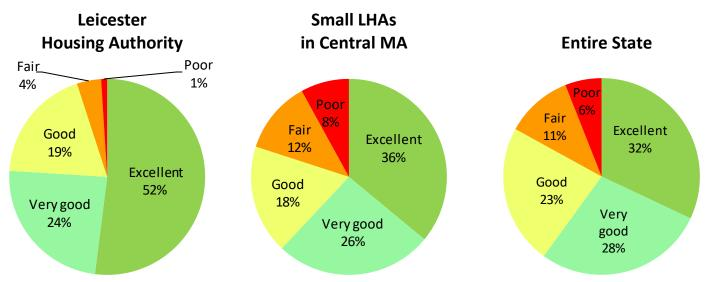
	Leicester Housing Authority	Small LHAs in Central MA	Entire State
Felt they were treated with courtesy and respect when they contacted maintenance	89%	89%	89%
Were contacted by the Housing Authority before entering their apartment	92%	92%	92%

• Overall maintenance Respondents were asked how they would they rate overall building maintenance (such as clean halls and stairways and having lights and elevators that work) and outdoor space maintenance (such as litter removal and clear walkways) in the last 12 months.

### **Building maintenance:**



## **Outdoor maintenance:**



• **Heating and Water Problems:** About a third of respondents had a problem with their heating and over a half had a plumbing problem in the last 12 months.

	Leicester Housing Authority	Small LHAs in Central MA	Entire State
Had any heating problem	33%	37%	40%
Had any water problem	59%	53%	57%

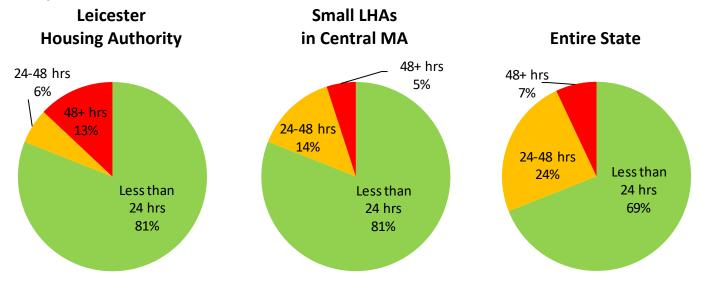
### Heating Problems

## How many times did residents completely lose heat?

The chart below shows how many times respondents had completely lost heat in the last 12 months. The green part of the bars shows what percentage of residents did not have the problem at all. The yellow shows who had the problem one time. The orange shows those who had the problem 2-3 times. And the red shows those who had the problem 4 or more times in the last 12 months.



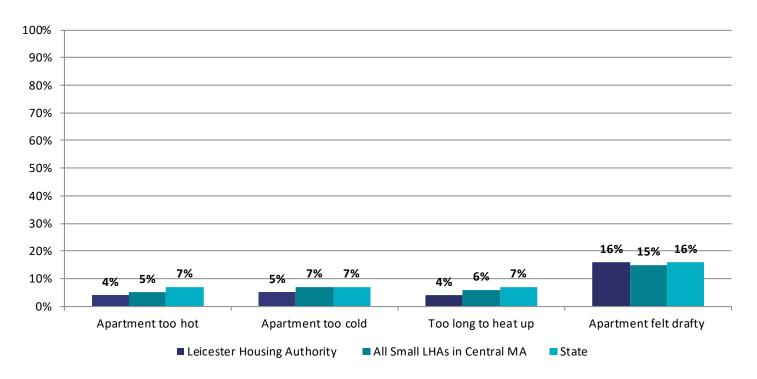
**How long did it usually take for heat to come back on?** For those respondents who reported completely losing heat, we asked how long it usually took for the heat to come back on – less than 24 hours, 24 - 48 hours, or more than 48 hours.



### • Other Heating Problems

### In the last 12 months did residents have other heating problems?

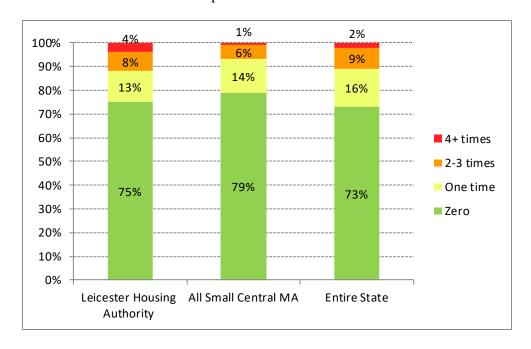
The chart below shows what percentage of residents experienced other heating problems in the last 12 months.



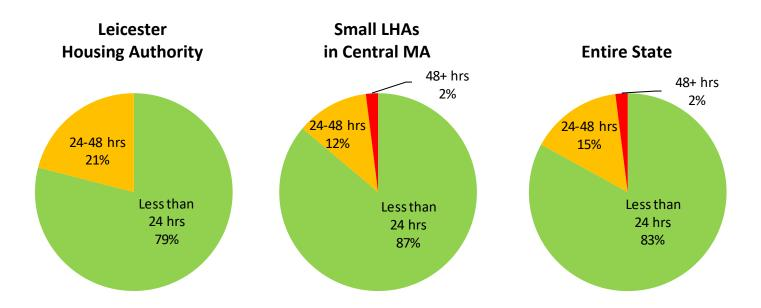
### • Water or Plumbing Problems

## How many times did residents have no hot water in their apartment?

The chart below shows how many times respondents did not have no hot water in their apartment in the last 12 months. The green part of the bars shows what percentage of residents did not have the problem at all. The yellow shows who had the problem one time. The orange shows those who had the problem 2-3 times. And the red shows those who had the problem 4 or more times in the last 12 months.



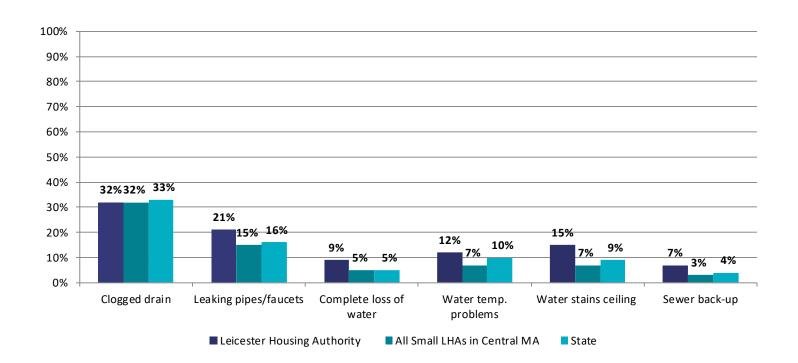
How long did it usually take for hot water to come back on? For those respondents who reported not having hot water in their apartment, we asked how long it usually took for hot water to come back on – less than 24 hours, 24 - 48 hours, or more than 48 hours.



### • Other Water or Plumbing Problems

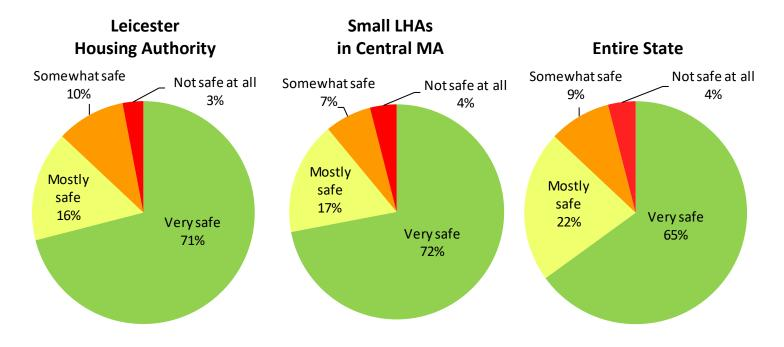
## In the last 12 months did residents have other water or plumbing problems?

The chart below shows how many times respondents had other water or plumbing problems in the last 12 months.

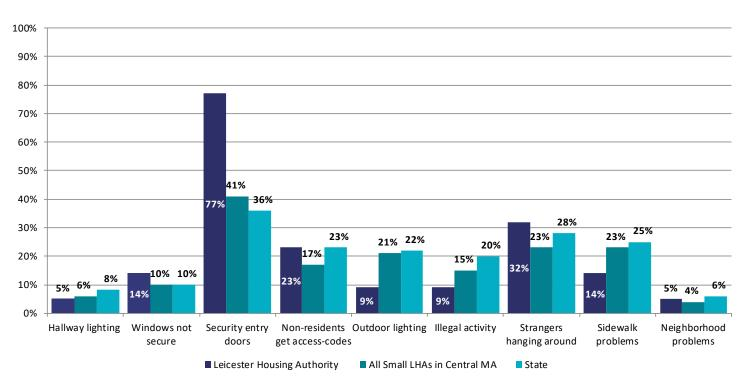


# Safety

**Respondents were asked how safe they felt in their development**. The charts below show what percentage of residents said they felt "very safe", "mostly" safe, "somewhat safe", or "not safe at all" in their development in the last 12 months.



**Reasons why respondents felt unsafe in their development:** Respondents were asked why they felt unsafe in their development. This chart shows what specific concerns respondents mentioned.



## **Overall Satisfaction**

Respondents were asked about their overall satisfaction living in their development. The chart below shows what percentage of people said they were "very satisfied", "mostly satisfied", "mostly dissatisfied", or "very dissatisfied".

