Annual Plan 2023 Overview and Certification

### West Bridgewater Housing Authority Annual Plan for Fiscal Year 2023 For State-Aided Public Housing

The Annual Plan is a document compiled by housing authority staff in advance of each new fiscal year. The plan serves as both a tool for the Local Housing Authority (LHA) to reflect upon the prior fiscal year, and as an opportunity to develop a clear and transparent plan that builds on successes, identifies needs, and corrects any issues that have arisen in prior years. Additionally, the Annual Plan is an important tool for tenants, who may use the document to better understand the operations and needs of their housing authority, advocate for changes to policies and procedures, access data about the housing authority, and participate in their housing authority's governance.

In addition to the physical document, the Annual Plan is also a process of public engagement. Throughout the Annual Plan process, the LHA executive director or their designee will be expected to review the Plan with any Local Tenant Organizations (LTO's) and Resident Advisory Board (RAB) before the LHA presents the plan to the LHA Board of Commissioners; make a draft available for review to all residents and the general public; post on the website and make a copy available to each LTO at least 30 business days before the public hearing; hold a hearing on the document; and collect, integrate, and report back on substantive comments. Additionally, the Board will read, offer recommendations, and approve the Annual Plan in advance of its submission to DHCD.

The law that mandates the Annual Plan is An Act Relative to Local Housing Authorities, Massachusetts General Laws, Chapter 121B Section 28A. The regulation that expands upon Section 28A is 760 CMR 4.16. The regulations that address Local Tenant Organization (LTO) and resident participation in the Annual Plan are 760 CMR 6.09 (3)(h) and 760 CMR 6.09(4)(a)(4).

The West Bridgewater Housing Authority's Annual Plan for their 2023 fiscal year includes the following components:

- 1. Overview and Certification
- 2. Capital Improvement Plan (CIP)
- 3. Maintenance and Repair Plan
- 4. Operating Budget
- 5. Narrative responses to Performance Management Review (PMR) findings
- 6. Policies
- 7. Waivers
- 8. Glossary
- 9. Other Elements
  - a. Substantial Comments
  - b. Cover sheet for tenant satisfaction surveys
  - c. Tenant Satisfaction Survey 667 Program

### State-Aided Public Housing Developments

The following table identifies the state-aided public housing units with developments of more than 8 units listed separately. Units in developments of 8 or fewer units are aggregated as noted. Units that the LHA provides to assist clients of the Department of Mental Health (DMH), the Department of Developmental Services (DDS), or other agencies are also aggregated separately.

Dev No	Туре	Development Name	Num Bldgs	Year Built	Dwelling Units
667-01	Elderly	DARPINO VILLAGE 667-01	8	1973	48
Total			8		48

### LHA Central Office

West Bridgewater Housing Authority 7 Esther Drive, West Bridgewater, MA, 02379 Betty Gibbons, Executive Director Phone: 508-588-2781 Email: bgibbons@westbridgewaterha.org

### LHA Board of Commissioners

	<u>Role</u>	<u>Category</u>	<u>From</u>	<u>To</u>
Paula Bunker	Chair		04/14/2018	04/01/2023
John Cruz	Treasurer		04/01/2020	04/01/2025
Dennis Packard	Member	State Tenant Rep	04/14/2018	04/01/2021
Diane Perry	Member	State Appointee	01/06/2013	01/06/2018
Raymund Rogers	Vice-Chair		04/01/2014	04/01/2025

Annual Plan 2023 Overview and Certification

### Plan History

The following required actions have taken place on the dates indicated.

REQ	REQUIREMENT					
		COMPLETED				
Α.	Advertise the public hearing on the LHA website.	01/13/2022				
В.	Advertise the public hearing in public postings.	01/13/2022				
C.						
	provide access to the Proposed Annual Plan.	N/A				
D.	Post draft AP for tenant and public viewing.	01/13/2022				
E.	Hold quarterly meeting with LTO or RAB to review the draft AP.	N/A				
	(Must occur before the LHA Board reviews the Annual Plan.)	N/A				
F.	Annual Plan Hearing. Hosted by the LHA Board, with a quorum of members present. (For Boston, the Administrator will host	03/08/2022				
	the hearing.)	,,				
G.	Executive Director presents the Annual Plan to the Board.	03/08/2022				
H.	Board votes to approve the AP. (For Boston Housing Authority, the Administrator approves and submits the AP.)	03/08/2022				

### **Certification**

### CERTIFICATION OF LHA USER AUTHORIZATION FOR DHCD CAPITAL SOFTWARE AND HOUSING APPLICATIONS

I, Betty Gibbons, Executive Director of the West Bridgewater Housing Authority, certify on behalf of the Housing Authority that I have conducted an annual review of all West Bridgewater Housing Authority users of DHCD Capital Software applications and Housing Applications and that all current LHA users are authorized to use the systems and have the appropriate level of user access based on their job responsibility. I approve all system access and access levels for all West Bridgewater Housing Authority users.

This certification applies to the following applications:

- Capital Planning System (CPS)
- Consolidated Information Management System (CIMS)
- Cap Hub
- DHCD Housing Management Systems

### CERTIFICATION FOR SUBMISSION OF THE ANNUAL PLAN

I, Betty Gibbons, Executive Director of the West Bridgewater Housing Authority, certify on behalf of the Housing Authority that: a) the above actions all took place on the dates listed above; b) all facts and information contained in this Annual Plan are true, correct and complete to the best of my knowledge and belief and c) that the Annual Plan was prepared in accordance with and meets the requirements of the regulations at 760 CMR 4.16 and 6.09.

Date of certification: 03/14/2022

West Bridgewater Housing Authority (LHA) Annual Plan 2023 Overview and Certification

CERTIFICATION FOR SUBMISSION OF THE ANNUAL PLAN

I, Betty Gibbons, Executive Director of the West Bridgewater Housing Authority, certify on behalf of the Housing Authority that: a) the above actions all took place on the dates listed above; b) all facts and information contained in this Annual Plan are true, correct and complete to the best of my knowledge and belief and c) that the Annual Plan was prepared in accordance with and meets the requirements of the regulations at 760 CMR 4.16 and 6.09.

The Board and Executive Director further certify that LHA operations and all LHA Board-adopted policies are in accordance with M.G.L. c. 121B and all Massachusetts state-aided public housing regulations, including, but not limited to 760 CMR 4.00; 5.00; 6.00; 8.00; and 11:00, as well as adhere to Department-promulgated guidance.

Date of certification: 03/14/2022

The Department of Housing and Community Development (DHCD) completed its review of this Annual Plan (AP) on March 31, 2022. Review comments have been inserted into the plan.

### Annual Plan

**Capital Improvement Plan (CIP)** 

### **Capital Improvement Plan**

### DHCD Description of CIPs:

The Capital Improvement Plan (CIP) is a five year plan which identifies capital projects, provides a planning scope, schedule and budget for each capital project and identifies options for financing and implementing the plan. The CIP identifies anticipated spending for each Department of Housing and Community Development (DHCD) fiscal year (July 1 to June 30) based on the project schedules.

Local Housing Authorities (LHAs) receive yearly awards from DHCD (Formula Funding Awards) which they target to their most urgent capital needs in their CIP. They may also receive special awards from DHCD for specific projects which meet specific criteria. Special awards may be given for certain emergency, regulation compliance, energy and water conservation, and other projects. The first three years of the CIP are based on actual awards made to the LHA, while years four and five are based on estimated planning amounts, not actual awards.

LHAs may sometimes secure other sources of funding and assistance that you will note in their CIP, such as: Community Preservation Act (CPA) funding, Community Development Block Grant (CDBG) funding, Local Affordable Housing Trust Funds (AHTF), HOME grants, income from leasing a cell tower on their property, savings from net meter credit contracts with solar developers, utility rebates and contracted work from utility providers, and Sheriff's Department work crews. However, not all of these funding sources are available every year, or in all communities.

The CIP includes the following parts:

- A table of available funding sources and amounts
- A list of planned capital projects showing spending per fiscal year
- A table showing special awards and other funding for targeted projects, if any, which supplements Formula Funding awarded to the LHA
- A 'narrative' with a variety of additional information.

### Capital Improvement Plan (CIP)

### Aggregate Funding Available for Projects in the First Three Years of the CIP:

Category of Funds	Allocation	Planned Spending	Description
Balance of Formula Funding (FF)	\$345,997.40		Total of all FF awards minus prior FF spending
LHA Emergency Reserve	\$34,599.74		Amount to reserve for emergencies
Net FF Funds (First 3 Years of the CIP)	\$311,397.66		Funds to plan & amount actually planned in the first 3 years of the CIP
ADA Set-aside	\$1,598.91	\$1,598.91	Accessibility projects
DMH Set-aside	\$0.00	\$0.00	Dept. of Mental Health facility
DDS Set-aside	\$0.00	\$0.00	Dept. of Developmental Services facility
Unrestricted Formula Funding (FF)	\$309,798.75	\$323,290.63	Funds awarded by DHCD to be used on projects selected by the LHA and approved by DHCD.
Special DHCD Funding	\$433,357.64	\$433,357.64	Targeted awards from DHCD
Community Development Block Grant (CDBG) Funds	\$0.00	\$0.00	Federal funds awarded by a city or town for specific projects.
Community Preservation Act (CPA) Funds	\$0.00	\$0.00	Community Preservation Act funds awarded by a city of town for specific projects.
Operating Reserve(OR) Funds	\$0.00	\$0.00	Funds from the LHA's operating budget.
Other Funds	\$69,993.09	\$69,993.09	Funds other than those in the above categories. See explanation below.
Total funds and planned spending	\$814,748.39	\$828,240.27	Total of all anticipated funding available for planned projects and the total of planned spending.

### Capital Improvement Plan (CIP)

### **CIP Definitions:**

**ADA Set-aside** is funding allocated within the Formula Funding (FF) for use on projects that improve accessibility for people with disabilities. 10% of FF awards are designated for this purpose.

**Available State Bond Funding** is the amount of State Bond Funding available to the LHA for the first three years of the CIP. It is calculated by totaling all of FF and Special Awards granted to the LHA through the end of the third year of the plan and subtracting the amount of these funds spent prior to July 1 of the first year of the plan.

**Amount spent prior to the plan** is the total amount of Formula Funding (FF) and Special Awards spent prior to July 1 of the first year of the plan.

**Capital project** is a project that adds significant value to an asset or replaces building systems or components. Project cost must be greater than \$1000.

**CDBG** stands for Community Development Block Grant, a potential source of project funds.

CPA stands for Community Preservation Act, a potential source of project funds.

**CapHub Project Number** is the number given to projects entered into DHCD's project management system known as CapHub.

**DMH Set-aside** is funding allocated within the Formula Funding (FF) for use on facilities leased to the Department of Mental Health (DMH) program vendors, if any exist at this LHA.

**DDS Set-aside** is funding allocated within the Formula Funding (FF) for use on facilities leased to the Department of Developmental Services (DDS) program vendors, if any exist at this LHA.

**Formula Funding** (FF) is an allocation of state bond funds to each LHA according to the condition (needs) of its portfolio in comparison to the entire state-aided public housing portfolio.

**Operating Reserve** is an account, funded from the LHA operating budget, primarily used for unexpected operating costs, including certain extraordinary maintenance or capital projects.

Other Funds could include other funding by the city or town or from other sources.

**Special Awards** are DHCD awards targeted to specific projects. Award programs include funds for emergencies beyond what an LHA can fund, for complying with regulatory requirements, for projects that will save water or energy use, and various other programs the department may run from time to time.

Total Cost is the sum of investigation, design, administration, permitting, and construction costs for a project

**Unrestricted Formula Funding (FF)** is money awarded to the LHA by DHCD under the Formula Funding program other than amounts set aside (restricted) for accessibility improvements or for facilities operated by DMH or DDS.

03/14/2022

West Bridgewater Housing Authority (LHA)

### Annual Plan

### **Capital Improvement Plan (CIP)**

### **Regional Capital Assistance Team**

West Bridgewater Housing Authority participates in the Regional Capital Assistance Team (RCAT) program and project implementation responsibilities are as follows:

o For projects with construction cost under \$10,000, the LHA has the sole responsibility to initiate, implement and manage the project. RCAT offers technical assistance upon request.

o For projects with construction cost between \$10,000 and \$100,000 the RCAT will have lead responsibility to initiate, implement and manage the project with both DHCD and LHA involvement and oversight throughout the process. For projects in this range, the LHA will work with the RCAT Project Manager who will contact the LHA to initiate projects.

o For projects with construction cost over \$100,000, or projects below that threshold that are complex or have a subsequent phase that exceeds \$100,000 construction cost, DHCD will take the lead and draft a WO or RFS to hire a designer to prepare plans and specs. RCAT will not be involved in the implementation of projects in this range and the LHA will continue to work directly with the DHCD Project Manager and DHCD design staff.

### **Capital Improvement Plan (CIP)**

Formula Funding and Special DHCD Award Planned Spending - Other funding not included

Cap Hub Project Number	Project Name	Development(s)	Total Cost	Amount Spent Prior to Plan	Remaining Planned for 2022	fy2023 Planned	fy2024	fy2025	fy2026	fy2027
	Study & Desgn Parking, Roadway, limited walkways 667-1	D'ARPINO VILLAGE 667-01	\$247,303	\$16,000	\$69,144	\$162,160	\$0	\$0	\$0	\$0
	Accessible Units 2020: Create 2 Fully Accessible Units	D'ARPINO VILLAGE 667-01	\$463,958	\$30,600	\$268,539	\$164,820	\$0	\$0	\$0	\$0
	Window Replacement Bldg 2	D'ARPINO VILLAGE 667-01	\$111,525	\$0	\$0	\$0	\$32,557	\$8,969	\$0	\$0
	Window Replacement Bldg 3	D'ARPINO VILLAGE 667-01	\$111,525	\$0	\$0	\$0	\$0	\$0	\$81,222	\$30,304
	Garage Door Replacement - Maintenance	D'ARPINO VILLAGE 667-01	\$9,680	\$0	\$0	\$9,680	\$0	\$0	\$0	\$0
	Replace Windows Bldg 1	D'ARPINO VILLAGE 667-01	\$111,525	\$0	\$0	\$0	\$0	\$111,525	\$0	\$0
	Window replacement - Bldgs 4, 5 & 6	D'ARPINO VILLAGE 667-01	\$274,091	\$0	\$0	\$0	\$0	\$0	\$0	\$35,844

### Annual Plan

### **Capital Improvement Plan (CIP)**

### FUNDS IN ADDITION TO ANNUAL FORMULA FUNDING AWARD

Cap Hub Project	Project Name	DHCD Special Award		Special DHC	D Awards			Other	Funding	
Number		Comment	Emergency Reserve	Compliance Reserve	Sustain- ability	Special Awards	CDBG	CPA	Operating Reserve	Other Funds
306026	Accessible Units 2020: Create 2 Fully Accessible Units		\$0	\$0	\$0	\$463,958	\$0	\$0	\$0	\$0
•	Window Replacement Bldg 2		\$0	\$0	\$0	\$0	\$0	\$0	\$0	\$70,000

Annual Plan Capital Improvement Plan

### Capital Improvement Plan (CIP) Narrative

### **Including Requests to DHCD & Supporting Statements**

### 1. Request for increased spending flexibility.

DHCD designates a spending target (cap share) and an allowable spending range for each year of the CIP. A Housing Authority may request to shift the cap shares of the first three years in order to increase scheduling flexibility. A CIP utilizing this flexibility is called an Alternate CIP. The total spending over three years and over five years must continue to meet the limits set by DHCD. DHCD will approve an Alternate CIP only with acceptable justification and only if funding is available.

West Bridgewater Housing Authority has not submitted an Alternate CIP.

### 2. Request for additional funding.

A Housing Authority may request additional funding from DHCD for projects that qualify as emergencies, required legal compliance upgrades, or sustainability improvements.

West Bridgewater Housing Authority has not requested additional funding.

### 3. Overall goals of the Housing Authority's CIP

Our goal is always to provide safe, decent and stable housing for our residents. Projects have been limited for FY2021 as we prepare for two large projects: Accessible Units & Roadway/Walkway Paving. After approval is received by Conservation Commission, both projects will get started and run concurrently.

### 4. Changes from the Housing Authority's previous CIP

Every new CIP differs from the previous CIP because projects have been completed and a new year has been added with new projects. These changes and other significant changes to the content of the CIP are highlighted below:

Our CIP has not changed except we had to delay the Window Replacement projects based on estimates for Roadway project and limited CAP shares. We have also added a small priority project for Garage Door Replacement: old wood door is in very bad condition and requires replacement.

### 5. Requirements of previous CIP approval

There were no special conditions attached to the approval of our previous CIP.

### 6. Quarterly capital reports

Our most recent quarterly capital report (form 80 and 90) was submitted on 08/30/2021.

### 7. Capital Planning System (CPS) updates

Our CPS facility data has been updated with current condition information, including changes resulting from projects completed in the past year, as of 12/31/2021.

### 8. Project priorities

All the projects in our CIP are high priority (Priority 1 and 2 projects).

### 9. High priority deficiencies

We have not been able to include all of our high priority (CPS priority 1 and 2) projects in our CIP:

The Window Replacement projects will be addressed as soon as funding allows. We plan to apply for CPA funding which we hope to leverage for additional DHCD HILAPP funding to address window replacements. If approved, the window replacement projects may happen more quickly than the CIP indicates.

### 10. Accessibility

We have identified the following accessibility deficiencies in our portfolio: We did not have any accessible units.

We have incorporated the following projects in our CIP to address accessibility deficiencies: Project #306026 is for the creation of two accessible units at our development; this project is currently in permitting process with Conservation Commission.

### 11. Special needs development

West Bridgewater Housing Authority does not have a special needs (167 or 689 programs) development.

### 12. Energy and water consumption

Our 12 most recent monthly energy reports are for months 1/2021 to 12/2021.

The following table lists the DHCD thresholds for Per Unit Monthly (PUM) expense for electricity, natural gas, oil, and water use and the developments at the Housing Authority that have expenses in excess of the thresholds, if any.

West Bridgewater Housing Authority (LHA)

	Electric PUM > Threshold	Gas PUM > Threshold	Oil PUM > Threshold	Water PUM > Threshold
Threshold PUM:	\$100	\$80	\$50	\$60

667-01

We have already had a LEAN audit and subsequent work included lighting upgrades for unit fixtures. (Note the common hallway fixtures and porch fixtures were not completed and LHA is following up with LEAN). The Board is reluctant to install ASHPs due to concerns about maintenance costs but continues to revisit the issue. A previous LEAN assessment added insulation.

### **13.** Energy or water saving initiatives

West Bridgewater Housing Authority is not currently pursuing any energy or water-saving audits or grants that could affect CIP project scope, costs or timing of projects.

AP-2023-West Bridgewater Housing -00560 had an energy audit under the Low-Income Energy Affordability Network (LEAN) program on 06/22/2021

### 14. Vacancy rate

Our unadjusted vacancy rate reported to DHCD is as follows. (The unadjusted vacancy rate captured in these figures is the percentage of ALL housing units that are vacant, including both offline units being used for other purposes and units with DHCD vacancy waivers.) 2% c. 667 (DHCD Goal 2%) 0% c. 200 (DHCD Goal 2%) 0% c. 705 (DHCD Goal 2%)

### 15. Vacancies

West Bridgewater Housing Authority has no units that are currently vacant that it proposes to keep vacant or offline.

West Bridgewater Housing Authority has the following units that we propose to vacate or re-pur

Development # # of Units	Reason
--------------------------	--------

West Bridgewater Housing Authority has not identified any units at risk of becoming vacant.

### **CIP Approval For West Bridgewater Housing Authority for FY**

Formula Funding Capital Improvement Plan (CIP), WorkPlan 5001

3/31/2022

Congratulations! The CIP-2023 submitted by West Bridgewater Housing Authority is approved, subject to the following conditions:

• Your LHA participates in the Regional Capital Assistance Team (RCAT) program and project implementation responsibilities are as follows:

- o For projects with construction cost under \$10,000, the LHA has the sole responsibility to initiate, implement and manage the project. RCAT will offer technical assistance upon your request. DHCD recently revised the Small Project Guide to address statutory and policy changes. It is available on the web at http://www.mass.gov/hed/docs/dhcd/ph/small-projects/dhcdsmallprojectsguide.pdf. The Guide contains step-by-step instructions to help you make sure that your projects are done efficiently, cost-effectively and according to applicable statutes, rules and regulations. Please be sure to complete projects in accordance with the requirements and procedures described in the Guide.
- o For projects with construction cost between \$10,000 and \$100,000 the RCAT will have lead responsibility to initiate, implement and manage the project with LHA involvement and oversight throughout the process. If you have projects in this range, you will be working with your RCAT Project Manager who will contact you to initiate your project (s). Please note that DHCD has increased the threshold for independent implementation to \$100,000 construction cost in response to the passage of Chapter 218. Projects with an estimated Construction cost greater than \$25,000 still require soliciting the professional services of an architect or engineer. (See DHCD Small Project guide "When to Hire a Designer" (http://www.mass.gov/hed/docs/dhcd/ph/small-projects/dhcdsmallprojectsguide.pdf ). The RCAT may be able to provide "In House" specifications with an estimated construction cost greater than \$25,000, but requires the approval of DHCD before proceeding.
- o For projects with construction cost over \$100,000, or projects below that threshold that are complex or have a subsequent phase that exceeds \$100,000 construction cost, DHCD will take the lead and draft a WO or RFS to hire a designer to prepare plans and specs. At this point, RCAT will not be involved in the implementation of projects in this range and you will continue to work directly with your DHCD Project Manager and DHCD design staff.

West Bridgewater Housing Authority is authorized to proceed on the following projects, which are to be managed with the LHA or RCAT as the Primary PM\*\*:

CPS Number	FISH #	Project Name	TDC Amount	Primary PM	Project Year
306-667-01-0-21-1062	306031	Garage Door Replacement - Maintenance	\$9,680.00	LHA	2023

Construction cost for FY 2023 projects is to be incurred by June 30, 2023. Construction cost for FY 2024 projects is to be incurred between July 1, 2023 and June 30, 2024. Pre-construction costs may be incurred in FY 2023.

### Projects for which the Primary PM is DHCD or RCAT - Large\*\*

CPS Number	FISH #	Project Name	TDC Amount *	Other Funding	DHCD Staff Arch/ Eng	WO/RFS Date
306-667-01-0-18-400	306030	Window Replacement Bldg 2	\$111,525.00	\$70,000.00	Sli	05/04/2023

Going forward, if you need to add a project that is not in your approved CIP you will need to submit a revision through CIMS. Instructions for revising your CIP can be found on the CIMS Forms menu.

Details of the Approved CIP can be found at the link to 'Approved & Active CIP Reports' on the CIMS forms page in the CIP Reports section. Projects may utilize funding from multiple sources. The 'Original Approved' report details the proposed funding as submitted by the LHA. Please feel free to call DHCD Project Manager Cynthia Barney at (617) 573-1179 with any questions.

\* Where the TDC is followed by an asterisk the project has been indicated as 'Complex' by DHCD.

\*\*'Primary PM' is used to identify the agency responsible for updating a project's budget and schedule. This document was created on 3/31/2022 by Cynthia Barney, Project Manager Maintenance and Repair Plan

### Maintenance Objective

The goal of good property maintenance at a public housing authority is to serve the residents by assuring that the homes in which they live are decent, safe, and sanitary.

### About This Maintenance and Repair Plan

This Maintenance & Repair Plan consists of several subsections describing maintenance systems followed by charts showing typical preventive maintenance, routine maintenance, and unit inspection tasks and schedules. These subsections are:

- a. **Classification and Prioritization of Maintenance Tasks** Defines and prioritizes types of work to be accomplished by maintenance staff and vendors. Explains how the housing authority is expected to respond to work orders (tasks or requests) based on the work order classification.
- b. **Emergency Response System** Defines what constitutes an emergency and how to notify staff of an emergency.
- c. Normal Maintenance Response System How to contact the maintenance staff for a non-emergency request.
- d. **Work Order Management** Description of the housing authority's system for managing work orders (tasks and requests).
- e. **Maintenance Plan Narrative & Policy Statement** Self-assessment, basic information, and goals for the coming year, along with a description of the housing authority's maintenance program.
- f. **Preventive Maintenance Schedule** A listing and schedule of tasks designed to keep systems and equipment operating properly, to extend the life these systems and equipment, and to avoid unexpected breakdowns.
- g. **Routine Maintenance Schedule** A listing and schedule of ordinary maintenance tasks such as mopping, mowing, raking, and trash collection required to keep the facilities in good condition.
- h. **Unit Inspections** Scheduling of annual unit inspections.

### **Classification and Prioritization of Maintenance Tasks**

Maintenance items are tracked as "work orders" and are classified in the following categories. They are prioritized in the order listed. The following classifications and prioritization are required by the Department of Housing and Community Development (DHCD).

- I. **Emergencies** Emergencies are only those conditions which are **immediately threatening** to the life or safety of our residents, staff, or structures.
  - Goal: initiated with 24 to 48 hours.
- II. Vacancy Refurbishment Work necessary to make empty units ready for new tenants.
  - After emergencies, the refurbishment of vacancies for immediate re-occupancy has the highest priority for staff assignments. Everyday a unit is vacant is a day of lost rent.
  - Goal: vacancy work orders are completed within 30 calendar days or if not completed within that timeframe, LHA has a waiver.
- III. **Preventive Maintenance** Work which must be done to **preserve and extend the useful life** of various elements of your physical property and avoid emergency situations.
  - A thorough Preventive Maintenance Program and Schedule that deals with all elements of the physical property is provided later in the document.
  - The Preventive Maintenance Program is reviewed and updated annually and as new systems and facilities are installed.
- IV. Programmed Maintenance Work which is important and is completed to the greatest extent possible within time and budget constraints. Programmed maintenance is grouped and scheduled to make its completion as efficient as possible. Sources of programmed maintenance include:
  - Routine Work includes those tasks that need to be done on a regular basis to keep our physical property in good shape. (Mopping, Mowing, Raking, Trash, etc.)
  - Inspections are the other source of programmed maintenance.
    - o Inspections are visual and operational examinations of parts of our property to determine their condition.
    - o All dwelling units, buildings and sites must be inspected at least annually.
    - Goal: Inspection-generated work orders are completed within 30 calendar days from the date of inspection, OR if cannot be completed within 30 calendar days, are added to the Deferred Maintenance Plan or the Capital Improvement Plan in the case of qualifying capital repairs (unless health/safety issue).
- V. **Requested Maintenance** Work which is requested by residents or others, does not fall into any category above, and should be accomplished as time and funds are available.
  - Requests from residents or others for maintenance work which does not fall into one of the other categories has the lowest priority for staff assignment.
  - Goal: Requested work orders are completed in 14 calendar days from the date of tenant request or if not completed within that timeframe (and not a health or safety issue), the task is added and completed in a timely manner as a part of the Deferred Maintenance Plan and/or CIP.

Additional Remarks by the West Bridgewater Housing Authority PHA- Network

### Emergency Request System

For emergency requests call the numbers listed here. Qualifying emergency work requests are listed below.

METHOD	CONTACT INFO.	TIMES	
Call Answering Service	508-588-2781	All other times	
Call LHA at Phone Number	508-588-2781	Mon - Thurs 8 AM - 12 PM	

List of Emergencies - Emergencies are those conditions which are immediately threatening to the life or safety of our residents, staff, or structures. The following is a list of typical conditions that warrant an emergency response. If there is an emergency condition whether or not enumerated on this list please notify the office or answering service at the numbers listed above. If you have any questions regarding this list or other matters that may constitute an emergency, please contact the West Bridgewater Housing Authority main office.

QUALIFYING EMERGENCY WORK REQUESTS
Fires of any kind (Call 911)
No electric power in unit
Electrical hazards, sparking outlets
Broken water pipes, flood
No water/ unsafe water
Sewer or toilet blockage
Roof leak
Lock outs
Door or window lock failure
No heat
No hot water
Snow or ice hazard condition
Dangerous structural defects
Inoperable smoke/CO detectors, beeping or chirping

### Normal Maintenance Request Process

Make normal (non-emergency) maintenance requests using the following methods:

METHOD	CONTACT INFO.	TIMES
Text Phone Number		
Call Answering Service	508-588-2781	All other times
Call Housing Authority Office	508-588-2781	Mon - Thurs 8 AM - 12 PM
Submit Online at Website		
Email to Following Email		
Other		

### Work Order Management

A. DHCD review of this housing authority's operations shows that the authority uses the following system for tracking work orders:

Type of work order system:

Work order classification used:

Emergency	
Vacancy	
Preventative Maintenance	
Routine	
Inspections	
Tenant Requests	

B. We do not track deferred maintenance tasks in our work order system.

C. Our work order process includes the following steps:

Step	Description	Checked steps are used by LHA
1	Maintenance Request taken/submitted per the standard procedures listed above for the Emergency Request System and the Normal Maintenance Request Process.	<b>V</b>
2	Maintenance Requests logged into the work system	$\checkmark$
3	Work Orders generated	$\checkmark$
4	Work Orders assigned	$\checkmark$
5	Work Orders tracked	$\checkmark$
6	Work Orders completed/closed out	$\checkmark$
7	Maintenance Reports or Lists generated	$\checkmark$

D. Additional comments by the LHA regarding work order management:

We tend not to defer any work orders and address the request immediately. See Item 4B above thus (We do not track deferred maintenance tasks in our work order system) See Document Upload in Question 7 as well.

### Maintenance Plan Narrative

Following are West Bridgewater Housing Authority's answers to questions posed by DHCD.

A. Narrative Question #1: How would you assess your Maintenance Operations based on feedback you've received from staff, tenants, DHCD's Performance Management Review (PMR) & Agreed Upon Procedures (AUP), and any other sources?

West Bridgewater Housing Authority strives to address all maintenance issues in a timely manner, and continues to be proficient despite complying with COVID protocols. We have received positive feedback from tenants and most recently our AUP audit which reveals no findings. Our goal is to provide a safe environment for our tenants, visitors and staff.

B. Narrative Question #2: What changes have you made to maintenance operations in the past year?

West Bridgewater Housing Authority continues to be diligent with covid cleaning by increasing the sanitizing of all common areas and the community room. We have provided our tenants with (2) vaccine clinics and are in the process of offering a booster clinic to ensure all our tenants remain safe and healthy. We have provided our tenants with literature regarding Covid-19 and continue to wear protective gear when entering a tenants unit.

C. Narrative Question #3: What are your maintenance goals for this coming year?

West Bridgewater Housing Authorities maintenance goals for the upcoming year is to provide our tenants with a safe, secure, sanitary and healthy place to live.

D. Maintenance Budget Summary

The budget numbers shown below are for the consolidated budget only. They do not include values from supplemental budgets, if any.

	Total Regular Maintenance Budget	Extraordinary Maintenance Budget
Last Fiscal Year Budget	\$68,406.00	\$10,408.00
Last Fiscal Year Actual Spending	\$68,636.00	\$12,461.00
Current Fiscal Year Budget	\$76,055.00	\$5,160.00

### E. Unit Turnover Summary

# Turnovers Last Fiscal Year	6
Average time from date vacated to	
make Unit "Maintenance Ready"	20 days
Average time from date vacated to	
lease up of unit	26 days

### Attachments

These items have been prepared by the West Bridgewater Housing Authority and appear on the following pages:

<u>Preventive Maintenance Schedule</u> - a table of preventive maintenance items showing specific tasks, who is responsible (staff or vendor), and the month(s) they are scheduled

<u>Deferred Maintenance Schedule</u> - a table of maintenance items which have been deferred due to lack of resources.

	Jan																									:.						
Tasks		1	2	3	4	5	6	7	8	9	10	11	12	13	14	15	16	17	18	19	20	21	22	23	24	25	26	27	28	29	30	
							¢															•										
Check Hall Lights							×																									{
Check Outside Porch Lights							×																									
Check Lamp Post Lights							×																									
Check Railings							×																								Į	1
Check Door Closures							×'															*							ļ 			
Clean Porch Light Covers																						×										L
Check Outside of Tenant Build							×		×		×			×		×		×				×	ļ		×			×		×	l	
Touchup Paint Inside																×												ļ				
Touchup Paint Outside																												ļ			1	
Clean Parking Lot & Driveway																							ļ				ļ	<u> </u>		ļ		
Clean Gutters												_												-				ļ				
Power Wash Decks/Porches																							ļ	ļ		<u> </u>		<u> </u>	<u> </u>	Ļ	1	
Trim Bushes													•										ļ			<u>[</u>		ļ		ļ	1	
Trim Branches			· ·																				ļ					ļ		ļ		
Service Lawn Equipment																							ļ							1		
Clean Light Covers Comm Build	<u>α</u>																															
Clean Drier Vents																																
Change Battery In Water Sensor	QI																															
Clean around Hot Water Tank	-																			 			ļ						<u> </u>			
Clean all storage closets in all																							ļ	ļ		ļ		 				1
Replace battery in Emergency lights																		×						<u> </u>				×.	ļ	_		

Tasks	Feb.		2	2 3	4	т 5		6	<u> </u>	<u>∞</u>	0 1	10 11		12	13	14	5	16	17	18	19	20	21	22	23	3 24	4 25		26 2	27 2	28	29	30	31
Check Emerg Lights																							×							×				
Check Hall Lights																							×							×				
Check Outside Porch Lights																							×							×				
Check Lamp Post Lights																							x							×				
Check Railings																							×.							×				
Check Door Closures																							x							×				
Clean Porch Light Covers																																		1
Check Outside of Tenant Build																 										·						<u> </u>		1
Touchup Paint Inside																																		F
Touchup Paint Outside																		Ì													 		<u> </u>	1
Clean Parking Lot & Driveway																																		1
Clean Gutters											 		<u> </u>									1			1					-				1
Power Wash Decks/Porches														ļ															-	<u> </u>				
Trim Bushes																												<u> </u>			-			
Trim Branches	-																																	1
Service Lawn Equipment									-					 																<u> </u>				
Clean Light Covers Comm Build																													×					1
Clean Drier Vents																																		1
Change Battery In Water Sensor	or																																	1
Clean around Hot Water Tank		-																																1
Clean all storage closets in all							· ·								ļ														<u> </u>					1
Replace battery in Emergency lights				-							+		ļ	ļ																		ļ		1
Did inspections																										×				= .				

Check Hall Lights       I	Tasks	Mar	1 2	4 7	6 7	8 9 10	0 11 12	13 14	15 16	17 18	19 20	21 22		23 2	24 25	24	24 25 26
h Lights $\times$	Check Emerg Lights				×			×				×	×	×	×		
iiid	Check Hall Lights				×			×				×	×	×	×		
iiid	Check Outside Porch Lights				×			×				×	×	×	×		
s	Check Lamp Post Lights				×			×				×	×	×.	×		
N       Q       G.       N       N       N         N       N       N       N       N       N         N       N       N       N       N       N         N       N       N       N       N       N         N       N       N       N       N       N         N       N       N       N       N       N         N       N       N       N       N       N         N       N       N       N       N       N         N       N       N       N       N       N         N       N       N       N       N       N         N       N       N       N       N       N         N       N       N       N       N       N         N       N       N       N       N       N         N       N       N       N       N       N         N       N       N       N       N       N         N       N       N       N       N       N         N       N       N       N       N	Check Railings				×			×				×	×	×	×		
x       x       x         x       x       x	Check Door Closures				×	×		×				×	×	×.	×		
	Clean Porch Light Covers																
	Check Outside of Tenant Build		×	×	×	×	×	×	×	×		×	×	×	-	×	×
Nit     Nit       Nits     Nit       No     No       No<	Touchup Paint Inside												· · · · · · · · · · · · · · · · · · ·				
	Touchup Paint Outside												· · · · · · · · · · · · · · · · · · ·				
	Clean Parking Lot & Driveway										1						
Jilitic       III       NK       IIII       NK       IIIIIIIIIIIIIIIIIIIIIIIIIIIIIIIIIIII	Clean Gutters																
n Build	Power Wash Decks/Porches										-			-			
I Build     I Build       Sensor     I Build       Tank     I Build       In all     I Build       In all     I Build       X     X	Trim Bushes																
n Build Sensor Tank Tank yiights x	Trim Branches																
	Service Lawn Equipment									<u> </u>							
x         q           x         1	Clean Light Covers Comm Build						 	 									
x         0	Clean Drier Vents																
	Change Battery In Water Sensor						· · · · · · ·										
×	Clean around Hot Water Tank																
Emergency lights x	Clean all storage closets in all																
×	Replace battery in Emergency lights																
	Did Inspections																

									L			Ļ	L		<b>_</b>						ļ										+
Tasks	Apr	<u>نو</u>	N	ω	4	τυ <sup>1</sup>	6	<u>_</u>	<u>∞</u>	ور	6	11	5	13	14	ដ	16	1	18	19	20	21	22	23	24	25	26 2	27 2	28 2	29 30	0 31
Apr-20			L		<u> </u>				<u> </u>				ļ															<u> </u>	<u> </u>		
Check Emerg Lights																												 			
Check Hail Lights																															
Check Outside Porch Lights																															
Check Lamp Post Lights																							ļ		ļ				 		
Check Railings														 											 						
Check Door Closures		•																													
Clean Porch Light Covers		-																													
Check Outside of Tenant Build																							<u> </u>								 
Touchup Paint Inside										·					-			ļ											 		
Touchup Paint Outside																															
Clean Parking Lot & Driveway																									<b>.</b>				-		<u> </u>
Clean Gutters																											 				ļ
Power Wash Decks/Porches																											<u> </u>				
Trim Bushes																															
Trim Branches								 																							<u> </u>
Service Lawn Equipment							<b>.</b>												. <u>.</u>						-						<u> </u>
Clean Light Covers Comm Build								 																		<u> </u>					-
Clean Drier Vents																					 										
Change Battery In Water Sensor																															}
Clean around Hot Water Tank																															
Clean ail storage closets in all																						 									
Replace battery in Emergency lights																						 									
Did Inspections																ļ			ļ. <u>.</u>					 							$\vdash$

			╞	-			-	┢	┝									+					+	+	+	+		1	1	1	+
Tasks	May	<b>–</b>	<u>N</u>	ω	4	U U	6	<u> </u>	∞	<u>o</u>	5	11	5	13 14		5	14 6	17	18 1	19 2	20 2	21 2	22 23	3 24	4 25	5 26	27	28	29	30	31
May-20					<u> </u>		i						<b></b>								<b>  </b>										<u>i</u>
Check Emerg Lights																					×							×			,
Check Hall Lights																					×							×			
Check Outside Porch Lights																					×							×		-	
Check Lamp Post Lights																					×							×			· · · · · ·
Check Railings																					×							×			
Check Door Closures																					×							×			
Clean Porch Light Covers																															
Check Outside of Tenant Build																					×					×		×			
Touchup Paint Inside																									<u> </u>						
Touchup Paint Outside																															
Clean Parking Lot & Driveway				ļ 				 	 					 				 	 		 					1					
Clean Gutters																															1
Power Wash Decks/Porches																		-													
Trim Bushes																															
Trim Branches											<u> </u>	<u> </u>			<u> .                                    </u>			<u> </u>				<u> </u>									
Service Lawn Equipment																							<b> </b>						<b> </b>		
Clean Light Covers Comm Build																							<u> </u>								
Clean Drier Vents																															1
Change Battery In Water Sensor																															
Clean around Hot Water Tank																															
Clean all storage closets in all																															
Replace battery in Emergency lights																												:			
Did Inspections								ļ						ļ																	-
																		ļ													

	18       19       20       21       22         ×       ×       ×       ×       ×       ×         ×       ×       ×       ×       ×       ×         ×       ×       ×       ×       ×       ×         ×       ×       ×       ×       ×       ×         ×       ×       ×       ×       ×       ×         ×       ×       ×       ×       ×       ×         ×       ×       ×       ×       ×       ×       ×         ×       ×       ×       ×       ×       ×       ×       ×         ×       ×       ×       ×       ×       ×       ×       ×       ×         ×       ×       ×       ×       ×       ×       ×       ×       ×       ×         ×       ×       ×       ×       ×       ×       ×       ×       ×         ×       ×       ×       ×       ×       ×       ×       ×       ×       ×       ×         ×       ×       ×       ×       ×       ×       ×       ×       ×
	20       21       22       23       24       25       26       27         1 <td< td=""></td<>

	3																															1
Tasks	Jul		N	ω	4	ÚT	6	7	00	9	5	11	12	13	14	5	16	17	18	19	20	21	22	23	24	25	26	27	28	29	<u>30</u>	31
Check Emerg Lights		×									×																	×				
Check Hall Lights		×									×																	×				1
Check Outside Porch Lights		×									×																	×		-		
Check Lamp Post Lights		×									×																	×				
Check Railings		×									×												ļ					×				
Check Door Closures		×									×																	×	<u> </u>			1
Clean Porch Light Covers		×									×									ļ									×.			
Check Outside of Tenant Build		×	×	1			×	×	×	×	×			×.	×	×	×	×		×	×	×	×	×	<u> </u>		×	×	×	×	×	
Touchup Paint Inside																:				<u> </u>	<b></b>		ļ					1.				
Touchup Paint Outside																				<u> </u>	ļ							ļ	-		<u> </u> .	
Clean Parking Lot & Driveway		[ 									×									<u> </u>	<u> </u>		<u>.</u>	 							1	!
Clean Gutters						<b></b>					-								<u> </u>										-	ļ		
Power Wash Decks/Porches																				ļ				<b> </b>	-	<u> </u>	<b> </b>	<u> </u>		<b></b>		[
Trim Bushes	to be a shown and an an and an and and a show that the show that the shows a show that the show that the show that the shows a show that the show the show that the show th																	ļ				ļ		 	<u> </u>			ļ			-	<u> </u>
Trim Branches																	1		<u> </u>					<u> </u>	ļ		-		<b> </b>		ļ.—	
Service Lawn Equipment								-										ļ	ļ			ļ		<u></u>	ļ				ļ			1
Clean Light Covers Comm Build																			ļ			ļ			ļ			ļ		. 	ļ	
Clean Drier Vents																ļ												ļ		<u> </u>	<b> </b>	
Change Battery In Water Sensor																							ļ			 		<b>-</b>	ļ			
Clean around Hot Water Tank																<u> </u>								ļ	<u> </u>			<u> </u>	<b> </b>			1
Clean all storage closets in all																					 		_				ļ		-	-	<u> </u>	
Replace battery in Emergency lights											×										<u> </u>				<u> </u>	ļ	<u> </u>			<u> </u>	<u> </u>	[
Did Inspections						1											<u> </u>	ļ		ļ					ļ	<u> </u>	.		-	-		
															1						<u> </u>											
					Farmer	<b></b>																					<u> </u>		<u> </u>	⊢		

23       24       25       26       27       28       29       30         2       2       2       27       28       29       30         2       2       2       27       28       29       30         2       2       2       27       28       29       30         2       2       2       27       28       29       30         2       2       2       2       27       28       29       30         2       2       2       2       2       29       30       30       30			-			ľ	ļ		╞	╀	$\frac{1}{1}$	_	╀	ŀ	ŀ	+	+	-			1				•••		-				
interm	Tasks	Aug		2	ω	4	UT.	5	1	00			1	2	<u>3</u> 1	1			1		20	21	22	23	24	25					0 31
Ights       x <td></td> <td>+</td> <td></td> <td></td> <td></td> <td></td> <td></td> <td><u> </u></td> <td></td> <td></td> <td></td> <td>+</td> <td></td>																				+						<u> </u>				+	
Its       N       I <thi< th=""> <thi< th=""> <thi< th=""></thi<></thi<></thi<>	heck Emerg Lights				×			×			×				-			×	<u> </u>		×				<u> </u>			×		+	
Porch Lights         N         <	heck Hall Lights				×										-			×			×							×	+	-	4
Set Lights       x	heck Outside Porch Lights				×		<u> </u>		 	-		-					-	×			×							+			
$ \begin{array}{ c c c c c c c c c c c c c c c c c c c$	heck Lamp Post Lights				:	×	:									<u> </u>	-	<u> </u> .		1								+			_
sources         x </td <td>Check Railings</td> <td></td> <td></td> <td></td> <td></td> <td>×</td> <td></td> <td></td> <td></td> <td>×</td> <td></td> <td></td> <td></td> <td></td> <td> </td> <td>1</td> <td></td> <td></td> <td>×</td> <td></td> <td></td> <td></td> <td></td> <td></td> <td></td> <td></td> <td></td> <td>-</td> <td>+</td> <td></td> <td></td>	Check Railings					×				×						1			×									-	+		
Chane Porch Light Covers I <td< td=""><td>heck Door Closures</td><td></td><td></td><td></td><td></td><td>×</td><td></td><td></td><td></td><td></td><td></td><td></td><td></td><td></td><td></td><td></td><td>   </td><td>×</td><td></td><td></td><td></td><td></td><td></td><td></td><td></td><td><u> </u></td><td></td><td>.<u> </u></td><td></td><td></td><td></td></td<>	heck Door Closures					×											 	×								<u> </u>		. <u> </u>			
	Jean Porch Light Covers																								ļ	_		<u> </u>	+	+	
Touchup Paint Inside       I <thi< th="">       I       <thi< th=""></thi<></thi<>	Check Outside of Tenant Build																<u> </u>	-	+			-				<u> </u>			-		
Touchup Paint Outside       I	ouchup Paint Inside																<u> </u>				-						-			-	-
Clean Parking Lot & Driveway       I <td< td=""><td>Fouchup Paint Outside</td><td></td><td>   </td><td></td><td></td><td></td><td></td><td></td><td></td><td>-</td><td></td><td></td><td></td><td></td><td></td><td></td><td>-</td><td></td><td></td><td>-</td><td></td><td></td><td></td><td></td><td>_</td><td></td><td>-</td><td></td><td></td><td>-</td><td></td></td<>	Fouchup Paint Outside		 							-							-			-					_		-			-	
Clean Gutters       I       <	Dean Parking Lot & Driveway									ļ									-	-		-				_					
Power Wash Decks/Porches       I <thi< th="">       I       I       <thi< td="" th<=""><td>Clean Gutters</td><td></td><td></td><td></td><td></td><td></td><td></td><td></td><td></td><td></td><td></td><td></td><td></td><td>_</td><td></td><td></td><td></td><td></td><td></td><td></td><td></td><td></td><td></td><td></td><td></td><td></td><td></td><td></td><td></td><td></td><td>1</td></thi<></thi<>	Clean Gutters													_																	1
Trim Bushes     Trim Branches     Infine Branches	Power Wash Decks/Porches													<b></b>			+				1									-	
Trim Branches       Trim Branches <thtrim branches<="" th=""> <thtrimbranches< td="" th<=""><td>Frim Bushes</td><td></td><td></td><td></td><td>1</td><td>1</td><td></td><td></td><td>ļ</td><td></td><td></td><td>-</td><td></td><td></td><td></td><td>-</td><td></td><td></td><td></td><td></td><td></td><td></td><td></td><td></td><td>_</td><td></td><td></td><td></td><td></td><td></td><td></td></thtrimbranches<></thtrim>	Frim Bushes				1	1			ļ			-				-									_						
Service Lawn Equipment	Trim Branches				<u> </u>					_			-							$\square$											
Clean Light Covers Comm Build     Clean Drier Vents     Clean Drier Vents     Clean Drier Vents     Clean all storage closets in all     Image Battery in Emergency lights     Image Ba	Service Lawn Equipment									<u> </u>							-								<u> </u> .		-		-	-	
Clean Drier Vents     Change Battery In Water Sensor     Clean around Hot Water Tank     I I I I I I I I I I I I I I I I I I I	Clean Light Covers Comm Build								ļ								+		<u> </u>											-	
Change Battery In Water Sensor     Clean around Hot Water Tank     Clean all storage closets in all     Clean all storage closets in all     Replace battery in Emergency lights     Did Inspections     Ind Inspections     Interventions     Interventinterventinterventions   <	Clean Drier Vents														-	-			+	-		1								+	
Clean around Hot Water Tank     Clean all storage closets in all     Clean all storage closets in all     Replace battery in Emergency lights     Did Inspections     Inspections <td>Change Battery In Water Sensc</td> <td>)r</td> <td></td> <td>   </td> <td></td> <td>ļ</td> <td></td> <td></td> <td></td> <td></td> <td></td> <td></td> <td>1</td> <td></td> <td></td> <td></td> <td>_</td> <td>+</td> <td></td> <td>-</td> <td></td> <td></td>	Change Battery In Water Sensc	)r											 		ļ							1				_	+		-		
Clean all storage closets in all       Clean all storage closets in all         Replace battery in Emergency lights       Image: Closet sin all storage cl	Clean around Hot Water Tank																				1									-	1
Replace battery in Emergency lights         Did Inspections         Inspecitintretee         Insp	Clean all storage closets in all									ļ 									-	<u> </u>			1				<u> </u> .				
	Replace battery in Emergency lights														ļ	-	-	+			1					<u> </u>	-	<u> </u>	-		
	Did Inspections					-								ļ	ļ	<u> </u>		-	<u>.</u>		1	-	1						_		
																				-								<b></b>	-		1

		-			-	Γ	Γ		Т											;	3	2		;		2						j.
Tasks	Sep	<u>(</u> 	2	ω	4	<u>ب</u>	5	7	00	6	10	11	12	13	14	15	16	17	18	19	20	21	22	23	24	25	26	27	28	29	<u>ع</u>	31
Check Emerg Lights			×																×													
Check Hall Lights					×													<u>+</u>		×							-		×			
Check Outside Porch Lights					×														1	×							ļ					
Check Lamp Post Lights					×								·				1			×							<u> </u>					
Check Railings			×																										_			
Check Door Closures			×										1	·				-	ŀ										_	ļ	_	
Clean Porch Light Covers																-																
Check Outside of Tenant Build		×		×	1	×			×	+	×	+	×	1		×		×	-	×			×		×		×			×	×	
Touchup Paint Inside				+		<u>†</u>			-				·	-		1	1	1	-								_					
Touchup Paint Outside			1								-	-						1									_					
Clean Parking Lot & Driveway								+					<u> </u>					1	1.													
Clean Gutters							<u> </u>					-		1		<u>+</u>																
Power Wash Decks/Porches		 								†		+					1											_		ļ		
Trim Bushes													1	<u> </u>					-												_	
Trim Branches							1	+			1				+			1		<u> </u>												
Service Lawn Equipment									-					1			1	<u> </u>			<u> </u>											
Clean Light Covers Comm Build			1						+	+					-		1		1													
Clean Drier Vents					 											-	-				1											
Change Battery In Water Sensor	Ÿ											-	<u> </u>	·					1													
Clean around Hot Water Tank											_				1			-	1	-												
Clean all storage closets in all																																
Replace battery in Emergency lights																		-	+				•								ľ.	
Did Inspections		<u> </u>								+					1	1	-			-												

	Did Inspections	Replace bat	Clean all s	Clean arou	Change Ba	Clean Drier Vents	Clean Ligh	Service Lav	Trim Branches	<b>Trim Bushes</b>	Power Wa	<b>Clean Gutters</b>	Clean Park	Touchup P	Touchup Paint Inside	Check Out:	Clean Porc	Check Door Closures	Check Railings	Check Lam	Check Outs	Check Hall Lights	Check Emerg Lights		
	tions	Replace battery in Emergency lights	Clean all storage closets in all	Clean around Hot Water Tank	Change Battery In Water Sensor	r Vents	Clean Light Covers Comm Build	Service Lawn Equipment	ches	LS.	Power Wash Decks/Porches	ers	Clean Parking Lot & Driveway	Touchup Paint Outside	aint Inside	Check Outside of Tenant Build	Clean Porch Light Covers	r Closures	ngs	Check Lamp Post Lights	Check Outside Porch Lights	Lights	rg Lights	Idaya	Tacke
		hts	9	л <u>к</u>	nsor		uild						×.			ā									
																								007	0
																×									<u> </u>
															<u> </u>	+		×	×				×		5
					<u> </u>								1	t											<u>- ו</u>
														1						×	×	×			P
																×									л
																									<u>,</u>
:																×					<u> </u>			•	<u></u>
					ļ	<u> </u>						<u> </u>	<b>.</b>												» [
			ļ							ļ		<u> </u>				×			ļ		ļ				<u> </u>
		<u> </u>	ļ																						5
							ļ 		ļ							×			ļ						
								<u> </u>								<b>^</b>				ļ	ļ				5
	<u> </u>								-		-	-				×		<b> </b>							<u>.</u>
		ļ <u>.</u>							ļ					ļ 							+				14
			ļ			ļ				-		ļ		ļ	ļ	×		<u> </u>	-			-	ļ		<u>л</u>
	-							ļ																	5
										-	-		-				ļ			+		-	×		1
								<u> </u>					-			×	<u> </u>			×	×	×			<b>3</b>
									-		-			×	×					<u> </u>					10
								ļ						<u> </u>		×		×	×						20
		-																		+			+		2
			<u> </u>				<u> </u>									×	-		<b> </b>				+		2 2
	-						<u> </u>														-	-			20
				<u> </u>		<u> </u>			-	-		-					ļ			+		+			24 2
	+			-		<u> </u>						+	+			×						-			25 25 25
	+	-	-									-	-		-			<u> </u>	+		+	+			5 77
	$\vdash$		-		-								-			×				<b>_</b>	+	×	×		7 28
	+	<b>+</b>	<u> </u>	+	+	<u> </u>			-	+			-			1					+	+			8 29 9
							1									×	+								33
	+	+	+			<u> </u>	<u> </u>		-	+							.								<u> </u>

10 11	12       12       13       14       15	× 13 14
		12 13 14 15 16 17 18 19

Check Outside of Tenant Build       x       <	Tasks         Tasks         Check Emerg Lights         Check Hall Lights         Check Outside Porch Lights         Check Lamp Post Lights         Check Railings         Check Door Closures         Clean Porch Light Covers
veway     x     x     x       rches     x     x     x <td>r Closures h Light Covers ide of Tenant Build</td>	r Closures h Light Covers ide of Tenant Build
	ichup Paint Inside Ichup Paint Outside
nes	lean Parking Lot & Driveway lean Gutters
n Build	Power Wash Decks/Porches
1 Build	Trim Bushes
1 Build       Sensor       Tank       In all       In all	Service Lawn Equipment
	Clean Light Covers Comm Build Clean Drier Vents
	Change Battery In Water Sensor
	Clean around Hot Water Tank Clean all storage closets in all
	Replace battery in Emergency lights

. . . . . . . . . . . . . . . .

West Bridgewater Housing Authority 7 Esther Drive West Bridgewater, MA 02379

West Bridgewater Housing Authority's goal is to comply and complete work orders the day they are reported. If necessary, they are completed the next business day.

Anything noticed during inspections than can wait until the unit is vacant, is addressed at that time, such as flooring/counter replacement. All other deficiencies are addressed immediately.

Betty Gibbons Executive Director

### **Operating Budget**

The tables on the following pages show the approved budget and actual income and spending per budget account (row) for the fiscal year ending 06/30/2021. It also shows the approved budget for the current year (2022) if there is one, and the percent change from last year's spending to this year's approved budget. The final column shows the current approved amount for each account divided by the number of housing units and by 12 months to show the amount per unit per month (PUM). The chart does not show a draft budget for the coming fiscal year as that will typically be developed in the final month of the fiscal year.

The budget format and accounts are mandated by the Department of Housing and Community Development (DHCD). For a better understanding of the accounts and discussion of special situations see the notes following the budget tables and the "Definitions of Accounts" at the end of this section.

The LHA maintains a consolidated budget (400-1) for all state-aided 667 (Elderly), 200 (family), and 705 (scattered site family) developments owned by the LHA. It does not maintain separate budgets for each development.

### LHA Comments

Approved - REF # 30602400-1

### Annual Plan 2023 Annual Operating Budget

#### **Operating Reserve**

The LHA's operating reserve is the amount of funds that an LHA sets aside to sustain itself during lean years, or to remedy urgent health and safety concern or address deferred maintenance items. In addition, while DHCD approves a fixed non-utility operating budget level for every LHA (called the Allowable Non-Utility Expense Level, or ANUEL), LHAs can propose a budget that exceeds that level, with the additional cost to be funded from the Operating Reserve, as long as the reserve will still remain above the minimum threshold set by DHCD.

DHCD defines a full (100%) Operating Reserve (OR) amount to be equal to one-half of the previous year's operating expenses and requires LHAs to maintain a minimum OR of 35% of this amount to cover any unplanned but urgent needs that may arise during the year and that can't be funded by the operating budget. If the reserve is between 20% and 35% of the full level, the LHA must obtain prior written approval from DHCD to spend reserve funds, unless the expense is to resolve a health and safety issue. If the reserve is below the 20% level, the LHA can only spend OR funds on health and safety issues. In both cases, the LHA should address the health and safety issue immediately but must retroactively inform DHCD and obtain its approval.

The West Bridgewater Housing Authority operating reserve at the end of fiscal year 2021 was \$35,035.00, which is 24.2% of the full reserve amount defined above.

Г

### Annual Plan 2023 Annual Operating Budget

	Consolidated Budget (400-1) for all state-aided 667 (Elderly), 200 (family), and 705 (scattered site family) developments owned by West Bridgewater Housing Authority.						
REVENUE		owned by west b		ing Authonity.			
						2022	
		2021	2021 Actual	2022	% Change	Dollars	
		Approved	Amounts	Approved	from 2021	Budgeted	
Account		Revenue	Received	Revenue	Actual to	per Unit per	
Number	Account Class	Budget		Budget	2022 Budget	Month	
3110	Shelter Rent - Tenants	\$234,292.00	\$238,591.00	\$237,996.00	-0.2%	\$413.19	
3111	Shelter Rent - Tenants -	\$0.00	\$0.00	\$0.00	0%	\$0.00	
	Fraud/Retroactive						
3115	Shelter Rent - Federal Section 8	\$0.00	\$0.00	\$0.00	0%	\$0.00	
3190	Nondwelling Rentals	\$0.00	\$0.00	\$0.00	0%	\$0.00	
3400	Administrative Fee - MRVP	\$0.00	\$0.00	\$0.00	0%	\$0.00	
3610	Interest on Investments - Unrestricted	\$200.00	\$86.00	\$100.00	16.3%	\$0.17	
3611	Interest on Investments - Restricted	\$0.00	\$0.00	\$0.00	0%	\$0.00	
3690	Other Revenue	\$1,500.00	\$1,617.00	\$1,600.00	-1.1%	\$2.78	
3691	Other Revenue - Retained	\$2,500.00	\$2,488.00	\$20,000.00	703.9%	\$34.72	
3692	Other Revenue - Operating Reserves	\$0.00	\$0.00	\$0.00	0%	\$0.00	
3693	Other Revenue - Energy Net Meter	\$0.00	\$0.00	\$0.00	0%	\$0.00	
3801	Operating Subsidy - DHCD (4001)	\$48,573.00	\$40,246.00	\$48,454.00	20.4%	\$84.12	
3802	Operating Subsidy - MRVP Landlords	\$0.00	\$0.00	\$0.00	0%	\$0.00	
3803	Restricted Grants Received	\$0.00	\$0.00	\$0.00	0%	\$0.00	
3920	Gain/Loss From Sale/Disp. of Prop.	\$0.00	\$0.00	\$0.00	0%	\$0.00	
3000	TOTAL REVENUE	\$287,065.00	\$283,028.00	\$308,150.00	8.9%	\$534.98	

## Annual Plan 2023 Annual Operating Budget

Consolidated Budget (400-1) for all state-aided 667 (Elderly), 200 (family), and 705 (scattered site family) developments
owned by West Bridgewater Housing Authority.

EXPENSES						
Account Number	Account Class	2021 Approved Expense Budget	2021 Actual Amounts Spent	2022 Approved Expense Budget	% Change from 2021 Actual to 2022 Budget.	2022 Dollars Budgeted per Unit per Month
4110	Administrative Salaries	\$30,915.00	\$31,064.00	\$30,915.00	-0.5%	\$53.67
4120	Compensated Absences	\$0.00	\$4,922.00	\$0.00	-100%	\$0.00
4130	Legal	\$0.00	\$0.00	\$2,000.00	100%	\$3.47
4140	Members Compensation	\$0.00	\$0.00	\$0.00	0%	\$0.00
4150	Travel & Related Expenses	\$100.00	\$0.00	\$100.00	100%	\$0.17
4170	Accounting Services	\$5,880.00	\$5,440.00	\$5,880.00	8.1%	\$10.21
4171	Audit Costs	\$3,150.00	\$3,150.00	\$3,150.00	0%	\$5.47
4180	Penalties & Interest	\$0.00	\$0.00	\$0.00	0%	\$0.00
4190	Administrative Other	\$12,429.00	\$13,662.00	\$13,810.00	1.1%	\$23.98
4191	Tenant Organization	\$0.00	\$0.00	\$0.00	0%	\$0.00
4100	TOTAL ADMINISTRATION	\$52,474.00	\$58,238.00	\$55,855.00	-4.1%	\$96.97
4310	Water	\$4,839.00	\$6,366.00	\$6,493.00	2%	\$11.27
4320	Electricity	\$88,628.00	\$84,521.00	\$88,747.00	5%	\$154.07
4330	Gas	\$0.00	\$0.00	\$0.00	0%	\$0.00
4340	Fuel	\$0.00	\$0.00	\$0.00	0%	\$0.00
4360	Net Meter Utility Debit/Energy Conservation	\$0.00	\$0.00	\$0.00	0%	\$0.00
4390	Other	\$2,700.00	\$2,025.00	\$2,700.00	33.3%	\$4.69
4391	Solar Operator Costs	\$0.00	\$0.00	\$0.00	0%	\$0.00
4392	Net Meter Utility Credit (Negative Amount)	\$0.00				
4300	TOTAL UTILITIES	\$96,167.00	\$92,912.00	\$97,940.00	5.4%	\$170.03

### Annual Plan 2023 Annual Operating Budget

	Consolidated Budget (400-1) for all state-aided 667 (Elderly), 200 (family), and 705 (scattered site family) developments					
	owned by West Bridgewater Housing Authority.					
EXPENSES	S					
		2021	2021 Actual	2022	% Change	2022 Dollars
		Approved	Amounts	Approved	from 2021	Budgeted per
Account		Expense	Spent	Expense	Actual to	Unit per
Number	Account Class	Budget		Budget	2022 Budget	Month
4410	Maintenance Labor	\$58,781.00	\$60,316.00	\$62,483.00	3.6%	\$108.48
4420	Materials & Supplies	\$3,425.00	\$2,943.00	\$3,450.00	17.2%	\$5.99
4430	Contract Costs	\$6,200.00	\$5,377.00	\$10,122.00	88.2%	\$17.57
4400	TOTAL MAINTENANCE	\$68,406.00	\$68,636.00	\$76,055.00	10.8%	\$132.04
4510	Insurance	\$10,359.00	\$10,805.00	\$10,933.00	1.2%	\$18.98
4520	Payment in Lieu of Taxes	\$0.00	\$0.00	\$0.00	0%	\$0.00
4540	Employee Benefits	\$41,501.00	\$40,660.00	\$45,207.00	11.2%	\$78.48
4541	Employee Benefits - GASB 45	\$0.00	\$-1,044.00	\$0.00	-100%	\$0.00
4542	Pension Expense - GASB 68	\$0.00	\$-3,064.00	\$0.00	-100%	\$0.00
4570	Collection Loss	\$0.00	\$0.00	\$0.00	0%	\$0.00
4571	Collection Loss - Fraud/Retroactive	\$0.00	\$0.00	\$0.00	0%	\$0.00
4580	Interest Expense	\$0.00	\$0.00	\$0.00	0%	\$0.00
4590	Other General Expense	\$0.00	\$0.00	\$0.00	0%	\$0.00
4500	TOTAL GENERAL EXPENSES	\$51,860.00	\$47,357.00	\$56,140.00	18.5%	\$97.47
4610	Extraordinary Maintenance	\$10,408.00	\$12,461.00	\$5,160.00	-58.6%	\$8.96
4611	Equipment Purchases - Non	\$5,903.00	\$6,099.00	\$1,000.00	-83.6%	\$1.74
	Capitalized					
4612	Restricted Reserve Expenditures	\$0.00	\$0.00	\$0.00	0%	\$0.00
4715	Housing Assistance Payments	\$0.00	\$0.00	\$0.00	0%	\$0.00
4801	Depreciation Expense	\$0.00	\$26,128.00	\$0.00	-100%	\$0.0
4600	TOTAL OTHER EXPENSES	\$16,311.00	\$44,688.00	\$6,160.00	-86.2%	\$10.69
4000	TOTAL EXPENSES	\$285,218.00	\$311,831.00	\$292,150.00	-6.3%	\$507.20

	Consolidated Budget (400-1) for all state-aided 667 (Elderly), 200 (family), and 705 (scattered site family) developments								
	owned by West Bridgewater Housing Authority.								
SUMMARY	SUMMARY								
		2021	2021 Actual	2022	% Change from 2021	2022 Dollars Budgeted			
Account Number	Account Class	Approved Budget	Amounts	Approved Budget	Actual to 2022 Budget	per Unit per Month			
3000	TOTAL REVENUE	\$287,065.00	\$283,028.00	\$308,150.00	8.9%	\$534.98			
4000	TOTAL EXPENSES	\$285,218.00	\$311,831.00	\$292,150.00	-6.3%	\$507.20			
2700	NET INCOME (DEFICIT)	\$1,847.00	\$-28,803.00	\$16,000.00	-155.5%	\$27.78			
7520	Replacements of Equip Capitalized	\$0.00	\$0.00	\$0.00	0%	\$0.00			
7540	Betterments & Additions - Capitalized	\$0.00	\$0.00	\$0.00	0%	\$0.00			
7500	TOTAL NONOPERATING EXPENDITURES	\$0.00	\$0.00	\$0.00	0%	\$0.00			
7600	EXCESS REVENUE OVER EXPENSES	\$1,847.00	\$-28,803.00	\$16,000.00	-155.5%	\$27.78			

#### **DHCD Review Comment**

DHCD staff have reviewed the LHA's comments addressing the budget information and have the following comments:

LHA commented the budget was approved.

#### **Explanation of Budget Accounts**

The following explains how each of the line items is to be prepared.

<u>3110:</u> Shelter Rent: The shelter rent projection should be based on the current rent roll plus anticipated changes expected from annual rent re-determinations or as a result of regulatory amendments.

<u>3111: Shelter Rent – Tenants - Fraud/Retroactive</u>: This account should be used for the reporting of total rent receipts from residents due to unreported income. These are often called fraud or retroactive balances. In cases where deficit LHAs discover, pursue cases, and have entered into a written fraud/retroactive repayment agreement with a present or former tenant who did not report income, the LHA will be allowed to retain two-thirds of the funds recovered. One third of the total dollar amount recovered should be included in the LHA's quarterly or year-end Operating Statement as Shelter Rent, account #3111, and two-thirds of this total dollar amount should be included in Other Revenue-Retained, account #3691.

<u>3115:</u> Shelter Rent - Section 8: This account applies only to those developments receiving support through the federal government's Housing and Urban Development (HUD) Section 8 New Construction and/or Substantial Rehab Programs.

<u>3190: Non-Dwelling Rental:</u> This account should be credited with the rents, other than tenants rents reported in line 3110 and 3115, including charges for utilities and equipment, billed to lessees of non-dwelling facilities as well as apartments rented for non-dwelling purposes, such as social service programs.

<u>3400: Administrative Fee- MRVP/AHVP</u>: This account should be credited with Administrative Fees to be received for the MRVP/AHVP Program. The MRVP/AHVP administrative fee is \$50.00 per unit per month, as of July 1, 2020.

<u>3610:</u> Interest on Investments – Unrestricted: This account should be credited with interest earned on unrestricted administrative fund investments.

<u>3611:</u> Interest on Investments – Restricted: This account should be credited with interest earned on restricted administrative fund investments. For example, an LHA may receive a grant whose use is restricted to a specific purpose, and the interest income earned on that grant may also be restricted to the same purpose.

<u>3690:</u> Other Operating Revenues: This account should be credited with income from the operation of the project that cannot be otherwise classified. Income credits to this account include, but are not limited to, penalties for delinquent payments, rental of equipment, charges for use of community space, charges to other projects or programs for the use of central office management and maintenance space, commissions and profits from vending machines, including washing machines, and certain charges to residents for additional services, materials, and/or repairs of damage caused by neglect or abuse in accordance with the Department's regulations on lease provisions.

<u>3691: Other Revenue – Retained</u>: This account should be credited with certain miscellaneous revenue to be <u>retained</u> by the LHA, and which is not used to reduce the amount of operating subsidy the LHA is due. The most common examples for this account is receipts for the rental of roof antennas to cell phone providers and net meter credits earned on electricity bills from Net Meter Power Purchase Agreements (PPA's). Generally, surplus LHAs may retain 100% of these savings and deficit LHAs may retain 25% of the savings, with

the 75% balance used to offset its need for operating subsidy. However, for the period 7/1/16 through 6/30/20, all deficit LHAs may keep 100% of the net meter credit savings, while they can keep 50% effective 7/1/2020.

<u>3692: Other Revenue - Operating Reserves:</u> This account should be credited with funds that LHAs plan to utilize from their operating reserve accounts in excess of the Allowable Non-Utility Expense Level (ANUEL). To be approvable, LHA must maintain the DHCD prescribed operating reserve minimum level after deducting the amount budgeted. The only exception to this is when the expenses are for health and safety issues.

<u>3693: Other Revenue – Net Meter:</u> This account should normally be credited with 75% of the total net meter credit savings realized by a deficit LHA, while surplus LHAs with net meter credit savings would enter \$0 here. Savings are calculated as the value of the net meter credits appearing on the LHA's electric bills (or, in some cases, paid in cash to the LHA by their utility company), minus the cost of the payments made to the solar power developer under their Power Purchase Agreement (PPA). Deficit LHAs normally may retain 25% of the savings. That amount should be included as Other Revenue – Retained on line #3691. However, please note that for the period 7/1/16 through 6/30/20 all LHAs may retain 100% of their total net meter credit savings, and should report those savings as Other Revenue – Retained on line #3691. LHAs can keep 50% of savings effective 7/1/2020.

<u>3801:</u> Operating Subsidy – DHCD (400-1): This account represents all state-funded operating subsidy to be received and or to be earned for the fiscal year. At the end of each fiscal year, this account will be adjusted in the operating statement to equal the actual subsidy earned by the LHA.

#### <u>3802: Operating Subsidy – MRVP/AHVP Landlords:</u>

The credit balance in this account represents the anticipated total receipts from DHCD during the fiscal year for housing assistance payments to landlords. At the end of each fiscal year this account will be adjusted to equal the actual subsidy earned.

<u>3920:</u> Gain/Loss from Sale or Disposition of Property (Capitalized or Non-Capitalized): The debit or credit balance of this account represents the following items: a) Cash proceeds from the sale of property that was either: 1) non-capitalized; or 2) capitalized and has been fully depreciated, and b) Realized gain or loss from the sale or disposition of capitalized properly that has not been fully depreciated.

<u>4110:</u> Administrative Salaries: This account should be charged with the gross salaries of LHA personnel engaged in administrative duties and in the supervision, planning, and direction of maintenance activities and operating services during the operations period. It should include the salaries of the executive director, assistant executive director, accountants, accounting clerks, clerks, secretaries, project managers, management aides, purchasing agents, engineers, draftsmen, maintenance superintendents, and all other employees assigned to administrative duties.

<u>4120: Compensated Absences:</u> The debit balance in this account represents the actual cost incurred during the fiscal year for vacation, paid holidays, vested sick leave and earned compensatory time. This account includes both the direct compensated absences cost and associated employer payroll expenses (employment taxes, pension cost, etc.).

<u>4130: Legal Expense:</u> This account should be charged with retainers and fees paid to attorneys for legal services relating to the operation of the projects.

<u>4140: Compensation to Authority Members:</u> A local authority may compensate its members for performance of their duties and such other services as they may render to the authority in connection with its Chapter 200 development(s). Compensation for any other program is not authorized. Because of this, LHAs must base such compensation only on the actual rent receipts for these developments plus a prorated share of other operating receipts of funds on a per unit basis. The precise amount that members may be compensated is defined by statute to a maximum of \$40 per member per day, and \$50 for the chairperson per day. The total of all compensation to all board members is not to exceed two percent (2%) of actual gross income of Chapter 200 developments in any given year, consistent with the approved budget amount. In no case shall the payment of compensation exceed \$12,500 annually for the chairperson, or \$10,000 for any member other than the chairperson. Please note the statute requires the member to perform housing authority business in order to receive compensation.

<u>4150:</u> Travel and Related Expense: Legitimate travel expenses incurred by board members and staff in the discharge of their duties for any **state-aided program** are reimbursable from this account, as consistent with Department policy.

<u>4170: Contractual Accounting Services:</u> Fees for accounting services that are provided routinely and are contracted for on an annual basis. Only accounting services performed on a contractual basis (fee accountant) should be included in this item. Full or part-time LHA accounting staff that provides routine accounting services should be included in Account 4110, Administrative Salaries.

<u>4171:</u> Audit Costs: This account includes the state program's prorated share of audit fees paid to an Independent Public Accountant (IPA). The procurement of an IPA is necessary to satisfy the Federal Government's audit requirements. Costs for these services should be shared with all state and federal programs of LHA. Audit costs are to be absorbed within the ANUEL. The new Agreed Upon procedures (AUP) audit costs for state-assisted public housing programs should also be included in this account.

<u>4180:</u> <u>Penalties and Interest:</u> Any expenses incurred from penalties, fees, and interest paid on delinquent accounts shall be included in this line item.

<u>4190: Administrative Other</u>: This account is provided for recording the cost of administrative items for which no specific amount is prescribed in this 4100 group of accounts. It includes, but is not limited to, the cost of such items as: reports and accounting forms; stationery and other office supplies; postage; telephone services; messenger service; rental of office space; advertising for bids; publications; membership dues; collection agency & court costs, training costs; management fees, and fiscal agent fees.

<u>4191: Tenant Organization: LTO Funding by the LHA</u>. Upon request the LHA shall fund all LTOs in a city or town at the annual rate of \$6.00 per state-aided public housing unit occupied or available for occupancy by residents represented by such LTO(s) or an annual total of \$500.00 prorated among all such LTO(s), whichever is more. For more information on the creation and funding of LTOs see 760 CMR 6.09.

Authorities which operate computer learning centers, which are funded by the state consolidated budget or by other sources (which are typically recorded in line #3691 as "Other Revenue Retained", should budget the cost of the centers on this line.

<u>4310: Water:</u> This account should be charged with the cost of water and sewer charges purchased for all purposes.

<u>4320: Electricity</u>: This account should be charged with the total cost of electricity purchased for all purposes. Many LHAs have entered into Net Meter Credit Power Purchase Agreements (PPA's). In these deals, an LHA executes a contract with a solar power developer who constructs and owns an off- site solar electricitygenerating site. In exchange for contracting to purchase a percentage of the solar power produced, the LHA receives a credit on its utility electric bill for each KWH purchased or in some cases receives a direct cash payment from their utility company. Please ensure that the amount charged to this account is the total cost of electricity BEFORE any reductions due to the receipt of net meter credits.

<u>4330: Gas:</u> This account should be charged with the cost of gas (natural, artificial, or liquefied) purchased for all purposes.

<u>4340:</u> Fuel: This account should be charged with the cost of coal, fuel oil, steam purchased, and any other fuels (except electricity and gas) used in connection with Local Housing Authority operation of plants for the heating of space or water supplied to tenants as a part of rent.

<u>4360: Net Meter Utility Debit/Energy Conservation:</u> This account is to be charged with costs incurred for energy conservation measures.

<u>4390:</u> Other Utilities: This account should be charged with the cost of utilities which are not provided for in accounts 4310 through 4360. In addition, for all quarterly or year-end operating statements 9/30/20 or later, and all budgets 6/30/21 or later, please use this line to record the total net meter credits earned as reported in Line 4392, MINUS the Solar Operator Costs reported in Line 4391, with the result expressed as a positive number. For example, if you reported -\$20,000 in Net Meter Utility Credits in Line 4392 and \$15,000 in Solar Operator Costs in Line 4391, you would subtract the \$15,000 reported on Line 4391 from the -\$20,000 reported on Line 4392, and post the remainder of \$5,000 on Line 4360, as a positive number. This number essentially represents the "net" savings the LHA earned from its net meter credit contract.

<u>4391: Solar Operator Costs:</u> Many LHAs have entered into Net Meter Credit Power Purchase Agreements (PPA's). In these deals, an LHA executes a contract with a solar power developer who constructs and owns an off-site solar electricity-generating site. The LHA makes regular (usually monthly) payments to the developer for its contracted share of the solar electricity produced by the site. Those payments should be entered in this account.

<u>4392: Net Meter Utility Credit (Negative Amount):</u> As noted in account #4391 above, many LHAs have executed Net Meter Credit Power Purchase Agreements (PPA's). In exchange for contracting to purchase a percentage of the solar power produced, the LHA receives a credit on its utility electric bill for each KWH purchased from the developer, which reduces the balance on its electric bill, or, in some cases, the credits are paid in cash to the LHA by the utility company. The total gross amount of the net meter credits that appear on the LHA's utility bills should be carried in this account and entered as a negative number. In cases where credits are paid in cash to the Host LHA, the net balance after paying out the amounts due the participating housing authorities, should also be carried in this account and entered as a negative number.

<u>4410:</u> Maintenance Labor: This account should be charged with the gross salaries and wages, or applicable portions thereof, for LHA personnel engaged in the routine maintenance of the project.

<u>4420:</u> <u>Materials & Supplies</u>: This account should be charged with the cost of materials, supplies, and expendable equipment used in connection with the routine maintenance of the project. This includes the operation and maintenance of automotive and other movable equipment, and the cost of materials, supplies, and expendable equipment used in connection with operating services such as janitorial services, elevator services, extermination of rodents and household pests, and rubbish and garbage collection.

<u>4430: Contract Costs:</u> This account should be charged with contract costs (i.e. the cost of services for labor, materials, and supplies furnished by a firm or by persons other than Local Authority employees) incurred in connection with the routine maintenance of the project, including the maintenance of automotive and other movable equipment. This account should also be charged with contract costs incurred in connection with such operating services as janitorial services, fire alarm and elevator service, extermination of rodents and household pests, rubbish and garbage collection, snow removal, landscape services, oil burner maintenance, etc.

<u>4510:</u> Insurance: Includes the total amount of premiums charged all forms of insurance. Fire and extended coverage, crime, and general liability are handled by DHCD on a statewide basis. All other necessary insurance policies include: Workers' Compensation, boiler, vehicle liability and owner, etc.

#### 4520: Payments in Lieu of Taxes:

This account should be charged with all payments in lieu of taxes accruing to a municipality or other local taxing body.

<u>4540:</u> Employee Benefits: This account should be charged with local housing authority contributions to employee benefit plans such as pension, retirement, and health and welfare plans. It should also be charged with administrative expenses paid to the State or other public agencies in connection with a retirement plan, if such payment is required by State Law, and with Trustee's fees paid in connection with a private retirement plan, if such payment is required under the retirement plan contract.

Employee benefits are based upon a given percentage of the total payroll; therefore, the total amount approved in this account will be based on the approved budgeted salaries representing the state's fair share.

<u>4541: Employee Benefits - GASB 45: This line covers "</u>Other Post-Employment Benefits" (OPEB). Of the total benefits offered by employers to attract and retain qualified employees, some benefits, including salaries and active-employee healthcare are taken while the employees are in active service, whereas other benefits, including post-employment healthcare and other OPEB are taken after the employees' services have ended. Nevertheless, both types of benefits constitute compensation for employee services. In accordance with required accounting practices, this amount is not projected in the budget (and is therefore blank) but the estimated future costs of this item is carried in the operating statement.

<u>4542: Pension Expense – GASB 68:</u> The primary objective of GASB 68 Statement is to improve accounting and financial reporting for pension costs. It also improves information provided by state and local governmental employers about financial support for pensions that is provided by other entities. As with account 4541 above, in accordance with required accounting practices, this amount is not projected in the budget (and is therefore blank) but the estimated future costs of this item is carried in the operating statement.

<u>4570:</u> Collection Loss: The balance in this account represents the estimated expense to cover unexpected losses for tenant rents. Note: Do not include losses from fraud/retroactive balances here. Report them in Account 4571 – Collection Loss – Fraud/Retroactive.

<u>4571: Collection Loss – Fraud/Retroactive:</u> The balance in this account represents the estimated expense to cover unexpected losses for tenant rents due to unreported income, i.e. fraud/retroactive balances.

<u>4580:</u> Interest Expense: The debit balance in this account represents the interest expense paid and accrued on loans and notes payable. This debt can be from operating borrowings or capital borrowings.

<u>4590:</u> Other General Expense: This account represents the cost of all items of general expenses for which no specific account is prescribed in the general group of accounts.

<u>4610:</u> Extraordinary Maintenance – Non-Capitalized: This account should be debited with all *costs* (labor, materials and supplies, expendable equipment (such as many tools or routine repair parts), and contract work) of repairs, replacements (but not replacements of non-expendable equipment), and rehabilitation of such a substantial nature that the work is clearly not a part of the routine maintenance and operating program. The items charged to this account should not increase the useful life or value of the asset being repaired. These items are not capitalized and are not added as an increase to fixed assets at the time of completion. Nor are these items depreciated. An example of this would be scheduled repainting of apartments.

<u>4611: Equipment Purchases – Non-Capitalized:</u> This account should be debited with the costs of equipment that does not meet the LHA's criteria for capitalization. Because these items are being expended when paid, they should not be categorized as a fixed asset and therefore will not be depreciated. These items include stoves, refrigerators, small tools, most computers and software, etc.

The budget is a planning tool and as our portfolio ages it is essential that LHAs evaluate their properties annually and plan for extraordinary maintenance. To that end DHCD very strongly recommends that for all 400-1 operating budgets, depending on the age of the portfolio and condition, LHAs spend between \$100 and \$500 a year per unit in Extraordinary Maintenance, Equipment Purchases, Replacement of Equipment, and Betterments & Additions to ensure that the aging public housing stock is preserved.

<u>4715:</u> Housing Assistance Payments: This account should be debited with all housing assistance payments paid to landlords for the MRVP program on a monthly basis.

<u>4801: Depreciation Expense:</u> This account should be debited with annual fixed asset depreciation expenses as determined by the LHA's capitalization policy.

<u>7520: Replacement of Equipment – Capitalized:</u> This account should be debited with the acquisition cost (only the net cash amount) of non-expendable equipment purchased as a replacement of equipment of substantially the same kind. These items, such as vehicles, computers, or furniture, meet the LHA's criteria for capitalization and will also be added to fixed assets and therefore depreciated over the useful life.

<u>7540: Betterments & Additions – Capitalized:</u> This account should be debited with the acquisition cost (only the net cash amount) of non-expendable equipment and major non-routine repairs that are classified as a betterment or addition. These items meet the LHA's criteria for capitalization and will also be added to fixed

assets and therefore depreciated over the useful life of the asset. Examples are: major roof replacement, structural repairs such as siding, or major paving work.

In accordance with GAAP accounting, inventory purchases (Replacement of Equipment and Betterments & Additions) are distinguished between capitalized and non-capitalized items. Any inventory or equipment purchase greater than \$5,000 is required by DHCD to be capitalized, inventoried and depreciated. Any inventory or equipment purchase costing \$1,000 to \$4,999 should be inventoried by LHA staff for control purposes only but is not subject to capitalization or depreciation, it is, however, required to be expensed when the items are paid for. An LHA's inventory listing should include both capitalized and non-capitalized items of \$1,000 and more, as well as all refrigerators and stoves of any value. All items that appear on the inventory listing should be tagged with a unique identification number, and all refrigerators and stoves (regardless of value) should be tagged. LHAs may adopt a capitalization policy that capitalizes inventory purchases at a lesser amount than the \$5,000 requirement (i.e. \$1,000 - \$4,999); however, no capitalization policy can have an amount higher than \$5,000. Any inventory or equipment purchases costing \$0 to \$999 are to be expensed when paid for.

## Narrative Responses to the Performance Management Review (PMR) Findings

PMRs are conducted for most LHAs on a biennial basis. This year there is no PMR record for this Housing Authority.

# Explanation of PMR Criteria Ratings

CRITERION	DESCRIPTION
Management	
Occupancy Rate	<ul> <li>The rating is calculated using the following formula: (Total Number of Occupied units on Monthly Report divided by (Total Number of Units Minus Units that Received a Waiver Minus Number of Units Vacant less than 30 days on Monthly Report)</li> <li>"No Findings": Occupancy Rate is at or above 98%</li> <li>Operational Guidance: Occupancy rate is at 95% up to 97.9%</li> <li>Corrective Action: Adjusted occupancy rate is less than 95%</li> </ul>
Tenant Accounts Receivable (TAR)	<ul> <li>This criterion calculates the percentage of uncollected rent and related charges owed by starting with the amount reported by the LHA, as uncollected balances for the TAR (Account 1122 from the Balance Sheet) minus Normal Repayment Agreements* divided by Shelter (Tenant) Rent (account 3110 from the Operating Statement)</li> <li>"No Findings" : At or below 2%</li> <li>"Operational Guidance": More than 2% , but less than 5%</li> <li>"Corrective Action": 5% or more</li> </ul>
Certifications and Reporting Submissions	<ul> <li>Housing authorities are required to submit 4 quarterly vacancy certifications by end of the month following quarter end; 4 quarterly operating statements and 4 Tenant Accounts Receivable (TAR) reports within 60 days of quarter end.</li> <li>"No Findings": At least 11 of the required 12 reports were submitted and at least 9 were submitted on time.</li> <li>"Operational Guidance": Less than 11 of the required 12 reports were submitted and/or less than 9 were submitted on time.</li> </ul>
Board Member Training	<ul> <li>Percentage of board members that have completed the mandatory online board member training.</li> <li>"No Findings": 80% or more completed training</li> <li>"Operational Guidance": 60-79.9% completed training</li> <li>"Corrective Action": &lt;60 % completed training</li> </ul>
Annual Plan (AP) Submitted	<ul> <li>Housing authorities are required to submit an annual plan every year.</li> <li>"No Findings" =Submitted on time</li> <li>"Operational Guidance" =Up to 45 days late</li> <li>"Corrective Action" =More than 45 days late</li> </ul>

CRITERION	DESCRIPTION
Financial	
Adjusted Net Income	The Adjusted Net Income criterion calculation starts with an LHA's Net Income and subtracts Depreciation, GASB 45 (Retirement Costs), GASB 68 (Retirement Costs), Extraordinary Maintenance (maintenance expense outside of routine/ordinary expenses), and Equipment Purchases – Non Capitalized. This Adjusted Net Income amount is then divided by the Total Expenses of the LHA. If this Adjusted Net Income amount is positive, it means underspending and if it is negative it means overspending. Underspending Rating: • "No Findings" : 0 to 9.9% • "Operational Guidance": 10 to 14.9% • "Corrective Action": 15% or higher Overspending Rating: • "No Findings" : 0 to -4.9% • "Operational Guidance": -5% to -9.9% • "Corrective Action": -10% or below
Operating Reserves	<ul> <li>Current Operating Reserve as a percentage of total maximum reserve level. Appropriate reserve level is buffer against any unforeseen events or expenditures.</li> <li>"No Findings" :35%+ of maximum operating reserve</li> <li>"Operational Guidance": 20% to 34.9% of maximum operating reserve</li> <li>"Corrective Action": &lt;20% of maximum operating reserve</li> </ul>
Capital Planning	
Capital Spending	<ul> <li>Under the Formula Funding Program (FF), authorities receive undesignated funds to spend on projects in their Capital Improvement Plan. They are rated on the percentage of available funds they have spent over a three-year period</li> <li>"No Findings" = at least 80%</li> <li>"Operational Guidance" = At least 50%</li> <li>"Corrective Action" = Less than 50%</li> </ul>

CRITERION	DESCRIPTION
Health & Safety	
Health & safety violations	DHCD has observed conditions at the LHA's developments and reported health and safety violations. The LHA has certified the number of corrected violations in each category.
Facility Management	
- Inspections Unit Inspections Conducted	<ul> <li>Housing authorities are required to conduct inspections of all their occupied units at least once a year</li> <li>"No Findings": 100 % of sampled units had inspections conducted once during the year</li> <li>"Corrective Action": Fewer than 100% of sample units were inspected during the year</li> </ul>
Inspections Report	<ul> <li>Housing authorities are required to note all of the deficiencies found during inspections</li> <li>"No Findings": 100 % of deficiencies are noted on inspection report</li> <li>"Corrective Action": Fewer than 100% of deficiencies are noted in inspection report</li> </ul>
Inspection Work Order	<ul> <li>Housing authorities are required to generate work orders for all deficiencies noted during inspections</li> <li>"No Findings": 100 % of deficiencies noted on inspection reports generated work orders</li> <li>"Corrective Action": Fewer than 100% of deficiencies noted on inspection reports generated work orders</li> </ul>
Work Order System	<ul> <li>Work order system identifies, tracks, and can produce reports for inspection work orders.</li> <li>"No Findings": Inspection work orders are identified, tracked, and reportable</li> <li>"Operational Guidance": Inspection work orders are not identified, and/or tracked, and/or reportable</li> </ul>
Inspections Work Orders Completed	<ul> <li>Inspection work orders were completed within 30 calendar days from the date of inspection, OR if cannot be completed within 30 calendar days, are added to the Deferred Maintenance Plan or included in the Capital Improvement Plan in the case of qualifying capital repairs (unless health/safety issue).</li> <li>"No Findings": Sampled inspection work orders were completed within 30 days of inspection date or added to deferred maintenance plan and/or CIP</li> <li>"Operational Guidance": Sampled inspection work orders were completed within 31 to 45 calendar days of inspection date and not added to deferred maintenance plan or CIP</li> <li>"Corrective Action": Sampled inspection work orders were completed in over 45 calendar days of inspection date</li> </ul>

CRITERION	DESCRIPTION
Facility Management – Work Order System	
Emergency Work Orders Properly Defined	<ul> <li>Emergency work orders should be defined per <u>Property Management Guide</u>, identified, tracked, reportable.</li> <li>"No Findings": Emergency work orders defined per <u>Property Management Guide</u>, identified, tracked, reportable</li> <li>"Operational Guidance": Emergency work orders are not defined per <u>Property Management Guide</u>, and/or identified, and/or tracked, and/or reportable</li> </ul>
Emergency Work Orders Initiation	<ul> <li>Emergency work orders should be initiated within 24 to 48 hours.</li> <li>"No Findings": Emergency work orders initiated within 24-48 hours</li> <li>"Corrective Action": Emergency work orders not initiated within 24-48 hours</li> </ul>
Vacancy Work Orders	<ul> <li>Vacancy work orders should be identified, tracked and reportable.</li> <li>"No Findings": Vacancy work orders identified, tracked AND reportable</li> <li>"Corrective Action": Vacancy work orders are not identified, and/or tracked, and/or reportable</li> </ul>
Vacancy Work Orders Completed	<ul> <li>Vacancy work orders should be completed within 30 calendar days or if not completed within that timeframe, LHA has a waiver.</li> <li>"No Findings": Vacancy work orders are completed within 30 calendar days or if not completed within timeframe, LHA has a waiver</li> <li>"Operational Guidance": Vacancy work orders completed within 31-60 calendar days</li> <li>"Corrective Action": Vacancy work orders completed 61+ calendar days</li> </ul>
Preventive Maintenance Program	<ul> <li>Housing authorities are required to maintain a comprehensive preventive maintenance program in which preventive work orders are identified, tracked, and reportable.</li> <li>"No Findings": A comprehensive preventive maintenance program exists and work orders are identified, tracked and reportable</li> <li>"Corrective Action": A comprehensive preventive maintenance program does not exist OR work orders are not identified and/or tracked and/or reportable</li> </ul>
Routine Work Orders	<ul> <li>Routine work orders should be identified, tracked, reportable and completed regularly.</li> <li>"No Findings": Routine work orders identified, tracked, reportable and completed regularly</li> <li>"Operational Guidance": Routine work orders are not identified, and/or tracked and/or reportable, and/or completed regularly</li> </ul>

CRITERION	DESCRIPTION			
Requested Work	Requested work orders should be identified, tracked and reportable.			
Orders	<ul> <li>"No Findings": Requested work orders identified, tracked, reportable and completed regularly</li> </ul>			
	<ul> <li>"Operational Guidance": Requested work orders are not identified and/or tracked and/or reportable, and or completed regularly</li> </ul>			
Requested Work	Requested work orders should be completed in 14 calendar days from the			
Orders Completion	<ul> <li>date of tenant request or if not completed within that timeframe (and not a health or safety issue), the task should be added and completed in a timely manner as a part of the Deferred Maintenance Plan and/or CIP.</li> <li>"No Findings": Requested work orders are completed within 14 calendar days of tenant request OR added to deferred maintenance plan and/or CIP</li> <li>"Operational Guidance": Requested work orders are completed within 15-30 calendar days from the date of tenant request</li> <li>"Corrective Action": Requested work orders are completed in over 30 calendar days from the date of tenant request OR not completed</li> </ul>			
Emergency Response System	<ul> <li>Housing authorities should have a 24 Hour Emergency Response System and distribute Emergency Definition to Residents, Staff, and Answering Service (if applicable).</li> <li>"No Findings": A 24-hour system for responding to emergencies exists AND definitions of emergencies have been distributed to staff, residents and answering service, if applicable</li> <li>"Operational Guidance": System exists, but no definition has been distributed</li> <li>"Corrective Action": Neither a system nor distributed definitions exist</li> </ul>			

# **Policies**

The following policies are currently in force at the West Bridgewater Housing Authority:

Policy	Last Ratified by Board Vote	Notes
*Rent Collection Policy	01/14/2015	
*Personnel Policy	09/14/2021	
*Capitalization Policy	10/19/2021	
*Procurement Policy	10/19/2021	
*Grievance Policy	02/09/2021	
Investment Policy	01/14/2015	
Smoking Policy	11/12/2013	
Other – Define in the 'Notes' column	01/14/2017	Wage Match Policy
Other – Define in the 'Notes' column	01/14/2015	Remote Participation Policy
Credit/Debit Card Policy	01/14/2015	
Other – Define in the 'Notes' column	07/13/2021	Air Conditioner Policy
Other – Define in the 'Notes' column	01/14/2015	Check Signing Policy
Criminal Offender Records Information (CORI) Policy	07/11/2012	
Other – Define in the 'Notes' column	04/14/1999	Over Turn Policy
Other – Define in the 'Notes' column	09/10/2015	Outdoor Furniture Policy
Other – Define in the 'Notes' column	01/14/2015	Outdoor Grill Policy

Policy	Last Ratified by Board Vote	Notes
Parking	07/13/2021	
Other – Define in the 'Notes' column	01/14/2015	Safety Policy
Other – Define in the 'Notes' column	09/10/2014	Privacy Policy
Other – Define in the 'Notes' column	04/14/2015	Satellite Dish/Antenna Policy
Other – Define in the 'Notes' column	01/14/2015	Sick Time Buy Back Policy
Other – Define in the 'Notes' column	12/14/2021	Snow Removal Policy
Reasonable Accommodations Policy	09/14/2021	
Other – Define in the 'Notes' column	06/15/2021	Rental Policy
Sexual Harassment Policy	09/14/2021	
Other – Define in the 'Notes' column	09/14/2021	Drug & Alcohol Free Work Place
Other – Define in the 'Notes' column	09/14/2021	Code of Conduct
Other – Define in the 'Notes' column	09/14/2021	Overtime Policy
Other – Define in the 'Notes' column	09/14/2021	Compensation Policy
Other – Define in the 'Notes' column	05/11/2021	No-Alteration Policy
Language Access Plan	12/14/2021	
Other – Define in the 'Notes' column	07/13/2021	Vehicle Policy

\* Starred policies are required by DHCD. Policies without a "Latest Revision" date are not yet in force.

The list of policies has been provided by the LHA and has not been verified by DHCD.

# <u>Waivers</u>

AP-2023-West Bridgewater Housing -00560 has no current waivers from the regulations of the Department of Housing and Community Development (DHCD).

#### Glossary

- **ADA**: Americans with Disabilities Act. Often used as shorthand for accessibility related issues or improvements.
- AHVP: Alternative Housing Voucher Program
- Alternative Housing Voucher Program provides rental vouchers to disabled applicants who are not elderly and who have been determined eligible for Chapter 667 (elderly and disabled) housing.
- Allowable Non-Utility Expense Level (ANUEL) is the amount of non-utility expense allowed for each local housing authority based upon the type(s) of housing programs administered.
- ANUEL: Allowable Non-Utility Expense Level
- AP: Annual Plan
- Annual Plan: A document prepared by each Local Housing Authority, incorporating the Capital Improvement Plan (CIP), Maintenance and Repair Plan, Budget, responses to the Performance Management Review, and other elements.
- Cap Share is the amount of Formula Funding spending approved by DHCD for each year.
- **Capital Funds**: Funds provided by DHCD to an LHA for the modernization and preservation of state-aided public housing, including Formula Funds and Special Capital Funds.
- **Capital Needs Assessment**, similar to the CIP, often used for developments in the Section 8 New Construction/Substantial Rehabilitation program. Such developments are generally not eligible for state capital funds and therefore do not participate in the CIP process. However, to track their ongoing capital needs and plan for construction projects to address those needs, they often conduct a CNA to determine when building systems will wear out and need to be replaced, and what replacement will cost, so they can plan the ensure that the necessary funding will be available
- **Capital Projects** are projects that add significant value to an asset or replace building systems or components. Project cost must be greater than \$1000.
- **CIMS** is a web-based software system used for creating CIP's and Annual Plans. For the CIP, the CIMS program allows the LHA to prioritize, select and schedule projects, assign funding sources and direct project spending to specific fiscal years to create a CIP that is consistent with the LHA's FF award amount and FF cap shares, plus any additional funding resources the LHA has identified. The LHA submits its CIP and DHCD conducts its review of the LHA's CIP in CIMS. For the Annual Plan CIMS imports data from other DHCD systems and combines that with data entered by the LHA.
- **CIP**: A Capital Improvement Plan (CIP) is a five (5) year plan which identifies capital projects, provides a planning scope, schedule and budget for each capital project and identifies options for financing and implementing the plan. The contents of a CIP are limited to available resources. An approved CIP is required in order to receive Formula Funds.
- **CNA:** Capital Needs Assessment

- **CPS** is DHCD's transparent Web-based capital planning system that catalogues the condition of every building and site in the statewide public housing portfolio, providing LHAs with detailed technical information to make strategic long-term capital investments. It includes a Facility Condition Index (FCI) for every development that compares the value of expired components of a development relative to its replacement cost.
- **Deferred Maintenance** is maintenance, upgrades, or repairs that are deferred to a future budget cycle or postponed for some other reason. Sometimes it is referred to as extraordinary maintenance.
- **Deficit housing authority:** a housing authority whose income (mainly from rent) does not cover all its normal operating costs in its approved operating budget, and which therefore operates at a deficit and requires operating subsidy from DHCD.
- DHCD: Massachusetts Department of Housing & Community Development
- **Extraordinary Maintenance**: see the description for budget line 4610 in the Explanation of Budget Accounts in the Budget Section of this Annual Plan.
- **FF**: Formula Funding
- **Formula Funding** is state bond funding allocated to each LHA according to the condition (needs) of its portfolio in comparison to the entire state-aided public housing portfolio.
- FYE: Fiscal Year End
- **HHA Administrative Fee** is the fee paid to an HHA from the RCAT Program budget.
- **HHA**: Host Housing Authority for the RCAT program.

Host Housing Authority (HHA). An LHA selected by the Department to employ and oversee an RCAT.

- HUD: U.S. Department of Housing and Urban Development
- LHA: Local Housing Authority
- LTO: Local Tenants Organization
- Management and Occupancy Report: This is an annual HUD review process that is used to evaluate the performance of developments in various HUD housing programs, including the Section 8 New Construction/Substantial Rehabilitation program, which some LHAs operate. It is similar to the state PMR process in that it evaluates LHA performance on variety of financial, housing quality, and other standards
- Massachusetts Rental Voucher Program (MRVP) is a state-funded program that provides rental subsidies to low-income families and individuals.
- MOR: Management and Occupancy Report
- **MRVP**: Massachusetts Rental V DHCD's annual review of each housing authority's performance. It pulls together data on the authority's occupancy rates, tenant accounts receivables, accounts payable, budget variance, operating reserve, capital improvement plan submission, capital spending, annual inspections and work order and maintenance systems to identify and address areas of strength and areas for development. Its goal is to allow DHCD and the LHA to

take a deep dive into the data, lift up best practices, and work together towards improving operations oucher Program.

#### Performance Management Review (PMR):

- **PMR**: Performance Management Review
- **RCAT**: Regional Capital Assistance Team
- **Regional Capital Assistance Team**: One of three organizations employed at HHAs designated by the Department to carry out the RCAT Program.
- Sec.8 NC/SR (or S8NCSR): Section 8 New Construction and Substantial Rehabilitation
- Section 8 New Construction and Substantial Rehabilitation (Sec.8 NC/SR): This term refers to a federal HUD housing program operated at a small number of state public housing developments whose construction was funded by state grants, but whose ongoing operating costs are supported by project-based subsidies from HUD's federal Section 8 program, rather than from state public housing operating funds..
- **Special Awards**: In addition to allocations to each LHA, DHCD has created limited set aside funds to provide for extreme emergency or code compliance needs which are beyond the capacity of an LHA's current FF balance.
- **Surplus housing authority:** a housing authority whose income (mainly from rent) covers all its normal operating costs in its approved operating budget, and which therefore operates at a surplus and does not require operating subsidy from DHCD.

## **Attachments**

The following items have been uploaded as attachments to this Annual Plan.

Due to the COVID-19 emergency, on-site Performance Management Review (PMR) assessments by the Facilities Management Specialists were cancelled for the December fiscal year end housing authorities. Therefore, the Facility Management categories have been omitted from the PMR document.

- Substantial Comments
- Cover sheet for tenant satisfaction surveys
- Tenant Satisfaction Survey 667 Program

# West Bridgewater Housing Authority Annual Plan Hearing

We had our Annual Plan Hearing on March 8<sup>th</sup>, 2022. There were no Public comments.

Betty Gibbons Executive Director

### **Resident Surveys – Background**

Since 2016 DHCD has been working with the Center for Survey Research (CSR) at the University of Massachusetts Boston to survey residents in the state public housing units it oversees. The surveys are confidential, mailed directly to the residents and returned to the Center by mail (or, starting in 2019, completed on-line). CSR surveys residents of elderly/disabled units (also known as c. 667 developments) and family units (also known as c. 705 and c. 200 developments).

During each round, all individual residents are mailed surveys, with one exception: in the case of the twelve housing authorities with more than 225 c. 200 family units, a randomly selected group of 225 residents was surveyed at each housing authority. This group was determined to be large enough to generate statistically useful results. In both rounds, responses from c.200 and c.705 residents are always combined.

#### Round One Surveys (2016 - 2018)

In Round One of the surveys, CSR surveyed residents of elderly/disabled developments (c. 667) in three groups in the Fall of 2016, 2017 and 2018. CSR surveyed residents of family units (c. 705 and c. 200 developments) in the Spring of 2016. (Note: there are many more c. 667 units, so they were broken down into three groups).

#### Notes: Round One Surveys

- 1. In previous publications of this survey data, if there were at least twenty responses from residents of an authority's c.667 units or from their c.200/705 units, then there is a separate report for that program.
- 2. However, to be consistent with the new Round Two methodology described below, we recalculated the Round One data using the new methodology. Since we no longer combine c.667 results with c.200/705 results, several LHAs no longer have a report for their c.200/705 units, given the small data set for those units.

### Round Two Surveys (2019 – 2022)

Round Two of the surveys began in 2019. CSR surveyed about one-third of the elderly/disabled residents in Fall 2019 and all of the family residents in Fall 2020. We expect the remaining elderly/disabled residents to be surveyed in Fall 2021 and Fall 2022.

### Notes: Round Two Surveys

- 1. We refined our reporting methodology and will issue survey results for any program (c. 667 or c. 200/705) meeting these requirements:
  - 8-19 completed surveys received, if the response rate is at least 40%
  - o 20-29 completed surveys received, if the response rate is at least 20%
  - $\circ$  30+ completed surveys received, if the response rate is at least 15%
- 2. Responses from the family units will not be combined with responses from elderly/disabled units as they originally were in Round One. Since the variance between the results of the elderly/disabled and family programs was sometimes significant, combining the two was determined to yield less accurate results.

## WEST BRIDGEWATER HOUSING AUTHORITY

Chapter 667 Housing Summary 2016 - 2017

DHCD is working with the Center for Survey Research at the University of Massachusetts Boston to survey residents in the housing units it oversees.

#### Fall 2016:

• Surveys were sent to 9624 housing units (Chapter 667). 5511 surveys were filled out and returned.

### Fall 2017:

- Surveys were sent to 6024 housing units (Chapter 667). 3391 surveys were filled out and returned.
- In the West Bridgewater Housing Authority, surveys were sent to a total of 47 housing units (Chapter 667); 33 surveys were completed.

This report provides some information about how the residents from the **West Bridgewater Housing Authority** who answered the survey responded. It compares their answers to those from residents in the entire state and to those from small LHAs in Southeastern Massachusetts. These small LHAs in Southeastern Massachusetts include: Acushnet, Bourne, Brewster, Bridgewater, Carver, Chatham, Dennis, Dighton, Duxbury, East Bridgewater, Easton, Falmouth, Foxboro, Halifax, Hanson, Harwich, Mansfield, Marshfield, Mashpee, Mattapoisett, Middleborough, Nantucket, Norfolk, Norton, Orleans, Pembroke, Plainville, Provincetown, Sandwich, Seekonk, Somerset, Taunton, Wareham, West Bridgewater, Whitman, Wrentham, and Yarmouth.

# Communication

Residents in Ch. 667 housing were asked about how they interacted with the West Bridgewater Housing Authority in the last 12 months. The table below shows what percentage of residents said they did each of the following:

	West Bridgewater Housing Authority	Small LHAs in the Southeast*	Entire State
Contacted management about a problem or concern	55%	77%	77%
Felt they were usually or always treated with courtesy and respect when they contacted management	100%	90%	88%
Saw the Capital Improvement Plan	27%	38%	31%
Saw the Operating Budget	9%	21%	17%
Knew the Executive Director held a meeting with residents	88%	56%	54%

\* Small LHAs in Southeastern Massachusetts include: Acushnet, Bourne, Brewster, Bridgewater, Carver, Chatham, Dennis, Dighton, Duxbury, East Bridgewater, Easton, Falmouth, Foxboro, Halifax, Hanson, Harwich, Mansfield, Marshfield, Mashpee, Mattapoisett, Middleborough, Nantucket, Norfolk, Norton, Orleans, Pembroke, Plainville, Provincetown, Sandwich, Seekonk, Somerset, Taunton, Wareham, West Bridgewater, Whitman, Wrentham, and Yarmouth.

# **Services and Programs**

**51%** of the West Bridgewater Housing Authority residents in Ch. 667 who responded to the survey said they would be interested in services and programs. Here are the services and programs residents said they would be most interested in participating in:

	West Bridgewater Housing Authority	Small LHAs in the Southeast	Entire State
Job training programs	3%	6%	6%
Money management programs ( <i>budgeting, taxes, income building</i> )	9%	9%	9%
Children's programs ( <i>tutoring, childcare, afterschool programs</i> )	0%	2%	2%
Health and Medical Services (visiting nurse, meal programs)	33%	34%	36%
Adult Education (GED, ESL, educational counseling)	12%	7%	10%

# **Maintenance and Repair**

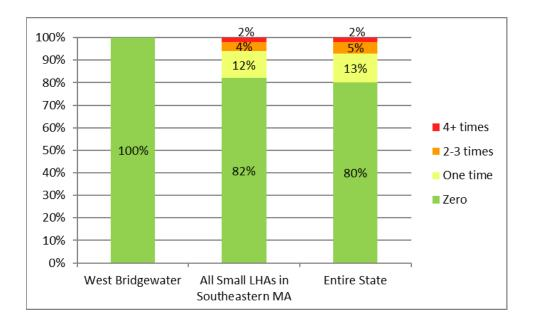
• Who had problems? Zero respondents had a problem with their heating and two-fifths had a plumbing problem in the last 12 months.

	West Bridgewater Housing Authority	Small LHAs in the Southeast	Entire State
Had a heating problem	0%	18%	20%
Had a problem with water or plumbing	42%	50%	48%

### • Heating Problems

#### How many times did residents have heating problems?

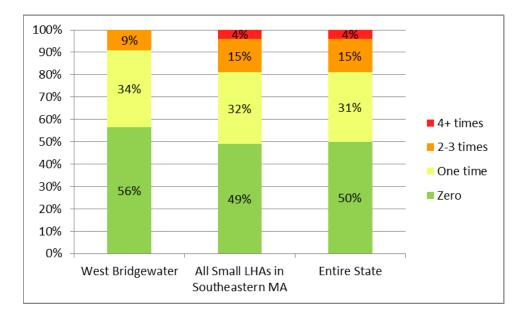
The charts below shows how many times respondents had heat problems in the last 12 months. The green part of the bars shows what percentage of residents did not have the problem at all. The yellow shows who had the problem one time. The orange shows those who had the problem 2-3 times. And the red shows those who had the problem 4 or more times in the last 12 months.



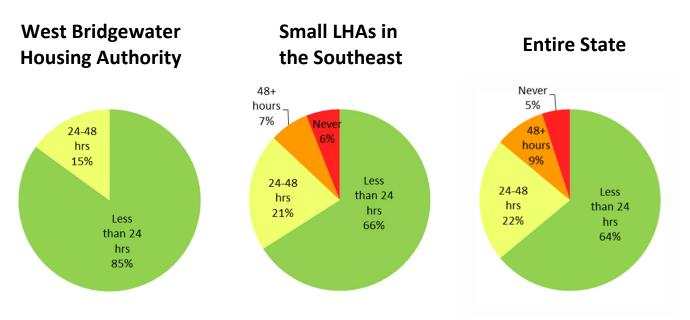
### • Water or Plumbing Problems

#### How many times did residents have problems with their water or plumbing?

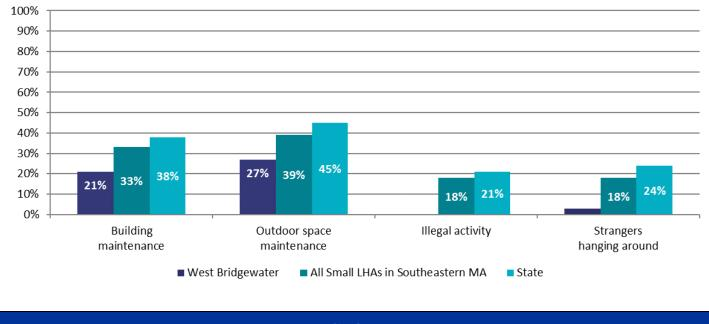
The charts below shows how many times respondents had water or plumbing problems in the last 12 months. The green part of the bars shows what percentage of residents did not have the problem at all. The yellow shows who had the problem one time. The orange shows those who had the problem 2-3 times. And the red shows those who had the problem 4 or more times in the last 12 months.



**How long did it take to fix the water or plumbing problems?** For those respondents who had problems, we asked how long it usually took for the problems to be fixed – less than 24 hours, 24 - 48 hours, more than 48 hours, or never fixed.



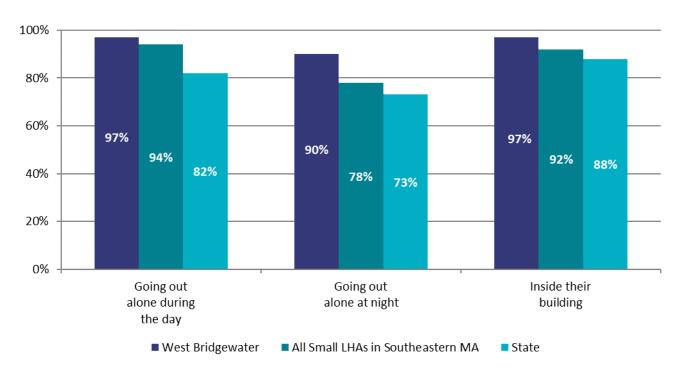
• What other problems did respondents have? Respondents were asked how often they had problems with: building maintenance (such as clean halls and stairways and having lights and elevators that work), outdoor space maintenance (such as litter removal and clear walk ways), illegal activity in the development, and strangers hanging around who should not be there. The chart below shows what percentage of respondents said that they "always" or "sometimes" had this problem in the last 12 months.



Respondents who "always" or "sometimes" had problems with....

Safety

Respondents were asked how safe they felt in their building and going outside alone. The chart below shows what percentage of people said they felt "very safe" or "mostly" safe.



Respondents who felt "very safe" or "mostly safe" ....