# Leominster Housing Authority Annual Plan for Fiscal Year 2023 For State-Aided Public Housing

The Annual Plan is a document compiled by housing authority staff in advance of each new fiscal year. The plan serves as both a tool for the Local Housing Authority (LHA) to reflect upon the prior fiscal year, and as an opportunity to develop a clear and transparent plan that builds on successes, identifies needs, and corrects any issues that have arisen in prior years. Additionally, the Annual Plan is an important tool for tenants, who may use the document to better understand the operations and needs of their housing authority, advocate for changes to policies and procedures, access data about the housing authority, and participate in their housing authority's governance.

In addition to the physical document, the Annual Plan is also a process of public engagement. Throughout the Annual Plan process, the LHA executive director or their designee will be expected to review the Plan with any Local Tenant Organizations (LTO's) and Resident Advisory Board (RAB) before the LHA presents the plan to the LHA Board of Commissioners; make a draft available for review to all residents and the general public; post on the website and make a copy available to each LTO at least 30 business days before the public hearing; hold a hearing on the document; and collect, integrate, and report back on substantive comments. Additionally, the Board will read, offer recommendations, and approve the Annual Plan in advance of its submission to DHCD.

The law that mandates the Annual Plan is An Act Relative to Local Housing Authorities, Massachusetts General Laws, Chapter 121B Section 28A. The regulation that expands upon Section 28A is 760 CMR 4.16. The regulations that address Local Tenant Organization (LTO) and resident participation in the Annual Plan are 760 CMR 6.09 (3)(h) and 760 CMR 6.09(4)(a)(4).

The Leominster Housing Authority's Annual Plan for their 2023 fiscal year includes the following components:

- 1. Overview and Certification
- 2. Capital Improvement Plan (CIP)
- 3. Maintenance and Repair Plan
- 4. Operating Budget
- 5. Narrative responses to Performance Management Review (PMR) findings
- 6. Policies
- 7. Waivers
- 8. Glossary
- 9. Other Elements
  - a. Annual Plan Public Hearing
  - b. Cover sheet for tenant satisfaction surveys
  - c. Tenant Satisfaction Survey 667 Program

### Annual Plan 2023 Overview and Certification

#### **State-Aided Public Housing Developments**

The following table identifies the state-aided public housing units with developments of more than 8 units listed separately. Units in developments of 8 or fewer units are aggregated as noted. Units that the LHA provides to assist clients of the Department of Mental Health (DMH), the Department of Developmental Services (DDS), or other agencies are also aggregated separately.

Dev No	Туре	Development Name	Num Bldgs	Year Built	Dwelling Units
200-01	Family	ALLENCREST 200-01	19	1950	73
667-05	Elderly	ANNE OCONNOR VILLAGE 667-05	6	1984	40
667-04	Elderly	LAPIERRE EAST 667-04	1	1978	104
667-01	Elderly	LAURIE DRIVE 667-01	2	1958	31
667-02	Elderly	NOTRE DAME APARTMENTS 667-02	4	1965	50
667-03	Elderly	SUNSET TOWERS 667-03	1	1971	119
	Family	Family units in smaller developments	6		6
Total			39		423

#### Massachusetts Rental Voucher Program (MRVP)

The Massachusetts Rental Voucher Program (MRVP) is a state-funded program that provides rental subsidies to low-income families and individuals. In most cases, a "mobile" voucher is issued to the household, which is valid for any market-rate housing unit that meets the standards of the state sanitary code and program rent limitations. In some cases, vouchers are "project-based" into a specific housing development; such vouchers remain at the development if the tenant decides to move out.

Leominster Housing Authority manages 21 MRVP vouchers.

#### **Federally Assisted Developments**

Leominster Housing Authority also manages Federally-assisted public housing developments and/or federal rental subsidy vouchers serving 399 households.

### Annual Plan 2023 Overview and Certification

### **LHA Central Office**

Leominster Housing Authority 100 Main Street, Leominster, MA, 01453 Ben Gold, Executive Director

Phone: 978-537-5300

Email: Ben@leominsterha.com

#### **LHA Board of Commissioners**

	<u>Role</u>	<u>Category</u>	<u>From</u>	<u>To</u>
Yanneth Bermudez-Camp	Member		08/10/2020	04/15/2025
Sylvia Lamb	Vice-Chair	Tenant	10/10/2017	04/15/2023
Marcel Leger	Chair	Labor Appointee	05/01/2017	04/15/2022
Virginia Tocci	Treasurer		11/23/2020	04/15/2025
Ann West		State Appointee	05/27/2022	06/05/2026

### **Plan History**

The following required actions have taken place on the dates indicated.

REQ	UIREMENT	DATE	
		COMPLETED	
A.	Advertise the public hearing on the LHA website.	07/25/2022	
В.	Advertise the public hearing in public postings.	07/25/2022	
C.	Notify all LTO's and RAB, if there is one, of the hearing and	NI/A	
	provide access to the Proposed Annual Plan.	N/A	
D.	Post draft AP for tenant and public viewing.	07/25/2022	
E.	Hold quarterly meeting with LTO or RAB to review the draft AP.	N1 / A	
	(Must occur before the LHA Board reviews the Annual Plan.)	N/A	
F.	Annual Plan Hearing. Hosted by the LHA Board, with a quorum of members present. (For Boston, the Administrator will host the hearing.)	09/21/2022	
G.	Executive Director presents the Annual Plan to the Board.	09/21/2022	
H.	Board votes to approve the AP. (For Boston Housing Authority, the Administrator approves and submits the AP.)	09/21/2022	

#### Certification

CERTIFICATION OF LHA USER AUTHORIZATION FOR DHCD CAPITAL SOFTWARE AND HOUSING APPLICATIONS

I, Adam Gautie, Assistant Executive Director of the Leominster Housing Authority, certify on behalf of the Housing Authority that I have conducted an annual review of all Leominster Housing Authority users of DHCD Capital Software applications and Housing Applications and that all current LHA users are authorized to use the systems and have the appropriate level of user access based on their job responsibility. I approve all system access and access levels for all Leominster Housing Authority users.

This certification applies to the following applications:

- Capital Planning System (CPS)
- Consolidated Information Management System (CIMS)
- Cap Hub
- DHCD Housing Management Systems

#### CERTIFICATION FOR SUBMISSION OF THE ANNUAL PLAN

I, Adam Gautie, Assistant Executive Director of the Leominster Housing Authority, certify on behalf of the Housing Authority that: a) the above actions all took place on the dates listed above; b) all facts and information contained in this Annual Plan are true, correct and complete to the best of my knowledge and belief and c) that the Annual Plan was prepared in accordance with and meets the requirements of the regulations at 760 CMR 4.16 and 6.09.

Date of certification: 10/25/2022

Leominster Housing Authority (LHA)

### Annual Plan 2023 Overview and Certification

Prepared for Submittal to DHCD

CERTIFICATION FOR SUBMISSION OF THE ANNUAL PLAN

I, Adam Gautie, Assistant Executive Director of the Leominster Housing Authority, certify on behalf of the Housing Authority that: a) the above actions all took place on the dates listed above; b) all facts and information contained in this Annual Plan are true, correct and complete to the best of my knowledge and belief and c) that the Annual Plan was prepared in accordance with and meets the requirements of the regulations at 760 CMR 4.16 and 6.09.

The Board and Executive Director further certify that LHA operations and all LHA Board-adopted policies are in accordance with M.G.L. c. 121B and all Massachusetts state-aided public housing regulations, including, but not limited to 760 CMR 4.00; 5.00; 6.00; 8.00; and 11:00, as well as adhere to Department-promulgated guidance.

Date of certification: 10/25/2022

This Annual Plan (AP) will be reviewed by the Department of Housing and Community Development (DHCD) following the public comment period, the public hearing, and LHA approval.

### Annual Plan Capital Improvement Plan (CIP)

#### **Capital Improvement Plan**

#### **DHCD Description of CIPs:**

The Capital Improvement Plan (CIP) is a five year plan which identifies capital projects, provides a planning scope, schedule and budget for each capital project and identifies options for financing and implementing the plan. The CIP identifies anticipated spending for each Department of Housing and Community Development (DHCD) fiscal year (July 1 to June 30) based on the project schedules.

Local Housing Authorities (LHAs) receive yearly awards from DHCD (Formula Funding Awards) which they target to their most urgent capital needs in their CIP. They may also receive special awards from DHCD for specific projects which meet specific criteria. Special awards may be given for certain emergency, regulation compliance, energy and water conservation, and other projects. The first three years of the CIP are based on actual awards made to the LHA, while years four and five are based on estimated planning amounts, not actual awards.

LHAs may sometimes secure other sources of funding and assistance that you will note in their CIP, such as: Community Preservation Act (CPA) funding, Community Development Block Grant (CDBG) funding, Local Affordable Housing Trust Funds (AHTF), HOME grants, income from leasing a cell tower on their property, savings from net meter credit contracts with solar developers, utility rebates and contracted work from utility providers, and Sheriff's Department work crews. However, not all of these funding sources are available every year, or in all communities.

The CIP includes the following parts:

- A table of available funding sources and amounts
- A list of planned capital projects showing spending per fiscal year
- A table showing special awards and other funding for targeted projects, if any, which supplements Formula Funding awarded to the LHA
- A 'narrative' with a variety of additional information.

#### **Additional Remarks by Leominster Housing Authority**

We were awarded emergency funding to replace the elevator controller system at Sunset Towers due to recent multiple issues with the elevators. Project is in process.

#### **Capital Improvement Plan (CIP)**

### Aggregate Funding Available for Projects in the First Three Years of the CIP:

Category of Funds	Allocation	Planned	Description
Balance of Formula Funding (FF)	\$1,863,557.52	Spending	Total of all FF awards minus prior FF spending
LHA Emergency Reserve	\$279,533.63		Amount to reserve for emergencies
Net FF Funds (First 3 Years of the CIP)	\$1,584,023.89		Funds to plan & amount actually planned in the first 3 years of the CIP
ADA Set-aside	\$758.44	\$0.00	Accessibility projects
DMH Set-aside	\$0.00	\$0.00	Dept. of Mental Health facility
DDS Set-aside	\$0.00	\$0.00	Dept. of Developmental Services facility
Unrestricted Formula Funding (FF)	\$1,583,265.45	\$1,142,093.91	Funds awarded by DHCD to be used on projects selected by the LHA and approved by DHCD.
Special DHCD Funding	\$1,157,242.99	\$1,157,242.99	
Community Development Block Grant (CDBG) Funds	\$0.00	\$0.00	Federal funds awarded by a city or town for specific projects.
Community Preservation Act (CPA) Funds	\$0.00	\$0.00	Community Preservation Act funds awarded by a city of town for specific projects.
Operating Reserve(OR) Funds	\$0.00	\$0.00	Funds from the LHA's operating budget.
Other Funds	\$2,279,338.00	\$2,279,338.00	Funds other than those in the above categories. See explanation below.
Total funds and planned spending	\$5,020,604.88	\$4,578,674.90	Total of all anticipated funding available for planned projects and the total of planned spending.

#### Capital Improvement Plan (CIP)

#### **CIP Definitions:**

**ADA Set-aside** is funding allocated within the Formula Funding (FF) for use on projects that improve accessibility for people with disabilities. 10% of FF awards are designated for this purpose.

**Available State Bond Funding** is the amount of State Bond Funding available to the LHA for the first three years of the CIP. It is calculated by totaling all of FF and Special Awards granted to the LHA through the end of the third year of the plan and subtracting the amount of these funds spent prior to July 1 of the first year of the plan.

**Amount spent prior to the plan** is the total amount of Formula Funding (FF) and Special Awards spent prior to July 1 of the first year of the plan.

**Capital project** is a project that adds significant value to an asset or replaces building systems or components. Project cost must be greater than \$1000.

CDBG stands for Community Development Block Grant, a potential source of project funds.

**CPA** stands for Community Preservation Act, a potential source of project funds.

**CapHub Project Number** is the number given to projects entered into DHCD's project management system known as CapHub.

**DMH Set-aside** is funding allocated within the Formula Funding (FF) for use on facilities leased to the Department of Mental Health (DMH) program vendors, if any exist at this LHA.

**DDS Set-aside** is funding allocated within the Formula Funding (FF) for use on facilities leased to the Department of Developmental Services (DDS) program vendors, if any exist at this LHA.

**Formula Funding** (FF) is an allocation of state bond funds to each LHA according to the condition (needs) of its portfolio in comparison to the entire state-aided public housing portfolio.

**Operating Reserve** is an account, funded from the LHA operating budget, primarily used for unexpected operating costs, including certain extraordinary maintenance or capital projects.

**Other Funds** could include other funding by the city or town or from other sources.

**Special Awards** are DHCD awards targeted to specific projects. Award programs include funds for emergencies beyond what an LHA can fund, for complying with regulatory requirements, for projects that will save water or energy use, and various other programs the department may run from time to time.

Total Cost is the sum of investigation, design, administration, permitting, and construction costs for a project

**Unrestricted Formula Funding (FF)** is money awarded to the LHA by DHCD under the Formula Funding program other than amounts set aside (restricted) for accessibility improvements or for facilities operated by DMH or DDS.

### Annual Plan Capital Improvement Plan (CIP)

#### **Regional Capital Assistance Team**

Leominster Housing Authority participates in the Regional Capital Assistance Team (RCAT) program and project implementation responsibilities are as follows:

o For projects with construction cost under \$10,000, the LHA has the sole responsibility to initiate, implement and manage the project. RCAT offers technical assistance upon request.

o For projects with construction cost between \$10,000 and \$100,000 the RCAT will have lead responsibility to initiate, implement and manage the project with both DHCD and LHA involvement and oversight throughout the process. For projects in this range, the LHA will work with the RCAT Project Manager who will contact the LHA to initiate projects.

o For projects with construction cost over \$100,000, or projects below that threshold that are complex or have a subsequent phase that exceeds \$100,000 construction cost, DHCD will take the lead and draft a WO or RFS to hire a designer to prepare plans and specs. RCAT will not be involved in the implementation of projects in this range and the LHA will continue to work directly with the DHCD Project Manager and DHCD design staff.

#### **Capital Improvement Plan (CIP)**

Cap Hub Project Number	Project Name	Development(s)	Total Cost	Amount Spent Prior to Plan	Remaining Planned for 2022	fy2023 Planned	fy2024	fy2025	fy2026	fy2027
	2008 FF Master CFA	SUNSET TOWER	\$9,251	\$9,250	\$0	\$1	\$1	\$1	\$1	\$1
153077	FF: Hallway, common area carpet replacement	SUNSET TOWER	\$41,700	\$22,553	\$0	\$0	\$0	\$0	\$0	\$0
	FF: Remove and Replace Maintenance Garage	ALLENCREST 200-01	\$96,611	\$25,236	\$0	\$0	\$0	\$0	\$0	\$0
153107	FF: Balcony repairs - Design	SUNSET TOWER	\$1,065,440	\$925,236	\$0	\$129,705	\$0	\$0	\$0	\$0
153109	VRf Pilot installation, w/ ASHPs Technicle review only	LAPIERRE EAST 667-04	\$0	\$0	\$0	\$0	\$0	\$0	\$0	\$0
	LaPierre East Roof Membrane Replacement	LAPIERRE EAST 667-04	\$613,896	\$36,880	\$0	\$520,779	\$55,115	\$0	\$0	\$0
	Covid-19 Office Adaptation	SUNSET TOWERS 667-03	\$10,000	\$11,920	\$0	\$70	\$0	\$0	\$0	\$0
	oil furnace to whole house heat pump SUST FY22	MAIN STREET 705-01	\$96,555	\$865	\$0	\$95,690	\$0	\$0	\$0	\$0
	Emergency lights for common hallways	LAURIE DRIVE 667-01	\$18,800	\$18,800	\$0	\$0	\$0	\$0	\$0	\$0

#### **Capital Improvement Plan (CIP)**

Cap Hub Project Number	Project Name	Development(s)	Total Cost	Amount Spent Prior to Plan	Remaining Planned for 2022	fy2023 Planned	fy2024	fy2025	fy2026	fy2027
153120	667-1 Component replacment at turnover	LAURIE DRIVE 667-01	\$10,000	\$0	\$0	\$10,000	\$0	\$0	\$0	\$0
153121	Tree trimming	NOTRE DAME APARTMENTS 667-02	\$0	\$0	\$0	\$0	\$0	\$0	\$0	\$0
153122	667-2 Component replacement at turnover	NOTRE DAME APARTMENTS 667-02	\$9,000	\$2,629	\$0	\$6,371	\$0	\$0	\$0	\$0
153123	667-3 Component replacement at turnover	SUNSET TOWERS 667-03	\$9,000	\$6,177	\$0	\$2,824	\$0	\$0	\$0	\$0
153124	667-3 Trash Compactor replacement	SUNSET TOWERS 667-03	\$51,533	\$45,765	\$0	\$4,551	\$0	\$0	\$0	\$0
153125	667-4 Component replacement at turnover	LAPIERRE EAST 667-04	\$9,000	\$4,898	\$0	\$4,103	\$0	\$0	\$0	\$0
153126	667-5 Component replacement at turnover	ANNE O'CONNOR VILLAGE 667-05	\$9,000	\$3,754	\$0	\$5,247	\$0	\$0	\$0	\$0
153127	Scattered sites component replacement at turnover	BISCAYNE STREET 705-1B	\$14,236	\$14,236	\$0	\$0	\$0	\$0	\$0	\$0

#### **Capital Improvement Plan (CIP)**

Cap Hub Project Number	Project Name	Development(s)	Total Cost	Amount Spent Prior to Plan	Remaining Planned for 2022	fy2023 Planned	fy2024	fy2025	fy2026	fy2027
	Sunset Roof Membrane Replacement	SUNSET TOWERS 667-03	\$39,993	\$12,470	\$0	\$26,729	\$795	\$0	\$0	\$0
	EMG Elevator replacement	SUNSET TOWERS 667-03	\$963,019	\$76,878	\$0	\$760,661	\$125,480	\$0	\$0	\$0
	Overlay Asphalt and Replace Shed, Fencing & Retaining Wall	705-2	\$0	\$0	\$0	\$0	\$0	\$0	\$0	\$0
	Replace Exterior Component	705-2	\$8,050	\$0	\$0	\$8,050	\$0	\$0	\$0	\$0
	DHW loop replacement	SUNSET TOWERS 667-03	\$435,231	\$9,500	\$0	\$294,718	\$129,803	\$0	\$0	\$0
	Emergency Pipe Repair	LAURIE DRIVE 667-01	\$5,053	\$2,432	\$0	\$2,621	\$0	\$0	\$0	\$0
	ARPA Targeted Award: Leominster Federal Pacific Panel Replacement	667-03, 667-04	\$2,279,338	\$0	\$0	\$0	\$0	\$0	\$0	\$0
	Retaining wall structural study	LAURIE DRIVE 667-01	\$3,025	\$0	\$0	\$3,025	\$0	\$0	\$0	\$0
	Tree Trimming 667-1	LAURIE DRIVE 667-01	\$30,250	\$0	\$0	\$0	\$0	\$15,895	\$14,355	\$0
	Replace emergency generator	SUNSET TOWERS 667-03	\$302,500	\$0	\$0	\$0	\$0	\$0	\$90,928	\$211,573
	Asphalt curbing repair-replace	SUNSET TOWERS 667-03	\$206,201	\$0	\$0	\$0	\$0	\$0	\$0	\$206,201

#### **Capital Improvement Plan (CIP)**

Cap Hub Project Number	Project Name	Development(s)	Total Cost	Amount Spent Prior to Plan	Remaining Planned for 2022	fy2023 Planned	fy2024	fy2025	fy2026	fy2027
•	667-03 Rear parking lot asphalt replacement	SUNSET TOWERS 667-03	\$51,750	\$0	\$0	\$0	\$0	\$0	\$51,750	\$0
•	Pavement repair	LAPIERRE EAST 667-04	\$77,531	\$0	\$0	\$0	\$0	\$0	\$77,531	\$0
•	Site Improvements	ANNE O'CONNOR VILLAGE 667-05	\$9,428	\$0	\$0	\$0	\$9,428	\$0	\$0	\$0
•	Siding Replacement	ANNE O'CONNOR VILLAGE 667-05	\$165,059	\$0	\$0	\$0	\$0	\$89,173	\$75,887	\$0
•	Trash compactor replacement	LAPIERRE EAST 667-04	\$52,938	\$0	\$0	\$0	\$0	\$0	\$52,938	\$0

#### **Capital Improvement Plan (CIP)**

#### FUNDS IN ADDITION TO ANNUAL FORMULA FUNDING AWARD

Cap Hub	Project Name	DHCD Special		Special DHC	D Awards			Other	Funding	
Project Number		Award Comment	Emergency Reserve	Compliance Reserve	Sustain- ability	Special Awards	CDBG	CPA	Operating Reserve	Other Funds
153077	FF: Hallway, common area carpet replacement		\$0	\$0	\$0	\$0	\$0	\$0	\$0	\$19,148
153101	FF: Remove and Replace Maintenance Garage		\$0	\$0	\$0	\$0	\$0	\$0	\$0	\$480,000
153117	Covid-19 Office Adaptation	covid-19 office adaptation	\$0	\$10,000	\$0	\$0	\$0	\$0	\$0	\$0
153118	oil furnace to whole house heat pump SUST FY22	Oil Furnace Replacement Initiative	\$0	\$0	\$96,555	\$0	\$0	\$0	\$0	\$0
153130	EMG Elevator replacement	Elevator replacement	\$963,019	\$0	\$0	\$0	\$0	\$0	\$0	\$0
153134	DHW loop replacement	asbestos removal	\$0	\$180,000	\$0	\$0	\$0	\$0	\$0	\$0
153135	Emergency Pipe Repair	emerg. pipe repairs - asbestos removal	\$0	\$2,432	\$0	\$0	\$0	\$0	\$0	\$0
153136	ARPA Targeted Award: Leominster Federal Pacific Panel Replacement		\$0	\$0	\$0	\$0	\$0	\$0	\$0	\$2,279,338

### Annual Plan Capital Improvement Plan

Prepared for Submittal to DHCD

#### **Capital Improvement Plan (CIP) Narrative**

#### **Including Requests to DHCD & Supporting Statements**

#### 1. Request for increased spending flexibility.

DHCD designates a spending target (cap share) and an allowable spending range for each year of the CIP. A Housing Authority may request to shift the cap shares of the first three years in order to increase scheduling flexibility. A CIP utilizing this flexibility is called an Alternate CIP. The total spending over three years and over five years must continue to meet the limits set by DHCD. DHCD will approve an Alternate CIP only with acceptable justification and only if funding is available.

Leominster Housing Authority has submitted an Alternate CIP with the following justification:

 Projected spending on projects currently in bidding or construction exceeds Cap Share in one or more years of the CIP.

Spending in year one exceeds Cap share due to several major projects that are under construction.

#### 2. Request for additional funding.

A Housing Authority may request additional funding from DHCD for projects that qualify as emergencies, required legal compliance upgrades, or sustainability improvements.

Leominster Housing Authority has not requested additional funding.

#### 3. Overall goals of the Housing Authority's CIP

This CIP is designed to tackle building envelope and site issues.

#### 4. Changes from the Housing Authority's previous CIP

Every new CIP differs from the previous CIP because projects have been completed and a new year has been added with new projects. These changes and other significant changes to the content of the CIP are highlighted below:

No major changes

#### 5. Requirements of previous CIP approval

There were no special conditions attached to the approval of our previous CIP.

#### 6. Quarterly capital reports

Our most recent quarterly capital report (form 80 and 90) was submitted on 04/21/2022.

# Annual Plan Capital Improvement Plan

Prepared for Submittal to DHCD

#### 7. Capital Planning System (CPS) updates

Our CPS facility data has been updated with current condition information, including changes resulting from projects completed in the past year, as of 03/02/2022.

#### 8. Project priorities

All the projects in our CIP are high priority (Priority 1 and 2 projects).

#### 9. High priority deficiencies

We have included all of our high priority (CPS priority 1 and 2) projects in our CIP.

#### 10. Accessibility

We are not aware of any accessibility deficiencies in our portfolio.

#### 11. Special needs development

Leominster Housing Authority does not have a special needs (167 or 689 programs) development.

#### 12. Energy and water consumption

Our 12 most recent monthly energy reports are for months 5/2021 to 4/2022.

The following table lists the DHCD thresholds for Per Unit Monthly (PUM) expense for electricity, natural gas, oil, and water use and the developments at the Housing Authority that have expenses in excess of the thresholds, if any.

	Electric PUM > Threshold	Gas PUM > Threshold	Oil PUM > Threshold	Water PUM > Threshold
Threshold PUM:	\$100	\$80	\$50	\$60
	667-03			705-2D
	667-05			705-2B
	667-04			705-2E
				705-2A

Installing low flow aerators on faucets and low flow toilets on unit turnover

# Annual Plan Capital Improvement Plan

Prepared for Submittal to DHCD

#### 13. Energy or water saving initiatives

Leominster Housing Authority is not currently pursuing any energy or water-saving audits or grants that could affect CIP project scope, costs or timing of projects.

#### 14. Vacancy rate

Our unadjusted vacancy rate reported to DHCD is as follows. (The unadjusted vacancy rate captured in these figures is the percentage of ALL housing units that are vacant, including both offline units being used for other purposes and units with DHCD vacancy waivers.)

3% c. 667 (DHCD Goal 2%)

7% c. 200 (DHCD Goal 2%)

33% c. 705 (DHCD Goal 2%)

Leominster Housing Authority will address the excess vacancies in the following manner: Unit turnovers are bringing apartments back online quicker due to the waning pandemic.

### Annual Plan 2023 Maintenance and Repair Plan

#### Maintenance and Repair Plan

#### **Maintenance Objective**

The goal of good property maintenance at a public housing authority is to serve the residents by assuring that the homes in which they live are decent, safe, and sanitary.

#### **About This Maintenance and Repair Plan**

This Maintenance & Repair Plan consists of several subsections describing maintenance systems followed by charts showing typical preventive maintenance, routine maintenance, and unit inspection tasks and schedules. These subsections are:

- a. Classification and Prioritization of Maintenance Tasks Defines and prioritizes types of work to be accomplished by maintenance staff and vendors. Explains how the housing authority is expected to respond to work orders (tasks or requests) based on the work order classification.
- b. **Emergency Response System** Defines what constitutes an emergency and how to notify staff of an emergency.
- c. **Normal Maintenance Response System** How to contact the maintenance staff for a non-emergency request.
- d. **Work Order Management** Description of the housing authority's system for managing work orders (tasks and requests).
- e. **Maintenance Plan Narrative & Policy Statement** Self-assessment, basic information, and goals for the coming year, along with a description of the housing authority's maintenance program.
- f. **Preventive Maintenance Schedule** A listing and schedule of tasks designed to keep systems and equipment operating properly, to extend the life these systems and equipment, and to avoid unexpected breakdowns.
- g. **Routine Maintenance Schedule** A listing and schedule of ordinary maintenance tasks such as mopping, mowing, raking, and trash collection required to keep the facilities in good condition.
- h. **Unit Inspections** Scheduling of annual unit inspections.

#### **Classification and Prioritization of Maintenance Tasks**

Maintenance items are tracked as "work orders" and are classified in the following categories. They are prioritized in the order listed. The following classifications and prioritization are required by the Department of Housing and Community Development (DHCD).

- I. **Emergencies** Emergencies are only those conditions which are **immediately threatening** to the life or safety of our residents, staff, or structures.
  - Goal: initiated with 24 to 48 hours.
- II. Vacancy Refurbishment Work necessary to make empty units ready for new tenants.
  - After emergencies, the refurbishment of vacancies for immediate re-occupancy
    has the highest priority for staff assignments. Everyday a unit is vacant is a day of
    lost rent.
  - Goal: vacancy work orders are completed within 30 calendar days or if not completed within that timeframe, LHA has a waiver.
- III. **Preventive Maintenance** Work which must be done to **preserve and extend the useful life** of various elements of your physical property and avoid emergency situations.
  - A thorough Preventive Maintenance Program and Schedule that deals with all elements of the physical property is provided later in the document.
  - The Preventive Maintenance Program is reviewed and updated annually and as new systems and facilities are installed.
- IV. **Programmed Maintenance** Work which is important and is completed to the greatest extent possible within time and budget constraints. Programmed maintenance is grouped and scheduled to make its completion as efficient as possible. Sources of programmed maintenance include:
  - Routine Work includes those tasks that need to be done on a regular basis to keep our physical property in good shape. (Mopping, Mowing, Raking, Trash, etc.)
  - Inspections are the other source of programmed maintenance.
    - o Inspections are visual and operational examinations of parts of our property to determine their condition.
    - o All dwelling units, buildings and sites must be inspected at least annually.
    - O Goal: Inspection-generated work orders are completed within 30 calendar days from the date of inspection, OR if cannot be completed within 30 calendar days, are added to the Deferred Maintenance Plan or the Capital Improvement Plan in the case of qualifying capital repairs (unless health/safety issue).
- V. **Requested Maintenance** Work which is requested by residents or others, does not fall into any category above, and should be accomplished as time and funds are available.
  - Requests from residents or others for maintenance work which does not fall into one of the other categories has the lowest priority for staff assignment.
  - Goal: Requested work orders are completed in 14 calendar days from the date
    of tenant request or if not completed within that timeframe (and not a health or
    safety issue), the task is added and completed in a timely manner as a part of
    the Deferred Maintenance Plan and/or CIP.

### Annual Plan 2023 Maintenance and Repair Plan

#### **Emergency Request System**

For emergency requests call the numbers listed here. Qualifying emergency work requests are listed below.

METHOD	CONTACT INFO.	TIMES
Call Answering Service	978-537-5300	4:01 p.m. to 8:29 a.m.
Call LHA at Phone Number	978-537-5300	8:30 a.m. to 4:00 p.m.

Threats to life or safety, on-call staff member must be notified for all instances that are not listed in the above emergency categories that are judged by the vendor to be severe enough to threaten the life or safety of the resident. The on-call staff member will take any appropriate action deemed necessary.

List of Emergencies - Emergencies are those conditions which are immediately threatening to the life or safety of our residents, staff, or structures. The following is a list of typical conditions that warrant an emergency response. If there is an emergency condition whether or not enumerated on this list please notify the office or answering service at the numbers listed above. If you have any questions regarding this list or other matters that may constitute an emergency, please contact the Leominster Housing Authority main office.

QUALIFYING EMERGENCY WORK REQUESTS
Fires of any kind (Call 911)
Gas leaks/ Gas odor (Call 911)
No electric power in unit
Electrical hazards, sparking outlets
Broken water pipes, flood
No water/ unsafe water
Sewer or toilet blockage
Roof leak
Lock outs
Door or window lock failure
No heat
No hot water
Snow or ice hazard condition
Dangerous structural defects
Inoperable smoke/CO detectors, beeping or chirping
Elevator stoppage or entrapment

#### **Normal Maintenance Request Process**

Make normal (non-emergency) maintenance requests using the following methods:

METHOD	CONTACT INFO.	TIMES
Text Phone Number		
Call Answering Service	978-537-5300	4:01 p.m 8:29 a.m. M-F
Call Housing Authority Office	978-537-5300	8:30 a.m 4:00 p.m. M-F
Submit Online at Website		
Email to Following Email		
Other		

#### **Work Order Management**

A. DHCD review of this housing authority's operations shows that the authority uses the following system for tracking work orders:

Type of work order system:

Work order classification used:

Emergency	
Vacancy	
Preventative	
Maintenance	
Routine	
Inspections	
Tenant Requests	·

B. We also track deferred maintenance tasks in our work order system.

C. Our work order process includes the following steps:

Step	Description	Checked steps are used by LHA
1	Maintenance Request taken/submitted per the standard procedures listed above for the Emergency Request System and the Normal Maintenance Request Process.	<b>V</b>
2	Maintenance Requests logged into the work system	<b>✓</b>
3	Work Orders generated	$\checkmark$
4	Work Orders assigned	<b>✓</b>
5	Work Orders tracked	$\checkmark$
6	Work Orders completed/closed out	<b>✓</b>
7	Maintenance Reports or Lists generated	<b>✓</b>

D. Additional comments by the LHA regarding work order management:

Receptionist takes call and creates work order. Work order is then assigned electronically to appropriate maintenance staff based on site assignment. Maintenance uses a tablet to record notes and then closes work order. Work orders are tracked using our software HAB Inc.

#### **Maintenance Plan Narrative**

Following are Leominster Housing Authority's answers to questions posed by DHCD.

A. Narrative Question #1: How would you assess your Maintenance Operations based on feedback you've received from staff, tenants, DHCD's Performance Management Review (PMR) & Agreed Upon Procedures (AUP), and any other sources?

Our maintenance operation is sound.

B. Narrative Question #2: What changes have you made to maintenance operations in the past year?

We added a new maintenance staff position for custodial services and grounds.

C. Narrative Question #3: What are your maintenance goals for this coming year?

We are currently exploring new work order management systems.

### Annual Plan 2023 Maintenance and Repair Plan

#### D. Maintenance Budget Summary

The budget numbers shown below are for the consolidated budget only. They do not include values from supplemental budgets, if any.

	Total Regular Maintenance Budget	Extraordinary Maintenance Budget
Last Fiscal Year Budget	\$582,206.00	\$120,090.00
Last Fiscal Year Actual Spending	\$569,909.00	\$120,319.00
Current Fiscal Year Budget	\$667,387.00	\$90,000.00

#### E. Unit Turnover Summary

# Turnovers Last Fiscal Year	43
Average time from date vacated to make Unit "Maintenance Ready"	192 days
Average time from date vacated to	
lease up of unit	225 days

#### **Attachments**

These items have been prepared by the Leominster Housing Authority and appear on the following pages:

<u>Preventive Maintenance Schedule</u> - a table of preventive maintenance items showing specific tasks, who is responsible (staff or vendor), and the month(s) they are scheduled

<u>Deferred Maintenance Schedule</u> - a table of maintenance items which have been deferred due to lack of resources.

Development	Catagony	Task	Convice Type	Completed By	Task Interval	Task Date
Laurie Drive	Category	Heat On	Service Type Routine	Staff		September 15th
	Heating					·
Laurie Drive	Heating	Service	Routine	Staff	Annual	July 15th
Laurie Drive	Heating	Heat Off	Routine	Staff Staff	Annual	June 15th
Notre Dame	Heating	Heat On	Routine			September 15th
Notre Dame	Heating	Service	Routine	Staff	Annual	July 15th
Notre Dame	Heating	Heat off	Routine	Staff	Annual	June 15th
Sunset Towers	Heating	Stairwell heat on	Routine	Staff		September 15th
Sunset Towers	Heating	Stairwell heat off	Routine	Staff	Annual	June 15th
LaPierre East	Heating	Stairwell Heat On	Routine	Staff	Annual	September 15th
LaPierre East	Heating	Stairwell heat off	Routine	Staff	Annual	June 15th
Ann O'Connor	Heating	Filters (Clean/Replace)	Preventive Maintenance	Staff	Annual	During Unit Inspection
Ann O'Connor	Heating	Coils (Clean)	Preventive Maintenance	Staff		April 15th
Allencrest	Heating	Service	Preventive Maintenance	Staff	Annual	July 15th
Allencrest Learning Center	Heating	Service	Preventive Maintenance	Staff	Annual	July 15th
Allencrest	Heating	Filters (Clean/Replace)	Preventive Maintenance	Staff	Annual	During Unit Inspection
Allencrest Learning Center	Heating	Heat Off	Routine	Staff	Annual	June 15th
Allencrest Learning Center	Heating	Heat On	Routine	Staff	Annual	September 15th
Scattered	Heating	Service	Preventive Maintenance	Staff	Annual	July 15th
LDC Scattered Sites	Heating	Service	Preventive Maintenance	Contractor	Annual	July
Sunset Towers	Air Conditioning	Office AC On	Routine	Staff	Annual	June 15th
Sunset Towers	Air Conditioning	Office AC Inspect, clean coils, filter replacement	Routine	Staff	Annual	April 15th
Sunset Towers	Air Conditioning	Community Room On	Routine	Staff	Annual	June 15th
Sunset Towers	Air Conditioning	Community Room Off	Routine	Staff	Annual	September 15th
LaPierre East	Air Conditioning	Community Room On	Routine	Staff	Annual	June 15th
LaPierre East	Air Conditioning	Community Room Off	Routine	Staff	Annual	September 15th
Allencrest learning Center	Air Conditioning	AC On	Routine	Staff	Annual	June 15th
Allencrest learning Center	Air Conditioning	AC Off	Routine	Staff	Annual	September 15th
Laurie Drive	Building Envelope	Inspection of roofs, siding, and windows	Routine	Staff	Annual	October 1st
Sunset Towers	Building Envelope	Inspection of roofs, siding, and windows	Routine	Staff	Annual	October 1st
LaPierre East	Building Envelope	Inspection of roofs, siding, and windows	Routine	Staff	Annual	October 1st
Notre Dame	Building Envelope	Inspection of roofs, siding, and windows	Routine	Staff	Annual	October 1st
Ann O'Connor	Building Envelope	Inspection of roofs, siding, and windows	Routine	Staff	Annual	October 1st
Allencrest	Building Envelope	Inspection of roofs, siding, and windows	Routine	Staff	Annual	October 1st
Allencrest Learning Center	Building Envelope	Inspection of roofs, siding, and windows	Routine	Staff	Annual	October 1st
Rockwell Village	Building Envelope	Inspection of roofs, siding, and windows	Routine	Staff	Annual	October 1st
LDC Scattered Sites	Building Envelope	Inspection of roofs, siding, and windows	Routine	Staff	Annual	October 1st
Notre Dame	Sump Pumps	Inspection	Routine	Staff	Weekly	Friday
Sunset Towers	Sump Pumps	Inspection	Routine	Staff	Weekly	Friday
Laurie Drive	Hot Water Tanks	Inspection	Routine	Staff	Annual	July 15th
Notre Dame	Hot Water Tanks	Inspection	Routine	Staff	Annual	July 15th
Sunset Towers	Hot Water Tanks	Inspection	Routine	Staff	Annual	July 15th
LaPierre East	Hot Water Tanks	Inspection	Routine	Staff	Annual	July 15th
Ann O'Connor	Hot Water Tanks	Inspection	Routine	Staff	Annual	July 15th
Allencrest	Hot Water Tanks	Inspection	Routine	Staff	Annual	July 15th
Laurie Drive	Fire Alarm System	Inspection of Fire Panel and Devices	Routine	Contractor	Annual	January
Notre Dame	Fire Alarm System	Inspection of Fire Panel and Devices	Routine	Contractor	Annual	February
Sunset Towers	Fire Alarm System	Inspection of Fire Panel and Devices	Routine	<del> </del>	Annual	January
LaPierre East	Fire Alarm System	Inspection of Fire Panel and Devices	Routine	Contractor	Annual	January
Ann O'Connor	Fire Alarm System	Inspection of Fire Panel and Devices	Routine	<del> </del>	Annual	February
Allencrest learning Center	Fire Alarm System	Inspection of Fire Panel and Devices	Routine	<del> </del>	Annual	February
Laurie Drive	Fire Extinguisher	Inspection	Routine	Contractor	Annual	March
Notre Dame	Fire Extinguisher	·	Routine			March
Notic Danie	I II C LAUTIGUISTICI	Порссион	Noutine	Contractor	Milliagi	INIGICII

Sunset Towers	Fire Extinguisher	Inspection including fire blankets	Routine	Contractor	Annual	March
LaPierre East	Fire Extinguisher	Inspection including fire blankets	Routine	Contractor	Annual	March
Ann O'Connor	Fire Extinguisher	Inspection	Routine	Contractor	Annual	March
Ann O'Connor	Smoke Detectors and CO Detectors	Inspect and replace battery	Routine	Staff	Annual	During Unit Inspection
Laurie Drive	Smoke Detectors and CO Detectors	Inspect and replace battery	Routine	Staff	Annual	During Unit Inspection
Notre Dame	Smoke Detectors and CO Detectors	Inspect and replace battery	Routine	Staff	Annual	During Unit Inspection
Sunset Towers	Smoke Detectors and CO Detectors	Inspect and replace battery	Routine	Staff	Annual	During Unit Inspection
LaPierre East	Smoke Detectors and CO Detectors	Inspect and replace battery	Routine	Staff	Annual	During Unit Inspection
Rockwell Village	Smoke Detectors and CO Detectors	Inspect and replace battery	Routine	Staff	Annual	During Unit Inspection
LDC Scattered Sites	Smoke Detectors and CO Detectors	Inspect and replace battery	Routine	Staff	Annual	During Unit Inspection
Scattered Sites	Smoke Detectors and CO Detectors	Inspect and replace battery	Routine	Staff	Annual	During Unit Inspection
All	Vehicles	Inspection of body, tires, brakes, etc.	Routine	Staff	Weekly	Wednesday
ΔII	Vehicles	Lube , Oil, Filter	Preventive Maintenance	Contractor	Semi-Annual	April
All	Vehicles	Lube , Oil, Filter	Preventive Maintenance	Contractor	Semi-Annual	October
All	Vehicles	State Inspection	Preventive Maintenance	Contractor	Annual	Various
Sunset Towers	Elevators	Inspection	Routine	Contractor	Monthly	Various
LaPierre East	Elevators		Routine		Monthly	Various
Sunset Towers	Elevators	Inspection Service	Preventive Maintenance	Contractor Contractor	Monthly	Various
LaPierre East	Elevators	Service	Preventive Maintenance	†	Monthly	Various
Sunset Towers		Inspection including hoist	Routine	Contractor Staff	<u> </u>	
LaPierre East	Compactors		Routine	Staff	Annual	August 15th
	Compactors	Inspection including hoist	Preventive Maintenance	†	Annual	August 15th
Sunset Towers	Compactors	Service including hoist	Preventive Maintenance	Contractor	Annual Annual	August
LaPierre East	Compactors Trash Rooms and Chutes	Service including hoist Clean trash room and trash chutes		Contractor	<b>+</b>	August
Sunset Towers			Routine	Staff	Semi-Annual	April 1st
LaPierre East	Trash Rooms and Chutes	Clean trash room and trash chutes	Routine	Staff	Semi-Annual	April 1st
Sunset Towers	Trash Rooms and Chutes	Clean trash room and trash chutes	Routine	Staff	Semi-Annual	October 1st
LaPierre East	Trash Rooms and Chutes	Clean trash room and trash chutes	Routine	Staff	Semi-Annual	October 1st
Ann O'Connor	Annual Unit Inspections	Unit Inspection	Routine	Contractor	Annual	Various
Laurie Drive	Annual Unit Inspections	Unit Inspection	Routine	Contractor	Annual	Various
Notre Dame	Annual Unit Inspections	Unit Inspection	Routine	Contractor	Annual	Various
Sunset Towers	Annual Unit Inspections	Unit Inspection	Routine	Contractor	Annual	Various
LaPierre East	Annual Unit Inspections	Unit Inspection	Routine	Contractor	Annual	Various
Allencrest	Annual Unit Inspections	Unit Inspection	Routine	Contractor	Annual	Various
Scattered Sites	Annual Unit Inspections	Unit Inspection	Routine	Contractor	Annual	Various
Sunset Towers	Emergency Generator	Service	Preventive Maintenance	Contractor	Monthly	Various
LaPierre East	Emergency Generator	Service	Preventive Maintenance	Contractor	Monthly	Various
Laurie Drive	Lawn Mowers	Spring Service	Preventive Maintenance	Staff	Seasonal	April 1st
Notre Dame	Lawn Mowers	Spring Service	Preventive Maintenance	Staff	Seasonal	April 1st
Allencrest	Lawn Mowers	Spring Service	Preventive Maintenance	Staff	Seasonal	April 1st
Laurie Drive	Lawn Mowers	Fall Service	Preventive Maintenance	Staff	Seasonal	October 15th
Notre Dame	Lawn Mowers	Fall Service	Preventive Maintenance	Staff	Seasonal	October 15th
Allencrest	Lawn Mowers	Fall Service	Preventive Maintenance	Staff	Seasonal	October 15th
Laurie Drive	Snow Blowers	Fall Service	Preventive Maintenance	Staff	Seasonal	October 15th
Notre Dame	Snow Blowers	Fall Service	Preventive Maintenance	Staff	Seasonal	October 15th
Sunset Towers	Snow Blowers	Fall Service	Preventive Maintenance	Staff	Seasonal	October 15th
LaPierre East	Snow Blowers	Fall Service	Preventive Maintenance	Staff	Seasonal	October 15th
Allencrest	Snow Blowers	Fall Service	Preventive Maintenance	Staff	Seasonal	October 15th
Ann O'Connor	Community Room	Vacuum, clean tables, countertops, and appliances	Routine	Staff	Weekly	Friday
Laurie Drive	Community Room	Vacuum, clean tables, countertops, and appliances	Routine	Staff	Weekly	Friday
Notre Dame	Community Room	Vacuum, clean tables, countertops, and appliances	Routine	Staff	Weekly	Friday
Sunset Towers	Community Room	Vacuum, clean tables, countertops, and appliances	Routine	Staff	Weekly	Friday
Sunset Towers	Hallways	Steam clean carpet on each floor	Routine	Contractor	Annual	July 20th
LaPierre East	Community Room	Vacuum, clean tables, countertops, and appliances	Routine	Staff	Weekly	Friday

Allow areast Learning Contar	Community Doors	Vacuum alaan tablaa aayuntartana and anniismaaa	Doubing.	C+ett	Maakk	Faidon
Allencrest Learning Center	Community Room	Vacuum, clean tables, countertops, and appliances	Routine	Staff	Weekly	Friday
Ann O'Connor	Community Room	Wash Furniture, Walls, and Windows	Routine	Staff	Annual	April 15th
Laurie Drive	Community Room	Wash Furniture, Walls, and Windows	Routine	Staff	Annual	April 15th
Notre Dame	Community Room	Wash Furniture, Walls, and Windows	Routine	Staff	Annual	April 15th
Sunset Towers	Community Room	Wash Furniture, Walls, and Windows	Routine	Staff	Annual	April 15th
LaPierre East	Community Room	Wash Furniture, Walls, and Windows	Routine	Staff	Annual	April 15th
Allencrest Learning Center	Community Room	Wash Furniture, Walls, and Windows	Routine	Staff		April 15th
Ann O'Connor	Dryer Vents	Clean	Routine	Contractor	Annual	April 15th
Laurie Drive	Dryer Vents	Clean	Routine	Contractor	Annual	Various
Notre Dame	Dryer Vents	Clean	Routine	Contractor	Annual	Various
Sunset Towers	Dryer Vents	Clean	Routine	Contractor	Annual	Various
LaPierre East	Dryer Vents	Clean	Routine	Contractor	Annual	Various
Scattered Sites	Gutters	Clean	Routine	Contractor	Annual	November 15th
Ann O'Connor	Gutters	Clean	Routine	Contractor	Annual	November 15th
Notre Dame	Gutters	Clean	Routine	Contractor	Annual	November 15th
Rockwell Village	Gutters	Clean	Routine	Contractor	Annual	November 15th
Sunset Towers	Defibrillator	Inspection	Routine	Staff	Annual	June 15Th
LaPierre East	Defibrillator	Inspection	Routine	Staff	Annual	June 15Th
Ann O'Connor	Eyewash Station, First Aid Kits	Inspection	Routine	Staff	Annual	June 15Th
Laurie Drive	Eyewash Station, First Aid Kits	Inspection	Routine	Staff	Annual	June 15Th
Notre Dame	Eyewash Station, First Aid Kits	Inspection	Routine	Staff	Annual	June 15Th
Sunset Towers	Eyewash Station, First Aid Kits	Inspection	Routine	Staff	Annual	June 15Th
LaPierre East	Eyewash Station, First Aid Kits	Inspection	Routine	Staff	Annual	June 15Th
Ann O'Connor	Dumpsters	Clean	Routine	Contractor	Seasonal	Various
Laurie Drive	Dumpsters	Clean	Routine	Contractor	Seasonal	Various
Notre Dame	Dumpsters	Clean	Routine	Contractor	Seasonal	Various
Sunset Towers	Dumpsters	Clean	Routine	Contractor	Seasonal	Various
LaPierre East	Dumpsters	Clean	Routine	Contractor	Seasonal	Various
Allencrest	Dumpsters	Clean	Routine	Contractor	Seasonal	Various
Rockwell Village	Dumpsters	Clean	Routine	Contractor	Seasonal	Various
Ann O'Connor	Portable Generators	Service	Routine	Staff	Annual	October 15th
Notre Dame	Portable Generators	Service	Routine	Staff	Annual	October 15th
Sunset Towers	Fire Sprinkler Testing	Test	Routine	Contractor	Annual	January
LaPierre East	Fire Sprinkler Testing	Test	Routine	Contractor	Annual	January
Rockwell Village	Fire Sprinkler Testing	Test	Routine	Contractor	Annual	January
Ann O'Connor	Buildings and Grounds	Inspect property grounds, flags, and signage	Routine	Staff	Annual	April 15th
Laurie Drive	Buildings and Grounds	Inspect property grounds, flags, and signage	Routine	Staff	Annual	April 15th
Notre Dame	Buildings and Grounds	Inspect property grounds, flags, and signage	Routine	Staff	Annual	April 15th
Sunset Towers	Buildings and Grounds	Inspect property grounds, flags, and signage	Routine	Staff	Annual	April 15th
LaPierre East	Buildings and Grounds	Inspect property grounds, flags, and signage	Routine	Staff	Annual	April 15th
Allencrest	Buildings and Grounds	Inspect property grounds, flags, and signage	Routine	Staff	Annual	April 15th
Sunset Towers	Buildings and Grounds	Inspect property grounds, flags, and signage	Routine	Staff	Annual	April 15th
LaPierre East	Buildings and Grounds	Inspect property grounds, flags, and signage	Routine	Staff	Annual	April 15th
Rockwell Village	Buildings and Grounds	Inspect property grounds, flags, and signage	Routine	Staff	Annual	April 15th
Ann O'Connor	Pest Control Inspection	Inspect property and common areas for evidence of pests	Routine	Contractor	Monthly	Various
Laurie Drive	Pest Control Inspection	Inspect property and common areas for evidence of pests	Routine	Contractor	Monthly	Various
Notre Dame	Pest Control Inspection	Inspect property and common areas for evidence of pests	Routine	Contractor	Monthly	Various
Sunset Towers	Pest Control Inspection	Inspect property and common areas for evidence of pests	Routine	Contractor	Monthly	Various
LaPierre East	Pest Control Inspection	Inspect property and common areas for evidence of pests	Routine	Contractor	Monthly	Various
Allencrest	Pest Control Inspection	Inspect property and common areas for evidence of pests	Routine	Contractor	Monthly	Various
Ann O'Connor	Clean Staff Offices	Vacuum, sweep floor, clean bathrooms, take out trash	Routine	Staff	Weekly	Friday
Laurie Drive	Clean Staff Offices	Vacuum, sweep floor, clean bathrooms, take out trash	Routine	Staff	Weekly	Friday
Notre Dame	Clean Staff Offices	Vacuum, sweep floor, clean bathrooms, take out trash	Routine	Staff	Weekly	Friday
	1 - 3	1	1	1,	,	/

<u> </u>				Tai. cc	I	1
Sunset Towers	Clean Staff Offices	Vacuum, sweep floor, clean bathrooms, take out trash	Routine	Staff	Weekly	Friday
LaPierre East	Clean Staff Offices	Vacuum, sweep floor, clean bathrooms, take out trash	Routine	Staff	Weekly	Friday
Allencrest	Clean Staff Offices	Vacuum, sweep floor, clean bathrooms, take out trash	Routine	Staff	Weekly	Friday
	Clean Hallways, Stairwells, Common					
Ann O'Connor	Areas, Garage, and Dumpster Rooms	Vacuum, sweep floor, clean bathrooms, take out trash	Routine	Staff	Weekly	Friday
	Clean Hallways, Stairwells, Common					
Laurie Drive	Areas, Garage, and Dumpster Rooms	Vacuum, sweep floor, clean bathrooms, take out trash	Routine	Staff	Weekly	Friday
	Clean Hallways, Stairwells, Common					
Notre Dame	Areas, Garage, and Dumpster Rooms	Vacuum, sweep floor, clean bathrooms, take out trash	Routine	Staff	Weekly	Friday
	Clean Hallways, Stairwells, Common					
Sunset Towers	Areas, Garage, and Dumpster Rooms	Vacuum, sweep floor, clean bathrooms, take out trash	Routine	Staff	Weekly	Friday
	Clean Hallways, Stairwells, Common					
LaPierre East	Areas, Garage, and Dumpster Rooms	Vacuum, sweep floor, clean bathrooms, take out trash	Routine	Staff	Weekly	Friday
	Clean Hallways, Stairwells, Common					
Allencrest	Areas, Garage, and Dumpster Rooms	Vacuum, sweep floor, clean bathrooms, take out trash	Routine	Staff	Weekly	Friday
	Clean Hallways, Stairwells, Common					
LDC Scattered Sites	Areas, Garage, and Dumpster Rooms	Vacuum, sweep floor, clean bathrooms, take out trash	Routine	Staff	Weekly	Friday
Ann O'Connor	Lawn Mowing and Shrub Trimming	Mow lawns, weed whack, and trim shrubs	Routine	Staff	Seasonal	Weekly excluding winter-Tuesday (Weather Permitting)
Laurie Drive	Lawn Mowing and Shrub Trimming	Mow lawns, weed whack, and trim shrubs	Routine	Staff	Seasonal	Weekly excluding winter-Tuesday (Weather Permitting)
Notre Dame	Lawn Mowing and Shrub Trimming	Mow lawns, weed whack, and trim shrubs	Routine	Staff	Seasonal	Weekly excluding winter-Tuesday (Weather Permitting)
Sunset Towers	Lawn Mowing and Shrub Trimming	Mow lawns, weed whack, and trim shrubs	Routine	Staff	Seasonal	Weekly excluding winter-Tuesday (Weather Permitting)
LaPierre East	Lawn Mowing and Shrub Trimming	Mow lawns, weed whack, and trim shrubs	Routine	Staff	Seasonal	Weekly excluding winter-Tuesday (Weather Permitting)
Allencrest	Lawn Mowing and Shrub Trimming	Mow lawns, weed whack, and trim shrubs	Routine	Staff	Seasonal	Weekly excluding winter-Tuesday (Weather Permitting)
Rockwell Village	Lawn Mowing and Shrub Trimming	Mow lawns, weed whack, and trim shrubs	Routine	Staff	Seasonal	Weekly excluding winter-Tuesday (Weather Permitting)
LDC Scattered Sites	Lawn Mowing and Shrub Trimming	Mow lawns, weed whack, and trim shrubs	Routine	Staff	Seasonal	Weekly excluding winter-Tuesday (Weather Permitting)
Ann O'Connor	Spring Cleanup	Rake Leaves, remove branches, and apply new mulch	Routine	Staff	Seasonal	April 15th
Laurie Drive	Spring Cleanup	Rake Leaves, remove branches, and apply new mulch	Routine	Staff	Seasonal	April 15th
Notre Dame	Spring Cleanup	Rake Leaves, remove branches, and apply new mulch	Routine	Staff	Seasonal	April 15th
Sunset Towers	Spring Cleanup	Rake Leaves, remove branches, and apply new mulch	Routine	Staff	Seasonal	April 15th
LaPierre East	Spring Cleanup	Rake Leaves, remove branches, and apply new mulch	Routine	Staff	Seasonal	April 15th
Allencrest	Spring Cleanup	Rake Leaves, remove branches, and apply new mulch	Routine	Staff	Seasonal	April 15th
Rockwell Village	Spring Cleanup	Rake Leaves, remove branches, and apply new mulch	Routine	Staff	Seasonal	April 15th
LDC Scattered Sites	Spring Cleanup	Rake Leaves, remove branches, and apply new mulch	Routine	Staff	Seasonal	April 15th
Ann O'Connor	Fall Cleanup	Rake Leaves and Remove Branches	Routine	Staff	Seasonal	November 15th
Laurie Drive	Fall Cleanup	Rake Leaves and Remove Branches	Routine	Staff	Seasonal	November 15th
Notre Dame	Fall Cleanup	Rake Leaves and Remove Branches	Routine	Staff	Seasonal	November 15th
Sunset Towers	Fall Cleanup	Rake Leaves and Remove Branches	Routine	Staff	Seasonal	November 15th
LaPierre East	Fall Cleanup	Rake Leaves and Remove Branches	Routine	Staff	Seasonal	November 15th
Allencrest	Fall Cleanup	Rake Leaves and Remove Branches	Routine	Staff	Seasonal	November 15th
Rockwell Village	Fall Cleanup	Rake Leaves and Remove Branches	Routine	Staff	Seasonal	November 15th
LDC Scattered Sites	Fall Cleanup	Rake Leaves and Remove Branches	Routine	Staff	Seasonal	November 15th
Ann O'Connor	Lighting	Inspect interior and exterior lighting	Routine	Staff	Weekly	Monday
Laurie Drive	Lighting	Inspect interior and exterior lighting	Routine	Staff	Weekly	Monday
Notre Dame	Lighting	Inspect interior and exterior lighting	Routine	Staff	Weekly	Monday
Sunset Towers	Lighting	Inspect interior and exterior lighting	Routine	Staff	Weekly	Monday
LaPierre East	Lighting	Inspect interior and exterior lighting	Routine	Staff	Weekly	Monday

Allencrest	Lighting	Inspect interior and exterior lighting	Routine	Staff	Weekly	Monday
Rockwell Village	Lighting	Inspect interior and exterior lighting	Routine	Staff	Weekly	Monday
LDC Scattered Sites	Lighting	Inspect interior and exterior lighting	Routine	Staff	Weekly	Monday
Ann O'Connor	Laundry Rooms	Vacuum, sweep floor, take out trash	Routine	Staff	Weekly	Friday
Laurie Drive	Laundry Rooms	Vacuum, sweep floor, take out trash	Routine	Staff	Weekly	Friday
Notre Dame	Laundry Rooms	Vacuum, sweep floor, take out trash	Routine	Staff	Weekly	Friday
Sunset Towers	Laundry Rooms	Vacuum, sweep floor, take out trash	Routine	Staff	Weekly	Friday
LaPierre East	Laundry Rooms	Vacuum, sweep floor, take out trash	Routine	Staff	Weekly	Friday
Sunset Towers	Elevator Cars	Vacuum, sweep floor, clean tracks and sensors	Routine	Staff	Weekly	Friday
LaPierre East	Elevator Cars	Vacuum, sweep floor, clean tracks and sensors	Routine	Staff	Weekly	Friday
LaPierre East	Rubbish Room Barrels	Clean and Disinfect	Routine	Staff	Weekly	Friday

WO Req#	Unit	Tenant	Call in Date	Work to do
42707	George St. Internal, , Leominster, MA	Non-dwelling	4/29/2019	Carpet patching needed where old heaters were removed in place of heat pumps
43296	Laurie Drive Internal, , Leominster, MA	Non-dwelling	6/19/2019	Paint all exterior doors.
43310	Laurie Drive Internal, , Leominster, MA	Non-dwelling	6/20/2019	Trim back and keep away from buildings all low hanging tree branches in rear driveway.
46391	LaPierre Internal, , Leominster, MA	Non-dwelling	2/26/2020	Replace foggy windows caused by failing seals
46662	LaPierre Internal, , Leominster, MA	Non-dwelling	3/24/2020	Repair several peeling ceilings
46663	Sunset Towers Internal, , Leominster, MA	Non-dwelling	3/24/2020	Replaced foggy windows due to failing window seals- See Deferred work list from Director of Facilities
49043	Notre Dame/Arlington St. Internal, , Leominster, MA	Non-dwelling	11/17/2020	Exterior concrete deck and stairs spalling.
50728	George St. Internal, , Leominster, MA	Non-dwelling	5/11/2021	Exterior wood shake siding and trim needs painting- (re siding with vinyl preferibly)
51009	LaPierre Internal, , Leominster, MA	Non-dwelling	6/4/2021	Call for aids working but also setting off other units- Recommend removing system
52302	LaPierre Internal, , Leominster, MA	Non-dwelling	9/27/2021	Repair hallway ceilings
54008	9-B Crossman Avenue, , Leominster, MA 01453	Laura E Pedraza	3/8/2022	Replaced Kitchen floor.
54009	15-A Crossman Avenue, , Leominster, MA 01453	Yamara I Martinez Ms.	3/8/2022	Tub needs to be refinished.

#### **Operating Budget**

The tables on the following pages show the approved budget and actual income and spending per budget account (row) for the fiscal year ending 12/31/2021. It also shows the approved budget for the current year (2022) if there is one, and the percent change from last year's spending to this year's approved budget. The final column shows the current approved amount for each account divided by the number of housing units and by 12 months to show the amount per unit per month (PUM). The chart does not show a draft budget for the coming fiscal year as that will typically be developed in the final month of the fiscal year.

The budget format and accounts are mandated by the Department of Housing and Community Development (DHCD). For a better understanding of the accounts and discussion of special situations see the notes following the budget tables and the "Definitions of Accounts" at the end of this section.

The LHA maintains a consolidated budget (400-1) for all state-aided 667 (Elderly), 200 (family), and 705 (scattered site family) developments owned by the LHA. It does not maintain separate budgets for each development.

#### **Operating Reserve**

The LHA's operating reserve is the amount of funds that an LHA sets aside to sustain itself during lean years, or to remedy urgent health and safety concern or address deferred maintenance items. In addition, while DHCD approves a fixed non-utility operating budget level for every LHA (called the Allowable Non-Utility Expense Level, or ANUEL), LHAs can propose a budget that exceeds that level, with the additional cost to be funded from the Operating Reserve, as long as the reserve will still remain above the minimum threshold set by DHCD.

DHCD defines a full (100%) Operating Reserve (OR) amount to be equal to one-half of the previous year's operating expenses and requires LHAs to maintain a minimum OR of 35% of this amount to cover any unplanned but urgent needs that may arise during the year and that can't be funded by the operating budget. If the reserve is between 20% and 35% of the full level, the LHA must obtain prior written approval from DHCD to spend reserve funds, unless the expense is to resolve a health and safety issue. If the reserve is below the 20% level, the LHA can only spend OR funds on health and safety issues. In both cases, the LHA should address the health and safety issue immediately but must retroactively inform DHCD and obtain its approval.

The Leominster Housing Authority operating reserve at the end of fiscal year 2021 was \$893,867.00, which is 65.1% of the full reserve amount defined above.

Consolidated Budget (400-1) for all state-aided 667 (Elderly), 200 (family), and 705 (scattered site family) developments owned by Leominster Housing Authority.

	owned by Leominster Housing Authority.								
REVENUE									
		2021	2021 Actual	2022	% Change	2022 Dollars			
		Approved	Amounts	Approved	from 2021	Budgeted			
Account		Revenue	Received	Revenue	Actual to	per Unit per			
Number	Account Class	Budget		Budget	2022 Budget	Month			
3110	Shelter Rent - Tenants	\$2,195,018.00	\$2,191,715.00	\$2,176,620.00	-0.7%	\$425.79			
3111	Shelter Rent - Tenants - Fraud/Retroactive	\$0.00	\$0.00	\$0.00	0%	\$0.00			
3115	Shelter Rent - Federal Section 8	\$0.00	\$0.00	\$0.00	0%	\$0.00			
3190	Nondwelling Rentals	\$0.00	\$0.00	\$0.00	0%	\$0.00			
3400	Administrative Fee - MRVP	\$0.00	\$0.00	\$0.00	0%	\$0.00			
3610	Interest on Investments - Unrestricted	\$2,100.00	\$1,360.00	\$1,400.00	2.9%	\$0.27			
3611	Interest on Investments - Restricted	\$0.00	\$0.00	\$0.00	0%	\$0.00			
3690	Other Revenue	\$21,000.00	\$18,593.00	\$20,000.00	7.6%	\$3.91			
3691	Other Revenue - Retained	\$255,633.00	\$222,930.00	\$240,000.00	7.7%	\$46.95			
3692	Other Revenue - Operating Reserves	\$0.00	\$0.00	\$0.00	0%	\$0.00			
3693	Other Revenue - Energy Net Meter	\$84,704.00	\$79,436.00	\$79,436.00	0%	\$15.54			
3801	Operating Subsidy - DHCD (4001)	\$185,161.00	\$152,662.00	\$238,816.00	56.4%	\$46.72			
3802	Operating Subsidy - MRVP Landlords	\$0.00	\$0.00	\$0.00	0%	\$0.00			
3803	Restricted Grants Received	\$0.00	\$0.00	\$0.00	0%	\$0.00			
3920	Gain/Loss From Sale/Disp. of Prop.	\$0.00	\$0.00	\$0.00	0%	\$0.00			
3000	TOTAL REVENUE	\$2,743,616.00	\$2,666,696.00	\$2,756,272.00	3.4%	\$539.18			

Consolidated Budget (400-1) for all state-aided 667 (Elderly), 200 (family), and 705 (scattered site family) developments owned by Leominster Housing Authority.

#### **EXPENSES** 2022 % Change 2022 2021 **Dollars** from 2021 2021 Actual **Approved** Approved Budgeted Actual to Amounts Account Expense Expense 2022 Budget. per Unit per Spent Number Account Class Budget **Budget** Month -5.6% \$126.20 4110 Administrative Salaries \$692,036.00 \$683,197.00 \$645,149.00 \$12,420.00 -100% \$0.00 4120 \$0.00 \$0.00 Compensated Absences \$5,000.00 \$5,000.00 20.5% \$0.98 4130 Legal \$4,150.00 \$0.29 \$1,200.00 \$1,500.00 4140 Members Compensation \$1,400,00 7.1% 4150 Travel & Related Expenses \$2,084.00 \$1,755.00 \$2,500.00 42.5% \$0.49 Accounting Services \$16,896.00 -0.7% \$3.31 \$18,780.00 4170 \$17,023.00 \$2.15 \$9,822.00 \$9,822.00 \$11,006.00 4171 Audit Costs 12.1% \$0.00 4180 Penalties & Interest \$0.00 \$0.00 \$0.00 0% 4190 Administrative Other \$96,450.00 \$95,477.00 \$88,929.00 -6.9% \$17.40 \$2,198.00 \$2,198.00 4191 Tenant Organization \$0.00l 100% \$0.43 \$773,178.00 \$151.25 4100 TOTAL ADMINISTRATION \$827,570.00 \$825,244.00 -6.3% 4310 lWater \$138,693.00 \$98,936.00 \$115,291.00 16.5% \$22.55 4320 \$519,883.00 \$471,764.00 \$92.29 Electricity \$478,588.00 -1.4% \$7.67 \$38,820.00 \$33,805.00 \$39,217.00 4330 lGas 16% \$0.00 4340 lFuel \$0.00 \$158,873.00 \$0.00 -100% \$169,408.00 4360 Net Meter Utility Debit/Energy \$0.00 \$144,000.00 100% \$28.17 Conservation 4390 Other \$0.00 \$759.00 \$0.00 -100% \$0.00 Solar Operator Costs \$212,102.00 \$195,091.00 -0.8% \$38.16 4391 \$196,629.00 Net Meter Utility Credit (Negative \$-382,510.00 \$-355,501.00 \$-339,091.0 4392 -4.6% \$-66.33 Amount) 4300 TOTAL UTILITIES \$696,396.00 \$612,089.00 \$626,272.00 2.3% \$122.51

Consolidated Budget (400-1) for all state-aided 667 (Elderly), 200 (family), and 705 (scattered site family) developments owned by Leominster Housing Authority.

#### **EXPENSES**

LAFLINGLS					1	1
		2021	2021 Actual	2022	% Change	2022 Dollars
		Approved	Amounts	Approved	from 2021	Budgeted per
Account		Expense	Spent	Expense	Actual to	Unit per
Number	Account Class	Budget		Budget	2022 Budget	Month
4410	Maintenance Labor	\$353,534.00	\$349,628.00	\$408,172.00	16.7%	\$79.85
4420	Materials & Supplies	\$96,672.00	\$96,965.00	\$100,555.00	3.7%	\$19.67
4430	Contract Costs	\$132,000.00	\$123,316.00	\$158,660.00	28.7%	\$31.04
4400	TOTAL MAINTENANCE	\$582,206.00	\$569,909.00	\$667,387.00	17.1%	\$130.55
4510	Insurance	\$100,028.00	\$102,631.00	\$100,587.00	-2%	\$19.68
4520	Payment in Lieu of Taxes	\$6,428.00	\$6,428.00	\$6,428.00	0%	\$1.26
4540	Employee Benefits	\$499,590.00	\$470,142.00	\$423,355.00	-10%	\$82.82
4541	Employee Benefits - GASB 45	\$0.00	\$89,090.00	\$0.00	-100%	\$0.00
4542	Pension Expense - GASB 68	\$0.00	\$0.00	\$0.00	0%	\$0.00
4570	Collection Loss	\$5,000.00	\$9,753.00	\$0.00	-100%	\$0.00
4571	Collection Loss - Fraud/Retroactive	\$0.00	\$0.00	\$0.00	0%	\$0.00
4580	Interest Expense	\$0.00	\$0.00	\$0.00	0%	\$0.00
4590	Other General Expense	\$0.00	\$3,205.00	\$0.00	-100%	\$0.00
4500	TOTAL GENERAL EXPENSES	\$611,046.00	\$681,249.00	\$530,370.00	-22.1%	\$103.75
4610	Extraordinary Maintenance	\$120,090.00	\$120,319.00	\$90,000.00	-25.2%	\$17.61
4611	Equipment Purchases - Non	\$7,000.00	\$6,361.00	\$7,000.00	10%	\$1.37
	Capitalized					
4612	Restricted Reserve Expenditures	\$0.00	\$0.00	\$0.00	0%	\$0.00
4715	Housing Assistance Payments	\$0.00	\$0.00	\$0.00	0%	\$0.00
4801	Depreciation Expense	\$0.00	\$596,131.00	\$0.00	-100%	\$0.00
4600	TOTAL OTHER EXPENSES	\$127,090.00	\$722,811.00	\$97,000.00	-86.6%	\$18.97
4000	TOTAL EXPENSES	\$2,844,308.00	\$3,411,302.00	\$2,694,207.00	-21%	\$527.04

TOTAL NONOPERATING

EXCESS REVENUE OVER EXPENSES

EXPENDITURES

#### **Annual Plan 2023 Annual Operating Budget**

Consolidated Budget (400-1) for all state-aided 667 (Elderly), 200 (family), and 705 (scattered site family) developments owned by Leominster Housing Authority.

\$0.00

\$0.00

\$-744,606.00

\$0.00

\$62,065.00

0%

-108.3%

#### SUMMARY 2022 % Change Dollars from 2021 2021 2022 Budgeted 2021 Actual Actual to Approved Approved Account **Amounts** per Unit per **Account Class** 2022 Budget Budget Budget Number Month TOTAL REVENUE \$2,743,616.00 \$2,756,272.00 3.4% \$539.18 3000 \$2,666,696.00 \$2,844,308.00 \$3,411,302.00 \$2,694,207.00 \$527.04 TOTAL EXPENSES 4000 -21% \$-100,692.00 \$62,065.00 NET INCOME (DEFICIT) 2700 \$-744,606.00 -108.3% \$12.14 \$0.00 Replacements of Equip. - Capitalized \$0.00 \$0.00 0% \$0.00 7520 \$0.00 \$0.00 0% Betterments & Additions - Capitalized \$0.00

\$0.00

\$-100,692.00

7540

7500

7600

\$0.00

\$12.14

#### **Explanation of Budget Accounts**

The following explains how each of the line items is to be prepared.

- <u>3110</u>: <u>Shelter Rent:</u> The shelter rent projection should be based on the current rent roll plus anticipated changes expected from annual rent re-determinations or as a result of regulatory amendments.
- 3111: Shelter Rent Tenants Fraud/Retroactive: This account should be used for the reporting of total rent receipts from residents due to unreported income. These are often called fraud or retroactive balances. In cases where deficit LHAs discover, pursue cases, and have entered into a written fraud/retroactive repayment agreement with a present or former tenant who did not report income, the LHA will be allowed to retain two-thirds of the funds recovered. One third of the total dollar amount recovered should be included in the LHA's quarterly or year-end Operating Statement as Shelter Rent, account #3111, and two-thirds of this total dollar amount should be included in Other Revenue-Retained, account #3691.
- <u>3115</u>: Shelter Rent Section 8: This account applies only to those developments receiving support through the federal government's Housing and Urban Development (HUD) Section 8 New Construction and/or Substantial Rehab Programs.
- <u>3190: Non-Dwelling Rental:</u> This account should be credited with the rents, other than tenants rents reported in line 3110 and 3115, including charges for utilities and equipment, billed to lessees of non-dwelling facilities as well as apartments rented for non-dwelling purposes, such as social service programs.
- <u>3400:</u> Administrative Fee- MRVP/AHVP: This account should be credited with Administrative Fees to be received for the MRVP/AHVP Program. The MRVP/AHVP administrative fee is \$50.00 per unit per month, as of July 1, 2020.
- <u>3610: Interest on Investments Unrestricted:</u> This account should be credited with interest earned on unrestricted administrative fund investments.
- <u>3611: Interest on Investments Restricted:</u> This account should be credited with interest earned on restricted administrative fund investments. For example, an LHA may receive a grant whose use is restricted to a specific purpose, and the interest income earned on that grant may also be restricted to the same purpose.
- <u>3690: Other Operating Revenues</u>: This account should be credited with income from the operation of the project that cannot be otherwise classified. Income credits to this account include, but are not limited to, penalties for delinquent payments, rental of equipment, charges for use of community space, charges to other projects or programs for the use of central office management and maintenance space, commissions and profits from vending machines, including washing machines, and certain charges to residents for additional services, materials, and/or repairs of damage caused by neglect or abuse in accordance with the Department's regulations on lease provisions.
- <u>3691: Other Revenue Retained</u>: This account should be credited with certain miscellaneous revenue to be <u>retained</u> by the LHA, and which is not used to reduce the amount of operating subsidy the LHA is due. The most common examples for this account is receipts for the rental of roof antennas to cell phone providers and net meter credits earned on electricity bills from Net Meter Power Purchase Agreements (PPA's). Generally, surplus LHAs may retain 100% of these savings and deficit LHAs may retain 25% of the savings, with

the 75% balance used to offset its need for operating subsidy. However, for the period 7/1/16 through 6/30/20, all deficit LHAs may keep 100% of the net meter credit savings, while they can keep 50% effective 7/1/2020.

3692: Other Revenue - Operating Reserves: This account should be credited with funds that LHAs plan to utilize from their operating reserve accounts in excess of the Allowable Non-Utility Expense Level (ANUEL). To be approvable, LHA must maintain the DHCD prescribed operating reserve minimum level after deducting the amount budgeted. The only exception to this is when the expenses are for health and safety issues.

3693: Other Revenue – Net Meter: This account should normally be credited with 75% of the total net meter credit savings realized by a deficit LHA, while surplus LHAs with net meter credit savings would enter \$0 here. Savings are calculated as the value of the net meter credits appearing on the LHA's electric bills (or, in some cases, paid in cash to the LHA by their utility company), minus the cost of the payments made to the solar power developer under their Power Purchase Agreement (PPA). Deficit LHAs normally may retain 25% of the savings. That amount should be included as Other Revenue – Retained on line #3691. However, please note that for the period 7/1/16 through 6/30/20 all LHAs may retain 100% of their total net meter credit savings, and should report those savings as Other Revenue – Retained on line #3691. LHAs can keep 50% of savings effective 7/1/2020.

<u>3801</u>: Operating Subsidy – DHCD (400-1): This account represents all state-funded operating subsidy to be received and or to be earned for the fiscal year. At the end of each fiscal year, this account will be adjusted in the operating statement to equal the actual subsidy earned by the LHA.

#### 3802: Operating Subsidy – MRVP/AHVP Landlords:

The credit balance in this account represents the anticipated total receipts from DHCD during the fiscal year for housing assistance payments to landlords. At the end of each fiscal year this account will be adjusted to equal the actual subsidy earned.

<u>3920: Gain/Loss from Sale or Disposition of Property (Capitalized or Non-Capitalized):</u> The debit or credit balance of this account represents the following items: a) Cash proceeds from the sale of property that was either: 1) non-capitalized; or 2) capitalized and has been fully depreciated, and b) Realized gain or loss from the sale or disposition of capitalized properly that has not been fully depreciated.

4110: Administrative Salaries: This account should be charged with the gross salaries of LHA personnel engaged in administrative duties and in the supervision, planning, and direction of maintenance activities and operating services during the operations period. It should include the salaries of the executive director, assistant executive director, accountants, accounting clerks, clerks, secretaries, project managers, management aides, purchasing agents, engineers, draftsmen, maintenance superintendents, and all other employees assigned to administrative duties.

<u>4120: Compensated Absences:</u> The debit balance in this account represents the actual cost incurred during the fiscal year for vacation, paid holidays, vested sick leave and earned compensatory time. This account includes both the direct compensated absences cost and associated employer payroll expenses (employment taxes, pension cost, etc.).

<u>4130:</u> <u>Legal Expense:</u> This account should be charged with retainers and fees paid to attorneys for legal services relating to the operation of the projects.

- 4140: Compensation to Authority Members: A local authority may compensate its members for performance of their duties and such other services as they may render to the authority in connection with its Chapter 200 development(s). Compensation for any other program is not authorized. Because of this, LHAs must base such compensation only on the actual rent receipts for these developments plus a prorated share of other operating receipts of funds on a per unit basis. The precise amount that members may be compensated is defined by statute to a maximum of \$40 per member per day, and \$50 for the chairperson per day. The total of all compensation to all board members is not to exceed two percent (2%) of actual gross income of Chapter 200 developments in any given year, consistent with the approved budget amount. In no case shall the payment of compensation exceed \$12,500 annually for the chairperson, or \$10,000 for any member other than the chairperson. Please note the statute requires the member to perform housing authority business in order to receive compensation.
- <u>4150</u>: <u>Travel and Related Expense</u>: <u>Legitimate travel expenses incurred by board members and staff in the discharge of their duties for any **state-aided program** are reimbursable from this account, as consistent with Department policy.</u>
- 4170: Contractual Accounting Services: Fees for accounting services that are provided routinely and are contracted for on an annual basis. Only accounting services performed on a contractual basis (fee accountant) should be included in this item. Full or part-time LHA accounting staff that provides routine accounting services should be included in Account 4110, Administrative Salaries.
- <u>4171:</u> Audit Costs: This account includes the state program's prorated share of audit fees paid to an Independent Public Accountant (IPA). The procurement of an IPA is necessary to satisfy the Federal Government's audit requirements. Costs for these services should be shared with all state and federal programs of LHA. **Audit costs are to be absorbed within the ANUEL.** The new Agreed Upon procedures (AUP) audit costs for state-assisted public housing programs should also be included in this account.
- <u>4180:</u> Penalties and Interest: Any expenses incurred from penalties, fees, and interest paid on delinquent accounts shall be included in this line item.
- <u>4190:</u> Administrative Other: This account is provided for recording the cost of administrative items for which no specific amount is prescribed in this 4100 group of accounts. It includes, but is not limited to, the cost of such items as: reports and accounting forms; stationery and other office supplies; postage; telephone services; messenger service; rental of office space; advertising for bids; publications; membership dues; collection agency & court costs, training costs; management fees, and fiscal agent fees.
- 4191: Tenant Organization: LTO Funding by the LHA. Upon request the LHA shall fund all LTOs in a city or town at the annual rate of \$6.00 per state-aided public housing unit occupied or available for occupancy by residents represented by such LTO(s) or an annual total of \$500.00 prorated among all such LTO(s), whichever is more. For more information on the creation and funding of LTOs see 760 CMR 6.09.

Authorities which operate computer learning centers, which are funded by the state consolidated budget or by other sources (which are typically recorded in line #3691 as "Other Revenue Retained", should budget the cost of the centers on this line.

<u>4310:</u> Water: This account should be charged with the cost of water and sewer charges purchased for all purposes.

<u>4320: Electricity</u>: This account should be charged with the total cost of electricity purchased for all purposes. Many LHAs have entered into Net Meter Credit Power Purchase Agreements (PPA's). In these deals, an LHA executes a contract with a solar power developer who constructs and owns an off- site solar electricity-generating site. In exchange for contracting to purchase a percentage of the solar power produced, the LHA receives a credit on its utility electric bill for each KWH purchased or in some cases receives a direct cash payment from their utility company. Please ensure that the amount charged to this account is the total cost of electricity BEFORE any reductions due to the receipt of net meter credits.

4330: Gas: This account should be charged with the cost of gas (natural, artificial, or liquefied) purchased for all purposes.

<u>4340</u>: Fuel: This account should be charged with the cost of coal, fuel oil, steam purchased, and any other fuels (except electricity and gas) used in connection with Local Housing Authority operation of plants for the heating of space or water supplied to tenants as a part of rent.

<u>4360: Net Meter Utility Debit/Energy Conservation:</u> This account is to be charged with costs incurred for energy conservation measures.

4390: Other Utilities: This account should be charged with the cost of utilities which are not provided for in accounts 4310 through 4360. In addition, for all quarterly or year-end operating statements 9/30/20 or later, and all budgets 6/30/21 or later, please use this line to record the total net meter credits earned as reported in Line 4392, MINUS the Solar Operator Costs reported in Line 4391, with the result expressed as a positive number. For example, if you reported -\$20,000 in Net Meter Utility Credits in Line 4392 and \$15,000 in Solar Operator Costs in Line 4391, you would subtract the \$15,000 reported on Line 4391 from the -\$20,000 reported on Line 4392, and post the remainder of \$5,000 on Line 4360, as a positive number. This number essentially represents the "net" savings the LHA earned from its net meter credit contract.

<u>4391: Solar Operator Costs:</u> Many LHAs have entered into Net Meter Credit Power Purchase Agreements (PPA's). In these deals, an LHA executes a contract with a solar power developer who constructs and owns an off-site solar electricity-generating site. The LHA makes regular (usually monthly) payments to the developer for its contracted share of the solar electricity produced by the site. Those payments should be entered in this account.

4392: Net Meter Utility Credit (Negative Amount): As noted in account #4391 above, many LHAs have executed Net Meter Credit Power Purchase Agreements (PPA's). In exchange for contracting to purchase a percentage of the solar power produced, the LHA receives a credit on its utility electric bill for each KWH purchased from the developer, which reduces the balance on its electric bill, or, in some cases, the credits are paid in cash to the LHA by the utility company. The total gross amount of the net meter credits that appear on the LHA's utility bills should be carried in this account and entered as a negative number. In cases where credits are paid in cash to the Host LHA, the net balance after paying out the amounts due the participating housing authorities, should also be carried in this account and entered as a negative number.

<u>4410: Maintenance Labor:</u> This account should be charged with the gross salaries and wages, or applicable portions thereof, for LHA personnel engaged in the routine maintenance of the project.

<u>4420</u>: <u>Materials & Supplies</u>: This account should be charged with the cost of materials, supplies, and expendable equipment used in connection with the routine maintenance of the project. This includes the operation and maintenance of automotive and other movable equipment, and the cost of materials, supplies, and expendable equipment used in connection with operating services such as janitorial services, elevator services, extermination of rodents and household pests, and rubbish and garbage collection.

<u>4430: Contract Costs:</u> This account should be charged with contract costs (i.e. the cost of services for labor, materials, and supplies furnished by a firm or by persons other than Local Authority employees) incurred in connection with the routine maintenance of the project, including the maintenance of automotive and other movable equipment. This account should also be charged with contract costs incurred in connection with such operating services as janitorial services, fire alarm and elevator service, extermination of rodents and household pests, rubbish and garbage collection, snow removal, landscape services, oil burner maintenance, etc.

<u>4510: Insurance:</u> Includes the total amount of premiums charged all forms of insurance. Fire and extended coverage, crime, and general liability are handled by DHCD on a statewide basis. All other necessary insurance policies include: Workers' Compensation, boiler, vehicle liability and owner, etc.

#### 4520: Payments in Lieu of Taxes:

This account should be charged with all payments in lieu of taxes accruing to a municipality or other local taxing body.

<u>4540</u>: Employee Benefits: This account should be charged with local housing authority contributions to employee benefit plans such as pension, retirement, and health and welfare plans. It should also be charged with administrative expenses paid to the State or other public agencies in connection with a retirement plan, if such payment is required by State Law, and with Trustee's fees paid in connection with a private retirement plan, if such payment is required under the retirement plan contract.

Employee benefits are based upon a given percentage of the total payroll; therefore, the total amount approved in this account will be based on the approved budgeted salaries representing the state's fair share.

<u>4541: Employee Benefits - GASB 45: This line covers "Other Post-Employment Benefits"</u> (OPEB). Of the total benefits offered by employers to attract and retain qualified employees, some benefits, including salaries and active-employee healthcare are taken while the employees are in active service, whereas other benefits, including post-employment healthcare and other OPEB are taken after the employees' services have ended. Nevertheless, both types of benefits constitute compensation for employee services. In accordance with required accounting practices, this amount is not projected in the budget (and is therefore blank) but the estimated future costs of this item is carried in the operating statement.

<u>4542: Pension Expense – GASB 68:</u> The primary objective of GASB 68 Statement is to improve accounting and financial reporting for pension costs. It also improves information provided by state and local governmental employers about financial support for pensions that is provided by other entities. As with account 4541 above, in accordance with required accounting practices, this amount is not projected in the budget (and is therefore blank) but the estimated future costs of this item is carried in the operating statement.

- <u>4570</u>: Collection Loss: The balance in this account represents the estimated expense to cover unexpected losses for tenant rents. Note: Do not include losses from fraud/retroactive balances here. Report them in Account 4571 Collection Loss Fraud/Retroactive.
- <u>4571: Collection Loss Fraud/Retroactive:</u> The balance in this account represents the estimated expense to cover unexpected losses for tenant rents due to unreported income, i.e. fraud/retroactive balances.
- <u>4580</u>: Interest Expense: The debit balance in this account represents the interest expense paid and accrued on loans and notes payable. This debt can be from operating borrowings or capital borrowings.
- <u>4590:</u> Other General Expense: This account represents the cost of all items of general expenses for which no specific account is prescribed in the general group of accounts.
- 4610: Extraordinary Maintenance Non-Capitalized: This account should be debited with all costs (labor, materials and supplies, expendable equipment (such as many tools or routine repair parts), and contract work) of repairs, replacements (but not replacements of non-expendable equipment), and rehabilitation of such a substantial nature that the work is clearly not a part of the routine maintenance and operating program. The items charged to this account should not increase the useful life or value of the asset being repaired. These items are not capitalized and are not added as an increase to fixed assets at the time of completion. Nor are these items depreciated. An example of this would be scheduled repainting of apartments.
- <u>4611: Equipment Purchases Non-Capitalized:</u> This account should be debited with the costs of equipment that does not meet the LHA's criteria for capitalization. Because these items are being expended when paid, they should not be categorized as a fixed asset and therefore will not be depreciated. These items include stoves, refrigerators, small tools, most computers and software, etc.

The budget is a planning tool and as our portfolio ages it is essential that LHAs evaluate their properties annually and plan for extraordinary maintenance. To that end DHCD very strongly recommends that for all 400-1 operating budgets, depending on the age of the portfolio and condition, LHAs spend between \$100 and \$500 a year per unit in Extraordinary Maintenance, Equipment Purchases, Replacement of Equipment, and Betterments & Additions to ensure that the aging public housing stock is preserved.

- <u>4715</u>: Housing Assistance Payments: This account should be debited with all housing assistance payments paid to landlords for the MRVP program on a monthly basis.
- <u>4801:</u> <u>Depreciation Expense:</u> This account should be debited with annual fixed asset depreciation expenses as determined by the LHA's capitalization policy.
- <u>7520</u>: Replacement of Equipment Capitalized: This account should be debited with the acquisition cost (only the net cash amount) of non-expendable equipment purchased as a replacement of equipment of substantially the same kind. These items, such as vehicles, computers, or furniture, meet the LHA's criteria for capitalization and will also be added to fixed assets and therefore depreciated over the useful life.
- <u>7540</u>: Betterments & Additions Capitalized: This account should be debited with the acquisition cost (only the net cash amount) of non-expendable equipment and major non-routine repairs that are classified as a betterment or addition. These items meet the LHA's criteria for capitalization and will also be added to fixed

Annual Plan
Operating Budget

Standard Account Explanations

assets and therefore depreciated over the useful life of the asset. Examples are: major roof replacement, structural repairs such as siding, or major paving work.

In accordance with GAAP accounting, inventory purchases (Replacement of Equipment and Betterments & Additions) are distinguished between capitalized and non-capitalized items. Any inventory or equipment purchase greater than \$5,000 is required by DHCD to be capitalized, inventoried and depreciated. Any inventory or equipment purchase costing \$1,000 to \$4,999 should be inventoried by LHA staff for control purposes only but is not subject to capitalization or depreciation, it is, however, required to be expensed when the items are paid for. An LHA's inventory listing should include both capitalized and non-capitalized items of \$1,000 and more, as well as all refrigerators and stoves of any value. All items that appear on the inventory listing should be tagged with a unique identification number, and all refrigerators and stoves (regardless of value) should be tagged. LHAs may adopt a capitalization policy that capitalizes inventory purchases at a lesser amount than the \$5,000 requirement (i.e. \$1,000 - \$4,999); however, no capitalization policy can have an amount higher than \$5,000. Any inventory or equipment purchases costing \$0 to \$999 are to be expensed when paid for.

## **PMR Narrative Responses**

Narrative Responses to the Performance Management Review (PMR) Findings PMRs are conducted for most LHAs on a biennial basis. This year there is no PMR record for this Housing Authority.

# **Explanation of PMR Criteria Ratings**

CRITERION	DESCRIPTION
Management	
Occupancy Rate	The rating is calculated using the following formula: (Total Number of Occupied units on Monthly Report divided by (Total Number of Units Minus Units that Received a Waiver Minus Number of Units Vacant less than 30 days on Monthly Report)  • "No Findings": Occupancy Rate is at or above 98%  • Operational Guidance: Occupancy rate is at 95% up to 97.9%  • Corrective Action: Adjusted occupancy rate is less than 95%
Tenant Accounts Receivable (TAR)	This criterion calculates the percentage of uncollected rent and related charges owed by starting with the amount reported by the LHA, as uncollected balances for the TAR (Account 1122 from the Balance Sheet) minus Normal Repayment Agreements* divided by Shelter (Tenant) Rent (account 3110 from the Operating Statement)  • "No Findings": At or below 2%  • "Operational Guidance": More than 2%, but less than 5%  • "Corrective Action": 5% or more
Certifications and Reporting Submissions	<ul> <li>Housing authorities are required to submit 4 quarterly vacancy certifications by end of the month following quarter end; 4 quarterly operating statements and 4 Tenant Accounts Receivable (TAR) reports within 60 days of quarter end.</li> <li>"No Findings": At least 11 of the required 12 reports were submitted and at least 9 were submitted on time.</li> <li>"Operational Guidance": Less than 11 of the required 12 reports were submitted and/or less than 9 were submitted on time.</li> </ul>
Board Member Training	Percentage of board members that have completed the mandatory online board member training.  • "No Findings": 80% or more completed training  • "Operational Guidance": 60-79.9% completed training  • "Corrective Action": <60 % completed training
Annual Plan (AP) Submitted	Housing authorities are required to submit an annual plan every year.  • "No Findings" =Submitted on time  • "Operational Guidance" =Up to 45 days late  • "Corrective Action" =More than 45 days late

CRITERION	DESCRIPTION
Financial	
Adjusted Net Income	The Adjusted Net Income criterion calculation starts with an LHA's Net Income and subtracts Depreciation, GASB 45 (Retirement Costs), GASB 68 (Retirement Costs), Extraordinary Maintenance (maintenance expense outside of routine/ordinary expenses), and Equipment Purchases – Non Capitalized. This Adjusted Net Income amount is then divided by the Total Expenses of the LHA. If this Adjusted Net Income amount is positive, it means underspending and if it is negative it means overspending. Underspending Rating:  "No Findings": 0 to 9.9%  "Corrective Action": 15% or higher  Overspending Rating:  "No Findings": 0 to -4.9%  "Operational Guidance": -5% to -9.9%  "Corrective Action": -10% or below
Operating Reserves	Current Operating Reserve as a percentage of total maximum reserve level.  Appropriate reserve level is buffer against any unforeseen events or expenditures.    "No Findings":35%+ of maximum operating reserve  "Operational Guidance": 20% to 34.9% of maximum operating reserve  "Corrective Action": <20% of maximum operating reserve
Capital Planning	
Capital Spending	Under the Formula Funding Program (FF), authorities receive undesignated funds to spend on projects in their Capital Improvement Plan. They are rated on the percentage of available funds they have spent over a three-year period  • "No Findings" = at least 80%  • "Operational Guidance" = At least 50%  • "Corrective Action" = Less than 50%

CRITERION	DESCRIPTION
Health & Safety	
Health & safety	DHCD has observed conditions at the LHA's developments and reported
violations	health and safety violations. The LHA has certified the number of corrected
	violations in each category.
<b>Facility Management</b>	
- Inspections	
Unit Inspections	Housing authorities are required to conduct inspections of all their occupied
Conducted	units at least once a year
	• "No Findings": 100 % of sampled units had inspections conducted once
	during the year
	"Corrective Action": Fewer than 100% of sample units were inspected
	during the year
Inspections Report	Housing authorities are required to note all of the deficiencies found during
	inspections  "No Findings" 100 % of defining in a grant day in protein a grant day in g
	<ul> <li>"No Findings": 100 % of deficiencies are noted on inspection report</li> <li>"Corrective Action": Fewer than 100% of deficiencies are noted in</li> </ul>
	inspection report
Inspection Work	Housing authorities are required to generate work orders for all deficiencies
Order	noted during inspections
<b>3.46</b>	"No Findings": 100 % of deficiencies noted on inspection reports
	generated work orders
	"Corrective Action": Fewer than 100% of deficiencies noted on inspection
	reports generated work orders
Work Order System	Work order system identifies, tracks, and can produce reports for inspection
	work orders.
	<ul> <li>"No Findings": Inspection work orders are identified, tracked, and</li> </ul>
	reportable
	• "Operational Guidance": Inspection work orders are not identified, and/or
	tracked, and/or reportable
Inconctions Warls	Inspection work orders were completed within 30 calendar days from the
Inspections Work Orders Completed	date of inspection, OR if cannot be completed within 30 calendar days, are
Orders Completed	added to the Deferred Maintenance Plan or included in the Capital
	Improvement Plan in the case of qualifying capital repairs (unless
	health/safety issue).
	<ul> <li>"No Findings": Sampled inspection work orders were completed within 30</li> </ul>
	days of inspection date or added to deferred maintenance plan and/or CIP
	"Operational Guidance": Sampled inspection work orders were completed
	within 31 to 45 calendar days of inspection date and not added to
	deferred maintenance plan or CIP
	"Corrective Action": Sampled inspection work orders were completed in
	over 45 calendar days of inspection date

CRITERION	DESCRIPTION
Facility Management	
– Work Order System	
Emergency Work Orders Properly Defined	<ul> <li>Emergency work orders should be defined per Property Management Guide, identified, tracked, reportable.</li> <li>"No Findings": Emergency work orders defined per Property Management Guide, identified, tracked, reportable</li> <li>"Operational Guidance": Emergency work orders are not defined per Property Management Guide, and/or identified, and/or tracked, and/or reportable</li> </ul>
Emergency Work Orders Initiation	Emergency work orders should be initiated within 24 to 48 hours.  • "No Findings": Emergency work orders initiated within 24-48 hours  • "Corrective Action": Emergency work orders not initiated within 24-48 hours
Vacancy Work Orders	Vacancy work orders should be identified, tracked and reportable.  • "No Findings": Vacancy work orders identified, tracked AND reportable  • "Corrective Action": Vacancy work orders are not identified, and/or tracked, and/or reportable
Vacancy Work Orders Completed	Vacancy work orders should be completed within 30 calendar days or if not completed within that timeframe, LHA has a waiver.  • "No Findings": Vacancy work orders are completed within 30 calendar days or if not completed within timeframe, LHA has a waiver  • "Operational Guidance": Vacancy work orders completed within 31-60 calendar days  • "Corrective Action": Vacancy work orders completed 61+ calendar days
Preventive Maintenance Program	Housing authorities are required to maintain a comprehensive preventive maintenance program in which preventive work orders are identified, tracked, and reportable.  • "No Findings": A comprehensive preventive maintenance program exists and work orders are identified, tracked and reportable  • "Corrective Action": A comprehensive preventive maintenance program does not exist OR work orders are not identified and/or tracked and/or reportable
Routine Work Orders	Routine work orders should be identified, tracked, reportable and completed regularly.  • "No Findings": Routine work orders identified, tracked, reportable and completed regularly  • "Operational Guidance": Routine work orders are not identified, and/or tracked and/or reportable, and/or completed regularly

CRITERION	DESCRIPTION		
Requested Work Orders	quested work orders should be identified, tracked and reportable. "No Findings": Requested work orders identified, tracked, reportable and completed regularly "Operational Guidance": Requested work orders are not identified and/or tracked and/or reportable, and or completed regularly		
Requested Work Orders Completion	Requested work orders should be completed in 14 calendar days from the date of tenant request or if not completed within that timeframe (and not a health or safety issue), the task should be added and completed in a timely manner as a part of the Deferred Maintenance Plan and/or CIP.  • "No Findings": Requested work orders are completed within 14 calendar days of tenant request OR added to deferred maintenance plan and/or CIP  • "Operational Guidance": Requested work orders are completed within 15-30 calendar days from the date of tenant request  • "Corrective Action": Requested work orders are completed in over 30 calendar days from the date of tenant request OR not completed		
Emergency Response System	Housing authorities should have a 24 Hour Emergency Response System and distribute Emergency Definition to Residents, Staff, and Answering Service (if applicable).  • "No Findings": A 24-hour system for responding to emergencies exists AND definitions of emergencies have been distributed to staff, residents and answering service, if applicable  • "Operational Guidance": System exists, but no definition has been distributed  • "Corrective Action": Neither a system nor distributed definitions exist		

# **Policies**

The following policies are currently in force at the Leominster Housing Authority:

Policy	Last Ratified by Board Vote	Notes
*Rent Collection Policy	04/25/1997	
*Personnel Policy	03/18/2015	
*Capitalization Policy	03/16/2016	
*Procurement Policy	01/24/2018	
*Grievance Policy	01/15/2003	
Pet Policy	07/22/2016	
Other – Define in the 'Notes' column	06/17/2015	Air Conditioning Policy
Credit/Debit Card Policy	05/16/2016	
Reasonable Accommodations Policy	06/26/2019	
Smoking Policy	07/22/2015	

<sup>\*</sup> Starred policies are required by DHCD. Policies without a "Latest Revision" date are not yet in force.

The list of policies has been provided by the LHA and has not been verified by DHCD.

# **Waivers**

AP-2023-Leominster Housing Author-00645 has no current waivers from the regulations of the Department of Housing and Community Development (DHCD).

# **Attachments**

The following items have been uploaded as attachments to this Annual Plan.

Due to the COVID-19 emergency, on-site Performance Management Review (PMR) assessments by the Facilities Management Specialists were cancelled for the December fiscal year end housing authorities. Therefore, the Facility Management categories have been omitted from the PMR document.

- Annual Plan Public Hearing
- Cover sheet for tenant satisfaction surveys
- Tenant Satisfaction Survey 667 Program



# **Leominster Housing Authority**

100 Main Street Leominster, Massachusetts 01453-5599 Phone: (978) 537-5300 Fax: (978) 534-5335 North Central Mass Housing (ncmhousing.org)

Benjamin Gold Executive Director

Adam Gautie
Assistant Executive Director

**Date: October 25, 2022** 

**RE:** Leominster Housing Authority Annual Plan Public Comments

The Leominster Housing Authority (LHA) held our annual plan public hearing on September 21, 2022, at 3:00 p.m.

Six LHA residents attended the hearing with the following comments:

- A resident suggested the roof at Sunset Towers needs replacement and was concerned about leaks. The LHA responded there is a funded roof replacement project currently in design and the roof will likely be replaced next spring/summer.
- A resident mentioned she was stuck in the elevator twice at LaPierre East. The LHA responded that we are currently seeking funding from the state to replace the elevators.
- A resident stated that new windows are needed. The LHA responded that we could add that to the 5-year capital plan.
- A resident discussed the potholes and drainage problems with Sunset Tower's driveway. The LHA responded that there is a project in the 5-year capital plan to pave the driveway.



### Resident Surveys – Background

Since 2016 DHCD has been working with the Center for Survey Research (CSR) at the University of Massachusetts Boston to survey residents in the state public housing units it oversees. The surveys are confidential, mailed directly to residents, and returned to CSR by mail (or, starting in 2019, completed on-line). CSR surveys residents of elderly/disabled units (also known as Chapter 667) and family units (also known as Chapter 200 and Chapter 705).

During each round all units are mailed surveys, with one exception: in the case of the twelve housing authorities with more than 225 c.200 family units, a randomly selected group of 225 units was surveyed at each housing authority. This group was determined to be large enough to generate statistically useful results. In both rounds, responses from c.200 and c.705 residents are always combined.

## **Round One Surveys (2016 – 2018)**

In Round One of the surveys, CSR surveyed residents of elderly/disabled units (c.667) in three groups in the Fall of 2016, 2017 and 2018. CSR surveyed residents of family units (c.705 and c.200) in the Spring of 2016. (Note: there are many more c.667 units, so they were broken down into three groups).

### Notes on Round One Surveys

- 1. In previous publications of this survey data, if there were at least twenty responses from residents of an authority's c.667 units or from their c.200/705 units, then there is a separate report for that program.
- 2. We originally combined data from c.667 and c.200/705 units for some LHAs with limited family data. However, to be consistent with the new Round Two methodology described below, we recalculated the Round One data using the new methodology. Since we no longer combine results from the different programs several LHAs no longer have a report for their c.200/705 units given the small data set for those units.

# **Round Two Surveys (2019 – 2022)**

Round Two of the surveys began in 2019. CSR surveyed about one-third of the elderly/disabled units in Fall 2019 and in Fall 2021 and all of the family units in Fall 2020. We expect the remaining elderly/disabled units to be surveyed in Fall 2022.

#### Notes on Round Two Surveys

- 1. We refined our reporting methodology and will issue survey results for any program (c.667 or c.200/705) meeting these requirements:
  - o 8-19 completed surveys received, if the response rate is at least 40%
  - o 20-29 completed surveys received, if the response rate is at least 20%
  - 30+ completed surveys received, if the response rate is at least 15%
- 2. Responses from the family units will not be combined with responses from elderly/disabled units as they originally were in Round One. Since the variance between the results of the elderly/disabled and family programs was sometimes significant, we determined that combining the two yielded less accurate results.

# LEOMINSTER HOUSING AUTHORITY

Chapter 667 Housing Summary 2016 - 2018

DHCD is working with the Center for Survey Research at the University of Massachusetts Boston to survey residents in the housing units it oversees.

#### Fall 2016:

• Surveys were sent to 9624 housing units (Chapter 667). 5511 surveys were filled out and returned.

#### Fall 2017:

• Surveys were sent to 6024 housing units (Chapter 667). 3391 surveys were filled out and returned.

#### Fall 2018:

- Surveys were sent to 13,304 housing units (Chapter 667). 6717 surveys were filled out and returned.
- In the **Leominster Housing Authority**, surveys were sent to a total of **329** housing units (Chapter 667); **188** surveys were completed.

This report provides some information about how the residents from the **Leominster Housing Authority** who answered the survey responded. It compares their answers to those from residents in the entire state and to those from medium LHAs in Central Massachusetts. These medium LHAs in Central Massachusetts include: Leominster, Marlborough CD, and Millbury.

# Communication

Residents in Ch. 667 housing were asked about how they interacted with the Leominster Housing Authority in the last 12 months. The table below shows what percentage of residents said they did each of the following:

	Leominster Housing Authority	Medium LHAs in Central MA *	Entire State
Contacted management about a problem or concern	78%	80%	<b>78%</b>
Felt they were usually or always treated with courtesy and respect when they contacted management	87%	89%	87%
Saw the Capital Improvement Plan	37%	37%	30%
Saw the Operating Budget	26%	23%	17%
Knew the Executive Director held a meeting with residents	75%	74%	53%

<sup>\*</sup> Medium LHAs in Central Massachusetts include: Leominster, Marlborough CD, and Millbury.

# Services and Programs

**50%** of the Leominster Housing Authority residents in Ch. 667 who responded to the survey said they would be interested in services and programs. Here are the services and programs residents said they would be most interested in participating in:

	Leominster Housing Authority	Medium LHAs in Central MA	Entire State
Job training programs	5%	6%	6%
Money management programs (budgeting, taxes, income building)	8%	9%	10%
Children's programs (tutoring, childcare, afterschool programs)	3%	1%	2%
Health and Medical Services (visiting nurse, meal programs)	32%	35%	35%
Adult Education (GED, ESL, educational counseling)	6%	9%	10%

# Maintenance and Repair

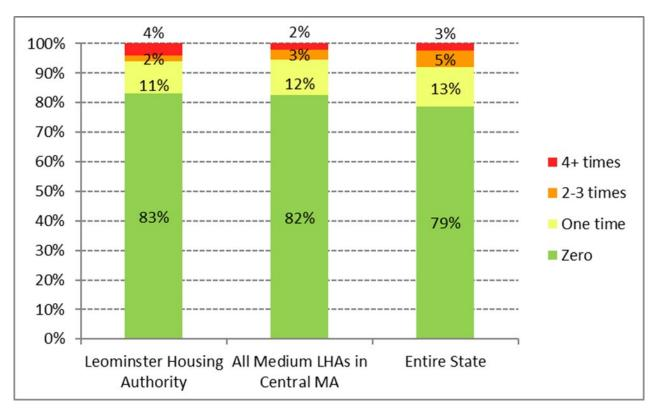
Who had problems? More than than one-tenth of respondents had a problem with their heating and about one-half had a plumbing problem in the last 12 months.

	Leominster Housing Authority	Medium LHAs in Central MA	Entire State
Had a heating problem	17%	18%	21%
Had a problem with water or plumbing	50%	49%	49%

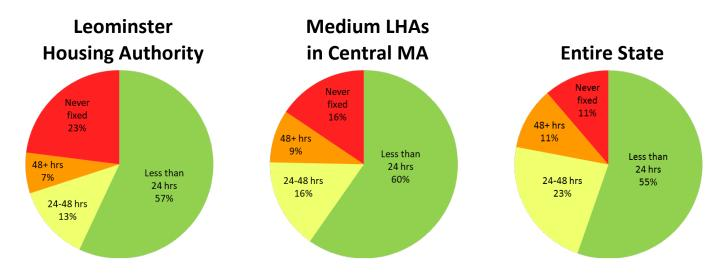
### • Heating Problems

### How many times did residents have heating problems?

The chart below shows how many times respondents had heat problems in the last 12 months. The green part of the bars shows what percentage of residents did not have the problem at all. The yellow shows who had the problem one time. The orange shows those who had the problem 2-3 times. And the red shows those who had the problem 4 or more times in the last 12 months.



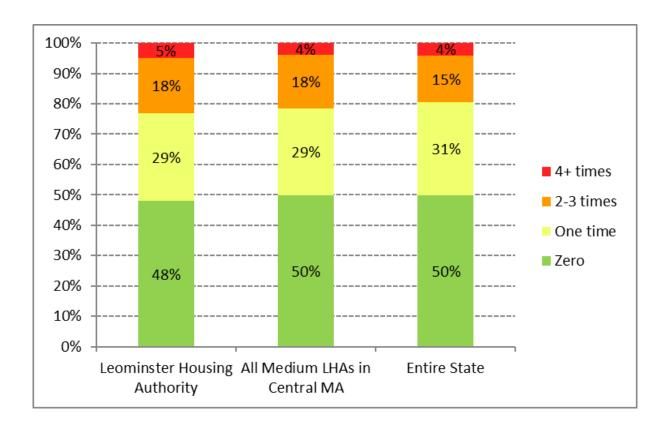
**How long did it take to fix the heating problems?** For those respondents who had problems, we asked how long it usually took for the problems to be fixed – less than 24 hours, 24 - 48 hours, more than 48 hours, or never fixed.



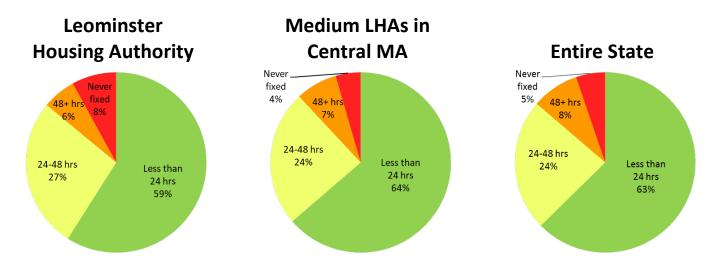
#### • Water or Plumbing Problems

## How many times did residents have problems with their water or plumbing?

The chart below shows how many times respondents had water or plumbing problems in the last 12 months. The green part of the bars shows what percentage of residents did not have the problem at all. The yellow shows who had the problem one time. The orange shows those who had the problem 2-3 times. And the red shows those who had the problem 4 or more times in the last 12 months.

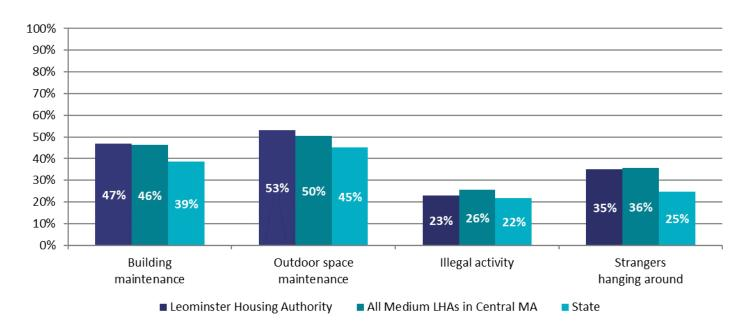


**How long did it take to fix the water or plumbing problems?** For those respondents who had problems, we asked how long it usually took for the problems to be fixed – less than 24 hours, 24 - 48 hours, more than 48 hours, or never fixed.



• What other problems did respondents have? Respondents were asked how often they had problems with: building maintenance (such as clean halls and stairways and having lights and elevators that work), outdoor space maintenance (such as litter removal and clear walk ways), illegal activity in the development, and strangers hanging around who should not be there. The chart below shows what percentage of respondents said that they "always" or "sometimes" had this problem in the last 12 months.

### Respondents who "always" or "sometimes" had problems with....



# Safety

Respondents were asked how safe they felt in their building and going outside alone. The chart below shows what percentage of people said they felt "very safe" or "mostly" safe.

### Respondents who felt "very safe" or "mostly safe" ....

