Annual Plan 2024 Overview and Certification

Grafton Housing Authority Annual Plan for Fiscal Year 2024 For State-Aided Public Housing

The Annual Plan is a document compiled by housing authority staff in advance of each new fiscal year. The plan serves as both a tool for the Local Housing Authority (LHA) to reflect upon the prior fiscal year, and as an opportunity to develop a clear and transparent plan that builds on successes, identifies needs, and corrects any issues that have arisen in prior years. Additionally, the Annual Plan is an important tool for tenants, who may use the document to better understand the operations and needs of their housing authority, advocate for changes to policies and procedures, access data about the housing authority, and participate in their housing authority's governance.

In addition to the physical document, the Annual Plan is also a process of public engagement. Throughout the Annual Plan process, the LHA executive director or their designee will be expected to review the Plan with any Local Tenant Organizations (LTO's) and Resident Advisory Board (RAB) before the LHA presents the plan to the LHA Board of Commissioners; make a draft available for review to all residents and the general public; post on the website and make a copy available to each LTO at least 30 business days before the public hearing; hold a hearing on the document; and collect, integrate, and report back on substantive comments. Additionally, the Board will read, offer recommendations, and approve the Annual Plan in advance of its submission to DHCD.

The law that mandates the Annual Plan is An Act Relative to Local Housing Authorities, Massachusetts General Laws, Chapter 121B Section 28A. The regulation that expands upon Section 28A is 760 CMR 4.16. The regulations that address Local Tenant Organization (LTO) and resident participation in the Annual Plan are 760 CMR 6.09 (3)(h) and 760 CMR 6.09(4)(a)(4).

The Grafton Housing Authority's Annual Plan for their 2024 fiscal year includes the following components:

- 1. Overview and Certification
- 2. Capital Improvement Plan (CIP)
- 3. Maintenance and Repair Plan
- 4. Operating Budget
- 5. Narrative responses to Performance Management Review (PMR) findings
- 6. Policies
- 7. Waivers
- 8. Glossary
- 9. Other Elements
 - a. Public Comments
 - b. Cover sheet for tenant satisfaction surveys
 - c. Tenant Satisfaction Survey 667 Program
 - d. Performance Management Review

Annual Plan 2024 Overview and Certification

State-Aided Public Housing Developments

The following table identifies the state-aided public housing units with developments of more than 8 units listed separately. Units in developments of 8 or fewer units are aggregated as noted. Units that the LHA provides to assist clients of the Department of Mental Health (DMH), the Department of Developmental Services (DDS), or other agencies are also aggregated separately.

Dev No	Туре	Development Name	Num Bldgs	Year Built	Dwelling Units
667-02	Elderly	FOREST LANE 667-02	9	1973	64
667-03	Elderly	FOREST LANE 667-03	3	1987	24
667-01	Elderly	PLEASANT COURT 667-01	6	1963	40
200-01	Family	VETERANS CIRCLE 200-01	8	1949	16
	Family	Family units in smaller developments	3		6
	Other	Special Occupancy units	2		20
Total			31		170

Massachusetts Rental Voucher Program (MRVP)

The Massachusetts Rental Voucher Program (MRVP) is a state-funded program that provides rental subsidies to low-income families and individuals. In most cases, a "mobile" voucher is issued to the household, which is valid for any market-rate housing unit that meets the standards of the state sanitary code and program rent limitations. In some cases, vouchers are "project-based" into a specific housing development; such vouchers remain at the development if the tenant decides to move out.

Grafton Housing Authority manages 6 MRVP vouchers.

LHA Central Office

Grafton Housing Authority 10 Maxwell Drive, North Grafton, MA, 01536 Amanda Brady, Executive Director Phone: 508-839-6089 Email: graftonha@verizon.net

Annual Plan 2024 Overview and Certification

Overview and Certificat

LHA Board of Commissioners

	<u>Role</u>	<u>Category</u>	<u>From</u>	<u>To</u>
James Gallagher	Member		05/01/2021	05/01/2026
Jack Kelley	Chair		05/01/2018	05/01/2023
Lisa Kelley	Member		05/01/2020	05/01/2025
Shawn McAvey	Vice-Chair		05/01/2019	05/01/2024
David Robbins	Treasurer	State Appointee	12/01/2014	07/01/2016

Plan History

The following required actions have taken place on the dates indicated.

REQ	UIREMENT	DATE			
		COMPLETED			
Α.	Advertise the public hearing on the LHA website.	02/13/2023			
В.	Advertise the public hearing in public postings.	02/13/2023			
C.	Notify all LTO's and RAB, if there is one, of the hearing and				
	provide access to the Proposed Annual Plan.	sed Annual Plan.			
D.	Post draft AP for tenant and public viewing.	02/13/2023			
E.	Hold quarterly meeting with LTO or RAB to review the draft AP.				
	(Must occur before the LHA Board reviews the Annual Plan.)	N/A			
F.	Annual Plan Hearing. Hosted by the LHA Board, with a quorum of members present. (For Boston, the Administrator will host the hearing.)	04/11/2023			
G.	Executive Director presents the Annual Plan to the Board.	04/11/2023			
H.	Board votes to approve the AP. (For Boston Housing Authority, the Administrator approves and submits the AP.)	04/11/2023			

Certification

CERTIFICATION OF LHA USER AUTHORIZATION FOR DHCD CAPITAL SOFTWARE AND HOUSING APPLICATIONS

I, Amanda Brady, Executive Director of the Grafton Housing Authority, certify on behalf of the Housing Authority that I have conducted an annual review of all Grafton Housing Authority users of DHCD Capital Software applications and Housing Applications and that all current LHA users are authorized to use the systems and have the appropriate level of user access based on their job responsibility. I approve all system access and access levels for all Grafton Housing Authority users.

This certification applies to the following applications:

- Capital Planning System (CPS)
- Consolidated Information Management System (CIMS)
- Cap Hub
- DHCD Housing Management Systems

CERTIFICATION FOR SUBMISSION OF THE ANNUAL PLAN

I, Amanda Brady, Executive Director of the Grafton Housing Authority, certify on behalf of the Housing Authority that: a) the above actions all took place on the dates listed above; b) all facts and information contained in this Annual Plan are true, correct and complete to the best of my knowledge and belief and c) that the Annual Plan was prepared in accordance with and meets the requirements of the regulations at 760 CMR 4.16 and 6.09.

The Board and Executive Director further certify that LHA operations and all LHA Board-adopted policies are in accordance with M.G.L. c. 121B and all Massachusetts state-aided public housing regulations, including, but not limited to 760 CMR 4.00; 5.00; 6.00; 8.00; and 11:00, as well as adhere to Department-promulgated guidance.

Date of certification: 04/14/2023

The Department of Housing and Community Development (DHCD) completed its review of this Annual Plan (AP) on November 17, 2023. Review comments have been inserted into the plan.

Annual Plan Capital Improvement Plan (CIP)

Capital Improvement Plan

DHCD Description of CIPs:

The Capital Improvement Plan (CIP) is a five year plan which identifies capital projects, provides a planning scope, schedule and budget for each capital project and identifies options for financing and implementing the plan. The CIP identifies anticipated spending for each Department of Housing and Community Development (DHCD) fiscal year (July 1 to June 30) based on the project schedules.

Local Housing Authorities (LHAs) receive yearly awards from DHCD (Formula Funding Awards) which they target to their most urgent capital needs in their CIP. They may also receive special awards from DHCD for specific projects which meet specific criteria. Special awards may be given for certain emergency, regulation compliance, energy and water conservation, and other projects. The first three years of the CIP are based on actual awards made to the LHA, while years four and five are based on estimated planning amounts, not actual awards.

LHAs may sometimes secure other sources of funding and assistance that you will note in their CIP, such as: Community Preservation Act (CPA) funding, Community Development Block Grant (CDBG) funding, Local Affordable Housing Trust Funds (AHTF), HOME grants, income from leasing a cell tower on their property, savings from net meter credit contracts with solar developers, utility rebates and contracted work from utility providers, and Sheriff's Department work crews. However, not all of these funding sources are available every year, or in all communities.

The CIP includes the following parts:

- A table of available funding sources and amounts
- A list of planned capital projects showing spending per fiscal year
- A table showing special awards and other funding for targeted projects, if any, which supplements Formula Funding awarded to the LHA
- A 'narrative' with a variety of additional information.

Annual Plan

Capital Improvement Plan (CIP)

Aggregate Funding Available for Projects in the First Three Years of the CIP:

Category of Funds	Allocation	Planned Spending	Description
Balance of Formula Funding (FF)	\$724,348.06		Total of all FF awards minus prior FF spending
LHA Emergency Reserve	\$72,434.81		Amount to reserve for emergencies
Net FF Funds (First 3 Years of the CIP)	\$651,913.25		Funds to plan & amount actually planned in the first 3 years of the CIP
ADA Set-aside	\$4,499.75	\$3,500.00	Accessibility projects
DMH Set-aside	\$48,288.87	\$48,000.00	Dept. of Mental Health facility
DDS Set-aside	\$0.00	\$0.00	Dept. of Developmental Services facility
Unrestricted Formula Funding (FF)	\$599,124.63	\$507,994.54	Funds awarded by DHCD to be used on projects selected by the LHA and approved by DHCD.
Special DHCD Funding	\$310,920.20	\$310,920.20	Targeted awards from DHCD
Community Development Block Grant (CDBG) Funds	\$0.00	\$0.00	Federal funds awarded by a city or town for specific projects.
Community Preservation Act (CPA) Funds	\$0.00	\$0.00	Community Preservation Act funds awarded by a city of town for specific projects.
Operating Reserve(OR) Funds	\$0.00	\$0.00	Funds from the LHA's operating budget.
Other Funds	\$1,532,137.32	\$1,532,137.32	Funds other than those in the above categories. See explanation below.
Total funds and planned spending	\$2,494,970.77	\$2,402,552.06	Total of all anticipated funding available for planned projects and the total of planned spending.

CIP Definitions:

ADA Set-aside is funding allocated within the Formula Funding (FF) for use on projects that improve accessibility for people with disabilities. 10% of FF awards are designated for this purpose.

Available State Bond Funding is the amount of State Bond Funding available to the LHA for the first three years of the CIP. It is calculated by totaling all of FF and Special Awards granted to the LHA through the end of the third year of the plan and subtracting the amount of these funds spent prior to July 1 of the first year of the plan.

Amount spent prior to the plan is the total amount of Formula Funding (FF) and Special Awards spent prior to July 1 of the first year of the plan.

Capital project is a project that adds significant value to an asset or replaces building systems or components. Project cost must be greater than \$1000.

CDBG stands for Community Development Block Grant, a potential source of project funds.

CPA stands for Community Preservation Act, a potential source of project funds.

CapHub Project Number is the number given to projects entered into DHCD's project management system known as CapHub.

DMH Set-aside is funding allocated within the Formula Funding (FF) for use on facilities leased to the Department of Mental Health (DMH) program vendors, if any exist at this LHA.

DDS Set-aside is funding allocated within the Formula Funding (FF) for use on facilities leased to the Department of Developmental Services (DDS) program vendors, if any exist at this LHA.

Formula Funding (FF) is an allocation of state bond funds to each LHA according to the condition (needs) of its portfolio in comparison to the entire state-aided public housing portfolio.

Operating Reserve is an account, funded from the LHA operating budget, primarily used for unexpected operating costs, including certain extraordinary maintenance or capital projects.

Other Funds could include other funding by the city or town or from other sources.

Special Awards are DHCD awards targeted to specific projects. Award programs include funds for emergencies beyond what an LHA can fund, for complying with regulatory requirements, for projects that will save water or energy use, and various other programs the department may run from time to time.

Total Cost is the sum of investigation, design, administration, permitting, and construction costs for a project

Unrestricted Formula Funding (FF) is money awarded to the LHA by DHCD under the Formula Funding program other than amounts set aside (restricted) for accessibility improvements or for facilities operated by DMH or DDS.

04/14/2023

Grafton Housing Authority (LHA)

Annual Plan

Capital Improvement Plan (CIP)

Regional Capital Assistance Team

Grafton Housing Authority participates in the Regional Capital Assistance Team (RCAT) program and project implementation responsibilities are as follows:

o For projects with construction cost under \$10,000, the LHA has the sole responsibility to initiate, implement and manage the project. RCAT offers technical assistance upon request.

o For projects with construction cost between \$10,000 and \$100,000 the RCAT will have lead responsibility to initiate, implement and manage the project with both DHCD and LHA involvement and oversight throughout the process. For projects in this range, the LHA will work with the RCAT Project Manager who will contact the LHA to initiate projects.

o For projects with construction cost over \$100,000, or projects below that threshold that are complex or have a subsequent phase that exceeds \$100,000 construction cost, DHCD will take the lead and draft a WO or RFS to hire a designer to prepare plans and specs. RCAT will not be involved in the implementation of projects in this range and the LHA will continue to work directly with the DHCD Project Manager and DHCD design staff.

Formula Funding and Special DHCD Award Planned Spending - Other funding not included

Cap Hub Project Number	Project Name	Development(s)	Total Cost	Amount Spent Prior to Plan	Remaining Planned for 2023	fy2024 Planned	fy2025	fy2026	fy2027	fy2028
110061	Roadway resurfacing	PLEASANT COURT 667-01	\$127,430	\$0	\$0	\$122,945	\$4,486	\$0	\$0	\$0
110068	Replace Storm Doors on all Buildings	PLEASANT COURT 667-01	\$25,080	\$24,580	\$500	\$0	\$0	\$0	\$0	\$0
110070	Kitchen Modernization - Pleasant Phase 1	PLEASANT COURT 667-01	\$54,716	\$9,050	\$500	\$0	\$0	\$0	\$0	\$0
110071	Replace Roofs and balconies	Providence Rd and Forest View 689-02	\$113,711	\$54,604	\$25,496	\$0	\$0	\$0	\$0	\$0
110074	SUST FY 22 Range Hoods	667-1, 667-2, 200-1	\$310,921	\$0	\$38,595	\$272,326	\$0	\$0	\$0	\$0
110076	Replacement of Vinyl corners on Buildings	FOREST LANE 667-02	\$6,712	\$0	\$6,712	\$0	\$0	\$0	\$0	\$0
110077	Surveillance Cameras	VETERAN'S CIRCLE 200-01	\$73,438	\$0	\$73,438	\$0	\$0	\$0	\$0	\$0
110079	ARPA Targeted Award: Grafton Fed Pac Panel & Fire Alarm Replacement 667-2 & 689-2	667-01, 667-02, 667-03, 689-02	\$1,020,631	\$0	\$0	\$0	\$0	\$0	\$0	\$0
110080	ARPA FF: Roof replacement	PLEASANT COURT 667-01	\$165,127	\$0	\$0	\$0	\$0	\$0	\$0	\$0
•	Replace Front Doors and Screens	VETERAN'S CIRCLE 200-01	\$134,580	\$0	\$0	\$75,562	\$59,019	\$0	\$0	\$0
•	Replace Rear Doors and Screens	VETERAN'S CIRCLE 200-01	\$134,580	\$0	\$0	\$0	\$0	\$0	\$0	\$10,944

Formula Funding and Special DHCD Award Planned Spending - Other funding not included

Cap Hub Project Number	Project Name	Development(s)	Total Cost	Amount Spent Prior to Plan	Remaining Planned for 2023	fy2024 Planned	fy2025	fy2026	fy2027	fy2028
•	SUST 2021 Insulation	667-1, 667-2, 200-1	\$244,320	\$0	\$0	\$0	\$0	\$0	\$0	\$0
•	Community Room Emergency Lights	PLEASANT COURT 667-01	\$13,770	\$0	\$0	\$0	\$13,770	\$0	\$0	\$0
•	Upgrade Community Room Interior Lights	PLEASANT COURT 667-01	\$43,548	\$0	\$0	\$0	\$0	\$43,548	\$0	\$0
•	Community Building Mini-Split System (HVAC)	PLEASANT COURT 667-01	\$106,494	\$0	\$0	\$0	\$0	\$0	\$91,656	\$14,839
•	Floor Replacement	FOREST LANE 667-02	\$50,760	\$0	\$0	\$0	\$6,128	\$44,633	\$0	\$0
•	Surveillance Cameras (667-2 & 667-3)	FOREST LANE 667-02 and FOREST LANE 667-03	\$74,850	\$0	\$0	\$0	\$0	\$0	\$0	\$27,639
•	Parking lot and roadway resurfacing	FOREST LANE 667-02	\$292,250	\$0	\$0	\$0	\$0	\$0	\$0	\$3,875
•	Roof Replacement	FOREST LANE 667-03	\$89,959	\$0	\$0	\$0	\$0	\$22,876	\$67 <i>,</i> 084	\$0
•	ARPA Targeted Award: Grafton Federal Pacific Panel Replacement	FOREST LANE 667-03	\$149,999	\$0	\$38,015	\$9,912	\$0	\$0	\$0	\$0
•	Upgrade Bathroom - DMH	Providence Rd and Forest View 689-02	\$69,568	\$0	\$0	\$0	\$23,955	\$45,614	\$0	\$0
•	Trim Trees (689-02)	Providence Rd and Forest View 689-02	\$52,408	\$0	\$0	\$0	\$52,408	\$0	\$0	\$0

Formula Funding and Special DHCD Award Planned Spending - Other funding not included

Cap Hub Project Number		Development(s)	Total Cost	Amount Spent Prior to Plan	Remaining Planned for 2023	fy2024 Planned	fy2025	fy2026	fy2027	fy2028
	Surveillance Cameras Phase 5 (705-1)	MCHALE DRIVE 705-01	\$34,644	\$0	\$0	\$0	\$0	\$34,644	\$0	\$0

FUNDS IN ADDITION TO ANNUAL FORMULA FUNDING AWARD

Cap Hub	Project Name	DHCD Special		Special DHCD Awards			Other Funding			
Project Number		Award Comment	Emergency Reserve	Compliance Reserve	Sustain- ability	Special Awards	CDBG	CPA	Operating Reserve	Other Funds
110074	SUST FY 22 Range Hoods	Bath Fans and Range Hoods	\$0	\$0	\$310,921	\$0	\$0	\$0	\$0	\$0
	ARPA Targeted Award: Grafton Fed Pac Panel & Fire Alarm Replacement 667-2 & 689-2	ARPA Formula Funding	\$0	\$0	\$0	\$0	\$0	\$0	\$0	\$1,020,631
110080	ARPA FF: Roof replacement	ARPA Formula Funding	\$0	\$0	\$0	\$0	\$0	\$0	\$0	\$165,127
•	SUST 2021 Insulation		\$0	\$0	\$0	\$0	\$0	\$0	\$0	\$244,320
•	ARPA Targeted Award: Grafton Federal Pacific Panel Replacement	Formula Funding Award fy2025	\$0	\$0	\$0	\$0	\$0	\$0	\$0	\$102,073

Capital Improvement Plan (CIP) Narrative

Including Requests to DHCD & Supporting Statements

1. Request for increased spending flexibility.

DHCD designates a spending target (cap share) and an allowable spending range for each year of the CIP. A Housing Authority may request to shift the cap shares of the first three years in order to increase scheduling flexibility. A CIP utilizing this flexibility is called an Alternate CIP. The total spending over three years and over five years must continue to meet the limits set by DHCD. DHCD will approve an Alternate CIP only with acceptable justification and only if funding is available.

Grafton Housing Authority has not submitted an Alternate CIP.

2. Request for additional funding.

A Housing Authority may request additional funding from DHCD for projects that qualify as emergencies, required legal compliance upgrades, or sustainability improvements.

Grafton Housing Authority has not requested additional funding.

3. Overall goals of the Housing Authority's CIP

Provide a safe and secure environment of all of its residents (Elderly, Family and Special Needs)

4. Changes from the Housing Authority's previous CIP

Every new CIP differs from the previous CIP because projects have been completed and a new year has been added with new projects. These changes and other significant changes to the content of the CIP are highlighted below:

The new CIP is no different to the previous CIP

5. Requirements of previous CIP approval

There were no special conditions attached to the approval of our previous CIP.

6. Quarterly capital reports

Our most recent quarterly capital report (form 80 and 90) was submitted on 01/11/2023.

7. Capital Planning System (CPS) updates

Our CPS facility data has been updated with current condition information, including changes resulting from projects completed in the past year, as of 12/28/2022.

8. Project priorities

All the projects in our CIP are high priority (Priority 1 and 2 projects).

9. High priority deficiencies

We have not been able to include all of our high priority (CPS priority 1 and 2) projects in our CIP:

SUST Funding application for the following is attached with this CIP. Gas Furnaces at the 689 Development need to be replaced as they are beginning to fail. Replacement of the furnaces are not in this CIP as this project will require relocation specialists for the Special Needs occupants. The recommended solution to replace the Gas Furnaces would be HVAC with fresh air to provide proper Fresh Air (8 + ACH) for the Special Needs Residents as well as Staff (various options to address this). Exhaust Fans (bathrooms and other spaces) should also be upgraded or added.

10. Accessibility

We are not aware of any accessibility deficiencies in our portfolio.

11. Special needs development

Grafton Housing Authority has one or more special needs (167 or 689 programs) development. We have completed the service provider input process according to the required procedures detailed in the lease agreement and held an annual meeting with the service provider staff at all special needs developments as of 01/27/2023.

12. Energy and water consumption

Our 12 most recent monthly energy reports are for months 2/2022 to 1/2023.

The following table lists the DHCD thresholds for Per Unit Monthly (PUM) expense for electricity, natural gas, oil, and water use and the developments at the Housing Authority that have expenses in excess of the thresholds, if any.

	Electric PUM > Threshold	Gas PUM > Threshold	Oil PUM > Threshold	Water PUM > Threshold
Threshold PUM:	\$100	\$80	\$50	\$60
	667-03		200-01	
	667-02			
	667-01			

Submitted LEAN applications for 667-1; 667-2; 667-3

13. Energy or water saving initiatives

Grafton Housing Authority is currently pursuing energy or water-saving audits or grants as noted Submitted LEAN applications for 667-1; 667-2; 667-3

14. Vacancy rate

Our unadjusted vacancy rate reported to DHCD is as follows. (The unadjusted vacancy rate captured in these figures is the percentage of ALL housing units that are vacant, including both offline units being used for other purposes and units with DHCD vacancy waivers.) 2% c. 667 (DHCD Goal 2%)

6% c. 200 (DHCD Goal 2%)

0% c. 705 (DHCD Goal 2%)

Grafton Housing Authority will address the excess vacancies in the following manner: Yes; regular unit turnover work

15. Other comments

No

CIP Approval For Grafton Housing Authority for FY 2024

Formula Funding Capital Improvement Plan (CIP), WorkPlan 5001

11/17/2023

Congratulations! The CIP-2024 submitted by Grafton Housing Authority is approved, subject to the following conditions:

· Please design projects to more resilient standards.

• Your LHA participates in the Regional Capital Assistance Team (RCAT) program and project implementation responsibilities are as follows:

- o For projects with construction cost under \$10,000, the LHA has the sole responsibility to initiate, implement and manage the project. RCAT will offer technical assistance upon your request. DHCD recently revised the Small Project Guide to address statutory and policy changes. It is available on the web at http://www.mass.gov/hed/docs/dhcd/ph/small-projects/dhcdsmallprojectsguide.pdf. The Guide contains step-by-step instructions to help you make sure that your projects are done efficiently, cost-effectively and according to applicable statutes, rules and regulations. Please be sure to complete projects in accordance with the requirements and procedures described in the Guide.
- o For projects with construction cost between \$10,000 and \$100,000 the RCAT will have lead responsibility to initiate, implement and manage the project with LHA involvement and oversight throughout the process. If you have projects in this range, you will be working with your RCAT Project Manager who will contact you to initiate your project (s). Please note that DHCD has increased the threshold for independent implementation to \$100,000 construction cost in response to the passage of Chapter 218. Projects with an estimated Construction cost greater than \$25,000 still require soliciting the professional services of an architect or engineer. (See DHCD Small Project guide "When to Hire a Designer" (http://www.mass.gov/hed/docs/dhcd/ph/small-projects/dhcdsmallprojectsguide.pdf). The RCAT may be able to provide "In House" specifications with an estimated construction cost greater than \$25,000, but requires the approval of DHCD before proceeding.
- o For projects with construction cost over \$100,000, or projects below that threshold that are complex or have a subsequent phase that exceeds \$100,000 construction cost, DHCD will take the lead and draft a WO or RFS to hire a designer to prepare plans and specs. At this point, RCAT will not be involved in the implementation of projects in this range and you will continue to work directly with your DHCD Project Manager and DHCD design staff.

Grafton Housing Authority is authorized to proceed on the following projects, which are to be managed with the LHA or RCAT as the Primary PM**:

CPS Number	FISH #	Project Name	TDC Amount	Primary PM	Project Year
110-667-01-001-23-148	110082	Community Room Emergency Lights	\$13,770.00	LHA	2024
110-689-02-S02-23-218	110083	Trim Trees (689-02)	\$52,408.00	RCAT	2025

Construction cost for FY 2024 projects is to be incurred by June 30, 2024. Construction cost for FY 2025 projects is to be incurred between July 1, 2024 and June 30, 2025. Pre-construction costs may be incurred in FY 2024.

Projects for which the Primary PM is DHCD or RCAT - Large**

CPS Number	FISH #	Project Name	TDC Amount *	Other Funding	DHCD Staff Arch/ Eng	WO/RFS Date
110-200-01-0-23-151	110081	Replace Front Doors and Screens	\$134,580.00	\$0.00	Searly	12/30/2023
110-667-01-0-21-117\ 110-200-01-0-21-42\ 110-667-02-0-21-118	110084	SUST 2021 Insulation	\$244,320.00	\$244,320.00	Searly	12/20/2023

Going forward, if you need to add a project that is not in your approved CIP you will need to submit a revision through CIMS. Instructions for revising your CIP can be found on the CIMS Forms menu.

Details of the Approved CIP can be found at the link to 'Approved & Active CIP Reports' on the CIMS forms page in the CIP Reports section. Projects may utilize funding from multiple sources. The 'Original Approved' report details the proposed funding as submitted by the LHA. Please feel free to call DHCD Project Manager Horacio Valdez at (617) 573-1100 with any questions.

* Where the TDC is followed by an asterisk the project has been indicated as 'Complex' by DHCD.

**'Primary PM' is used to identify the agency responsible for updating a project's budget and schedule. This document was created on 11/17/2023 by Horacio Valdez, Project Manager Maintenance and Repair Plan

Maintenance Objective

The goal of good property maintenance at a public housing authority is to serve the residents by assuring that the homes in which they live are decent, safe, and sanitary.

About This Maintenance and Repair Plan

This Maintenance & Repair Plan consists of several subsections describing maintenance systems followed by charts showing typical preventive maintenance, routine maintenance, and unit inspection tasks and schedules. These subsections are:

- a. **Classification and Prioritization of Maintenance Tasks** Defines and prioritizes types of work to be accomplished by maintenance staff and vendors. Explains how the housing authority is expected to respond to work orders (tasks or requests) based on the work order classification.
- b. **Emergency Response System** Defines what constitutes an emergency and how to notify staff of an emergency.
- c. **Normal Maintenance Response System** How to contact the maintenance staff for a non-emergency request.
- d. **Work Order Management** Description of the housing authority's system for managing work orders (tasks and requests).
- e. **Maintenance Plan Narrative & Policy Statement** Self-assessment, basic information, and goals for the coming year, along with a description of the housing authority's maintenance program.
- f. **Preventive Maintenance Schedule** A listing and schedule of tasks designed to keep systems and equipment operating properly, to extend the life these systems and equipment, and to avoid unexpected breakdowns.
- g. **Routine Maintenance Schedule** A listing and schedule of ordinary maintenance tasks such as mopping, mowing, raking, and trash collection required to keep the facilities in good condition.
- h. **Unit Inspections** Scheduling of annual unit inspections.

Classification and Prioritization of Maintenance Tasks

Maintenance items are tracked as "work orders" and are classified in the following categories. They are prioritized in the order listed. The following classifications and prioritization are required by the Department of Housing and Community Development (DHCD).

- I. **Emergencies** Emergencies are only those conditions which are **immediately threatening** to the life or safety of our residents, staff, or structures.
 - Goal: initiated with 24 to 48 hours.
- II. Vacancy Refurbishment Work necessary to make empty units ready for new tenants.
 - After emergencies, the refurbishment of vacancies for immediate re-occupancy has the highest priority for staff assignments. Everyday a unit is vacant is a day of lost rent.
 - Goal: vacancy work orders are completed within 30 calendar days or if not completed within that timeframe, LHA has a waiver.
- III. **Preventive Maintenance** Work which must be done to **preserve and extend the useful life** of various elements of your physical property and avoid emergency situations.
 - A thorough Preventive Maintenance Program and Schedule that deals with all elements of the physical property is provided later in the document.
 - The Preventive Maintenance Program is reviewed and updated annually and as new systems and facilities are installed.
- IV. Programmed Maintenance Work which is important and is completed to the greatest extent possible within time and budget constraints. Programmed maintenance is grouped and scheduled to make its completion as efficient as possible. Sources of programmed maintenance include:
 - Routine Work includes those tasks that need to be done on a regular basis to keep our physical property in good shape. (Mopping, Mowing, Raking, Trash, etc.)
 - Inspections are the other source of programmed maintenance.
 - o Inspections are visual and operational examinations of parts of our property to determine their condition.
 - o All dwelling units, buildings and sites must be inspected at least annually.
 - Goal: Inspection-generated work orders are completed within 30 calendar days from the date of inspection, OR if cannot be completed within 30 calendar days, are added to the Deferred Maintenance Plan or the Capital Improvement Plan in the case of qualifying capital repairs (unless health/safety issue).
- V. **Requested Maintenance** Work which is requested by residents or others, does not fall into any category above, and should be accomplished as time and funds are available.
 - Requests from residents or others for maintenance work which does not fall into one of the other categories has the lowest priority for staff assignment.
 - Goal: Requested work orders are completed in 14 calendar days from the date of tenant request or if not completed within that timeframe (and not a health or safety issue), the task is added and completed in a timely manner as a part of the Deferred Maintenance Plan and/or CIP.

Additional Remarks by the Grafton Housing Authority PHA-Net

Emergency Request System

For emergency requests call the numbers listed here. Qualifying emergency work requests are listed below.

METHOD	CONTACT INFO.	TIMES	
Call Answering Service	508 839 6089	All other times	
Call LHA at Phone Number	508 839 6089	M-F 8:00 AM - 4:00 PM	

List of Emergencies - Emergencies are those conditions which are immediately threatening to the life or safety of our residents, staff, or structures. The following is a list of typical conditions that warrant an emergency response. If there is an emergency condition whether or not enumerated on this list please notify the office or answering service at the numbers listed above. If you have any questions regarding this list or other matters that may constitute an emergency, please contact the Grafton Housing Authority main office.

QUALIFYING EMERGENCY WORK REQUESTS
Fires of any kind (Call 911)
Gas leaks/ Gas odor (Call 911)
No electric power in unit
Electrical hazards, sparking outlets
Broken water pipes, flood
No water/ unsafe water
Sewer or toilet blockage
Roof leak
Lock outs
Door or window lock failure
No heat
No hot water
Snow or ice hazard condition
Dangerous structural defects
Inoperable smoke/CO detectors, beeping or chirping

Normal Maintenance Request Process

Make normal (non-emergency) maintenance requests using the following methods:

METHOD	CONTACT INFO.	TIMES
Text Phone Number		
Call Answering Service	508 839 6089	All other times
Call Housing Authority Office	508 839 6089	M-F 8:00 AM - 4:00 PM
Submit Online at Website		
Email to Following Email		
Other		

Work Order Management

A. DHCD review of this housing authority's operations shows that the authority uses the following system for tracking work orders:

Type of work order system:

Work order classification used:

Emergency	
Vacancy	
Preventative Maintenance	
Routine	
Inspections	
Tenant Requests	

B. We also track deferred maintenance tasks in our work order system.

C. Our work order process includes the following steps:

Step	Description	Checked steps are used by LHA
1	Maintenance Request taken/submitted per the standard procedures listed above for the Emergency Request System and the Normal Maintenance Request Process.	V
2	Maintenance Requests logged into the work system	\checkmark
3	Work Orders generated	\checkmark
4	Work Orders assigned	\checkmark
5	Work Orders tracked	\checkmark
6	Work Orders completed/closed out	\checkmark
7	Maintenance Reports or Lists generated	\checkmark

Maintenance Plan Narrative

Following are Grafton Housing Authority's answers to questions posed by DHCD.

A. Narrative Question #1: How would you assess your Maintenance Operations based on feedback you've received from staff, tenants, DHCD's Performance Management Review (PMR) & Agreed Upon Procedures (AUP), and any other sources?

Our maintenance Operation runs smoothly and efficiently. We receive positive feedback from tenants and from DHCD during our PMR's. Work orders are entered through PHA NET and then given to maintenance staff. We are able to monitor work order completion and close out work orders in the system once we receive the completed paperwork from maintenance staff.

B. Narrative Question #2: What changes have you made to maintenance operations in the past year?

We have not made any changes to the maintenance operations this past year.

C. Narrative Question #3: What are your maintenance goals for this coming year?

Our Maintenance goals are to have a comprehensive preventive maintenance plan and to have that plan entered into PHA. With 2 fairly new maintenance staff, there are certainly preventive maintenance items that need to be completed on a yearly schedule to ensure our systems continue to run efficiently. D. Maintenance Budget Summary

The budget numbers shown below are for the consolidated budget only. They do not include values from supplemental budgets, if any.

	Total Regular Maintenance Budget	Extraordinary Maintenance Budget
Last Fiscal Year Budget	\$312,343.00	\$47,972.00
Last Fiscal Year Actual Spending	\$306,691.00	\$70,320.00
Current Fiscal Year Budget	\$347,109.00	\$20,000.00

E. Unit Turnover Summary

# Turnovers Last Fiscal Year	12
Average time from date vacated to	
make Unit "Maintenance Ready"	57 days
Average time from date vacated to	
lease up of unit	75 days

Attachments

These items have been prepared by the Grafton Housing Authority and appear on the following pages:

<u>Preventive Maintenance Schedule</u> - a table of preventive maintenance items showing specific tasks, who is responsible (staff or vendor), and the month(s) they are scheduled

<u>Deferred Maintenance Schedule</u> - a table of maintenance items which have been deferred due to lack of resources.

LHA NAME: Grafton			DF	VEI	OPM	ENT	: 667	7-1 P	leas	ant C	ourt			
									ICUJ		Juit			
Buildings & Grounds Preventive Mainte	enance													
Building Envelope	F	D		Fab			Mars				0	0-1		
TASK	Frequency	By	Jan	Feb	Mar	Apr	May	Jun	Jul	Aug	Sep	Oct	Nov	Dec
SLOPED ROOF - Remove moss, clear debris from gutters/downspouts	Bi-Annually	Vendor				х						х		
Recaulk roof flashing	Every 2 Yrs / As Needed	Vendor				х								
WALLS - Repair mortar joints, Replace Bricks (as	Annually /	Vendor				х								
needed)	As Needed	venuor				^								
WINDOWS - Wash, re-caulk if needed	Annually	Staff / Vendor				х								
DOORS - Wash, check weather stripping, re-paint as needed	Annually	Staff				х								
DECKS, EXT STAIRS - Wash	Annually	Vendor				Х								
FOUNDATION - Check cracks, vent covers	Annually	Staff				Х								
EXTERIOR SURFACES, FIXTURES - Refinish	Every 10yrs	Staff / Vendor												
Building Interior														
WOOD FLOORS - Refinish, polish	As Needed	Vendor												
VINYL FLOORS - Refinish, polish	As Needed	Vendor												
CEILINGS - Refinish	As Needed	Staff / Vendor												
WALLS - Refinish	As Needed	Staff / Vendor												
WALLS - Recaulk (kitchen and bath)	As Needed	Staff /												
FLOORS - Professionally clean common area	Annually	Vendor				Х								
WALLS - Wash off hand prints and dirt in high	Weekly	Staff	Х	Х	Х	Х	Х	Х	Х	Х	Х	Х	Х	Х
Pest Control														
PEST CONTROL - Notify residents, Apply Chemicals	Monthly / As Needed	Vendor	Х	Х	Х	Х	Х	Х	Х	х	Х	Х	Х	х
Common Kitchen, Laundry														
KITCHEN - Clean Range, Microwave, Refrigerator	Monthly / Annually	Vendor	Х	Х	Х	Х	Х	Х	х	х	Х	Х	Х	х
LAUNDRY - Wipe surfaces, empty trash, mop floor, clean behind machines, check lint traps and clean as needed	Weekly	Vendor	х	х	х	Х	х	х	х	х	Х	Х	х	х
LAUNDRY - Professionally clean dryer vents	Annually	Vendor									Х			ĺ

Preventive Maintenance Schedule and Checklist													
		DE	VEL	ОРМ	ENT	: 667	7-1 P	leasa	ant C	ourt			
enance													
Frequency	By	Jan	Feb	Mar	Apr	May	Jun	Jul	Aug	Sep	Oct	Nov	Dec
Bi-Weekly / Weekly	Staff	х	х	х	х	х	х	х	х	х	х	х	х
Annually	Staff				х								
Annually	Staff				Х								
Weekly / Seasonal	Staff	х	Х	х	х	х	х	Х	х	х	х	х	х
Daily	Staff				х	х	х	х	х	х	х		
Monthly	Staff				х	х	Х	Х	Х	Х	Х		
Monthly	Staff	Х	Х	Х	Х	Х	Х	Х	Х	Х	Х	Х	Х
Monthly	Staff	х	х	х	х	х	х	х	х	х	х	х	х
Monthly	Staff / Vendor	х	х	х	х	х	х	Х	х	х	х	х	х
Annually	Staff					х							
	Phance Frequency Bi-Weekly / Weekly Annually Annually Weekly / Seasonal Daily Monthly Monthly Monthly Monthly	Frequency By Frequency By Bi-Weekly / Staff Weekly Staff Annually Staff Annually Staff Weekly / Staff Seasonal Staff Daily Staff Monthly Staff Monthly Staff Monthly Staff Monthly Staff Monthly Staff	Frequency By Jan Frequency By Jan Bi-Weekly/ Staff X Bi-Weekly/ Staff X Annually Staff X Annually Staff X Annually Staff X Daily Staff X Monthly Staff X	Frequency By Jan Feb Frequency By Jan Feb Bi-Weekly / Weekly Staff X X Bi-Weekly / Weekly Staff X X Annually Staff I I Annually Staff X X Daily Staff X X Monthly Staff X X	DEVELOPM Frequency By Jan Feb Mar Bi-Weekly/ Staff X X X Bi-Weekly Staff X X X Annually Staff I I I Annually Staff X X X Monthly Staff X X X	DEVELOPMENT: Frequency By Jan Feb Mar Apr Bi-Weekly / Weekly Staff X X X X Bi-Weekly / Weekly Staff X X X X Annually Staff I I X Annually Staff X X X Meekly / Seasonal Staff X X X Daily Staff I I X Monthly Staff X X X	DEVELOPMENT: 667 Frequency By Jan Feb Mar Apr May Frequency By Jan Feb Mar Apr May Bi-Weekly/ Staff X X X X X X Bi-Weekly/ Staff X X X X X X Annually Staff I I I X X X Annually Staff X X X X X X Annually Staff X X X X X X Annually Staff X X X X X X Monthly Staff X X X X X X <	DEVELOPMENT: 667-1 Planance Frequency By Jan Feb Mar Apr May Jun Bi-Weekly/ Weekly Staff X	DEVELOPMENT: 667-1 Please onance Frequency By Jan Feb Mar Apr May Jun Jul Bi-Weekly/ Weekly Staff X	DEVELOPMENT: 667-1 Pleasant C enance Frequency By Jan Feb Mar Apr May Jun Jul Aug Bi-Weekly/ Weekly Staff X <td>DEVELOPMENT: 667-1 Pleasant Court Frequency By Jan Feb Mar Apr May Jun Jul Aug Sep Bi-Weekly / Weekly Staff X<</td> <td>DEVELOPMENT: 667-1 Pleasant Court enance Frequency By Jan Feb Mar Apr May Jun Jul Aug Sep Oct Bi-Weekly/ Weekly Staff X</td> <td>DEVELOPMENT: 667-1 Plasset courtmanceFrequencyByJanFebMarAprMayJunJulAugSepOctNovBi-Weekly/ WeeklyStaffXX<td< td=""></td<></td>	DEVELOPMENT: 667-1 Pleasant Court Frequency By Jan Feb Mar Apr May Jun Jul Aug Sep Bi-Weekly / Weekly Staff X<	DEVELOPMENT: 667-1 Pleasant Court enance Frequency By Jan Feb Mar Apr May Jun Jul Aug Sep Oct Bi-Weekly/ Weekly Staff X	DEVELOPMENT: 667-1 Plasset courtmanceFrequencyByJanFebMarAprMayJunJulAugSepOctNovBi-Weekly/ WeeklyStaffXX <td< td=""></td<>

Prev	<mark>entive Maint</mark>	enance	Sche	dule	and	Che	<mark>cklis</mark>	t						
LHA NAME: Grafton			DE	VEL	ОРМ	ENT	: 667	7-1 P	leas	ant C	ourt			
Mechanical, Electrical Systems Preven	ntive Mainten	ance												
HVAC (Heating, Ventilation, Air Conditioning)														
TASK	Frequency	By	Jan	Feb	Mar	Apr	May	Jun	Jul	Aug	Sep	Oct	Nov	Dec
FURNACE, AHU - Filter Changing / Cleaning, Service	Annually	Vendor									х			
FCU, Window AC Filters, Duct Cleaning - Clean, Replace as needed	Bi-Annually	Vendor					х						х	
Water system														
Test / Check Water Temperatures	Bi-Annually	Staff					Х					Х		
Lubricate valves and pumps	Bi-Annually	Vendor					Х					Х		
Clean, Test integrity, Change Washers	Annually as needed	Staff / Vendor				х								
Test pressure	Weekly	Staff	Х	Х	Х	Х	Х	Х	Х	Х	Х	Х	Х	Х
Plumbing														
Toilets - check for leaks, running water	Annually	Staff						Х						
Faucets and shut-offs - check for leaks, drips	Annually	Staff						х						
Boilers/HW Tanks - Inspect, service	Monthly	Staff / Vendor	х	х	х	х	х	х	х	х	х	х	х	x
Sanitary system														
Replace toilet mechanism	Every 5yrs	Staff / Vendor									х			
Test system integrity	Annually	Staff / Vendor									х			
Storm drain system		Vendor												
Clean, Lubricate valves and pumps	Bi-Annually	Town Staff /					Х					Х		<u> </u>
Test system integrity	Annually	Vendor									Х			
Electrical system						_								
Tighten connections in transformers and junctions	As Needed	Vendor	Howey	or if thi	ie wae n					Handbo be perf		w licon	and EC 4	aftar an
Clean, Test	As Needed	Vendor	nowev		5 Was II					i Compa		y neers		
Fire Alarms														
System (Hardwired) - Clean, Test	Annually	Vendor							Х					
Fire Extinguishers - Test, Recharge, Replace (if necessary)	Annually	Vendor							Х					

Prev	<mark>entive Mainte</mark>	enance [;]	Sche	dule	and	Che	<mark>cklis</mark>	t						
LHA NAME: Grafton			DE	VEL	ОРМ	ENT	667	'-1 Pi	easa	ant C	ourt			
Mechanical, Electrical Systems Preve	ntive Maintena	ance												
Emergency Lighting (Not on Generator)														
Recharge batteries	Annually	Staff				Х								
Test	Monthly	Staff	Х	Х	Х	Х	Х	Х	Х	Х	Х	Х	Х	Х
ALL Light Fixtures														
Lighting - clean fixtures, replace lamps as needed	Monthly	Staff	Х	Х	Х	Х	Х	Х	Х	Х	Х	Х	Х	Х

	<mark>entive Mainte</mark>		i i i i i i i i i i i i i i i i i i i											
LHA NAME: Grafton			DE	VEL	ОРМ	ENT	667	7-1 P	leasa	ant C	ourt			
Dwelling Unit Preventive Maintenance	•													
Heat and smoke detectors														
TASK	Frequency	By	Jan	Feb	Mar	Apr	May	Jun	Jul	Aug	Sep	Oct	Nov	Dec
Battery Heat / Smoke Detectors - Test, Change batteries	Annually	Vendor									Х			
	-	Vendor									X			
Test hardwired detectors (with System) Pest control	Annually	vendor										<u> </u>		
	Monthly /	Mandan	v	Х	Х	х	х	х	Х	v		х	Х	v
Notify Residents, Install Chemicals	As Needed	Vendor	Х	~	^	^	^	^	^	Х	Х		^	Х
Floors	At Turnover /	1	r											
Refinish floors	As Needed													
Ceilings								1						
Refinish	At Turnover /													
Walls	As Needed										<u> </u>	<u> </u>		
	At Turnover /										(
Refinish	As Needed													
Recaulk (kitchen and bath)	At Turnover / As Needed													
Kitchen fixtures	As Needed							<u> </u>			<u> </u>	<u> </u>		
KITCHEN - Clean Range, Microwave, Refrigerator	Annually	Resident				х								
UNIT APPLIANCES - clean interior and exterior, vacuum	Annually	Staff				~								
under and behind	Annually	Resident Staff				Х								
HVAC fixtures		otun												
Unit Electrical Baseboard - Vacuum around fins	Annually	Resident				Х								
		Staff Resident												
Unit Forced Hot Air - Vacuum Vents	Annually	Staff				Х								
Unit Bathroom Fans - Inspect, Vacuum, Clean covers	Annually	Staff				Х								
											┝───┦			
Machine Preventive Maintenance		l												
Automobile												_		
TASK	Frequency	By	Jan	Feb	Mar	Apr	May	Jun	Jul	Aug	Sep	Oct	Nov	Dec
Lubricate, Change Filters		Vendor										Х		
Objective time	Recommendations) (a mala m										V		
Change tires	Rotate Annually	Vendor										Х		
												v		
Replace brakes, other fixed life parts	Per Manufacturers	Vendor									1 1	Х		
Replace brakes, other fixed life parts	Recommendations	Vendor										X		
Replace brakes, other fixed life parts Annual Sticker (Vehicles, Trailers)	Recommendations Annually	Vendor Vendor										x		
Annual Sticker (Vehicles, Trailers)	Recommendations													
	Recommendations Annually (Varies)											X		
Annual Sticker (Vehicles, Trailers) Small Engines	Recommendations Annually (Varies) Per Manufacturers	Vendor												
Annual Sticker (Vehicles, Trailers)	Recommendations Annually (Varies)											X		
Annual Sticker (Vehicles, Trailers) Small Engines ALL WORK by Service Contract	Recommendations Annually (Varies) Per Manufacturers Recommendations Per Manufacturers	Vendor Vendor										X		
Annual Sticker (Vehicles, Trailers) Small Engines	Recommendations Annually (Varies) Per Manufacturers Recommendations	Vendor										x		
Annual Sticker (Vehicles, Trailers) Small Engines ALL WORK by Service Contract	Recommendations Annually (Varies) Per Manufacturers Recommendations Per Manufacturers	Vendor Vendor										x x x		
Annual Sticker (Vehicles, Trailers) Small Engines ALL WORK by Service Contract OIL - Check Level , Change, Replace Filter	Recommendations Annually (Varies) Per Manufacturers Recommendations Per Manufacturers Recommendations Per Manufacturers Recommendations	Vendor Vendor Staff										x		
Annual Sticker (Vehicles, Trailers) Small Engines ALL WORK by Service Contract	Recommendations Annually (Varies) Per Manufacturers Recommendations Per Manufacturers Recommendations	Vendor Vendor										x x x		
Annual Sticker (Vehicles, Trailers) Small Engines ALL WORK by Service Contract OIL - Check Level , Change, Replace Filter	Recommendations Annually (Varies) Per Manufacturers Recommendations Per Manufacturers Recommendations Per Manufacturers Recommendations	Vendor Vendor Staff										x x x x		
Annual Sticker (Vehicles, Trailers) Small Engines ALL WORK by Service Contract OIL - Check Level , Change, Replace Filter	Recommendations Annually (Varies) Per Manufacturers Recommendations Per Manufacturers Recommendations Per Manufacturers Recommendations Output Output Per Manufacturers Recommendations (OR Every Season) Per Manufacturers Recommendations	Vendor Vendor Staff										x x x		
Annual Sticker (Vehicles, Trailers) Small Engines ALL WORK by Service Contract OIL - Check Level , Change, Replace Filter Air Filter - Replace Foam/Paper Air cleaner Replace Spark Plug, In-line Fuel Filter	Recommendations Annually (Varies) Per Manufacturers Recommendations Per Manufacturers Recommendations Per Manufacturers Recommendations Per Manufacturers Recommendations (OR Every Season) Per Manufacturers Recommendations (OR Every Season) Per Manufacturers Recommendations (OR Every 100 Hrs)	Vendor Vendor Staff Staff										x x x x x		
Annual Sticker (Vehicles, Trailers) Small Engines ALL WORK by Service Contract OIL - Check Level , Change, Replace Filter Air Filter - Replace Foam/Paper Air cleaner	Recommendations Annually (Varies) Per Manufacturers Recommendations Per Manufacturers Recommendations Per Manufacturers Recommendations Output Output Per Manufacturers Recommendations (OR Every Season) Per Manufacturers Recommendations	Vendor Vendor Staff Staff			X							x x x x		

LHA NAME: Grafton			DE	EVEL	ОРМ	ENT	667	7-2 F	orest	t Lan	e			
Buildings & Grounds Preventive Mainte	enance													
Building Envelope														
TASK	Frequency	By	Jan	Feb	Mar	Apr	May	Jun	Jul	Aug	Sep	Oct	Nov	Dec
SLOPED ROOF - Remove moss, clear debris from gutters/downspouts	Bi-Annually	Vendor				х						х		
Recaulk roof flashing	Every 2 Yrs / As Needed	Vendor				х								
WALLS - Repair mortar joints, Replace Bricks (as needed)	Annually / As Needed	Vendor				х								
WINDOWS - Wash, re-caulk if needed	Annually	Staff / Vendor				х								
DOORS - Wash, check weather stripping, re-paint as needed	Annually	Staff				х								
DECKS, EXT STAIRS - Wash	Annually	Vendor				Х								
FOUNDATION - Check cracks, vent covers	Annually	Staff				Х								
EXTERIOR SURFACES, FIXTURES - Refinish	Every 10yrs	Staff / Vendor												
Building Interior														
WOOD FLOORS - Refinish, polish	As Needed	Vendor												
VINYL FLOORS - Refinish, polish	As Needed	Vendor												
CEILINGS - Refinish	As Needed	Staff / Vendor												
WALLS - Refinish	As Needed	Staff / Vendor												
WALLS - Recaulk (kitchen and bath)	As Needed	Staff /												
FLOORS - Professionally clean common area	Annually	Vendor				Х								<u> </u>
WALLS - Wash off hand prints and dirt in high	Weekly	Staff	Х	Х	Х	Х	Х	Х	Х	Х	Х	Х	Х	Х
Pest Control PEST CONTROL - Notify residents, Apply Chemicals	Monthly / As Needed	Vendor	Х	Х	Х	Х	Х	х	Х	Х	Х	Х	Х	х
Common Kitchen, Laundry														
KITCHEN - Clean Range, Microwave, Refrigerator	Monthly / Annually	Vendor	х	х	х	х	х	х	х	х	Х	х	Х	х
LAUNDRY - Wipe surfaces, empty trash, mop floor, clean behind machines, check lint traps and clean as needed	Weekly	Vendor	Х	х	х	х	х	х	х	Х	Х	Х	Х	Х
LAUNDRY - Professionally clean dryer vents	Annually	Vendor									Х			

Preventive Maintenance Schedule and Checklist													
		DE	VEL	ОРМ	ENT	667	7-2 Fe	orest	t Lan	е			
enance													
Frequency	By	Jan	Feb	Mar	Apr	May	Jun	Jul	Aug	Sep	Oct	Nov	Dec
Bi-Weekly / Weekly	Staff	х	х	х	х	х	х	х	х	х	х	х	х
Annually	Staff				х								
Annually	Staff				Х								
Weekly / Seasonal	Staff	х	х	х	х	х	х	Х	х	х	х	х	Х
Daily	Staff				х	х	х	х	х	х	х		
Monthly	Staff				Х	Х	Х	Х	Х	Х	Х		
Monthly	Staff	Х	Х	Х	Х	Х	Х	Х	Х	Х	Х	Х	Х
Monthly	Staff	х	х	х	х	х	х	х	х	х	х	х	х
Monthly	Staff / Vendor	х	Х	х	х	х	х	Х	х	х	х	х	х
Annually	Staff					х							
	Prequency Frequency Bi-Weekly / Weekly / Annually Annually Weekly / Seasonal Daily Monthly Monthly Monthly	Frequency By Frequency By Bi-Weekly / Staff Weekly Staff Annually Staff Annually Staff Weekly / Staff Seasonal Staff Daily Staff Monthly Staff Monthly Staff Monthly Staff Monthly Staff Monthly Staff	Frequency By Jan Frequency By Jan Bi-Weekly / Weekly Staff X Bi-Weekly / Weekly Staff X Annually Staff X Annually Staff X Daily Staff X Monthly Staff X	Frequency By Jan Feb Frequency By Jan Feb Bi-Weekly Staff X X Bi-Weekly Staff X X Monthly Staff I I Annually Staff X X Annually Staff X X Monthly Staff X X	DEVELOPM Frequency By Jan Feb Mar Bi-Weekly/ Staff X X X Bi-Weekly Staff X X X Manually Staff I I I Annually Staff X X X Monthly Staff X X X	DEVELOPMENT: Frequency By Jan Feb Mar Apr Bi-Weekly / Weekly Staff X X X X Bi-Weekly / Weekly Staff X X X X Annually Staff I I X X Annually Staff I I X X Monthly Staff I I X X Monthly Staff I I X X Monthly Staff I I I X Monthly Staff X X X X Monthly Staff X X X	DEVELOPMENT: 667 Frequency By Jan Feb Mar Apr May Frequency By Jan Feb Mar Apr May Bi-Weekly/ Staff X X X X X X X Bi-Weekly/ Staff X X X X X X X Annually Staff I I I X X X Annually Staff X X X X X Monthly Staff X X <td>DEVELOPMENT: 667-2 Formance Frequency By Jan Feb Mar Apr May Jun Bi-Weekly/ Weekly Staff X</td> <td>DEVELOPMENT: 667-2 Forest Frequency By Jan Feb Mar Apr May Jun Jul Frequency By Jan Feb Mar Apr May Jun Jul Bi-Weekly/ Weekly Staff X</td> <td>DEVELOPMENT: 667-2 Forest Lan Frequency By Jan Feb Mar Apr May Jun Jul Aug Frequency By Jan Feb Mar Apr May Jun Jul Aug Bi-Weekly/ Weekly Staff X<!--</td--><td>DEVELOPMENT: 667-2 Forest LanetFrequencyByJanFebMarAprMayJunJulAugSepBi-Weekly / WeeklyStaffXX<t< td=""><td>DEVELOPMENT: 667-2 Forest LanetPranceFrequencyByJanFebMarAprMayJunJulAugSepOctBi-Weekly/ WeeklyStaffXXX<!--</td--><td>DEVELUPMENT: 667-2 Forest LaneSmanceFrequencyByJanFebMarAprMayJunJulAugSepOctNovBi-Weekly/ WeeklyStaffXX<</td></td></t<></td></td>	DEVELOPMENT: 667-2 Formance Frequency By Jan Feb Mar Apr May Jun Bi-Weekly/ Weekly Staff X	DEVELOPMENT: 667-2 Forest Frequency By Jan Feb Mar Apr May Jun Jul Frequency By Jan Feb Mar Apr May Jun Jul Bi-Weekly/ Weekly Staff X	DEVELOPMENT: 667-2 Forest Lan Frequency By Jan Feb Mar Apr May Jun Jul Aug Frequency By Jan Feb Mar Apr May Jun Jul Aug Bi-Weekly/ Weekly Staff X </td <td>DEVELOPMENT: 667-2 Forest LanetFrequencyByJanFebMarAprMayJunJulAugSepBi-Weekly / WeeklyStaffXX<t< td=""><td>DEVELOPMENT: 667-2 Forest LanetPranceFrequencyByJanFebMarAprMayJunJulAugSepOctBi-Weekly/ WeeklyStaffXXX<!--</td--><td>DEVELUPMENT: 667-2 Forest LaneSmanceFrequencyByJanFebMarAprMayJunJulAugSepOctNovBi-Weekly/ WeeklyStaffXX<</td></td></t<></td>	DEVELOPMENT: 667-2 Forest LanetFrequencyByJanFebMarAprMayJunJulAugSepBi-Weekly / WeeklyStaffXX <t< td=""><td>DEVELOPMENT: 667-2 Forest LanetPranceFrequencyByJanFebMarAprMayJunJulAugSepOctBi-Weekly/ WeeklyStaffXXX<!--</td--><td>DEVELUPMENT: 667-2 Forest LaneSmanceFrequencyByJanFebMarAprMayJunJulAugSepOctNovBi-Weekly/ WeeklyStaffXX<</td></td></t<>	DEVELOPMENT: 667-2 Forest LanetPranceFrequencyByJanFebMarAprMayJunJulAugSepOctBi-Weekly/ WeeklyStaffXXX </td <td>DEVELUPMENT: 667-2 Forest LaneSmanceFrequencyByJanFebMarAprMayJunJulAugSepOctNovBi-Weekly/ WeeklyStaffXX<</td>	DEVELUPMENT: 667-2 Forest LaneSmanceFrequencyByJanFebMarAprMayJunJulAugSepOctNovBi-Weekly/ WeeklyStaffXX<

Prev	enance	Sche	dule	and	Che	<mark>cklis</mark>	t							
LHA NAME: Grafton			DE	EVEL	ОРМ	ENT	: 667	7-2 F	ores	t Lan	е			
Mechanical, Electrical Systems Preven	ntive Mainten	ance												
HVAC (Heating, Ventilation, Air Conditioning)														
TASK	Frequency	By	Jan	Feb	Mar	Apr	May	Jun	Jul	Aug	Sep	Oct	Nov	Dec
FURNACE, AHU - Filter Changing / Cleaning, Service	Annually	Vendor									х			
FCU, Window AC Filters, Duct Cleaning - Clean, Replace as needed	Bi-Annually	Vendor					х						х	
Water system														
Test / Check Water Temperatures	Bi-Annually	Staff					Х					Х		
Lubricate valves and pumps	Bi-Annually	Vendor					Х					Х		
Clean, Test integrity, Change Washers	Annually as needed	Staff / Vendor				х								
Test pressure	Weekly	Staff	Х	Х	Х	Х	Х	Х	Х	Х	Х	Х	Х	Х
Plumbing														
Toilets - check for leaks, running water	Annually	Staff						Х						
Faucets and shut-offs - check for leaks, drips	Annually	Staff						х						
Boilers/HW Tanks - Inspect, service	Monthly	Staff / Vendor	х	х	х	х	х	х	х	х	х	х	х	x
Sanitary system														
Replace toilet mechanism	Every 5yrs	Staff / Vendor									х			
Test system integrity	Annually	Staff / Vendor									х			
Storm drain system Clean, Lubricate valves and pumps	Bi-Annually	Vendor					х					х		
Clean, Lubricate valves and pumps	Annually	Town Staff /					^				х	^		
	Annually	Vendor									~			
Electrical system	A NI 1 1	N 1				Dr	oommo	ndod by		Handbo	ok			
Tighten connections in transformers and junctions Clean, Test	As Needed	Vendor Vendor	Howev	ver, if thi	is was n	ever pe	rformed	l, then it	should	be perf	ormed b	y licens	sed EC a	after an
Fire Alarms						in	trared to	est by a	resting	Compa	ny			
System (Hardwired) - Clean, Test	Annually	Vendor							Х					
Fire Extinguishers - Test, Recharge, Replace (if necessary)	Annually	Vendor							х					

Preventive Maintenance Schedule and Checklist														
LHA NAME: Grafton	LHA NAME: Grafton DEVELOPMENT: 667-2 Forest Lane													
Mechanical, Electrical Systems Preve	ntive Maintena	ance												
Emergency Lighting (Not on Generator)														
Recharge batteries	Annually	Staff				Х								
Test	Monthly	Staff	Х	Х	Х	Х	Х	Х	Х	Х	Х	Х	Х	Х
ALL Light Fixtures														
Lighting - clean fixtures, replace lamps as needed	Monthly	Staff	Х	Х	Х	Х	Х	Х	Х	Х	Х	Х	Х	Х

Prev	<mark>entive Mainte</mark>	enance	Juie	uuie	and	Cne	CRIIS	τ						
LHA NAME: Grafton			DE	VEL	OPM	ENT	667	7-2 F	orest	: Lan	е			
Dwelling Unit Preventive Maintenance)													
Heat and smoke detectors	-										_	_	_	
TASK	Frequency	Ву	Jan	Feb	Mar	Apr	May	Jun	Jul	Aug	Sep	Oct	Nov	Dec
Battery Heat / Smoke Detectors - Test, Change batteries	Annually	Vendor									Х			
											X	 		
Test hardwired detectors (with System) Pest control	Annually	Vendor									^	<u> </u>		<u> </u>
	Monthly /	Vandan	x	Х	Х	Х	х	Х	Х	х	Х	х	x	х
Notify Residents, Install Chemicals	As Needed	Vendor	^	^	^	^	^	^	^	^		<u> </u>	^	^
Floors	At Turnover /						 							
Refinish floors	As Needed													
Ceilings							1							
Refinish	At Turnover /													
Walls	As Needed											<u> </u>		
	At Turnover /													
Refinish	As Needed										 	<u> </u>		L
Recaulk (kitchen and bath)	At Turnover /													
Kitchen fixtures	As Needed		L				1							
	Annually	Resident				Х								
KITCHEN - Clean Range, Microwave, Refrigerator	Annually	Staff				^						<u> </u>		
UNIT APPLIANCES - clean interior and exterior, vacuum under and behind	Annually	Resident Staff				Х								
HVAC fixtures		Otdi					1					-		
Unit Electrical Baseboard - Vacuum around fins	Annually	Resident				х								
	, undury	Staff Resident				~						 	!	<u> </u>
Unit Forced Hot Air - Vacuum Vents	Annually	Staff				Х								
Unit Bathroom Fans - Inspect, Vacuum, Clean covers	Annually	Staff				Х								
											 	 		<u> </u>
												 		
												L		
Machine Preventive Maintenance														
Automobile TASK	Frequency	By	Jan	Feb	Mar	Amr	May	lum	Jul	Aur	Bon	Oct	Nov	Dec
TAGN	riequency	by	Jan	ren	mar	Apr	тау	Jun	Jui	Aug	Sep	UCI	NOV	Dec
Lubricate, Change Filters	Per Manufacturers	Vendor									, [']	1		
-											1	Х		
	Recommendations													
Change tires	Recommendations Rotate Annually	Vendor										X X		
		Vendor										Х		
Change tires Replace brakes, other fixed life parts	Rotate Annually													
Replace brakes, other fixed life parts	Rotate Annually Per Manufacturers Recommendations Annually	Vendor										X X		
Replace brakes, other fixed life parts Annual Sticker (Vehicles, Trailers)	Rotate Annually Per Manufacturers Recommendations	Vendor Vendor										Х		
Replace brakes, other fixed life parts	Rotate Annually Per Manufacturers Recommendations Annually	Vendor Vendor										X X		
Replace brakes, other fixed life parts Annual Sticker (Vehicles, Trailers) Small Engines	Rotate Annually Per Manufacturers Recommendations Annually (Varies) Per Manufacturers	Vendor Vendor										X X		
Replace brakes, other fixed life parts Annual Sticker (Vehicles, Trailers)	Rotate Annually Per Manufacturers Recommendations Annually (Varies)	Vendor Vendor										x x x		
Replace brakes, other fixed life parts Annual Sticker (Vehicles, Trailers) Small Engines	Rotate Annually Per Manufacturers Recommendations Annually (Varies) Per Manufacturers Recommendations	Vendor Vendor Vendor										x x x x		
Replace brakes, other fixed life parts Annual Sticker (Vehicles, Trailers) Small Engines	Rotate Annually Per Manufacturers Recommendations Annually (Varies) Per Manufacturers	Vendor Vendor Vendor										x x x		
Replace brakes, other fixed life parts Annual Sticker (Vehicles, Trailers) Small Engines ALL WORK by Service Contract	Rotate Annually Per Manufacturers Recommendations Annually (Varies) Per Manufacturers Recommendations Per Manufacturers Recommendations	Vendor Vendor Vendor Vendor										x x x x		
Replace brakes, other fixed life parts Annual Sticker (Vehicles, Trailers) Small Engines ALL WORK by Service Contract	Rotate Annually Per Manufacturers Recommendations Annually (Varies) Per Manufacturers Recommendations Per Manufacturers	Vendor Vendor Vendor Vendor										x x x x		
Replace brakes, other fixed life parts Annual Sticker (Vehicles, Trailers) Small Engines ALL WORK by Service Contract	Rotate Annually Per Manufacturers Recommendations Annually (Varies) Per Manufacturers Recommendations Per Manufacturers Recommendations Per Manufacturers	Vendor Vendor Vendor Vendor										x x x x x		
Replace brakes, other fixed life parts Annual Sticker (Vehicles, Trailers) Small Engines ALL WORK by Service Contract OIL - Check Level , Change, Replace Filter	Rotate Annually Per Manufacturers Recommendations Annually (Varies) Per Manufacturers Recommendations Per Manufacturers Recommendations Per Manufacturers Recommendations (OR Every Season)	Vendor Vendor Vendor Vendor Staff										x x x x x		
Replace brakes, other fixed life parts Annual Sticker (Vehicles, Trailers) Small Engines ALL WORK by Service Contract OIL - Check Level , Change, Replace Filter	Rotate Annually Per Manufacturers Recommendations Annually (Varies) Per Manufacturers Recommendations Per Manufacturers Recommendations Per Manufacturers Recommendations (OR Every Season) Per Manufacturers	Vendor Vendor Vendor Vendor Staff										x x x x x		
Replace brakes, other fixed life parts Annual Sticker (Vehicles, Trailers) Small Engines ALL WORK by Service Contract OIL - Check Level , Change, Replace Filter	Rotate Annually Per Manufacturers Recommendations Annually (Varies) Per Manufacturers Recommendations Per Manufacturers Recommendations Per Manufacturers Recommendations (OR Every Season)	Vendor Vendor Vendor Vendor Staff										x x x x x x x		
Replace brakes, other fixed life parts Annual Sticker (Vehicles, Trailers) Small Engines ALL WORK by Service Contract OIL - Check Level , Change, Replace Filter Air Filter - Replace Foam/Paper Air cleaner	Rotate Annually Per Manufacturers Recommendations Annually (Varies) Per Manufacturers Recommendations Per Manufacturers Recommendations Per Manufacturers Recommendations (OR Every Season) Per Manufacturers Recommendations	Vendor Vendor Vendor Staff Staff										x x x x x x		

LHA NAME: Grafton			DE	DEVELOPMENT: 667-3 Forest Lane												
Buildings & Grounds Preventive Mainte	enance															
Building Envelope																
TASK	Frequency	By	Jan	Feb	Mar	Apr	May	Jun	Jul	Aug	Sep	Oct	Nov	Dec		
SLOPED ROOF - Remove moss, clear debris from gutters/downspouts	Bi-Annually	Vendor				х						х				
Recaulk roof flashing	Every 2 Yrs / As Needed	Vendor				х										
WALLS - Repair mortar joints, Replace Bricks (as needed)	Annually / As Needed	Vendor				х										
WINDOWS - Wash, re-caulk if needed	Annually	Staff / Vendor				х										
DOORS - Wash, check weather stripping, re-paint as needed	Annually	Staff				х										
DECKS, EXT STAIRS - Wash	Annually	Vendor				Х										
FOUNDATION - Check cracks, vent covers	Annually	Staff				Х										
EXTERIOR SURFACES, FIXTURES - Refinish	Every 10yrs	Staff / Vendor														
Building Interior																
WOOD FLOORS - Refinish, polish	As Needed	Vendor														
VINYL FLOORS - Refinish, polish	As Needed	Vendor														
CEILINGS - Refinish	As Needed	Staff / Vendor														
WALLS - Refinish	As Needed	Staff / Vendor														
WALLS - Recaulk (kitchen and bath)	As Needed	Staff /														
FLOORS - Professionally clean common area	Annually	Vendor				Х										
WALLS - Wash off hand prints and dirt in high	Weekly	Staff	Х	Х	Х	Х	Х	Х	Х	Х	Х	Х	Х	Х		
Pest Control																
PEST CONTROL - Notify residents, Apply Chemicals	Monthly / As Needed	Vendor	Х	Х	Х	Х	Х	Х	Х	Х	Х	Х	Х	Х		
Common Kitchen, Laundry																
KITCHEN - Clean Range, Microwave, Refrigerator	Monthly / Annually	Vendor	Х	Х	х	Х	Х	х	х	Х	Х	Х	Х	Х		
LAUNDRY - Wipe surfaces, empty trash, mop floor, clean behind machines, check lint traps and clean as needed	Weekly	Vendor	Х	Х	Х	Х	Х	х	Х	Х	Х	Х	Х	Х		
LAUNDRY - Professionally clean dryer vents	Annually	Vendor									Х					

Prev	<mark>entive Maint</mark>	enance ·	Sche	dule	and	Che	cklis	t						
LHA NAME: Grafton			DE	VEL	ОРМ	ENT	667	7-3 F	orest	t Lan	e			
Buildings & Grounds Preventive Mainte	enance													
TASK	Frequency	By	Jan	Feb	Mar	Apr	May	Jun	Jul	Aug	Sep	Oct	Nov	Dec
Trash / Recycling Room														
Cans (Trash / Recycle) - Regualr pickup	Bi-Weekly / Weekly	Staff	х	х	х	х	х	х	х	х	х	х	х	х
Landscaping														
Aerate lawn/overseed/top dress with compost	Annually	Staff				х								
Mulch landscape beds	Annually	Staff				Х								
Shrubs, Trees (remove broken, dead, deformed branches)	Weekly / Seasonal	Staff	х	х	х	х	Х	х	х	х	Х	х	х	х
Remove weeds (don't let weeds go to seed)	Daily	Staff				х	х	х	х	х	х	х		
Pest / Disease - Monitor, Integrated Pest Mgmt &														
Natural Gardening. DON'T use products harmful	Monthly	Staff				Х	Х	х	Х	х	Х	Х		1
to environment														
Grounds														
Signage - inspect, clean, repair as needed	Monthly	Staff	Х	Х	Х	Х	Х	Х	Х	Х	Х	Х	Х	Х
Walks, Paving, Curbs - monitor, clean, repair as needed	Monthly	Staff	х	х	х	х	х	х	х	х	х	х	х	х
Parking Lot - Monitor condition, clean and reseal as needed	Monthly	Staff / Vendor	х	х	х	х	х	х	х	х	х	х	х	х
Fence - monitor condition, clean and repaint as needed	Annually	Staff					х							
needed														

Prev	enance	Sche	dule	and	Che	<u>cklis</u>	t							
LHA NAME: Grafton			DE	VEL	OPM	ENT	: 667	7-3 F	ores	t Lan	e			
Mechanical, Electrical Systems Preven	ntive Mainten	ance												
HVAC (Heating, Ventilation, Air Conditioning)														
TASK	Frequency	By	Jan	Feb	Mar	Apr	May	Jun	Jul	Aug	Sep	Oct	Nov	Dec
FURNACE, AHU - Filter Changing / Cleaning, Service	Annually	Vendor									х			
FCU, Window AC Filters, Duct Cleaning - Clean, Replace as needed	Bi-Annually	Vendor					х						х	
Water system														
Test / Check Water Temperatures	Bi-Annually	Staff					Х					Х		
Lubricate valves and pumps	Bi-Annually	Vendor					Х					Х		
Clean, Test integrity, Change Washers	Annually as needed	Staff / Vendor				х								
Test pressure	Weekly	Staff	Х	Х	Х	Х	Х	Х	Х	Х	Х	Х	Х	Х
Plumbing														
Toilets - check for leaks, running water	Annually	Staff						Х						
Faucets and shut-offs - check for leaks, drips	Annually	Staff						х						
Boilers/HW Tanks - Inspect, service	Monthly	Staff / Vendor	х	х	х	х	х	х	х	x	х	х	х	x
Sanitary system														
Replace toilet mechanism	Every 5yrs	Staff / Vendor									х			
Test system integrity	Annually	Staff / Vendor									х			
Storm drain system Clean, Lubricate valves and pumps	Bi-Annually	Vendor Town					Х					Х		
Test system integrity	Annually	Staff / Vendor									Х			
Electrical system														
Tighten connections in transformers and junctions	As Needed	Vendor								Handbo				
Clean, Test	As Needed	Vendor	Howev	er, if thi	s was n					be perfe Compa		y licens	sed EC a	ifter an
Fire Alarms											Ĺ			
System (Hardwired) - Clean, Test	Annually	Vendor							Х					
Fire Extinguishers - Test, Recharge, Replace (if necessary)	Annually	Vendor							х					

Preventive Maintenance Schedule and Checklist														
LHA NAME: Grafton		DEVELOPMENT: 667-3 Forest Lane												
Mechanical, Electrical Systems Preve	ntive Maintena	ance												
Emergency Lighting (Not on Generator)														
Recharge batteries	Annually	Staff				Х								
Test	Monthly	Staff	Х	Х	Х	Х	Х	Х	Х	Х	Х	Х	Х	Х
ALL Light Fixtures														
Lighting - clean fixtures, replace lamps as needed	Monthly	Staff	Х	Х	Х	Х	Х	Х	Х	Х	Х	Х	Х	Х

Prev	<mark>entive Mainte</mark>		Julie	uuic	anu	Cne	CRIIJ	L						
LHA NAME: Grafton			DE	VEL	ОРМ	ENT	: 667	7-3 F	orest	t Lan	е			
Dwelling Unit Preventive Maintenance)													
Heat and smoke detectors	-	_								_	_	_	_	
TASK	Frequency	By	Jan	Feb	Mar	Apr	May	Jun	Jul	Aug	Sep	Oct	Nov	Dec
Battery Heat / Smoke Detectors - Test, Change batteries	Annually	Vendor									Х			
											X	 	 	
Test hardwired detectors (with System) Pest control	Annually	Vendor								<u> </u>	^	<u> </u>	<u> </u>	
	Monthly /	Vender	x	Х	Х	Х	х	Х	Х	x	Х	х	х	х
Notify Residents, Install Chemicals	As Needed	Vendor	^	^	^	^	^	^	^	^		<u> </u>		^
Floors	At Turnover /						 	 						
Refinish floors	As Needed													
Ceilings							1	1						
Refinish	At Turnover /													
Walls	As Needed	<u> </u>								<u> </u>		<u> </u>	<u> </u>	
	At Turnover /													
Refinish	As Needed	ļ									 	<u> </u>		
Recaulk (kitchen and bath)	At Turnover /											ĺ		
Kitchen fixtures	As Needed						1	1						
	Appually	Resident				v							<mark> </mark>	
KITCHEN - Clean Range, Microwave, Refrigerator	Annually	Staff	<u> </u>			Х						 	ļ]	
UNIT APPLIANCES - clean interior and exterior, vacuum under and behind	Annually	Resident Staff				Х								
HVAC fixtures		Otdil					1	1				-		
Unit Electrical Baseboard - Vacuum around fins	Annually	Resident				х								
	, undury	Staff Resident				~						 		
Unit Forced Hot Air - Vacuum Vents	Annually	Staff				Х								
Unit Bathroom Fans - Inspect, Vacuum, Clean covers	Annually	Staff				Х								
											 	 		
												 	 	
		<u> </u>								L		L		
Machine Preventive Maintenance														
Automobile TASK	Frequency	By	Jan	Feb	Mar	Amr	May	-	Jul	Aug	Bon	Oct	Nov	Dec
IAGN	riequency		Jan	rep	mar	Apr	тау	Jun	Jui	Aug	Sep	UCI	NOV	Dec
Lubricate, Change Filters	Por Manufacturors	1								1 1			1 1	
	Fer Manufacturers	Vendor									1	Х		
	Recommendations	Vendor												
Change tires		Vendor Vendor										X X		
Change tires	Recommendations	Vendor										Х		
	Recommendations Rotate Annually													
Change tires Replace brakes, other fixed life parts	Recommendations Rotate Annually Per Manufacturers Recommendations Annually	Vendor										X X		
Change tires Replace brakes, other fixed life parts Annual Sticker (Vehicles, Trailers)	Recommendations Rotate Annually Per Manufacturers Recommendations	Vendor Vendor										Х		
Change tires Replace brakes, other fixed life parts	Recommendations Rotate Annually Per Manufacturers Recommendations Annually	Vendor Vendor										X X		
Change tires Replace brakes, other fixed life parts Annual Sticker (Vehicles, Trailers) Small Engines	Recommendations Rotate Annually Per Manufacturers Recommendations Annually (Varies) Per Manufacturers	Vendor Vendor										X X		
Change tires Replace brakes, other fixed life parts Annual Sticker (Vehicles, Trailers)	Recommendations Rotate Annually Per Manufacturers Recommendations Annually (Varies)	Vendor Vendor										x x x		
Change tires Replace brakes, other fixed life parts Annual Sticker (Vehicles, Trailers) Small Engines	Recommendations Rotate Annually Per Manufacturers Recommendations Annually (Varies) Per Manufacturers Recommendations	Vendor Vendor Vendor										x x x x		
Change tires Replace brakes, other fixed life parts Annual Sticker (Vehicles, Trailers) Small Engines	Recommendations Rotate Annually Per Manufacturers Recommendations Annually (Varies) Per Manufacturers	Vendor Vendor Vendor										x x x		
Change tires Replace brakes, other fixed life parts Annual Sticker (Vehicles, Trailers) Small Engines ALL WORK by Service Contract	Recommendations Rotate Annually Per Manufacturers Recommendations Annually (Varies) Per Manufacturers Recommendations Per Manufacturers Recommendations	Vendor Vendor Vendor Vendor										x x x x		
Change tires Replace brakes, other fixed life parts Annual Sticker (Vehicles, Trailers) Small Engines ALL WORK by Service Contract	Recommendations Rotate Annually Per Manufacturers Recommendations Annually (Varies) Per Manufacturers Recommendations Per Manufacturers	Vendor Vendor Vendor Vendor										x x x x		
Change tires Replace brakes, other fixed life parts Annual Sticker (Vehicles, Trailers) Small Engines ALL WORK by Service Contract	Recommendations Rotate Annually Per Manufacturers Recommendations Annually (Varies) Per Manufacturers Recommendations	Vendor Vendor Vendor Vendor										x x x x x		
Change tires Replace brakes, other fixed life parts Annual Sticker (Vehicles, Trailers) Small Engines ALL WORK by Service Contract OIL - Check Level , Change, Replace Filter	Recommendations Rotate Annually Per Manufacturers Recommendations Annually (Varies) Per Manufacturers Recommendations Per Manufacturers Recommendations (OR Every Season)	Vendor Vendor Vendor Vendor Staff										x x x x x		
Change tires Replace brakes, other fixed life parts Annual Sticker (Vehicles, Trailers) Small Engines ALL WORK by Service Contract OIL - Check Level , Change, Replace Filter	Recommendations Rotate Annually Per Manufacturers Recommendations Annually (Varies) Per Manufacturers Recommendations OR Every Season) Per Manufacturers	Vendor Vendor Vendor Vendor Staff										x x x x x		
Change tires Replace brakes, other fixed life parts Annual Sticker (Vehicles, Trailers) Small Engines ALL WORK by Service Contract OIL - Check Level , Change, Replace Filter	Recommendations Rotate Annually Per Manufacturers Recommendations Annually (Varies) Per Manufacturers Recommendations Per Manufacturers Recommendations (OR Every Season)	Vendor Vendor Vendor Vendor Staff										x x x x x x x		
Change tires Replace brakes, other fixed life parts Annual Sticker (Vehicles, Trailers) Small Engines ALL WORK by Service Contract OIL - Check Level , Change, Replace Filter Air Filter - Replace Foam/Paper Air cleaner	Recommendations Rotate Annually Per Manufacturers Recommendations Annually (Varies) Per Manufacturers Recommendations (OR Every Season) Per Manufacturers Recommendations	Vendor Vendor Vendor Staff Staff										x x x x x x x		

Preve	entive Maint	enance	Sche	dule	<mark>and</mark>	Che	<mark>cklis</mark>	t						
LHA NAME: Grafton			DE	VEL	OPM	ENT	: 70	5-1 M	cHa	le Dri	ive			
Buildings & Grounds Preventive Mainte	enance													
Building Envelope														
TASK	Frequency	By	Jan	Feb	Mar	Apr	May	Jun	Jul	Aug	Sep	Oct	Nov	Dec
Check cracks, water pooling, leaks, flashing	Monthly	Staff	Х	Х	Х	Х	Х	Х	Х	Х	Х	Х	Х	Х
Reseal Joints	Every 5yrs	Vendor					Х							
SLOPED ROOF - Remove moss, clear debris from gutters/downspouts	Bi-Annually	Staff				х						х		
Recaulk roof flashing	Every 2 Yrs / As Needed	Vendor				х								
WALLS - Repair mortar joints, Replace Bricks (as	Annually /	Staff /				v								
needed)	As Needed	Vendor				Х								1
WINDOWS - Wash, re-caulk if needed	Annually	Staff				Х								
DOORS - Wash, check weather stripping, re-paint as needed	Annually	Staff				х								
DECKS, EXT STAIRS - Wash	Annually	Staff				Х								
FOUNDATION - Check cracks, vent covers	Annually	Staff				Х								
EXTERIOR SURFACES, FIXTURES - Refinish	Every 10yrs	Vendor				Х								
Building Interior	· · ·													
WOOD FLOORS - Refinish, polish	As Needed	Staff												
VINYL FLOORS - Refinish, polish	As Needed	Staff												
CEILINGS - Refinis h	As Needed	Staff / Vendor												
WALLS - Refinish	As Needed	Staff / Vendor												
WALLS - Recaulk (kitchen and bath)	As Needed	Staff												
Pest Control														
PEST CONTROL - Notify residents, Apply Chemicals	Monthly / As Needed	Vendor	х	х	х	х	х	х	х	х	х	х	х	Х

LHA NAME: Grafton			DF	VEI	OPM	ENT	. 70	5.1 M	cHal	e Dri	ve			
Buildings & Grounds Preventive Mainte	nance								ona					
TASK	Frequency	By	Jan	Feb	Mar	Apr	May	Jun	Jul	Aug	Sep	Oct	Nov	Dec
Trash / Recycling Room														
Cans (Trash / Recycle) - Regualr pickup	Weekly	Vendor	х	х	х	х	х	Х	Х	х	Х	Х	х	х
Landscaping														
Aerate lawn/overseed/top dress with compost	Annually	Staff				х								
Mulch landscape beds	Annually	Staff					Х							
Shrubs, Trees (remove broken, dead, deformed branches)	Weekly / Seasonal	Staff				х	х	х	х	х	х	х		
Remove weeds (don't let weeds go to seed)	Daily/Seasonal	Staff				х	х	х	х	х	х	Х		
Pest / Disease - Monitor, Integrated Pest Mgmt & Natural Gardening. DON'T use products harmful to environment	Monthly	Staff				x	x	х	х	x	х	х		
Watering/Irrigation - soak (dry out before watering again)	Weekly / Seasonal	Staff				х	х	х	х	х	х	х		
														<u> </u>
Irrigation System														
Grounds														
Signage - inspect, clean, repair as needed	Monthly	Staff	Х	Х	Х	Х	Х	Х	Х	Х	Х	Х	Х	Х
Walks, Paving, Curbs - monitor, clean, repair as needed	Monthly	Staff	х	х	х	х	х	х	х	х	х	х	х	х
Parking Lot - Monitor condition, clean and reseal as needed	Annually	Staff / Vendor								х				
Fence - monitor condition, clean and repaint as needed	Annually	Staff					х							

Prev	entive Maint	enance	Sche	dule	and	Che	<u>cklis</u>	t						
LHA NAME: Grafton			DE	VEL	OPM	ENT	; 70	5-1 M	cHa	le Dri	ive			
Mechanical, Electrical Systems Preven	tive Maintena	nce												
HVAC (Heating, Ventilation, Air Conditioning)														
TASK	Frequency	By	Jan	Feb	Mar	Apr	May	Jun	Jul	Aug	Sep	Oct	Nov	Dec
FURNACE, AHU - Filter Changing / Cleaning, Service	Annually	Staff / Vendor				х								
Water system														
Test / Check Water Temperatures	Annually	Staff					Х							
Clean, Test integrity, Change Washers	Annually	Staff				Х								
Plumbing														
Toilets - check for leaks, running water	Annually	Staff						Х						
Faucets and shut-offs - check for leaks, drips	Annually	Staff						х						
Boilers/HW Tanks - Inspect, service	Quarterly	Vendor			Х			Х			Х			Х
Sanitary system														
Replace toilet mechanism	Every 5yrs as needed	Staff				х								
Storm drain system														
Test system integrity	Annually	Town Vendor				Х								
Fire Alarms														
System (Hardwired) - Clean, Test	Annually	Vendor							Х					
Fire Extinguishers - Test, Recharge, Replace (if necessary)	Annually	Vendor							Х					

Prev	<mark>entive Mainte</mark>	enance	Sche	dule	and	Che	<mark>cklis</mark>	t						
LHA NAME: Grafton			DE	EVEL	ОРМ	ENT:	705	i-1 M	cHal	e Dri	ive			
Mechanical, Electrical Systems Preven	ntive Maintena	nce												
Emergency Lighting (Not on Generator)														
Recharge batteries	Annually	Staff				Х								
Test	Monthly	Staff	Х	Х	Х	Х	Х	Х	Х	Х	Х	Х	Х	Х
ALL Light Fixtures														
Lighting - clean fixtures, replace lamps as needed	Annually	Staff				Х								

	entive Mainte		L							_				
LHA NAME: Grafton			DE	IVEL	OPM	ENT	: 70	5-1 M	cHal	e Dri	ive			
Dwelling Unit Preventive Maintenance														
Heat and smoke detectors														
TASK	Frequency	By	Jan	Feb	Mar	Apr	May	Jun	Jul	Aug	Sep	Oct	Nov	Dec
Battery Heat / Smoke Detectors - Test, Change batteries	Annually					Х								
Test hardwired detectors (with System)	Annually					Х								
Pest control														
Notify Residents, Install Chemicals	Monthly / As Needed	Vendor	Х	Х	Х	Х	Х	Х	Х	Х	Х	Х	Х	Х
Floors														
Refinish floors	At Turnover / As Needed													
Ceilings						1	1							
Refinish	At Turnover / As Needed													
Nalls														
Refinish	At Turnover /													
T Chinish	As Needed At Turnover /													
Recaulk (kitchen and bath)	As Needed													
Kitchen fixtures														
KITCHEN - Clean Range, Microwave, Refrigerator	Annually	Resident Staff				Х								
UNIT APPLIANCES - clean interior and exterior, vacuum under and behind	Annually	Resident Staff				Х								
HVAC fixtures						1	1							
Unit Electrical Baseboard - Vacuum around fins	Annually	Resident				Х								
Unit Forced Hot Air - Vacuum Vents	Annually	Resident										Х		
Machine Preventive Maintenance														
Automobile														
TASK	Frequency	By	Jan	Feb	Mar	Apr	May	Jun	Jul	Aug	Sep	Oct	Nov	Dec
Lubricate, Change Filters	Per Manufacturers	Vendor										х		
Objective time	Recommendations													
		N/ 1										V		
Change tires	Rotate Annually	Vendor										Х		
Replace brakes, other fixed life parts	Rotate Annually Per Manufacturers Recommendations	Vendor Vendor										x x		
	Per Manufacturers Recommendations Annually													
Replace brakes, other fixed life parts Annual Sticker (Vehicles, Trailers)	Per Manufacturers Recommendations	Vendor												
Replace brakes, other fixed life parts Annual Sticker (Vehicles, Trailers)	Per Manufacturers Recommendations Annually (Varies)	Vendor										X		
Replace brakes, other fixed life parts Annual Sticker (Vehicles, Trailers) Small Engines	Per Manufacturers Recommendations Annually (Varies) Per Manufacturers	Vendor Vendor												
Replace brakes, other fixed life parts Annual Sticker (Vehicles, Trailers)	Per Manufacturers Recommendations Annually (Varies)	Vendor										X		
Replace brakes, other fixed life parts Annual Sticker (Vehicles, Trailers) Small Engines ALL WORK by Service Contract	Per Manufacturers Recommendations Annually (Varies) Per Manufacturers Recommendations Per Manufacturers	Vendor Vendor Vendor	x				x					X		
Replace brakes, other fixed life parts Annual Sticker (Vehicles, Trailers) Small Engines	Per Manufacturers Recommendations Annually (Varies) Per Manufacturers Recommendations	Vendor Vendor	x				x					x x		
Replace brakes, other fixed life parts Annual Sticker (Vehicles, Trailers) Small Engines ALL WORK by Service Contract	Per Manufacturers Recommendations Annually (Varies) Per Manufacturers Recommendations Per Manufacturers	Vendor Vendor Vendor										x x x		
Replace brakes, other fixed life parts Annual Sticker (Vehicles, Trailers) Small Engines ALL WORK by Service Contract OIL - Check Level , Change, Replace Filter	Per Manufacturers Recommendations Annually (Varies) Per Manufacturers Recommendations Per Manufacturers Recommendations Per Manufacturers Recommendations	Vendor Vendor Vendor	x				x					x x		
Replace brakes, other fixed life parts Annual Sticker (Vehicles, Trailers) Small Engines ALL WORK by Service Contract	Per Manufacturers Recommendations Annually (Varies) Per Manufacturers Recommendations Per Manufacturers Recommendations Per Manufacturers	Vendor Vendor Vendor										x x x		
Replace brakes, other fixed life parts Annual Sticker (Vehicles, Trailers) Small Engines ALL WORK by Service Contract OIL - Check Level , Change, Replace Filter	Per Manufacturers Recommendations Annually (Varies) Per Manufacturers Recommendations Per Manufacturers Recommendations Per Manufacturers Recommendations (OR Every Season)	Vendor Vendor Vendor Staff										x x x		
Replace brakes, other fixed life parts Annual Sticker (Vehicles, Trailers) Small Engines ALL WORK by Service Contract OIL - Check Level , Change, Replace Filter	Per Manufacturers Recommendations Annually (Varies) Per Manufacturers Recommendations Per Manufacturers Recommendations Per Manufacturers Recommendations	Vendor Vendor Vendor Staff										x x x		
Replace brakes, other fixed life parts Annual Sticker (Vehicles, Trailers) Small Engines ALL WORK by Service Contract OIL - Check Level , Change, Replace Filter	Per Manufacturers Recommendations Annually (Varies) Per Manufacturers Recommendations Per Manufacturers Recommendations Per Manufacturers Recommendations (OR Every Season) Per Manufacturers	Vendor Vendor Vendor Staff										x x x x		
Replace brakes, other fixed life parts Annual Sticker (Vehicles, Trailers) Small Engines ALL WORK by Service Contract OIL - Check Level , Change, Replace Filter Air Filter - Replace Foam/Paper Air cleaner	Per Manufacturers Recommendations Annually (Varies) Per Manufacturers Recommendations Per Manufacturers Recommendations Per Manufacturers Recommendations (OR Every Season) Per Manufacturers Recommendations	Vendor Vendor Vendor Staff Staff										x x x x		

Preve	entive Maint	enance	Sche	edule	e and	Che	cklis	t						
LHA NAME: Grafton			DE	VEL	OPM	ENT	: 200)-1 V	etera	ans C	ircle)		
Buildings & Grounds Preventive Mainte	enance													
Building Envelope														
TASK	Frequency	By	Jan	Feb	Mar	Apr	May	Jun	Jul	Aug	Sep	Oct	Nov	Dec
Check cracks, water pooling, leaks, flashing	Monthly	Staff	Х	Х	Х	Х	Х	Х	Х	Х	Х	Х	Х	Х
Reseal Joints	Every 5yrs	Vendor					Х							
SLOPED ROOF - Remove moss, clear debris from gutters/downspouts	Bi-Annually	Staff				х						х		
Recaulk roof flashing	Every 2 Yrs / As Needed	Vendor				х								
WALLS - Repair mortar joints, Replace Bricks (as	Annually /	Staff /				v								
needed)	As Needed	Vendor				Х								
WINDOWS - Wash, re-caulk if needed	Annually	Staff				Х								
DOORS - Wash, check weather stripping, re-paint as needed	Annually	Staff				х								
DECKS, EXT STAIRS - Wash	Annually	Staff				Х								
FOUNDATION - Check cracks, vent covers	Annually	Staff				Х								
EXTERIOR SURFACES, FIXTURES - Refinish	Every 10yrs	Vendor				Х								
Building Interior														
WOOD FLOORS - Refinish, polish	As Needed	Staff												
VINYL FLOORS - Refinish, polish	As Needed	Staff												
CEILINGS - Refinis h	As Needed	Staff / Vendor												
WALLS - Refinish	As Needed	Staff / Vendor												
WALLS - Recaulk (kitchen and bath)	As Needed	Staff												
Pest Control														
PEST CONTROL - Notify residents, Apply Chemicals	Monthly / As Needed	Vendor	х	х	х	х	х	Х	Х	х	Х	х	Х	Х

LHA NAME: Grafton			n				201	1.4 V	otor	ans C	irela	\		
Buildings & Grounds Preventive Mainte				IVEL	OPIM	ENI	. 200)- I V	etera	ans c	IICIE			
TASK	Frequency	By	Jan	Feb	Mar	Apr	May	Jun	Jul	Aug	Sep	Oct	Nov	Dec
Trash / Recycling Room	Frequency	Бу	Vali	reb	IVICI		may	Juli	Jui	Aug	Jeh		NOV	Dec
Cans (Trash / Recycle) - Regualr pickup	Weekly	Vendor	х	х	х	х	х	х	х	х	х	Х	х	х
Landscaping														
Aerate lawn/overseed/top dress with compost	Annually	Staff				х								
Mulch landscape beds	Annually	Staff					Х							
Shrubs, Trees (remove broken, dead, deformed branches)	Weekly / Seasonal	Staff				х	х	х	х	х	х	Х		
Remove weeds (don't let weeds go to seed)	Daily/Seasonal	Staff				х	х	х	х	х	х	х		
Pest / Disease - Monitor, Integrated Pest Mgmt & Natural Gardening. DON'T use products harmful to environment	Monthly	Staff				х	х	х	х	х	х	х		
Watering/Irrigation - soak (dry out before watering again)	Weekly / Seasonal	Staff				х	х	х	х	х	Х	х		
Irrigation System														
Grounds	Magatali	C+-#		v	v	v				N N	X	V	v	
Signage - inspect, clean, repair as needed	Monthly	Staff	Х	Х	Х	Х	Х	Х	Х	Х	Х	Х	Х	Х
Walks, Paving, Curbs - monitor, clean, repair as needed	Monthly	Staff	Х	х	х	х	х	Х	Х	Х	Х	Х	х	х
Parking Lot - Monitor condition, clean and reseal as needed	Annually	Staff / Vendor								х				
Fence - monitor condition, clean and repaint as needed	Annually	Staff					х							

Prev	entive Maint	enance	Sche	dule	and	Che	cklis	t						
LHA NAME: Grafton			DE	VEL	OPM	ENT	: 200)-1 V	etera	ans C	ircle)		
Mechanical, Electrical Systems Preven	tive Maintena	nce												
HVAC (Heating, Ventilation, Air Conditioning)														
TASK	Frequency	By	Jan	Feb	Mar	Apr	May	Jun	Jul	Aug	Sep	Oct	Nov	Dec
FURNACE, AHU - Filter Changing / Cleaning, Service	Annually	Staff / Vendor				х								
Water system														
Test / Check Water Temperatures	Annually	Staff					Х							
Clean, Test integrity, Change Washers	Annually	Staff				Х								
Plumbing														
Toilets - check for leaks, running water	Annually	Staff						Х						
Faucets and shut-offs - check for leaks, drips	Annually	Staff						х						
Boilers/HW Tanks - Inspect, service	Quarterly	Vendor			Х			Х			Х			Х
Sanitary system														
Replace toilet mechanism	Every 5yrs as needed	Staff				х								
Storm drain system														
Test system integrity	Annually	Town Vendor				Х								
Fire Alarms														
System (Hardwired) - Clean, Test	Annually	Vendor							Х					
Fire Extinguishers - Test, Recharge, Replace (if necessary)	Annually	Vendor							Х					

Prev	<mark>entive Mainte</mark>	enance	Sche	dule	and	Che	<mark>cklis</mark>	t						
LHA NAME: Grafton			DE	EVEL	ОРМ	ENT	: 200)-1 V	etera	ans C	ircle)		
Mechanical, Electrical Systems Preven	ntive Maintena	nce												
Emergency Lighting (Not on Generator)														
Recharge batteries	Annually	Staff				Х								1
Test	Monthly	Staff	Х	Х	Х	Х	Х	Х	Х	Х	Х	Х	Х	Х
ALL Light Fixtures														
Lighting - clean fixtures, replace lamps as needed	Annually	Staff				Х								

	<mark>entive Mainte</mark>		1											
LHA NAME: Grafton			DE	EVEL	OPM	ENT	: 200)-1 V	etera	ans C	ircle			
Dwelling Unit Preventive Maintenance	I													
Heat and smoke detectors														
TASK	Frequency	By	Jan	Feb	Mar	Apr	May	Jun	Jul	Aug	Sep	Oct	Nov	Dec
Battery Heat / Smoke Detectors - Test, Change batteries	Annually					Х								
Test hardwired detectors (with System)	Annually					Х								
Pest control														
Notify Residents, Install Chemicals	Monthly / As Needed	Vendor	Х	Х	Х	Х	Х	Х	Х	Х	Х	Х	Х	х
Floors														
Refinish floors	At Turnover / As Needed													
Ceilings														
Refinish	At Turnover / As Needed													
Walls														
Refinish	At Turnover /													
	As Needed At Turnover /													-
Recaulk (kitchen and bath)	As Needed													
Kitchen fixtures														
KITCHEN - Clean Range, Microwave, Refrigerator	Annually	Resident Staff				Х								
UNIT APPLIANCES - clean interior and exterior, vacuum under and behind	Annually	Resident Staff				Х								
HVAC fixtures														1
Unit Electrical Baseboard - Vacuum around fins	Annually	Resident				Х								
Unit Forced Hot Air - Vacuum Vents	Annually	Resident										Х		
Machine Preventive Maintenance														
Automobile TASK	F	D	· -			-								
IAJK	Frequency	By	Jan	Feb	Mar	Apr	May	Jun	Jul	Aug	Sep	Oct	Nov	Dec
Lubricate, Change Filters	Per Manufacturers Recommendations	Vendor										х		
Change tires	Rotate Annually	Vendor										Х		
Replace brakes, other fixed life parts	Per Manufacturers	Vendor										х		
· · · · · · · · · · · · · · · · · · ·	Recommendations													
Annual Sticker (Vehicles, Trailers)	Annually (Varies)	Vendor												
Small Engines														
	Per Manufacturers											V		
ALL WORK by Service Contract	Recommendations	Vendor										Х		
OU. Charles and Change Dealers Filter	Per Manufacturers	Chaff	х				х					Х		
OIL - Check Level , Change, Replace Filter	Recommendations	Staff												
	Per Manufacturers		v				v					v		
	Recommendations	C 1 C	х				х					Х		
Air Filter - Replace Foam/Paper Air cleaner	(OR Every Season)	Staff												
	Per Manufacturers											v		
	Recommendations											Х		
Replace Spark Plug, In-line Fuel Filter	(OR Every 100 Hrs)	Staff										.,		<u> </u>
											1			1
Prep Work Season Start, Season End) Snow Removal and Sanding Equipment	Bi-Annually Annually	Staff Vendor			X X							X X		

LHA NAME: Grafton			DF	EVEI	OPM	ENT	. 690)-1 F	oree	t Vie	w			
									0163					
Buildings & Grounds Preventive Mainte	enance													
Building Envelope	F	D		Fab			Mars		88		0	0-1		Dee
TASK	Frequency	Ву	Jan	Feb	Mar	Apr	May	Jun	Jul	Aug	Sep	Oct	Nov	Dec
SLOPED ROOF - Remove moss, clear debris from gutters/downspouts	Bi-Annually	Vendor				х						х		
Recaulk roof flashing	Every 2 Yrs / As Needed	Vendor				х								
WALLS - Repair mortar joints, Replace Bricks (as needed)	Annually / As Needed	Vendor				х								
WINDOWS - Wash, re-caulk if needed	Annually	Staff / Vendor				х								
DOORS - Wash, check weather stripping, re-paint as needed	Annually	Staff				х								
DECKS, EXT STAIRS - Wash	Annually	Vendor				Х								
FOUNDATION - Check cracks, vent covers	Annually	Staff				Х								
EXTERIOR SURFACES, FIXTURES - Refinish	Every 10yrs	Staff / Vendor												
Building Interior														
WOOD FLOORS - Refinish, polish	As Needed	Vendor												
VINYL FLOORS - Refinish, polish	As Needed	Vendor												
CEILINGS - Refinish	As Needed	Staff / Vendor												
WALLS - Refinish	As Needed	Staff / Vendor												
WALLS - Recaulk (kitchen and bath)	As Needed	Staff /												
FLOORS - Professionally clean common area	Annually	Vendor				Х								
WALLS - Wash off hand prints and dirt in high	Weekly	Staff	Х	Х	Х	Х	Х	Х	Х	Х	Х	Х	Х	Х
Pest Control														
PEST CONTROL - Notify residents, Apply Chemicals	Monthly / As Needed	Vendor	Х	Х	Х	Х	Х	х	Х	Х	Х	Х	Х	Х
Common Kitchen, Laundry														
KITCHEN - Clean Range, Microwave, Refrigerator	Monthly / Annually	Vendor	х	Х	Х	Х	х	х	Х	х	Х	Х	х	х
LAUNDRY - Wipe surfaces, empty trash, mop floor, clean behind machines, check lint traps and clean as needed	Weekly	Vendor	Х	Х	Х	Х	Х	х	Х	Х	Х	Х	Х	Х
LAUNDRY - Professionally clean dryer vents	Annually	Vendor									Х		1	

entive Maint	enance	Sche	dule	and	Che	<u>cklis</u>	t						
		DE	VEL	ОРМ	ENT	: 689	-1 F	orest	t Vie	w			
enance													
Frequency	Ву	Jan	Feb	Mar	Apr	May	Jun	Jul	Aug	Sep	Oct	Nov	Dec
Bi-Weekly / Weekly	Staff	х	х	х	х	х	х	х	х	х	х	х	х
Annually	Staff				х								
Annually	Staff				Х								
Weekly / Seasonal	Staff	х	х	х	х	х	х	Х	х	Х	х	х	х
Daily	Staff				х	х	х	х	х	х	х		
Monthly	Staff				х	х	х	Х	Х	Х	Х		
Monthly	Staff	Х	Х	Х	Х	Х	Х	Х	Х	Х	Х	Х	Х
Monthly	Staff	х	х	х	х	х	х	х	х	х	х	х	х
Monthly	Staff / Vendor	х	х	х	х	х	х	Х	х	х	х	х	х
Annually	Staff					х							
	enance Frequency Bi-Weekly / Weekly Annually Annually Weekly / Seasonal Daily Monthly Monthly Monthly	Annually Staff Annually Staff Annually Staff Annually Staff Daily Staff Monthly Staff Monthly Staff Monthly Staff Monthly Staff Monthly Staff Monthly Staff	enance Frequency By Jan Bi-Weekly/Staff X Weekly/Staff X Annually Staff A Annually Staff X Seasonal Staff X Daily Staff X Monthly Staff X Monthly Staff X Monthly Staff X	DEVEL Frequency By Jan Feb Bi-Weekly / Weekly Staff X X Bi-Weekly / Weekly Staff X X Annually Staff I I Annually Staff X X Daily Staff X X Monthly Staff X X	DEVELOPM Frequency By Jan Feb Mar Bi-Weekly / Weekly Staff X X X Bi-Weekly / Weekly Staff X X X Annually Staff I I I Annually Staff X X X Daily Staff X X X Monthly Staff I I I Monthly Staff X X X Monthly Staff X X X	DEVELOPMENT: enance Jan Feb Mar Apr Frequency By Jan Feb Mar Apr Bi-Weekly / Weekly Staff X X X X Annually Staff I I I X Annually Staff I I X X Monthly Staff I I X X Monthly Staff I I X X Monthly Staff I I I X Monthly Staff X X X X	DEVELOPMENT: 688 enance Frequency By Jan Feb Mar Apr May Bi-Weekly / Weekly Staff X X X X X X X Bi-Weekly / Weekly Staff X X X X X X Annually Staff I I I X X X Annually Staff X X X X X X Annually Staff I I I X X X Annually Staff X X X X X X Annually Staff X X X X X X Monthly Staff X X X	Frequency By Jan Feb Mar Apr May Jun Bi-Weekly / Weekly Staff X <td< td=""><td>DEVELOPMENT: 689-1 Forest enance Frequency By Jan Feb Mar Apr May Jun Jul Bi-Weekly / Weekly Staff X</td><td>DEVELOPMENT: 689-1 Forest ViewenanceFrequencyByJanFebMarAprMayJunJulAugBi-Weekly/ WeeklyStaffXXX<t< td=""><td>DEVELOPMENT: 689-1 Forest ViewenanceFrequencyByJanFebMarAprMayJunJulAugSepBi-Weekly / WeeklyStaffXXXXXXXXXXXXBi-Weekly / WeeklyStaffXXXXXXXXXXXXAnnuallyStaffIIIXXXXXXXXXAnnuallyStaffIIIXXXXXXXXXXXAnnuallyStaffXXX<td< td=""><td>DEVELOPMENT: 689-1 Forest ViewenanceFrequencyByJanFebMarAprMayJunJulAugSepOctBi-Weekly/ WeeklyStaffXX<</td><td>DEVELOPMENT: 689-1 Forest Views enance Frequency By Jan Feb Mar Apr May Jun Jul Aug Sep Oct Nov Bi-Weekly / Weekly Staff X<</td></td<></td></t<></td></td<>	DEVELOPMENT: 689-1 Forest enance Frequency By Jan Feb Mar Apr May Jun Jul Bi-Weekly / Weekly Staff X	DEVELOPMENT: 689-1 Forest ViewenanceFrequencyByJanFebMarAprMayJunJulAugBi-Weekly/ WeeklyStaffXXX <t< td=""><td>DEVELOPMENT: 689-1 Forest ViewenanceFrequencyByJanFebMarAprMayJunJulAugSepBi-Weekly / WeeklyStaffXXXXXXXXXXXXBi-Weekly / WeeklyStaffXXXXXXXXXXXXAnnuallyStaffIIIXXXXXXXXXAnnuallyStaffIIIXXXXXXXXXXXAnnuallyStaffXXX<td< td=""><td>DEVELOPMENT: 689-1 Forest ViewenanceFrequencyByJanFebMarAprMayJunJulAugSepOctBi-Weekly/ WeeklyStaffXX<</td><td>DEVELOPMENT: 689-1 Forest Views enance Frequency By Jan Feb Mar Apr May Jun Jul Aug Sep Oct Nov Bi-Weekly / Weekly Staff X<</td></td<></td></t<>	DEVELOPMENT: 689-1 Forest ViewenanceFrequencyByJanFebMarAprMayJunJulAugSepBi-Weekly / WeeklyStaffXXXXXXXXXXXXBi-Weekly / WeeklyStaffXXXXXXXXXXXXAnnuallyStaffIIIXXXXXXXXXAnnuallyStaffIIIXXXXXXXXXXXAnnuallyStaffXXX <td< td=""><td>DEVELOPMENT: 689-1 Forest ViewenanceFrequencyByJanFebMarAprMayJunJulAugSepOctBi-Weekly/ WeeklyStaffXX<</td><td>DEVELOPMENT: 689-1 Forest Views enance Frequency By Jan Feb Mar Apr May Jun Jul Aug Sep Oct Nov Bi-Weekly / Weekly Staff X<</td></td<>	DEVELOPMENT: 689-1 Forest ViewenanceFrequencyByJanFebMarAprMayJunJulAugSepOctBi-Weekly/ WeeklyStaffXX<	DEVELOPMENT: 689-1 Forest Views enance Frequency By Jan Feb Mar Apr May Jun Jul Aug Sep Oct Nov Bi-Weekly / Weekly Staff X<

Prev	<mark>entive Maint</mark>	enance	Sche	dule	and	Che	<mark>cklis</mark>	t						
LHA NAME: Grafton			DE	VEL	OPM	ENT	: 689)-1 F	ores	t Vie	w			
Mechanical, Electrical Systems Preven	ntive Mainten	ance												
HVAC (Heating, Ventilation, Air Conditioning)														
TASK	Frequency	By	Jan	Feb	Mar	Apr	May	Jun	Jul	Aug	Sep	Oct	Nov	Dec
FURNACE, AHU - Filter Changing / Cleaning, Service	Annually	Vendor									х			
FCU, Window AC Filters, Duct Cleaning - Clean, Replace as needed	Bi-Annually	Vendor					х						х	
Water system														
Test / Check Water Temperatures	Bi-Annually	Staff					Х					Х		
Lubricate valves and pumps	Bi-Annually	Vendor					Х					Х		
Clean, Test integrity, Change Washers	Annually as needed	Staff / Vendor				х								
Test pressure	Weekly	Staff	Х	Х	Х	Х	Х	Х	Х	Х	Х	Х	Х	Х
Plumbing														
Toilets - check for leaks, running water	Annually	Staff						Х						
Faucets and shut-offs - check for leaks, drips	Annually	Staff						х						
Boilers/HW Tanks - Inspect, service	Monthly	Staff / Vendor	х	х	х	х	х	х	х	х	х	х	х	x
Sanitary system														
Replace toilet mechanism	Every 5yrs	Staff / Vendor									х			
Test system integrity	Annually	Staff / Vendor									х			
Storm drain system		Vendor												
Clean, Lubricate valves and pumps	Bi-Annually	Town Staff /					Х					Х		
Test system integrity	Annually	Vendor									Х			
Electrical system														
Tighten connections in transformers and junctions	As Needed	Vendor	Howey	or if thi	e wae n					Handbo be perf		w licone	ed EC	after an
Clean, Test	As Needed	Vendor	nowev		5 W05 11	•		,		i Compa		y neens		
Fire Alarms														
System (Hardwired) - Clean, Test	Annually	Vendor							Х					
Fire Extinguishers - Test, Recharge, Replace (if necessary)	Annually	Vendor							Х					

Prev	entive Mainte	enance :	Sche	dule	and	Che	<mark>cklis</mark>	t						
LHA NAME: Grafton			DE	VEL	ОРМ	ENT	689)-1 F	orest	: Vie	w			
Nechanical, Electrical Systems Preventive Maintenance														
Emergency Lighting (Not on Generator)														
Recharge batteries	Annually	Staff				Х								
Test	Monthly	Staff	Х	Х	Х	Х	Х	Х	Х	Х	Х	Х	Х	Х
ALL Light Fixtures														
Lighting - clean fixtures, replace lamps as needed	Monthly	Staff	Х	Х	Х	Х	Х	Х	Х	Х	Х	Х	Х	Х

Prev	<mark>entive Mainte</mark>	enance	эспе	uule	апа	Cne	CKIIS	τ						
LHA NAME: Grafton			DE	VEL	ОРМ	ENT	689	9-1 F	orest	t Viev	N			
Dwelling Unit Preventive Maintenance														
Heat and smoke detectors	-											_	_	
TASK	Frequency	By	Jan	Feb	Mar	Apr	May	Jun	Jul	Aug	Sep	Oct	Nov	Dec
Battery Heat / Smoke Detectors - Test, Change batteries	Annually	Vendor				-					X			
Test hardwired detectors (with System) Pest control	Annually	Vendor									Х	<u> </u>		
	Monthly /													
Notify Residents, Install Chemicals	As Needed	Vendor	Х	Х	Х	Х	Х	Х	Х	Х	Х	Х	Х	Х
Floors														
Refinish floors	At Turnover / As Needed													
Ceilings							1	1						
Refinish	At Turnover /													
	As Needed											<u> </u>	<u> </u>	
Walls	At Turnover /												· · ·	
Refinish	As Needed													
Recaulk (kitchen and bath)	At Turnover /													
Kitchen fixtures	As Needed											<u> </u>	<u> </u>	
	Americally	Resident				v								
KITCHEN - Clean Range, Microwave, Refrigerator	Annually	Staff				Х								
UNIT APPLIANCES - clean interior and exterior, vacuum under and behind	Annually	Resident Staff				Х								
HVAC fixtures		Stall										L	<u> </u>	
Unit Electrical Baseboard - Vacuum around fins	Annually	Resident				Х								
Unit Electrical Daseboard - Vacuum alound hits	Annually	Staff				^								
Unit Forced Hot Air - Vacuum Vents	Annually	Resident Staff				Х								
Unit Bathroom Fans - Inspect, Vacuum, Clean covers	Annually	Staff				Х								
	•													
								ļ				<u> </u>	<u> </u>	
Machine Preventive Maintenance														
Automobile TASK	Frequency	- Bur	lan	Fab	Man		Maria		lee!		9	0.0	New	Dee
IASK	Frequency	By	Jan	Feb	Mar	Apr	May	Jun	Jul	Aug	Sep	Oct	Nov	Dec
Lubricate, Change Filters	Per Manufacturers	Vendor										х		
, č														
	Recommendations											~		
Change tires	Recommendations Rotate Annually	Vendor										X		
	Rotate Annually											X		
Change tires Replace brakes, other fixed life parts		Vendor Vendor												
Replace brakes, other fixed life parts	Rotate Annually Per Manufacturers Recommendations Annually	Vendor										X X		
Replace brakes, other fixed life parts Annual Sticker (Vehicles, Trailers)	Rotate Annually Per Manufacturers Recommendations											X		
Replace brakes, other fixed life parts	Rotate Annually Per Manufacturers Recommendations Annually	Vendor										X X		
Replace brakes, other fixed life parts Annual Sticker (Vehicles, Trailers) Small Engines	Rotate Annually Per Manufacturers Recommendations Annually (Varies) Per Manufacturers	Vendor										X X		
Replace brakes, other fixed life parts Annual Sticker (Vehicles, Trailers)	Rotate Annually Per Manufacturers Recommendations Annually (Varies)	Vendor										x x x		
Replace brakes, other fixed life parts Annual Sticker (Vehicles, Trailers) Small Engines	Rotate Annually Per Manufacturers Recommendations Annually (Varies) Per Manufacturers Recommendations	Vendor Vendor										x x x x		
Replace brakes, other fixed life parts Annual Sticker (Vehicles, Trailers) Small Engines	Rotate Annually Per Manufacturers Recommendations Annually (Varies) Per Manufacturers	Vendor Vendor										x x x		
Replace brakes, other fixed life parts Annual Sticker (Vehicles, Trailers) Small Engines ALL WORK by Service Contract	Rotate Annually Per Manufacturers Recommendations Annually (Varies) Per Manufacturers Recommendations Per Manufacturers Recommendations	Vendor Vendor Vendor										x x x x		
Replace brakes, other fixed life parts Annual Sticker (Vehicles, Trailers) Small Engines ALL WORK by Service Contract	Rotate Annually Per Manufacturers Recommendations Annually (Varies) Per Manufacturers Recommendations Per Manufacturers	Vendor Vendor Vendor										x x x x		
Replace brakes, other fixed life parts Annual Sticker (Vehicles, Trailers) Small Engines ALL WORK by Service Contract	Rotate Annually Per Manufacturers Recommendations Annually (Varies) Per Manufacturers Recommendations Per Manufacturers Recommendations Per Manufacturers	Vendor Vendor Vendor										x x x x x		
Replace brakes, other fixed life parts Annual Sticker (Vehicles, Trailers) Small Engines ALL WORK by Service Contract OIL - Check Level , Change, Replace Filter	Rotate Annually Per Manufacturers Recommendations Annually (Varies) Per Manufacturers Recommendations Per Manufacturers Recommendations Per Manufacturers Recommendations (OR Every Season)	Vendor Vendor Vendor Staff										x x x x x		
Replace brakes, other fixed life parts Annual Sticker (Vehicles, Trailers) Small Engines ALL WORK by Service Contract OIL - Check Level , Change, Replace Filter	Rotate Annually Per Manufacturers Recommendations Annually (Varies) Per Manufacturers Recommendations Per Manufacturers Recommendations Per Manufacturers Recommendations (OR Every Season) Per Manufacturers	Vendor Vendor Vendor Staff										x x x x x		
Replace brakes, other fixed life parts Annual Sticker (Vehicles, Trailers) Small Engines ALL WORK by Service Contract OIL - Check Level , Change, Replace Filter	Rotate Annually Per Manufacturers Recommendations Annually (Varies) Per Manufacturers Recommendations Per Manufacturers Recommendations Per Manufacturers Recommendations (OR Every Season)	Vendor Vendor Vendor Staff										x x x x x x		
Replace brakes, other fixed life parts Annual Sticker (Vehicles, Trailers) Small Engines ALL WORK by Service Contract OIL - Check Level , Change, Replace Filter Air Filter - Replace Foam/Paper Air cleaner	Rotate Annually Per Manufacturers Recommendations Annually (Varies) Per Manufacturers Recommendations Per Manufacturers Recommendations Per Manufacturers Recommendations (OR Every Season) Per Manufacturers Recommendations	Vendor Vendor Vendor Staff Staff										x x x x x x		

Prev LHA NAME: Grafton				:\/E!	OP			220	n an stad	lence	. Pee	a d		
			DE	:VEL	OPM		: 00;	9-Z P	rovia	ience	€ KO2	aa		
Buildings & Grounds Preventive Maint	enance	-	-		-	-	-			-				
Building Envelope														
TASK	Frequency	By	Jan	Feb	Mar	Apr	May	Jun	Jul	Aug	Sep	Oct	Nov	Dec
SLOPED ROOF - Remove moss, clear debris from gutters/downspouts	Bi-Annually	Vendor				х						х		
Recaulk roof flashing	Every 2 Yrs / As Needed	Vendor				х								
WALLS - Repair mortar joints, Replace Bricks (as needed)	Annually / As Needed	Vendor				х								
WINDOWS - Wash, re-caulk if needed	Annually	Staff / Vendor				х								
DOORS - Wash, check weather stripping, re-paint as needed	Annually	Staff				х								
DECKS, EXT STAIRS - Wash	Annually	Vendor				Х								
FOUNDATION - Check cracks, vent covers	Annually	Staff				Х								
EXTERIOR SURFACES, FIXTURES - Refinish	Every 10yrs	Staff / Vendor												
Building Interior														
WOOD FLOORS - Refinish, polish	As Needed	Vendor												
VINYL FLOORS - Refinish, polish	As Needed	Vendor												
CEILINGS - Refinish	As Needed	Staff / Vendor												
WALLS - Refinish	As Needed	Staff / Vendor												
WALLS - Recaulk (kitchen and bath)	As Needed	Staff /												
FLOORS - Professionally clean common area	Annually	Vendor				Х							L	<u> </u>
WALLS - Wash off hand prints and dirt in high	Weekly	Staff	Х	Х	Х	Х	Х	Х	Х	Х	Х	Х	Х	Х
Pest Control PEST CONTROL - Notify residents, Apply Chemicals	Monthly / As Needed	Vendor	Х	Х	Х	Х	Х	Х	Х	Х	Х	Х	Х	Х
Common Kitchen, Laundry														
KITCHEN - Clean Range, Microwave, Refrigerator	Monthly / Annually	Vendor	х	х	х	х	х	х	х	х	Х	Х	х	Х
LAUNDRY - Wipe surfaces, empty trash, mop floor, clean behind machines, check lint traps and clean as needed	Weekly	Vendor	х	х	Х	Х	х	х	х	х	Х	Х	Х	х
LAUNDRY - Professionally clean dryer vents	Annually	Vendor									Х			ĺ

<mark>entive Maint</mark>	enance	эспе	eaule	and	Cne	CKIIS	t						
		DE	VEL	ОРМ	ENT	689)-2 P i	rovid	lence	e Roa	ad		
enance													
Frequency	By	Jan	Feb	Mar	Apr	May	Jun	Jul	Aug	Sep	Oct	Nov	Dec
Bi-Weekly / Weekly	Staff	х	х	х	х	х	х	Х	х	х	х	х	х
Annually	Staff				х								
Annually	Staff				Х								
Weekly / Seasonal	Staff	х	х	х	х	х	х	Х	х	х	х	Х	х
Daily	Staff				х	х	х	х	х	х	х		
Monthly	Staff				Х	Х	Х	Х	Х	Х	Х		
Monthly	Staff	Х	Х	Х	Х	Х	Х	Х	Х	Х	Х	Х	Х
Monthly	Staff	х	х	х	х	х	х	х	х	х	х	х	х
Monthly	Staff / Vendor	х	х	х	х	х	х	Х	х	х	х	х	х
Annually	Staff					х							
	Phance Frequency Bi-Weekly / Weekly Annually Annually Weekly / Seasonal Daily Monthly Monthly Monthly	Frequency By Frequency By Bi-Weekly / Staff Weekly Staff Annually Staff Annually Staff Weekly / Staff Seasonal Staff Daily Staff Monthly Staff Monthly Staff Monthly Staff Monthly Staff Monthly Staff	Frequency By Jan Frequency By Jan Bi-Weekly / Weekly Staff X Annually Staff X Annually Staff X Annually Staff X Daily Staff X Monthly Staff X	Frequency By Jan Feb Frequency By Jan Feb Bi-Weekly/ Staff X X Bi-Weekly/ Staff X X Annually Staff I I Annually Staff X X Daily Staff X X Monthly Staff X X	DEVELOPM Frequency By Jan Feb Mar Bi-Weekly/ Staff X X X Bi-Weekly Staff X X X Annually Staff I I I Annually Staff X X X Monthly Staff X X X	DEVELOPMENT: Frequency By Jan Feb Mar Apr Bi-Weekly / Weekly Staff X X X X Bi-Weekly / Weekly Staff X X X X Annually Staff I I X Annually Staff X X X Meekly / Seasonal Staff X X X Daily Staff I I X Monthly Staff X X X Monthly Staff <t< td=""><td>DEVELOPMENT: 688 Frequency By Jan Feb Mar Apr May Frequency By Jan Feb Mar Apr May Bi-Weekly/ Staff X X X X X X Bi-Weekly/ Staff X X X X X X Annually Staff I I I X X X Annually Staff X X X X X Annually Staff X X X X X Monthly Staff X X X X<!--</td--><td>DEVELOPMENT: 689-2 Presentation Frequency By Jan Feb Mar Apr May Jun Bi-Weekly/ Weekly Staff X</td><td>DEVELOPMENT: 689-2 Provide Frequency By Jan Feb Mar Apr May Jun Jul Frequency By Jan Feb Mar Apr May Jun Jul Bi-Weekly/ Weekly Staff X</td><td>DEVELOPMENT: 689-2 Providence Frequency By Jan Feb Mar Apr May Jun Jul Aug Bi-Weekly/ Weekly Staff X</td><td>DEVELOPMENT: 689-2 Providence Road Frequency By Jan Feb Mar Apr May Jun Jul Aug Sep Bi-Weekly / Weekly Staff X <</td><td>DEVELOPMENT: 689-2 Providence Road Frequency By Jan Feb Mar Apr May Jun Jul Aug Sep Oct Bi-Weekly/ Weekly Staff X <thx< td=""><td>DEVELOPMENT: 689-2 Providence RoadmanceFrequencyByJanFebMarAprMayJunJulAugSepOctNovBi-Weekly/ WeeklyStaffXX<</td></thx<></td></td></t<>	DEVELOPMENT: 688 Frequency By Jan Feb Mar Apr May Frequency By Jan Feb Mar Apr May Bi-Weekly/ Staff X X X X X X Bi-Weekly/ Staff X X X X X X Annually Staff I I I X X X Annually Staff X X X X X Annually Staff X X X X X Monthly Staff X X X X </td <td>DEVELOPMENT: 689-2 Presentation Frequency By Jan Feb Mar Apr May Jun Bi-Weekly/ Weekly Staff X</td> <td>DEVELOPMENT: 689-2 Provide Frequency By Jan Feb Mar Apr May Jun Jul Frequency By Jan Feb Mar Apr May Jun Jul Bi-Weekly/ Weekly Staff X</td> <td>DEVELOPMENT: 689-2 Providence Frequency By Jan Feb Mar Apr May Jun Jul Aug Bi-Weekly/ Weekly Staff X</td> <td>DEVELOPMENT: 689-2 Providence Road Frequency By Jan Feb Mar Apr May Jun Jul Aug Sep Bi-Weekly / Weekly Staff X <</td> <td>DEVELOPMENT: 689-2 Providence Road Frequency By Jan Feb Mar Apr May Jun Jul Aug Sep Oct Bi-Weekly/ Weekly Staff X <thx< td=""><td>DEVELOPMENT: 689-2 Providence RoadmanceFrequencyByJanFebMarAprMayJunJulAugSepOctNovBi-Weekly/ WeeklyStaffXX<</td></thx<></td>	DEVELOPMENT: 689-2 Presentation Frequency By Jan Feb Mar Apr May Jun Bi-Weekly/ Weekly Staff X	DEVELOPMENT: 689-2 Provide Frequency By Jan Feb Mar Apr May Jun Jul Frequency By Jan Feb Mar Apr May Jun Jul Bi-Weekly/ Weekly Staff X	DEVELOPMENT: 689-2 Providence Frequency By Jan Feb Mar Apr May Jun Jul Aug Bi-Weekly/ Weekly Staff X	DEVELOPMENT: 689-2 Providence Road Frequency By Jan Feb Mar Apr May Jun Jul Aug Sep Bi-Weekly / Weekly Staff X <	DEVELOPMENT: 689-2 Providence Road Frequency By Jan Feb Mar Apr May Jun Jul Aug Sep Oct Bi-Weekly/ Weekly Staff X <thx< td=""><td>DEVELOPMENT: 689-2 Providence RoadmanceFrequencyByJanFebMarAprMayJunJulAugSepOctNovBi-Weekly/ WeeklyStaffXX<</td></thx<>	DEVELOPMENT: 689-2 Providence RoadmanceFrequencyByJanFebMarAprMayJunJulAugSepOctNovBi-Weekly/ WeeklyStaffXX<

Prev	<mark>entive Maint</mark>	enance	Sche	dule	and	Che	<u>cklis</u>	t						
LHA NAME: Grafton			DE	EVEL	ОРМ	ENT	: 689) -2 P	rovic	lence	e Roa	ad		
Mechanical, Electrical Systems Preve	ntive Mainten	ance												
HVAC (Heating, Ventilation, Air Conditioning)														
TASK	Frequency	By	Jan	Feb	Mar	Apr	May	Jun	Jul	Aug	Sep	Oct	Nov	Dec
FURNACE, AHU - Filter Changing / Cleaning, Service	Annually	Vendor									х			
FCU, Window AC Filters, Duct Cleaning - Clean, Replace as needed	Bi-Annually	Vendor					х						х	
Water system														
Test / Check Water Temperatures	Bi-Annually	Staff					Х					Х		
Lubricate valves and pumps	Bi-Annually	Vendor					Х					Х		
Clean, Test integrity, Change Washers	Annually as needed	Staff / Vendor				х								
Test pressure	Weekly	Staff	Х	Х	Х	Х	Х	Х	Х	Х	Х	Х	Х	Х
Plumbing														
Toilets - check for leaks, running water	Annually	Staff						Х						
Faucets and shut-offs - check for leaks, drips	Annually	Staff						х						
Boilers/HW Tanks - Inspect, service	Monthly	Staff / Vendor	х	х	х	х	х	х	х	х	х	х	х	х
Sanitary system														
Replace toilet mechanism	Every 5yrs	Staff / Vendor									х			
Test system integrity	Annually	Staff / Vendor									х			
Channe ducin sustant														
Storm drain system Clean, Lubricate valves and pumps	Bi-Annually	Vendor Town					х					Х		
Test system integrity	Annually	Staff / Vendor									Х			
Electrical system														
Tighten connections in transformers and junctions	As Needed	Vendor	Howey	or if this						Handbo be perf		v licer		
Clean, Test	As Needed	Vendor	nowev		15 Was II					l Compa		y neens		
Fire Alarms														
System (Hardwired) - Clean, Test	Annually	Vendor							Х					<u> </u>
Fire Extinguishers - Test, Recharge, Replace (if necessary)	Annually	Vendor							Х					

Prev	Preventive Maintenance Schedule and Checklist													
LHA NAME: Grafton			DE	VEL	ОРМ	ENT	: 689)-2 P	rovid	ence	e Roa	ıd		
Mechanical, Electrical Systems Preventive Maintenance														
Emergency Lighting (Not on Generator)														
Recharge batteries	Annually	Staff				Х								
Test	Monthly	Staff	Х	Х	Х	Х	Х	Х	Х	Х	Х	Х	Х	Х
ALL Light Fixtures														
Lighting - clean fixtures, replace lamps as needed	Monthly	Staff	Х	Х	Х	Х	Х	Х	Х	Х	Х	Х	Х	Х

	<mark>entive Mainte</mark>	indiroc	1											
LHA NAME: Grafton			DE	VEL	ОРМ	ENT	689)-2 P	rovid	ence	e Roa	nd		
Dwelling Unit Preventive Maintenance	•													
Heat and smoke detectors														
TASK	Frequency	By	Jan	Feb	Mar	Apr	May	Jun	Jul	Aug	Sep	Oct	Nov	Dec
Battery Heat / Smoke Detectors - Test, Change batteries	Annually	Vendor									Х			
Test hardwired detectors (with System)	Annually	Vendor									X			
Pest control	Annually	Venuor									^			
	Monthly /	Vandar	х	х	х	Х	х	Х	Х	х	Х	Х	Х	х
Notify Residents, Install Chemicals	As Needed	Vendor	^	^	^	^	^	^	^	^	^	^	^	^
Floors	At Turnover /													
Refinish floors	As Needed													
Ceilings		1												
Refinish	At Turnover /													
Walls	As Needed													
	At Turnover /													
Refinish	As Needed													
Recaulk (kitchen and bath)	At Turnover / As Needed													
Kitchen fixtures	As Needed													<u> </u>
KITCHEN - Clean Range, Microwave, Refrigerator	Annually	Resident				х								
UNIT APPLIANCES - clean interior and exterior, vacuum	Annually	Staff				^								
UNIT APPLIANCES - clean Interior and exterior, vacuum under and behind	Annually	Resident Staff				Х								
HVAC fixtures		Otali												
Unit Electrical Baseboard - Vacuum around fins	Annually	Resident				х								
	, u	Staff Resident												
Unit Forced Hot Air - Vacuum Vents	Annually	Staff				Х								
Unit Bathroom Fans - Inspect, Vacuum, Clean covers	Annually	Staff				Х								
Nachina Proventiva Maintenanaa		ļ												
Machine Preventive Maintenance														
Automobile TASK	Frequency	By	Jan	Feb	Mar	A	May	Incom	ll	Aug	Ron	Oct	Nov	Dec
IAGN	riequency	By	Jan	rep	mar	Apr	тау	Jun	Jul	Aug	Sep	UCI	NOV	Dec
Lubricate, Change Filters	Per Manufacturers	Vendor										Х		
	Recommendations													
Change tires	Rotate Annually	Vendor										Х		
Replace brakes, other fixed life parts	Per Manufacturers	Vendor										х		
	Recommendations	rondor										~		
Annual Sticker (Vehicles, Trailers)	Annually	Vendor										Х		
Small Engines	(Varies)													
	Per Manufacturers											Х		
ALL WORK by Service Contract	Recommendations	Vendor												
	Per Manufacturers											х		
OIL - Check Level , Change, Replace Filter	Recommendations	Staff										~		
	Den Maria factore													
	Per Manufacturers Recommendations											Х		
Air Filter - Replace Foam/Paper Air cleaner	(OR Every Season)	Staff												
· · · ·														
	Per Manufacturers Recommendations											х		
Replace Spark Plug, In-line Fuel Filter	(OR Every 100 Hrs)	Staff												
Prep Work Season Start, Season End)	Bi-Annually	Staff	l		Х							Х		
Snow Removal and Sanding Equipment	Annually	Vendor	1									Х		
SHOW REHIOVALAHU SAHUHI EQUIDITIENT	Annually	venuor	L		l	l		l				~		⊢

We do not have any deferred maintenance items listed in PHA at this time.

Operating Budget

The tables on the following pages show the approved budget and actual income and spending per budget account (row) for the fiscal year ending 06/30/2022. It also shows the approved budget for the current year (2023) if there is one, and the percent change from last year's spending to this year's approved budget. The final column shows the current approved amount for each account divided by the number of housing units and by 12 months to show the amount per unit per month (PUM). The chart does not show a draft budget for the coming fiscal year as that will typically be developed in the final month of the fiscal year.

The budget format and accounts are mandated by the Department of Housing and Community Development (DHCD). For a better understanding of the accounts and discussion of special situations see the notes following the budget tables and the "Definitions of Accounts" at the end of this section.

The LHA maintains a consolidated budget (400-1) for all state-aided 667 (Elderly), 200 (family), and 705 (scattered site family) developments owned by the LHA. It does not maintain separate budgets for each development.

Operating Reserve

The LHA's operating reserve is the amount of funds that an LHA sets aside to sustain itself during lean years, or to remedy urgent health and safety concern or address deferred maintenance items. In addition, while DHCD approves a fixed non-utility operating budget level for every LHA (called the Allowable Non-Utility Expense Level, or ANUEL), LHAs can propose a budget that exceeds that level, with the additional cost to be funded from the Operating Reserve, as long as the reserve will still remain above the minimum threshold set by DHCD.

DHCD defines a full (100%) Operating Reserve (OR) amount to be equal to one-half of the previous year's operating expenses and requires LHAs to maintain a minimum OR of 35% of this amount to cover any unplanned but urgent needs that may arise during the year and that can't be funded by the operating budget. If the reserve is between 20% and 35% of the full level, the LHA must obtain prior written approval from DHCD to spend reserve funds, unless the expense is to resolve a health and safety issue. If the reserve is below the 20% level, the LHA can only spend OR funds on health and safety issues. In both cases, the LHA should address the health and safety issue immediately but must retroactively inform DHCD and obtain its approval.

The Grafton Housing Authority operating reserve at the end of fiscal year 2022 was \$242,688.00, which is 44.3% of the full reserve amount defined above.

	Consolidated Budget (400-1) for all		Iderly), 200 (fam rafton Housing Au	•••	tered site family) developments
REVENUE		owned by d		athority.		
						2023
		2022	2022 Actual	2023	% Change	Dollars
		Approved	Amounts	Approved	from 2022	Budgeted
Account		Revenue	Received	Revenue	Actual to	per Unit per
Number	Account Class	Budget		Budget	2023 Budget	 Month
3110	Shelter Rent - Tenants	\$780,000.00	\$841,779.00	\$810,000.00	-3.8%	\$450.00
3111	Shelter Rent - Tenants -	\$0.00	\$0.00	\$0.00	0%	\$0.00
	Fraud/Retroactive					
3115	Shelter Rent - Federal Section 8	\$0.00	\$0.00	\$0.00	0%	\$0.00
3190	Nondwelling Rentals	\$0.00	\$0.00	\$0.00	0%	\$0.00
3400	Administrative Fee - MRVP	\$0.00	\$0.00	\$0.00	0%	\$0.00
3610	Interest on Investments - Unrestricted	\$1,800.00	\$275.00	\$1,800.00	554.5%	\$1.00
3611	Interest on Investments - Restricted	\$0.00	\$0.00	\$0.00	0%	\$0.00
3690	Other Revenue	\$6,000.00	\$4,980.00	\$6,000.00	20.5%	\$3.33
3691	Other Revenue - Retained	\$40,000.00	\$44,128.00	\$45,000.00	2%	\$25.00
3692	Other Revenue - Operating Reserves	\$0.00	\$0.00	\$0.00	0%	\$0.00
3693	Other Revenue - Energy Net Meter	\$30,000.00	\$36,666.00	\$35,000.00	-4.5%	\$19.44
3801	Operating Subsidy - DHCD (4001)	\$145,155.00	\$112,198.00	\$191,003.00	70.2%	\$106.11
3802	Operating Subsidy - MRVP Landlords	\$0.00	\$0.00	\$0.00	0%	\$0.00
3803	Restricted Grants Received	\$0.00	\$0.00	\$0.00	0%	\$0.00
3920	Gain/Loss From Sale/Disp. of Prop.	\$0.00	\$0.00	\$0.00	0%	\$0.00
3000	TOTAL REVENUE	\$1,002,955.00	\$1,040,026.00	\$1,088,803.00	4.7%	\$604.89

	Consolidated Budget (400-1) for al		Elderly), 200 (fam irafton Housing A		tered site family) developments
EXPENSES	5	owned by G	ination nousing A	athonty.		
Account Number	Account Class	2022 Approved Expense Budget	2022 Actual Amounts Spent	2023 Approved Expense Budget	% Change from 2022 Actual to 2023 Budget.	2023 Dollars Budgeted per Unit per Month
4110	Administrative Salaries	\$121,811.00	\$122,108.00	\$127,097.00	4.1%	\$70.61
4120	Compensated Absences	\$0.00	\$6,880.00	\$0.00	-100%	\$0.00
4130	Legal	\$3,500.00	\$2,000.00	\$3,500.00	75%	\$1.94
4140	Members Compensation	\$2,000.00	\$1,976.00	\$2,000.00	1.2%	\$1.11
4150	Travel & Related Expenses	\$3,714.00	\$2,489.00	\$3,714.00	49.2%	\$2.06
4170	Accounting Services	\$10,900.00	\$11,000.00	\$11,800.00	7.3%	\$6.56
4171	Audit Costs	\$3,780.00	\$7,559.00	\$4,500.00	-40.5%	\$2.50
4180	Penalties & Interest	\$0.00	\$0.00	\$0.00	0%	\$0.00
4190	Administrative Other	\$44,518.00	\$47,866.00	\$28,482.00	-40.5%	\$15.82
4191	Tenant Organization	\$900.00	\$0.00	\$900.00	100%	\$0.50
4100	TOTAL ADMINISTRATION	\$191,123.00	\$201,878.00	\$181,993.00	-9.9%	\$101.11
4310	Water	\$62,389.00	\$77,997.00	\$81,977.00	5.1%	\$45.54
4320	Electricity	\$230,614.00	\$244,636.00	\$256,876.00	5%	\$142.71
4330	Gas	\$0.00	\$0.00	\$0.00	0%	\$0.00
4340	Fuel	\$21,376.00	\$24,690.00	\$25,924.00	5%	\$14.40
4360	Net Meter Utility Debit/Energy Conservation	\$0.00	\$73,332.00	\$0.00	-100%	\$0.00
4390	Other	\$0.00	\$0.00	\$0.00	0%	\$0.00
4391	Solar Operator Costs	\$0.00	\$97,297.00	\$0.00	-100%	\$0.00
4392	Net Meter Utility Credit (Negative Amount)	\$0.00	\$-170,629.00	\$0.00	-100%	\$0.00
4300	TOTAL UTILITIES	\$314,379.00	\$347,323.00	\$364,777.00	5%	\$202.65

	Consolidated Budget (400-1) for a		Elderly), 200 (fam Grafton Housing A		ttered site family) developments
EXPENSES	S	owned by e	nanton housing A	utilonity.		
		2022 Approved	2022 Actual Amounts	2023 Approved	% Change from 2022	2023 Dollars Budgeted per
Account		Expense	Spent	Expense	Actual to	Unit per
Number	Account Class	Budget		Budget	2023 Budget	Month
4410	Maintenance Labor	\$130,697.00	\$122,019.00	\$132,117.00	8.3%	\$73.40
4420	Materials & Supplies	\$46,347.00	\$89,824.00	\$79,693.00	-11.3%	\$44.27
4430	Contract Costs	\$135,299.00	\$94,848.00	\$135,299.00	42.6%	\$75.17
4400	TOTAL MAINTENANCE	\$312,343.00	\$306,691.00	\$347,109.00	13.2%	\$192.84
4510	Insurance	\$37,087.00	\$35,852.00	\$39,517.00	10.2%	\$21.95
4520	Payment in Lieu of Taxes	\$2,402.00	\$2,402.00	\$2,402.00	0%	\$1.33
4540	Employee Benefits	\$98,871.00	\$104,328.00	\$108,005.00	3.5%	\$60.00
4541	Employee Benefits - GASB 45	\$0.00	\$53,559.00	\$0.00	-100%	\$0.00
4542	Pension Expense - GASB 68	\$0.00	\$111,001.00	\$0.00	-100%	\$0.00
4570	Collection Loss	\$0.00	\$938.00	\$0.00	-100%	\$0.00
4571	Collection Loss - Fraud/Retroactive	\$0.00	\$0.00	\$0.00	0%	\$0.00
4580	Interest Expense	\$0.00	\$0.00	\$0.00	0%	\$0.00
4590	Other General Expense	\$0.00	\$0.00	\$0.00	0%	\$0.00
4500	TOTAL GENERAL EXPENSES	\$138,360.00	\$308,080.00	\$149,924.00	-51.3%	\$83.29
4610	Extraordinary Maintenance	\$47,972.00	\$70,320.00	\$20,000.00	-71.6%	\$11.11
4611	Equipment Purchases - Non Capitalized	\$25,000.00	\$26,058.00	\$25,000.00	-4.1%	\$13.89
4612	Restricted Reserve Expenditures	\$0.00	\$0.00	\$0.00	0%	\$0.00
4715	Housing Assistance Payments	\$0.00	\$0.00	\$0.00	0%	\$0.00
4801	Depreciation Expense	\$0.00	\$54,320.00	\$0.00	-100%	\$0.00
4600	TOTAL OTHER EXPENSES	\$72,972.00	\$150,698.00	\$45,000.00	-70.1%	\$25.00
4000	TOTAL EXPENSES	\$1,029,177.00	\$1,314,670.00	\$1,088,803.00	-17.2%	\$604.89

Consolidated Budget (400-1) for all state-aided 667 (Elderly), 200 (family), and 705 (scattered site family) developments						
owned by Grafton Housing Authority.						
SUMMARY						
Account		2022 Approved	2022 Actual Amounts	2023 Approved	% Change from 2022 Actual to	2023 Dollars Budgeted per Unit per
Number	Account Class	Budget		Budget	2023 Budget	Month
3000	TOTAL REVENUE	\$1,002,955.00	\$1,040,026.00	\$1,088,803.00	4.7%	\$604.89
4000	TOTAL EXPENSES	\$1,029,177.00	\$1,314,670.00	\$1,088,803.00	-17.2%	\$604.89
2700	NET INCOME (DEFICIT)	\$-26,222.00	\$-274,644.00	\$0.00	-100%	\$0.00
7520	Replacements of Equip Capitalized	\$40,000.00	\$0.00	\$45,000.00	100%	\$25.00
7540	Betterments & Additions - Capitalized	\$0.00	\$0.00	\$0.00	0%	\$0.00
7500	TOTAL NONOPERATING EXPENDITURES	\$40,000.00	\$0.00	\$45,000.00	100%	\$25.00
7600	EXCESS REVENUE OVER EXPENSES	\$-66,222.00	\$-274,644.00	\$-45,000.00	-83.6%	\$-25.00

Explanation of Budget Accounts

The following explains how each of the line items is to be prepared.

<u>3110:</u> Shelter Rent: The shelter rent projection should be based on the current rent roll plus anticipated changes expected from annual rent re-determinations or as a result of regulatory amendments.

<u>3111: Shelter Rent – Tenants - Fraud/Retroactive</u>: This account should be used for the reporting of total rent receipts from residents due to unreported income. These are often called fraud or retroactive balances. In cases where deficit LHAs discover, pursue cases, and have entered into a written fraud/retroactive repayment agreement with a present or former tenant who did not report income, the LHA will be allowed to retain two-thirds of the funds recovered. One third of the total dollar amount recovered should be included in the LHA's quarterly or year-end Operating Statement as Shelter Rent, account #3111, and two-thirds of this total dollar amount should be included in Other Revenue-Retained, account #3691.

<u>3115:</u> Shelter Rent - Section 8: This account applies only to those developments receiving support through the federal government's Housing and Urban Development (HUD) Section 8 New Construction and/or Substantial Rehab Programs.

<u>3190: Non-Dwelling Rental:</u> This account should be credited with the rents, other than tenants rents reported in line 3110 and 3115, including charges for utilities and equipment, billed to lessees of non-dwelling facilities as well as apartments rented for non-dwelling purposes, such as social service programs.

<u>3400: Administrative Fee- MRVP/AHVP</u>: This account should be credited with Administrative Fees to be received for the MRVP/AHVP Program. The MRVP/AHVP administrative fee is \$50.00 per unit per month, as of July 1, 2020.

<u>3610:</u> Interest on Investments – Unrestricted: This account should be credited with interest earned on unrestricted administrative fund investments.

<u>3611:</u> Interest on Investments – Restricted: This account should be credited with interest earned on restricted administrative fund investments. For example, an LHA may receive a grant whose use is restricted to a specific purpose, and the interest income earned on that grant may also be restricted to the same purpose.

<u>3690:</u> Other Operating Revenues: This account should be credited with income from the operation of the project that cannot be otherwise classified. Income credits to this account include, but are not limited to, penalties for delinquent payments, rental of equipment, charges for use of community space, charges to other projects or programs for the use of central office management and maintenance space, commissions and profits from vending machines, including washing machines, and certain charges to residents for additional services, materials, and/or repairs of damage caused by neglect or abuse in accordance with the Department's regulations on lease provisions.

<u>3691: Other Revenue – Retained</u>: This account should be credited with certain miscellaneous revenue to be <u>retained</u> by the LHA, and which is not used to reduce the amount of operating subsidy the LHA is due. The most common examples for this account is receipts for the rental of roof antennas to cell phone providers and net meter credits earned on electricity bills from Net Meter Power Purchase Agreements (PPA's). Generally, surplus LHAs may retain 100% of these savings and deficit LHAs may retain 25% of the savings, with

the 75% balance used to offset its need for operating subsidy. However, for the period 7/1/16 through 6/30/20, all deficit LHAs may keep 100% of the net meter credit savings, while they can keep 50% effective 7/1/2020.

<u>3692: Other Revenue - Operating Reserves:</u> This account should be credited with funds that LHAs plan to utilize from their operating reserve accounts in excess of the Allowable Non-Utility Expense Level (ANUEL). To be approvable, LHA must maintain the DHCD prescribed operating reserve minimum level after deducting the amount budgeted. The only exception to this is when the expenses are for health and safety issues.

<u>3693: Other Revenue – Net Meter:</u> This account should normally be credited with 75% of the total net meter credit savings realized by a deficit LHA, while surplus LHAs with net meter credit savings would enter \$0 here. Savings are calculated as the value of the net meter credits appearing on the LHA's electric bills (or, in some cases, paid in cash to the LHA by their utility company), minus the cost of the payments made to the solar power developer under their Power Purchase Agreement (PPA). Deficit LHAs normally may retain 25% of the savings. That amount should be included as Other Revenue – Retained on line #3691. However, please note that for the period 7/1/16 through 6/30/20 all LHAs may retain 100% of their total net meter credit savings, and should report those savings as Other Revenue – Retained on line #3691. LHAs can keep 50% of savings effective 7/1/2020.

<u>3801:</u> Operating Subsidy – DHCD (400-1): This account represents all state-funded operating subsidy to be received and or to be earned for the fiscal year. At the end of each fiscal year, this account will be adjusted in the operating statement to equal the actual subsidy earned by the LHA.

<u>3802: Operating Subsidy – MRVP/AHVP Landlords:</u>

The credit balance in this account represents the anticipated total receipts from DHCD during the fiscal year for housing assistance payments to landlords. At the end of each fiscal year this account will be adjusted to equal the actual subsidy earned.

<u>3920:</u> Gain/Loss from Sale or Disposition of Property (Capitalized or Non-Capitalized): The debit or credit balance of this account represents the following items: a) Cash proceeds from the sale of property that was either: 1) non-capitalized; or 2) capitalized and has been fully depreciated, and b) Realized gain or loss from the sale or disposition of capitalized properly that has not been fully depreciated.

<u>4110:</u> Administrative Salaries: This account should be charged with the gross salaries of LHA personnel engaged in administrative duties and in the supervision, planning, and direction of maintenance activities and operating services during the operations period. It should include the salaries of the executive director, assistant executive director, accountants, accounting clerks, clerks, secretaries, project managers, management aides, purchasing agents, engineers, draftsmen, maintenance superintendents, and all other employees assigned to administrative duties.

<u>4120: Compensated Absences:</u> The debit balance in this account represents the actual cost incurred during the fiscal year for vacation, paid holidays, vested sick leave and earned compensatory time. This account includes both the direct compensated absences cost and associated employer payroll expenses (employment taxes, pension cost, etc.).

<u>4130: Legal Expense:</u> This account should be charged with retainers and fees paid to attorneys for legal services relating to the operation of the projects.

<u>4140: Compensation to Authority Members:</u> A local authority may compensate its members for performance of their duties and such other services as they may render to the authority in connection with its Chapter 200 development(s). Compensation for any other program is not authorized. Because of this, LHAs must base such compensation only on the actual rent receipts for these developments plus a prorated share of other operating receipts of funds on a per unit basis. The precise amount that members may be compensated is defined by statute to a maximum of \$40 per member per day, and \$50 for the chairperson per day. The total of all compensation to all board members is not to exceed two percent (2%) of actual gross income of Chapter 200 developments in any given year, consistent with the approved budget amount. In no case shall the payment of compensation exceed \$12,500 annually for the chairperson, or \$10,000 for any member other than the chairperson. Please note the statute requires the member to perform housing authority business in order to receive compensation.

<u>4150:</u> Travel and Related Expense: Legitimate travel expenses incurred by board members and staff in the discharge of their duties for any **state-aided program** are reimbursable from this account, as consistent with Department policy.

<u>4170: Contractual Accounting Services:</u> Fees for accounting services that are provided routinely and are contracted for on an annual basis. Only accounting services performed on a contractual basis (fee accountant) should be included in this item. Full or part-time LHA accounting staff that provides routine accounting services should be included in Account 4110, Administrative Salaries.

<u>4171:</u> Audit Costs: This account includes the state program's prorated share of audit fees paid to an Independent Public Accountant (IPA). The procurement of an IPA is necessary to satisfy the Federal Government's audit requirements. Costs for these services should be shared with all state and federal programs of LHA. Audit costs are to be absorbed within the ANUEL. The new Agreed Upon procedures (AUP) audit costs for state-assisted public housing programs should also be included in this account.

<u>4180:</u> <u>Penalties and Interest:</u> Any expenses incurred from penalties, fees, and interest paid on delinquent accounts shall be included in this line item.

<u>4190: Administrative Other</u>: This account is provided for recording the cost of administrative items for which no specific amount is prescribed in this 4100 group of accounts. It includes, but is not limited to, the cost of such items as: reports and accounting forms; stationery and other office supplies; postage; telephone services; messenger service; rental of office space; advertising for bids; publications; membership dues; collection agency & court costs, training costs; management fees, and fiscal agent fees.

<u>4191: Tenant Organization: LTO Funding by the LHA</u>. Upon request the LHA shall fund all LTOs in a city or town at the annual rate of \$6.00 per state-aided public housing unit occupied or available for occupancy by residents represented by such LTO(s) or an annual total of \$500.00 prorated among all such LTO(s), whichever is more. For more information on the creation and funding of LTOs see 760 CMR 6.09.

Authorities which operate computer learning centers, which are funded by the state consolidated budget or by other sources (which are typically recorded in line #3691 as "Other Revenue Retained", should budget the cost of the centers on this line.

<u>4310: Water:</u> This account should be charged with the cost of water and sewer charges purchased for all purposes.

<u>4320: Electricity</u>: This account should be charged with the total cost of electricity purchased for all purposes. Many LHAs have entered into Net Meter Credit Power Purchase Agreements (PPA's). In these deals, an LHA executes a contract with a solar power developer who constructs and owns an off- site solar electricitygenerating site. In exchange for contracting to purchase a percentage of the solar power produced, the LHA receives a credit on its utility electric bill for each KWH purchased or in some cases receives a direct cash payment from their utility company. Please ensure that the amount charged to this account is the total cost of electricity BEFORE any reductions due to the receipt of net meter credits.

<u>4330: Gas:</u> This account should be charged with the cost of gas (natural, artificial, or liquefied) purchased for all purposes.

<u>4340:</u> Fuel: This account should be charged with the cost of coal, fuel oil, steam purchased, and any other fuels (except electricity and gas) used in connection with Local Housing Authority operation of plants for the heating of space or water supplied to tenants as a part of rent.

<u>4360: Net Meter Utility Debit/Energy Conservation:</u> This account is to be charged with costs incurred for energy conservation measures.

<u>4390:</u> Other Utilities: This account should be charged with the cost of utilities which are not provided for in accounts 4310 through 4360. In addition, for all quarterly or year-end operating statements 9/30/20 or later, and all budgets 6/30/21 or later, please use this line to record the total net meter credits earned as reported in Line 4392, MINUS the Solar Operator Costs reported in Line 4391, with the result expressed as a positive number. For example, if you reported -\$20,000 in Net Meter Utility Credits in Line 4392 and \$15,000 in Solar Operator Costs in Line 4391, you would subtract the \$15,000 reported on Line 4391 from the -\$20,000 reported on Line 4392, and post the remainder of \$5,000 on Line 4360, as a positive number. This number essentially represents the "net" savings the LHA earned from its net meter credit contract.

<u>4391: Solar Operator Costs:</u> Many LHAs have entered into Net Meter Credit Power Purchase Agreements (PPA's). In these deals, an LHA executes a contract with a solar power developer who constructs and owns an off-site solar electricity-generating site. The LHA makes regular (usually monthly) payments to the developer for its contracted share of the solar electricity produced by the site. Those payments should be entered in this account.

<u>4392: Net Meter Utility Credit (Negative Amount):</u> As noted in account #4391 above, many LHAs have executed Net Meter Credit Power Purchase Agreements (PPA's). In exchange for contracting to purchase a percentage of the solar power produced, the LHA receives a credit on its utility electric bill for each KWH purchased from the developer, which reduces the balance on its electric bill, or, in some cases, the credits are paid in cash to the LHA by the utility company. The total gross amount of the net meter credits that appear on the LHA's utility bills should be carried in this account and entered as a negative number. In cases where credits are paid in cash to the Host LHA, the net balance after paying out the amounts due the participating housing authorities, should also be carried in this account and entered as a negative number.

<u>4410:</u> Maintenance Labor: This account should be charged with the gross salaries and wages, or applicable portions thereof, for LHA personnel engaged in the routine maintenance of the project.

<u>4420:</u> <u>Materials & Supplies</u>: This account should be charged with the cost of materials, supplies, and expendable equipment used in connection with the routine maintenance of the project. This includes the operation and maintenance of automotive and other movable equipment, and the cost of materials, supplies, and expendable equipment used in connection with operating services such as janitorial services, elevator services, extermination of rodents and household pests, and rubbish and garbage collection.

<u>4430: Contract Costs:</u> This account should be charged with contract costs (i.e. the cost of services for labor, materials, and supplies furnished by a firm or by persons other than Local Authority employees) incurred in connection with the routine maintenance of the project, including the maintenance of automotive and other movable equipment. This account should also be charged with contract costs incurred in connection with such operating services as janitorial services, fire alarm and elevator service, extermination of rodents and household pests, rubbish and garbage collection, snow removal, landscape services, oil burner maintenance, etc.

<u>4510:</u> Insurance: Includes the total amount of premiums charged all forms of insurance. Fire and extended coverage, crime, and general liability are handled by DHCD on a statewide basis. All other necessary insurance policies include: Workers' Compensation, boiler, vehicle liability and owner, etc.

4520: Payments in Lieu of Taxes:

This account should be charged with all payments in lieu of taxes accruing to a municipality or other local taxing body.

<u>4540:</u> Employee Benefits: This account should be charged with local housing authority contributions to employee benefit plans such as pension, retirement, and health and welfare plans. It should also be charged with administrative expenses paid to the State or other public agencies in connection with a retirement plan, if such payment is required by State Law, and with Trustee's fees paid in connection with a private retirement plan, if such payment is required under the retirement plan contract.

Employee benefits are based upon a given percentage of the total payroll; therefore, the total amount approved in this account will be based on the approved budgeted salaries representing the state's fair share.

<u>4541: Employee Benefits - GASB 45: This line covers "</u>Other Post-Employment Benefits" (OPEB). Of the total benefits offered by employers to attract and retain qualified employees, some benefits, including salaries and active-employee healthcare are taken while the employees are in active service, whereas other benefits, including post-employment healthcare and other OPEB are taken after the employees' services have ended. Nevertheless, both types of benefits constitute compensation for employee services. In accordance with required accounting practices, this amount is not projected in the budget (and is therefore blank) but the estimated future costs of this item is carried in the operating statement.

<u>4542: Pension Expense – GASB 68:</u> The primary objective of GASB 68 Statement is to improve accounting and financial reporting for pension costs. It also improves information provided by state and local governmental employers about financial support for pensions that is provided by other entities. As with account 4541 above, in accordance with required accounting practices, this amount is not projected in the budget (and is therefore blank) but the estimated future costs of this item is carried in the operating statement.

<u>4570:</u> Collection Loss: The balance in this account represents the estimated expense to cover unexpected losses for tenant rents. Note: Do not include losses from fraud/retroactive balances here. Report them in Account 4571 – Collection Loss – Fraud/Retroactive.

<u>4571: Collection Loss – Fraud/Retroactive:</u> The balance in this account represents the estimated expense to cover unexpected losses for tenant rents due to unreported income, i.e. fraud/retroactive balances.

<u>4580:</u> Interest Expense: The debit balance in this account represents the interest expense paid and accrued on loans and notes payable. This debt can be from operating borrowings or capital borrowings.

<u>4590:</u> Other General Expense: This account represents the cost of all items of general expenses for which no specific account is prescribed in the general group of accounts.

<u>4610:</u> Extraordinary Maintenance – Non-Capitalized: This account should be debited with all *costs* (labor, materials and supplies, expendable equipment (such as many tools or routine repair parts), and contract work) of repairs, replacements (but not replacements of non-expendable equipment), and rehabilitation of such a substantial nature that the work is clearly not a part of the routine maintenance and operating program. The items charged to this account should not increase the useful life or value of the asset being repaired. These items are not capitalized and are not added as an increase to fixed assets at the time of completion. Nor are these items depreciated. An example of this would be scheduled repainting of apartments.

<u>4611: Equipment Purchases – Non-Capitalized:</u> This account should be debited with the costs of equipment that does not meet the LHA's criteria for capitalization. Because these items are being expended when paid, they should not be categorized as a fixed asset and therefore will not be depreciated. These items include stoves, refrigerators, small tools, most computers and software, etc.

The budget is a planning tool and as our portfolio ages it is essential that LHAs evaluate their properties annually and plan for extraordinary maintenance. To that end DHCD very strongly recommends that for all 400-1 operating budgets, depending on the age of the portfolio and condition, LHAs spend between \$100 and \$500 a year per unit in Extraordinary Maintenance, Equipment Purchases, Replacement of Equipment, and Betterments & Additions to ensure that the aging public housing stock is preserved.

<u>4715:</u> Housing Assistance Payments: This account should be debited with all housing assistance payments paid to landlords for the MRVP program on a monthly basis.

<u>4801: Depreciation Expense:</u> This account should be debited with annual fixed asset depreciation expenses as determined by the LHA's capitalization policy.

<u>7520: Replacement of Equipment – Capitalized:</u> This account should be debited with the acquisition cost (only the net cash amount) of non-expendable equipment purchased as a replacement of equipment of substantially the same kind. These items, such as vehicles, computers, or furniture, meet the LHA's criteria for capitalization and will also be added to fixed assets and therefore depreciated over the useful life.

<u>7540: Betterments & Additions – Capitalized:</u> This account should be debited with the acquisition cost (only the net cash amount) of non-expendable equipment and major non-routine repairs that are classified as a betterment or addition. These items meet the LHA's criteria for capitalization and will also be added to fixed

assets and therefore depreciated over the useful life of the asset. Examples are: major roof replacement, structural repairs such as siding, or major paving work.

In accordance with GAAP accounting, inventory purchases (Replacement of Equipment and Betterments & Additions) are distinguished between capitalized and non-capitalized items. Any inventory or equipment purchase greater than \$5,000 is required by DHCD to be capitalized, inventoried and depreciated. Any inventory or equipment purchase costing \$1,000 to \$4,999 should be inventoried by LHA staff for control purposes only but is not subject to capitalization or depreciation, it is, however, required to be expensed when the items are paid for. An LHA's inventory listing should include both capitalized and non-capitalized items of \$1,000 and more, as well as all refrigerators and stoves of any value. All items that appear on the inventory listing should be tagged with a unique identification number, and all refrigerators and stoves (regardless of value) should be tagged. LHAs may adopt a capitalization policy that capitalizes inventory purchases at a lesser amount than the \$5,000 requirement (i.e. \$1,000 - \$4,999); however, no capitalization policy can have an amount higher than \$5,000. Any inventory or equipment purchases costing \$0 to \$999 are to be expensed when paid for.

Narrative Responses to the Performance Management Review (PMR) Findings

The Performance Management Review conducted by the Department of Housing and Community Development (DHCD) for the 2022 LHA fiscal year resulted in the following ratings. Criteria which received a 'Corrective Action' rating show both a reason for the rating and a response by the LHA. The reason indicates Grafton Housing Authority's understanding of why they received the rating, while the responses describe their goals and the means by which they will meet or improve upon the performance-based assessment standards established by DHCD in the PMR. When the PMR rating is 'Operational Guidance', the LHA may have responded, but was not required to.

Category: Management

Criterion: Occupancy Rate - the percentage of units that are occupied on monthly report. Rating: No Findings

Criterion: Tenant Accounts Receivable (TAR) - the percentage of uncollected rent and related charges owed by tenants to the local housing authority (LHA), out of the total amount of rent and related costs charged to tenants. Rating: No Findings

Criterion: Certifications and Reporting Submissions - timely submission of statements and certifications Rating: No Findings

Criterion: Completion of mandatory online board member training Rating: No Findings

Criterion: Annual Plan Submitted - Annual Plan (AP) submitted on time

Rating: No Findings

Criterion: Staff completed relevant certifications or trainings Rating: No Findings

Category: Financial

Criterion: Adjusted Net Income - a measure of overspending or underspending. Rating: No Findings

Criterion: Current Operating Reserve as a percentage of total maximum reserve level. Rating: No Findings

Category: Capital Planning

Criterion: Timely spending of capital funds awarded under the Formula Funding program Rating: Operational Guidance

Category: CHAMP

Criterion: Paper applications are available, received and entered into CHAMP Rating: No Findings

Criterion: Vacancies are recorded correctly and occupied using CHAMP Rating: Operational Guidance

Category: Facility Management - Inspection Standards and Practices

Criterion: 100% of units inspected during FYE under review **Rating: No Findings**

Criterion: Unit inspection reports create, track, and report work orders for inspection repairs, and inspection WOs completed within 30 days or add to DM / CIP Rating: Corrective Action

Reason: Due to Covid, some items were deferred at the time of inspections. They were brought back over to current work orders and took longer to complete than anticipated.

Response: This should be an issue going forward due to the pandemic being over.

Criterion: Unit inspection reports accurately reflect necessary repairs Rating: No Findings

Category: Facility Management - Vacancy Turnover Standards and Practices

Criterion: Work orders created for every vacancy and completed within 30 days (or waiver requested) Rating: No Findings

Criterion: Vacancy turnover work orders accurately reflect necessary repairs Rating: No Findings

Category: Facility Management - Preventive Maintenance Standards and Practices

Criterion: LHA Preventive Maintenance Plan accurately reflects all necessary work to maximize life of LHA components Rating: No Findings

Category: Facility Management - Work Order Types and Systems

Criterion: All emergency work orders are created, tracked, reported and completed within 48 hours Rating: No Findings

Criterion: All requested work orders are created, tracked, reported and completed within 14 days or added to DM/CIP **Rating: No Findings**

Explanation of PMR Criteria Ratings

CRITERION	DESCRIPTION
Management	
Occupancy Rate	 The rating is calculated using the following formula: (Total Number of Occupied units on Monthly Report divided by (Total Number of Units Minus Units that Received a Waiver Minus Number of Units Vacant less than 30 days on Monthly Report) "No Findings": Occupancy Rate is at or above 98% Operational Guidance: Occupancy rate is at 95% up to 97.9% Corrective Action: Adjusted occupancy rate is less than 95%
Tenant Accounts Receivable (TAR)	 This criterion calculates the percentage of uncollected rent and related charges owed by starting with the amount reported by the LHA, as uncollected balances for the TAR (Account 1122 from the Balance Sheet) minus Normal Repayment Agreements* divided by Shelter (Tenant) Rent (account 3110 from the Operating Statement) "No Findings" : At or below 2% "Operational Guidance": More than 2% , but less than 5% "Corrective Action": 5% or more
Certifications and Reporting Submissions	 Housing authorities are required to submit 4 quarterly vacancy certifications by end of the month following quarter end; 4 quarterly operating statements and 4 Tenant Accounts Receivable (TAR) reports within 60 days of quarter end. "No Findings": At least 11 of the required 12 reports were submitted and at least 9 were submitted on time. "Operational Guidance": Less than 11 of the required 12 reports were submitted and/or less than 9 were submitted on time.
Board Member Training	 Percentage of board members that have completed the mandatory online board member training. "No Findings" : 80% or more completed training "Operational Guidance" : 60-79.9% completed training "Corrective Action" : <60 % completed training
Staff Certifications and Training	 Each LHA must have at least one staff member complete a relevant certification or training During the fiscal year. The number of required trainings varies by LHA size. No Findings: LHAs completed the required number of trainings Corrective Action: LHAs have not completed any trainings
Annual Plan (AP) Submitted	 Housing authorities are required to submit an annual plan every year. "No Findings" =Submitted on time "Operational Guidance" =Up to 45 days late "Corrective Action" =More than 45 days late

CRITERION	DESCRIPTION
СНАМР	
Paper applications	 Paper applications are available, received and entered into CHAMP No Findings: Paper applications are available; And paper applications are date and time stamped correctly; And 90% of new paper applications are entered into CHAMP within 15 calendar days of date/time stamp; And 2% or less of new paper applications are entered more than 30 days after date/time stamp Operational Guidance: Paper applications are available; And paper applications are date and time stamped and entered correctly; And 75% - 89% of new paper applications are entered into CHAMP within 15 calendar days; And 3% - 5% of new paper applications are entered more than 30 days after date/time stamp Corrective Action: Paper applications are not available; Or the LHA has failed to date and time stamp paper applications and/or failed to enter them correctly; Or Less than 75% of new paper applications are entered into CHAMP within 15 calendar days of date/time stamp; Or more than 5% of new paper applications are entered more than 30 days after date/time stamp; Or more than 5% of new paper applications are entered more than 30 days after date stamp; Or more than 5% of new paper applications are entered more than 30 days after date/time stamp; Or more than 5% of new paper applications are entered more than 30 days after date/time stamp; Or more than 5% of new paper applications are entered more than 30 days after
Vacancies occupied using CHAMP	 Vacancies are recorded correctly and occupied using CHAMP No Findings: All vacancies during the fiscal year are recorded in DHCD's Housing Applications Vacancy System within 30 days; And the housed Applicant ID and Pull List ID match between DHCD's Housing Applications Vacancy System and CHAMP for unit occupied during the fiscal year, excluding administrative transfers; And 25% or less of occupied units have data entry errors Operational Guidance: All vacancies during the fiscal year are recorded in DHCD's Housing Applications Vacancy System, all vacancies are not recorded within 30 days; Or the Housed Applicant ID and Pull List ID match between DHCD's Housing Applications Vacancy System and CHAMP for units occupied during the fiscal year, excluding administrative transfers; And greater than 25% of occupied units have data entry errors Corrective Action: All vacancies during the fiscal year are not recorded in DHCD's Housing Applications Vacancy System; Or the Housed Applicant ID and Pull List ID do not match (or data is missing) between DHCD's Housing Applications Vacancy System and CHAMP for units occupied during the fiscal year, excluding administrative transfers

CRITERION	DESCRIPTION
Financial	
Adjusted Net Income	The Adjusted Net Income criterion calculation starts with an LHA's Net Income and subtracts Depreciation, GASB 45 (Retirement Costs), GASB 68 (Retirement Costs), Extraordinary Maintenance (maintenance expense outside of routine/ordinary expenses), and Equipment Purchases – Non Capitalized. This Adjusted Net Income amount is then divided by the Total Expenses of the LHA. If this Adjusted Net Income amount is positive, it means underspending and if it is negative it means overspending. Underspending Rating: • "No Findings" : 0 to 9.9% • "Operational Guidance": 10 to 14.9% • "Corrective Action": 15% or higher Overspending Rating: • "No Findings" : 0 to -4.9% • "Operational Guidance": -5% to -9.9% • "Corrective Action": -10% or below
Operating Reserves	 Current Operating Reserve as a percentage of total maximum reserve level. Appropriate reserve level is buffer against any unforeseen events or expenditures. "No Findings" :35%+ of maximum operating reserve "Operational Guidance": 20% to 34.9% of maximum operating reserve "Corrective Action": <20% of maximum operating reserve
Capital Planning	
Capital Spending	 Under the Formula Funding Program (FF), authorities receive undesignated funds to spend on projects in their Capital Improvement Plan. They are rated on the percentage of available funds they have spent over a three-year period "No Findings" = at least 80% "Operational Guidance" = At least 50% "Corrective Action" = Less than 50%

CRITERION	DESCRIPTION
Health & Safety	
Health & safety violations	DHCD has observed conditions at the LHA's developments and reported health and safety violations. The LHA has certified the number of corrected violations in each category.
Facility Management – Inspection Standards and Practices 100% Unit Inspections	 All units inspected at LHA during FY under review No Findings: 100% of units inspected Corrective Action: Less than 100% of units inspected
LHA Inspections Reports/Work Orders	 Unit inspection reports create, track, and report work orders for inspection repairs, and inspection WOs completed within 30 days or add to DM/CIP No Findings: All inspection work orders/lease violations are created, tracked, and reported; And non-health and safety work orders for inspection repairs/lease violations are completed within 30 days or added to DM/CIP; And health and safety work orders for inspection repairs/lease violations are addressed within 48 hours Operational Guidance: All health and safety inspection work orders/lease violations are created, tracked, reported and completed within 48 hours; And LHA fail to create, track, or report no more than 1 or 2 (based on LHA size) non-EHS (exigent health and safety) deficiencies; Or LHA failed to complete any non-EHS work orders/lease violations appropriately Corrective Action: Any EHS work orders/lease violations not created, tracked, reported, or completed; Or 1 of the following: LHA failed to create, track or report (small LHA); b) More than 2 non-EHS deficiencies (Medium/Large)
Accuracy of LHA Inspections	 Unit inspection reports accurately reflect necessary repairs No Findings: c.667 unit has less than 2 EHS deficiencies and c.200/705 unit has less than 3 EHS deficiencies Operational Guidance: c.667 unit has 2 EHS deficiencies or c.200/705 has 3 EHS deficiencies Corrective Action: c.667 has equal to or greater than 3 EHS deficiencies or c.200/705 unit has equal to or greater than 4 EHS deficiencies
Facility Management – Vacancy Turnover Standards and Practices	

CRITERION	DESCRIPTION
Vacancy Turnover Work Orders	 Work orders created for every vacancy and completed within 30 days (or waiver requested) No Findings: Vacancy work orders are created, tracked and reported for every unit and reflect all work in unit; And Vacancy work orders are Maintenance Ready in <=30 days for c.667 units or <=45 days for c.200/705 units or have approved waiver Operational Guidance: Vacancy work orders are created, tracked and reported for every unit; And work orders do not reflect all work completed in unit; Or vacancy work orders are Maintenance Ready in 31-45 days for c.667 and 46-60 days for c.200/705 and no approved waiver Corrective Action: Vacancy work orders are not created, tracked and reported for every unit; Or vacancy work orders are Maintenance Ready in 31-45 days for c.667 and 46-60 days for c.200/705 and no approved waiver
Accuracy and Standard of Vacancy Turnovers	 Vacancy turnover work orders accurately reflect necessary repairs No Findings: c.667 unit less than 2 EHS deficiencies and c.200/705 less than 3 EHS deficiencies Operational Guidance: c.667 2 EHS deficiencies or c.200/705 3 EHS deficiencies Corrective Action: c.667 equal to or greater than 3 EHS deficiencies or c.200/705 equal to or greater than 4 EHS deficiencies
Facility Management – Preventative Maintenance Standards and Practices	
LHA Preventative Maintenance Schedule Accuracy and Implementation of Preventative Schedules	 LHA preventative maintenance schedule accurately reflects all necessary work to maximize the life of LHA components No Findings: c.667 unit less than 2 EHS deficiencies and c.200/705 less than 3 EHS deficiencies Operational Guidance: c.667 2 EHS deficiencies or c.200/705 3 EHS deficiencies Corrective Action: c.667 equal to or greater than 3 EHS deficiencies or c.200/705 equal to or greater than 4 EHS deficiencies
Work Order Types and Systems	
Emergency Work Orders	 All emergency work orders are created, tracked, reported and completed within 48 hours No Findings: All emergency work orders under review are created, tracked, reported and completed within 48 hours Operational Guidance: All emergency work orders completed within 48 hours; Less than 100% but greater than or equal to 80% of work orders under review are correctly created, tracked and reported administratively

CRITERION	DESCRIPTION
	 Corrective Action: Not all emergency work orders are completed within 48 hours; Or less than 80% of work orders under review are correctly created, tracked and reported administratively
Requested Work	All requested work orders are created, tracked, reported and completed
Orders	within 14 days or added to DM/CIP
	 No Findings: All requested work orders under review are created,
	tracked, and reported; All work is complete within 14 days or added to DM/CIP
	 Operational Guidance: All requested work orders completed within
	14 days or added to DM/CIP; And less than 100% of work orders under review are correctly created, tracked and reported
	Corrective Action: Not all requested work orders are completed within 14
	days or added to DM/CIP

Policies

The following policies are currently in force at the Grafton Housing Authority:

Policy	Last Ratified by Board Vote	Notes
*Rent Collection Policy	02/09/2021	
*Personnel Policy	02/09/2021	
*Capitalization Policy	01/14/2016	
*Procurement Policy	02/09/2021	
*Grievance Policy	02/05/2002	
Smoking Policy	02/06/2017	
Parking	02/06/2007	
Criminal Offender Records Information (CORI) Policy	08/04/2020	
Other – Define in the 'Notes' column	04/14/2011	Snow Removal
Reasonable Accommodations Policy	03/08/2022	
Language Access Plan	06/14/2022	
Fair Housing Marketing Plan	06/14/2022	

* Starred policies are required by DHCD. Policies without a "Latest Revision" date are not yet in force.

The list of policies has been provided by the LHA and has not been verified by DHCD.

<u>Waivers</u>

AP-2024-Grafton Housing Authority-00748 has no current waivers from the regulations of the Department of Housing and Community Development (DHCD).

Glossary

- **ADA**: Americans with Disabilities Act. Often used as shorthand for accessibility related issues or improvements.
- AHVP: Alternative Housing Voucher Program
- Alternative Housing Voucher Program provides rental vouchers to disabled applicants who are not elderly and who have been determined eligible for Chapter 667 (elderly and disabled) housing.
- Allowable Non-Utility Expense Level (ANUEL) is the amount of non-utility expense allowed for each local housing authority based upon the type(s) of housing programs administered.
- ANUEL: Allowable Non-Utility Expense Level
- AP: Annual Plan
- Annual Plan: A document prepared by each Local Housing Authority, incorporating the Capital Improvement Plan (CIP), Maintenance and Repair Plan, Budget, responses to the Performance Management Review, and other elements.
- Cap Share is the amount of Formula Funding spending approved by DHCD for each year.
- **Capital Funds**: Funds provided by DHCD to an LHA for the modernization and preservation of state-aided public housing, including Formula Funds and Special Capital Funds.
- **Capital Needs Assessment**, similar to the CIP, often used for developments in the Section 8 New Construction/Substantial Rehabilitation program. Such developments are generally not eligible for state capital funds and therefore do not participate in the CIP process. However, to track their ongoing capital needs and plan for construction projects to address those needs, they often conduct a CNA to determine when building systems will wear out and need to be replaced, and what replacement will cost, so they can plan the ensure that the necessary funding will be available
- **Capital Projects** are projects that add significant value to an asset or replace building systems or components. Project cost must be greater than \$1000.
- **CIMS** is a web-based software system used for creating CIP's and Annual Plans. For the CIP, the CIMS program allows the LHA to prioritize, select and schedule projects, assign funding sources and direct project spending to specific fiscal years to create a CIP that is consistent with the LHA's FF award amount and FF cap shares, plus any additional funding resources the LHA has identified. The LHA submits its CIP and DHCD conducts its review of the LHA's CIP in CIMS. For the Annual Plan CIMS imports data from other DHCD systems and combines that with data entered by the LHA.
- **CIP**: A Capital Improvement Plan (CIP) is a five (5) year plan which identifies capital projects, provides a planning scope, schedule and budget for each capital project and identifies options for financing and implementing the plan. The contents of a CIP are limited to available resources. An approved CIP is required in order to receive Formula Funds.
- **CNA:** Capital Needs Assessment

- **CPS** is DHCD's transparent Web-based capital planning system that catalogues the condition of every building and site in the statewide public housing portfolio, providing LHAs with detailed technical information to make strategic long-term capital investments. It includes a Facility Condition Index (FCI) for every development that compares the value of expired components of a development relative to its replacement cost.
- **Deferred Maintenance** is maintenance, upgrades, or repairs that are deferred to a future budget cycle or postponed for some other reason. Sometimes it is referred to as extraordinary maintenance.
- **Deficit housing authority:** a housing authority whose income (mainly from rent) does not cover all its normal operating costs in its approved operating budget, and which therefore operates at a deficit and requires operating subsidy from DHCD.
- DHCD: Massachusetts Department of Housing & Community Development
- **Extraordinary Maintenance**: see the description for budget line 4610 in the Explanation of Budget Accounts in the Budget Section of this Annual Plan.
- **FF**: Formula Funding
- **Formula Funding** is state bond funding allocated to each LHA according to the condition (needs) of its portfolio in comparison to the entire state-aided public housing portfolio.
- FYE: Fiscal Year End
- **HHA Administrative Fee** is the fee paid to an HHA from the RCAT Program budget.
- **HHA**: Host Housing Authority for the RCAT program.

Host Housing Authority (HHA). An LHA selected by the Department to employ and oversee an RCAT.

- HUD: U.S. Department of Housing and Urban Development
- LHA: Local Housing Authority
- LTO: Local Tenants Organization
- Management and Occupancy Report: This is an annual HUD review process that is used to evaluate the performance of developments in various HUD housing programs, including the Section 8 New Construction/Substantial Rehabilitation program, which some LHAs operate. It is similar to the state PMR process in that it evaluates LHA performance on variety of financial, housing quality, and other standards
- Massachusetts Rental Voucher Program (MRVP) is a state-funded program that provides rental subsidies to low-income families and individuals.
- MOR: Management and Occupancy Report
- **MRVP**: Massachusetts Rental V DHCD's annual review of each housing authority's performance. It pulls together data on the authority's occupancy rates, tenant accounts receivables, accounts payable, budget variance, operating reserve, capital improvement plan submission, capital spending, annual inspections and work order and maintenance systems to identify and address areas of strength and areas for development. Its goal is to allow DHCD and the LHA to

take a deep dive into the data, lift up best practices, and work together towards improving operations oucher Program.

Performance Management Review (PMR):

- **PMR**: Performance Management Review
- **RCAT**: Regional Capital Assistance Team
- **Regional Capital Assistance Team**: One of three organizations employed at HHAs designated by the Department to carry out the RCAT Program.
- Sec.8 NC/SR (or S8NCSR): Section 8 New Construction and Substantial Rehabilitation
- Section 8 New Construction and Substantial Rehabilitation (Sec.8 NC/SR): This term refers to a federal HUD housing program operated at a small number of state public housing developments whose construction was funded by state grants, but whose ongoing operating costs are supported by project-based subsidies from HUD's federal Section 8 program, rather than from state public housing operating funds..
- **Special Awards**: In addition to allocations to each LHA, DHCD has created limited set aside funds to provide for extreme emergency or code compliance needs which are beyond the capacity of an LHA's current FF balance.
- **Surplus housing authority:** a housing authority whose income (mainly from rent) covers all its normal operating costs in its approved operating budget, and which therefore operates at a surplus and does not require operating subsidy from DHCD.

Attachments

The following items have been uploaded as attachments to this Annual Plan.

Due to the COVID-19 emergency, on-site Performance Management Review (PMR) assessments by the Facilities Management Specialists were cancelled for the December fiscal year end housing authorities. Therefore, the Facility Management categories have been omitted from the PMR document.

- Public Comments
- Cover sheet for tenant satisfaction surveys
- Tenant Satisfaction Survey 667 Program
- Performance Management Review

Grafton Housing Authority Annual Plan Hearing

We had our Annual Plan Hearing on April 11th, 2023. There were no public comments.

Amanda Brady Executive Director

Resident Surveys – Background

Since 2016 DHCD has been working with the Center for Survey Research (CSR) at the University of Massachusetts Boston to survey residents in the state public housing units it oversees. The surveys are confidential, mailed directly to residents, and returned to CSR by mail (or, starting in 2019, completed on-line). CSR surveys residents of elderly/disabled units (also known as Chapter 667) and family units (also known as Chapter 200 and Chapter 705).

During each round all units are mailed surveys, with one exception: in the case of the twelve housing authorities with more than 225 c.200 family units, a randomly selected group of 225 units was surveyed at each housing authority. This group was determined to be large enough to generate statistically useful results. In both rounds, responses from c.200 and c.705 residents are always combined.

Round One Surveys (2016 - 2018)

In Round One of the surveys, CSR surveyed residents of elderly/disabled units (c.667) in three groups in the Fall of 2016, 2017 and 2018. CSR surveyed residents of family units (c.705 and c.200) in the Spring of 2016. (Note: there are many more c.667 units, so they were broken down into three groups).

Notes on Round One Surveys

- 1. In previous publications of this survey data, if there were at least twenty responses from residents of an authority's c.667 units or from their c.200/705 units, then there is a separate report for that program.
- 2. We originally combined data from c.667 and c.200/705 units for some LHAs with limited family data. However, to be consistent with the new Round Two methodology described below, we recalculated the Round One data using the new methodology. Since we no longer combine results from the different programs several LHAs no longer have a report for their c.200/705 units given the small data set for those units.

Round Two Surveys (2019 - 2022)

Round Two of the surveys began in 2019. CSR surveyed about one-third of the elderly/disabled units in Fall 2019, Fall 2021, and Fall 2022. CSR surveyed all family units in Fall 2020.

Notes on Round Two Surveys

- 1. We refined our reporting methodology and will issue survey results for any program (c.667 or c.200/705) meeting these requirements:
 - 8-19 completed surveys received, if the response rate is at least 40%
 - \circ $\,$ 20-29 completed surveys received, if the response rate is at least 20% $\,$
 - 30+ completed surveys received, if the response rate is at least 15%
- Responses from the family units will not be combined with responses from elderly/disabled units as they originally were in Round One. Since the variance between the results of the elderly/disabled and family programs was sometimes significant, we determined that combining the two yielded less accurate results.

Grafton Housing Authority

Chapter 667 Housing Summary 2019 – 2021

DHCD is working with the Center for Survey Research at the University of Massachusetts Boston to survey residents in the housing units it oversees.

Fall 2019:

• Surveys were sent to 6955 housing units (Chapter 667). 3352 surveys were filled out and returned.

Fall 2021:

- Surveys were sent to 8350 housing units (Chapter 667). 3787 surveys were filled out and returned.
- In the **Grafton Housing Authority**, surveys were sent to a total of **128** Grafton housing units (Chapter 667); **72** surveys were completed.

This report provides some information about how the residents from the **Grafton Housing Authority** who answered the survey responded. It compares their answers to those from residents in the entire state and to those from small LHAs in Central Massachusetts. These small LHAs in Central Massachusetts include: Acton, Auburn, Ayer, Charlton, Clinton, Concord, Gardner, Grafton, Groton, Holden, Hopkinton, Hudson, Lancaster, Leicester, Lunenburg, Maynard, North Brookfield, Northborough, Northbridge, Pepperell, Spencer, Sterling, Sudbury, Sutton, Templeton, Uxbridge, Webster, West Boylston, West Brookfield, Westford, and Winchendon.

Communication

• **Communication with management:** Residents were asked about how they interacted with their Housing Authorities in this peer group in the last 12 months. The table below shows what percentage of residents said they did each of the following:

	Grafton Housing Authority	Small LHAs in Central MA *	Entire State
Felt they were usually or always treated with courtesy and respect when they contacted management	75%	86%	84%
Knew the Executive Director held a meeting with residents	10%	44%	43%

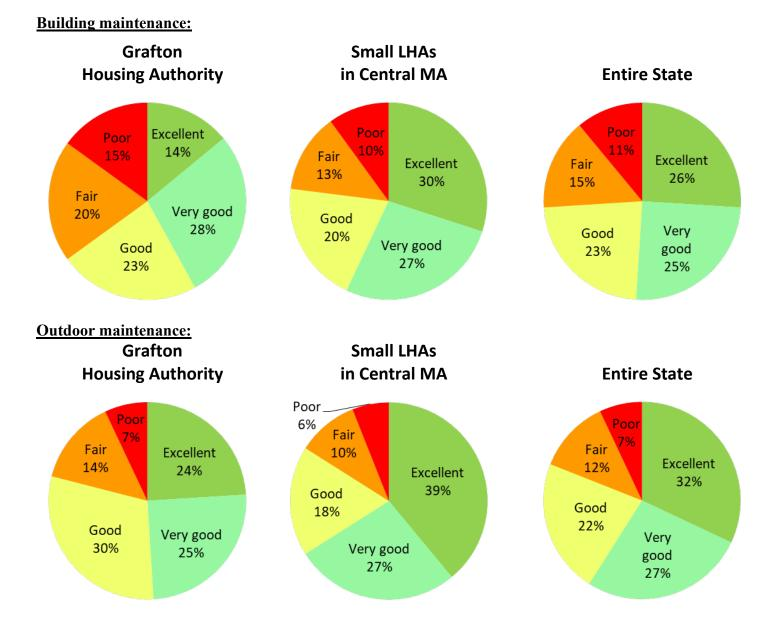
^{*} Small LHAs in Central Massachusetts include: Acton, Auburn, Ayer, Charlton, Clinton, Concord, Gardner, Grafton, Groton, Holden, Hopkinton, Hudson, Lancaster, Leicester, Lunenburg, Maynard, North Brookfield, Northborough, Northbridge, Pepperell, Spencer, Sterling, Sudbury, Sutton, Templeton, Uxbridge, Webster, West Boylston, West Brookfield, Westford, and Winchendon.

Maintenance and Repair

• **Communication with maintenance staff:** Residents were asked about their interactions with the Grafton Housing Authority maintenance staff in the last 12 months.

	Grafton Housing Authority	Small LHAs in Central MA	Entire State
Felt they were treated with courtesy and respect when they contacted maintenance	81%	89%	88%
Were contacted by the Housing Authority before entering their apartment.	86%	90%	91%

• **Overall maintenance** Respondents were asked how they would they rate overall building maintenance (such as clean halls and stairways and having lights and elevators that work) and outdoor space maintenance (such as litter removal and clear walkways) in the last 12 months.



• Heating and Water Problems: About one third of respondents had a problem with their heating and about three quarters had a plumbing problem in the last 12 months.

	Grafton Housing Authority	Small LHAs in Central MA	Entire State
Had any heating problem	29%	33%	36%
Had any water problem	71%	56%	57%

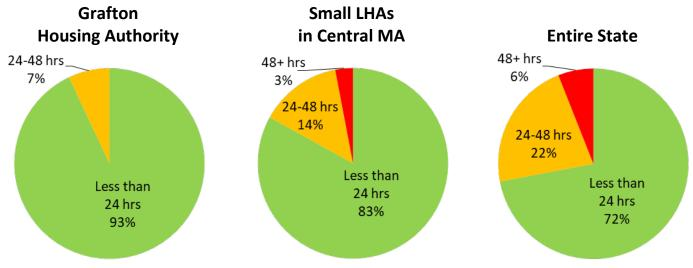
• Heating Problems

How many times did residents completely lose heat?

The chart below shows how many times respondents had completely lost heat in the last 12 months. The green part of the bars shows what percentage of residents did not have the problem at all. The yellow shows who had the problem one time. The orange shows those who had the problem 2-3 times. And the red shows those who had the problem 4 or more times in the last 12 months.



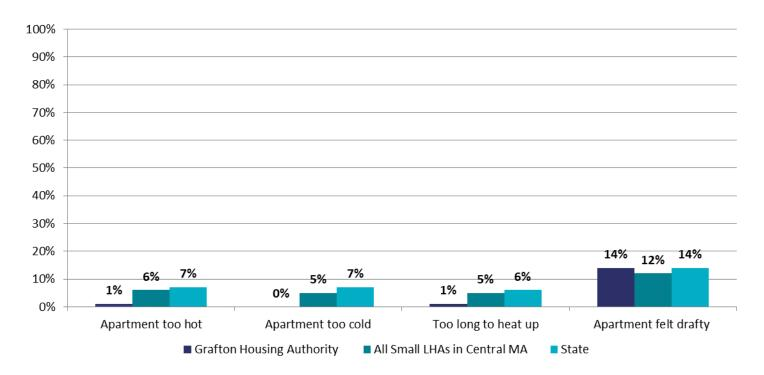
How long did it usually take for heat to come back on? For those respondents who reported completely losing heat, we asked how long it usually took for the heat to come back on – less than 24 hours, 24 - 48 hours, or more than 48 hours.



• Other Heating Problems

In the last 12 months did residents have other heating problems?

The chart below shows what percentage of residents experienced other heating problems in the last 12 months.



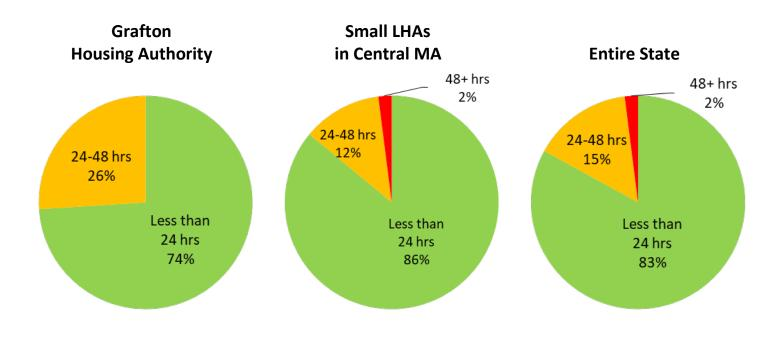
• Water or Plumbing Problems

How many times did residents have no hot water in their apartment?

The chart below shows how many times respondents did not have no hot water in their apartment in the last 12 months. The green part of the bars shows what percentage of residents did not have the problem at all. The yellow shows who had the problem one time. The orange shows those who had the problem 2-3 times. And the red shows those who had the problem 4 or more times in the last 12 months.



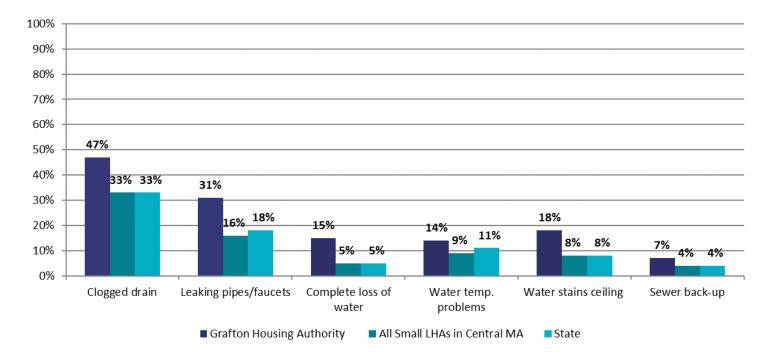
How long did it usually take for hot water to come back on? For those respondents who reported not having hot water in their apartment, we asked how long it usually took for hot water to come back on – less than 24 hours, 24 - 48 hours, or more than 48 hours.



• Other Water or Plumbing Problems

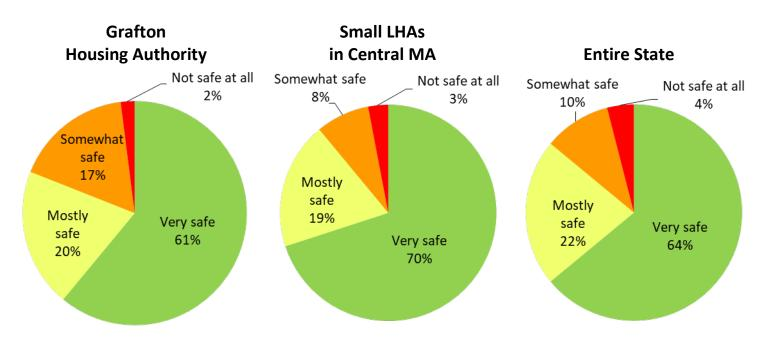
In the last 12 months did residents have other water or plumbing problems?

The chart below shows how many times respondents had other water or plumbing problems in the last 12 months.

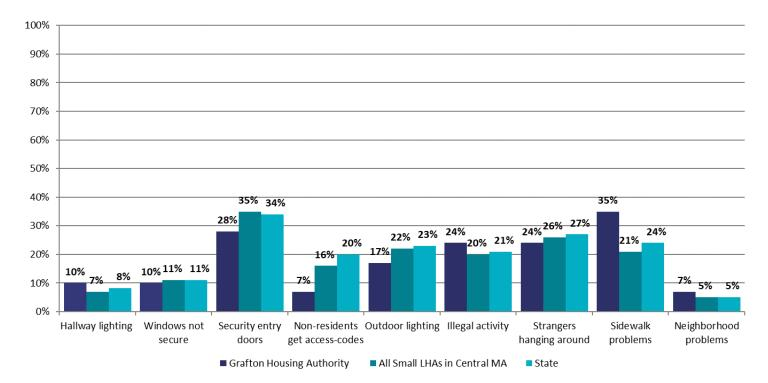


Safety

Respondents were asked how safe they felt in their development. The charts below show what percentage of residents said they felt "very safe", "mostly" safe, "somewhat safe", or "not safe at all" in their development in the last 12 months.

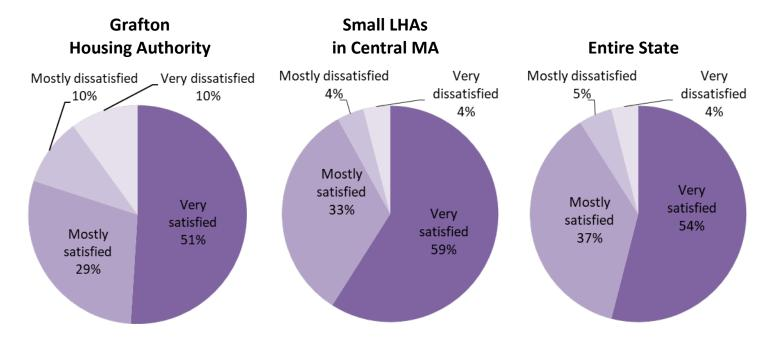


Reasons why respondents felt unsafe in their development: Respondents were asked why they felt unsafe in their development. This chart shows what specific concerns respondents mentioned.



Overall Satisfaction

Respondents were asked about their overall satisfaction living in their development. The chart below shows what percentage of people said they were "very satisfied", "mostly satisfied", "mostly dissatisfied", or "very dissatisfied".



GRAFTON HOUSING AUTHORITY

Performance Management Review (PMR) Report Fiscal Year End 06/30/2022

*For a detailed report of the Performance Management Review (PMR), please contact the Local Housing Authority

DEPARTMENT OF HOUSING AND COMMUNITY DEVELOPMENT (DHCD) PMR Desk Audit Ratings Summary Official Published PMR Record For a detailed report of the Performance Management Review (PMR), please contact the Local Housing Authority				
Housing Authority		G	rafton Housing Author	ity
Fiscal Year Ending			06/30/2022	
Housing Management Specialist		Evelyn Muasya		
Facilities Management Specialist		Wilzor Exantus		
Criteria		Score/Rating		
		Mana	gement	
	c.667	c.705	c.200	Cumulative
Occupancy Rate	No Findings	No Findings	No Findings	No Findings
	c.667	c.705	c.200	Cumulative
Tenant Accounts Receivable (TAR)	Corrective Action	Corrective Action	Corrective Action	Corrective Action
Board Member Training	No Findings			
Certifications and Reporting Submissions	Operational Guidance			
Annual Plan	No Findings			
	Financial			
Adjusted Net Income	No Findings			
Operating Reserves	No Findings			
	Capital			
Capital Spending	Operational Guidance			

Grafton Housing Authority FYE 6/30/2022 LHA

	Occupancy
Rating All: Rating 667: Rating 200: Rating 705:	No Findings No Findings No Findings No Findings
	Enter vacancies into system at least monthly and ensure that there are no duplicates. Reach out to HMS if accidental duplicates occur.
	Use online vacancy system, see user guide if need help. All vacancies must be reported; and quarterly certifications must be completed certifying all data is in system. Request waivers when applicable. Follow tenant selection best practices to improve vacancy turnover (pulling lists in CHAMP as soon as vacancy occurs and previewing list to prescreen in advance of vacancies as needed).
	Include unit turnovers in capital improvement plan.
	Engage in a management agreement or contract with private firms to help with heavy unit turnover. Review turnovers with staff weekly or biweekly to monitor status of vacant units.
	Develop plan for updating units with long term occupancy to limit turn over time at vacancy; family units may need consistent attentions o when lease up, condition is not affecting vacancy turnover time. Ensure that yearly inspection findings are addressed and address tenant damage/lease violations.
	Other:
	Tenant Accounts Receivable (TAR)
Rating All: Rating 667: Rating 200:	Corrective Action Corrective Action Corrective Action
Rating 705:	Corrective Action
	Create or update rent collection policy and procedures and submit to DHCD for review, with supporting Board vote.
	Adhere to your rent collection policy and lease, i.e. sending notices, reminder letters, 14 day notice to quit, 30 day notice etc. Send notices to tenants early and frequently.
	Increase ways to accept rent payment, i.e. check scanners, lock boxes, electronic debit, autopay, etc.
	Report to credit bureau when resident has vacated unit with past due rent balance.
	Consider using small claims court (https://www.mass.gov/info-details/massachusetts-law-about-small-claims)
	Create written repayment agreements, either in house or court ordered, and ensure they are adhered to.
	Evaluate vacated balances to better understand what is collectible and what is unlikely to be collected. Don't allow tenant balances to build-up before doing lease enforcement. Review aged receivables report regularly.
	Set reasonable thresholds for commencing legal action. Ensure proper documentation of past due balances and collection efforts with tenants. Other: Submit 4th quarter Tenant Account Receivable data to DHCD by deadline.
Β	Board Member Training

Rating:	No Findings
	Ensure you update the board attendance application with the most recent board members, and their term dates.
	Ensure each board member has a unique email for the board member training. Provide computer guidance as needed to help board members complete the training. Other:

	Certifications and Reporting Submissions
Rating:	Operational Guidance
	Submit all four quarterly vacancy certifications by the end of the month following the quarter end. Submit all four quarters of Tenants Accounts Receivables (TAR) application within 60 days of quarter end.
	Submit all four quarterly operating statements within 60 days of the quarter end. Schedule board meetings well in advance. Consider scheduling a backup date to ensure you are able to have your board vote/approval in time to meet reporting deadlines.
	Set a recurring appointment in your email calendar for help remembering reporting dates and deadlines. Other:
	Annual Plan Submission
Rating:	No Findings
	Annual Plan submitted up to 45 days late
	Annual Plan not submitted/submitted more than 45 days late Other:
_	Adjusted Net Income/Revenue
Rating:	No Findings
	Revenue:
	Update and adhere to rent collection policy
	Update marketing plan
	Update internal policies related to vacant unit turnover
	Review rent roll to identify outstanding rents and/or patterns of rent delinquency.
	Review operating statements to identify trends in revenue collection such as LHA-wide or development- centered rent issues.
	Follow tenant selection best practices to improve vacancy turnover (pulling lists in CHAMP as soon as vacancy occurs and previewing list to prescreen in advance of vacancies as needed)
	Set up repayment agreements with tenants as soon as tenant becomes in arrears; do not let large balances accrue.
	Make it easier for tenants to pay rent. For example, consider online payments, lockboxes for night time drop- off or extended office hours
	Review budget reports with both fee accountant/financial staff and your board to stay on top of revenue trends.
	Ensure rent determinations are completed regularly and are in adherence with DHCD policy
	Expense: Salaries
	Monitor expenses throughout the year; over or underspending in certain budget lines, can be fixed by reducing or increasing other lines to ensure you stay within your ANUEL.
	Consider a reorganization of staff time/roles and improve processes.
	Hire temporary workers or offer overtime to current employees to pick up the workload of staff out on leave.
	Ensure your budget is in compliance with state and federal requirements regarding allocations. Legal
	Review and if needed revise tenant selection process, rent collection process and notice to quit process to reduce evictions/legal costs.
	Start tracking or better estimate evicition costs based on historical averages throughout the year. If legal costs for evictions are running higher than expected, reduce other budget lines to ensure you stay within your ANUEL.
	If you qualify, use DHCD's regional attorney program.
	Utilities

- Use online resources such as WegoWise, MassEnergyInsight or software provided by your utility company to track and monitor utility usage. Review the usage monthly to look for unusual expenditures.
- □ Weatherize units to improve insulation. Reach out to maintenance director or DHCD staff for more information.
- Request a referral from your HMS to DHCD's sustainability coordinator if you are interested in saving money through the installation of low-flow toilets, showerheads, LED lights or other cost-savings, energy-efficient measures. DHCD frequently has incentive programs that pay for the procurement and installation of energy and water saving appliances and tools at your LHA.
- Ensure that you have an air conditioner policy that precludes a/c being in windows out of season/enforce policy if already in place.

Maintenance

- Develop or update your preventive maintenance, deferred maintenance and routine maintenance plans and review monthly with maintenance staff.
- \Box Develop or update your procurement and purchasing policies and review with staff.
- Develop a system to schedule and track preventive maintenance, reach out to your facilities management specialist for assistance.
- □ If contractor costs are high, see if your current maintenance team can complete the work or if it is possible to contract with a tradesman.
- \Box Consider bulk purchasing for supplies and shop around for the best deals.
- Consider investing (through purchase or maintenance) in equipment that may reduce hours spent on maintenance (such as a snow blower to reduce time shoveling).
- □ Other:

	Operating Reserve
Rating:	No Findings
	Please refer to PHN 2018-04 and current budget guidelines for information on operating reserve An LHA may spend down to 35% of maximum reserve level without consulting DHCD, but the LHA must budget these expenses in the correct line items of their annual operating budget. If the expense occurred after DHCD approval of the annual operating budget, the LHA should submit a budget revision with these expenditures.
	Any expenditures from the operating reserve that will result in a projected operating reserve of less than 35% of maximum reserve level, requires <i>prior written approval</i> from DHCD, <i>unless the expenses are to resolve health and safety issues.</i>
	Each LHA must maintain a projected operating reserve of 20% of maximum reserve level, which <i>remains the minimum operating reserve level for all LHAs.</i>
	Other:
	Capital Spending
Rating:	Operational Guidance
	Spent 50-79% of the past three years of Formula Funding (FF) Spent less than 50% of the past three years of Formula Funding (FF)

□ □ Other:

DEPARTMENT OF HOUSING AND COMMUNITY DEVELOPMENT (DHCD) CHAMP PMR Report

For any questions on your CHAMP PMR Report, please contact your HMS.			
Housing Authority	Grafton Housing Authority		
Fiscal Year End Date	June 30, 2022		
Dates	July 1, 2021 to June 30, 2022		
HMS Name	Evelyn Muasya		

Criteria 1: Paper applications available, received and entered into CHAMP

Criteria 1A: Paper Application Availability

Rating: No Findings

Recommendations: 1. No recommendations.

Criteria 1B: Paper Application Timestamps

Rating: No Findings

Recommendations: 1. No recommendations.

Criteria 1C: Paper Application Entry

Rating: No Findings

Recommendations: 1. No recommendations.

Criteria 2: All vacancies are reported and all occupied units filled with CHAMP

Criteria 2A: Vacancies Reported and Recorded on Time

Rating: Operational Guidance

Recommendations: 1. Ensure that all vacancies are recorded in the DHCD Housing Apps Vacancy Reporting System within 30 days of the vacancy date.

Criteria 2B: Vacancies Filled Using CHAMP

Rating: No Findings

Recommendations: 1. No recommendations.

DEPARTMENT OF HOUSING AND COMMUNITY DEVELOPMENT (DHCD) PMR Physical Condition Report

For any questions on your FMS PMR Ratings, please contact your FMS.

LHA Name	GRAFTON HOUSING AUTHORITY
FYE	06/30/2022
HMS Name	Evelyn Muasya
FMS Name	Wilzor Exantus

Criteria 1: 100% of units inspected during FYE under review

Rating: No Findings

- Recommendations: 1. Ensure that all deficiencies found at the time of unit inspection are included in Inspection Reports including tenant violations
 - 2. Ensure that all Notices of Lease Violation are issued for all tenant related deficiencies identified during unit inspection
 - 3. Ensure that all Lease Violations are resolved per DHCD guidance

Criteria 2: Unit inspection Reports create, track, and report Work Orders for inspection repairs, and Work Orders are completed within 30 days or added to DM/CIP

Rating: Corrective Action

Recommendations: 1. Ensure that all deficiencies found at the time of unit inspection are included in Inspection Reports including tenant violations

- 2. Ensure that all Notices of Lease Violation are issued for all tenant related deficiencies identified during unit inspection
- 3. Ensure that all Lease Violations are resolved per DHCD guidance

Criteria 3: Unit Inspection Reports accurately reflect necessary repairs

Rating: No Findings

- Recommendations: 1. Ensure that all Notices of Lease Violation are issued for all tenant related deficiencies identified during unit inspection
 - 2. Ensure that all Lease Violations are resolved per DHCD guidance

Criteria 4: Work Orders created for every vacancy and completed within 30 days (or waiver requested)

Rating: No Findings

Recommendations: 1. Ensure that all work required for a Vacancy Turn Over is recorded in a Vacancy Turn Over Work Order

2. Ensure that all Vacancy Turn Over Work Orders are created and tracked per DHCD guidance

- 3. LHA should establish a system of move out inspections for all vacant units. Produce work orders from those move out inspection reports, and list on work order time spent working on turnover, date turnover was started and date finished, list of work done, and material used.
- 4. Contact your FMS for Technical Assistance

Criteria 5: Vacancy	Turnover Work Orders accurately reflect necessary repairs
Rating: No Findings	
Recommendations:	1. No recommendations
Criteria 6: LHA Prev	entive Maintenance Plan accurately reflects all necessary work to maximize life of LHA components
Rating: No Findings	
Recommendations:	 Process to schedule, generate, prioritize, and track work orders as a part of the Preventive Maintenanc Program (consider using software to automate processes where possible) See Handout H
	 Designate one person with the responsibility of reviewing/updating the Preventive Maintenance Program on a regular basis, as well as in real-time as new equipment is purchased
	 Refer to PHN 2016-16 and 2016-36 and 2018-8 on Maintenance Aspects of Performance Management Review See Handout C+DContact your FMS for Technical Assistance
Criteria 7: All emerg	gency work orders are created, tracked, reported and completed within 48 hours
Rating: No Findings	
Recommendations:	 LHA should align work order types, their priorities and a definition of what is considered an emergency with the Property Maintenance Guide (Pages I-5 to I-10) See Handout B + K
	 Train staff on work order types and how to input them into your work order system/If you use web-base software, reach out to your vendor for training/training materials/changes to the software See Handout + Software Handouts (M, N, or O) If Applicable
	 Consider software (web-based applications) or Excel/Access to help you generate/track/close out work orders See Handout H
Criteria 8: All reques	sted work orders are created, tracked, reported and completed within 14 days or added to DM/CIP
Rating: No Findings	
Recommendations:	1. Refer to Property Maintenance Guide - Chapters 1 to 3 on Work Order Systems See Handout B
	 Consider software (web-based applications) or Excel/Access to help you generate/track/close out work orders See Handout H
	 Train staff on work order types and how to input them into your work order system/If you use web-base software, reach out to your vendor for training/training materials/changes to the software See Handout + Software Handouts (M, N, or O) If Applicable

Health & Safety Deficiencies

Inspection reports were provided to the LHA at the time of the DHCD site visit. There were no Health and Safety deficiencies identified during the PMR Inspection.