Annual Plan 2024 Overview and Certification

# Westborough Housing Authority Annual Plan for Fiscal Year 2024 For State-Aided Public Housing

The Annual Plan is a document compiled by housing authority staff in advance of each new fiscal year. The plan serves as both a tool for the Local Housing Authority (LHA) to reflect upon the prior fiscal year, and as an opportunity to develop a clear and transparent plan that builds on successes, identifies needs, and corrects any issues that have arisen in prior years. Additionally, the Annual Plan is an important tool for tenants, who may use the document to better understand the operations and needs of their housing authority, advocate for changes to policies and procedures, access data about the housing authority, and participate in their housing authority's governance.

In addition to the physical document, the Annual Plan is also a process of public engagement. Throughout the Annual Plan process, the LHA executive director or their designee will be expected to review the Plan with any Local Tenant Organizations (LTO's) and Resident Advisory Board (RAB) before the LHA presents the plan to the LHA Board of Commissioners; make a draft available for review to all residents and the general public; post on the website and make a copy available to each LTO at least 30 business days before the public hearing; hold a hearing on the document; and collect, integrate, and report back on substantive comments. Additionally, the Board will read, offer recommendations, and approve the Annual Plan in advance of its submission to DHCD.

The law that mandates the Annual Plan is An Act Relative to Local Housing Authorities, Massachusetts General Laws, Chapter 121B Section 28A. The regulation that expands upon Section 28A is 760 CMR 4.16. The regulations that address Local Tenant Organization (LTO) and resident participation in the Annual Plan are 760 CMR 6.09 (3)(h) and 760 CMR 6.09(4)(a)(4).

#### (LHA)

**Overview and Certification** 

The Westborough Housing Authority's Annual Plan for their 2024 fiscal year includes the following components:

- 1. Overview and Certification
- 2. Capital Improvement Plan (CIP)
- 3. Maintenance and Repair Plan
- 4. Operating Budget
- 5. Narrative responses to Performance Management Review (PMR) findings
- 6. Policies
- 7. Waivers
- 8. Glossary
- 9. Other Elements
  - a. Public Comments and LHA Responses
  - b. Cover sheet for tenant satisfaction surveys
  - c. Tenant Satisfaction Survey 667 Program
  - d. Tenant Satisfaction Survey 667 Program
  - e. Performance Management Review
  - f. AP 2024 Thank You

## **State-Aided Public Housing Developments**

The following table identifies the state-aided public housing units with developments of more than 8 units listed separately. Units in developments of 8 or fewer units are aggregated as noted. Units that the LHA provides to assist clients of the Department of Mental Health (DMH), the Department of Developmental Services (DDS), or other agencies are also aggregated separately.

Dev No	Туре	Development Name	Num Bldgs	Year Built	Dwelling Units
667-02	Elderly	CEDAR ESTATES 667-02	1	1988	36
705-01	Family	FORREST LANE 705-01	6	1988	12
667-01	Elderly	MAYBERRY COURT 667-01	3	1972	40
200-01	Family	VETERANS 200-01	7	1948	14
	Other	Special Occupancy units	1		8
Total			18		110

## LHA Central Office

Westborough Housing Authority Two Rogers Road, Westborough, MA, 01581-1302 Linda Strand, Executive Director Phone: 508-366-1225 Email: I.strand@verizon.net

## LHA Board of Commissioners

	<u>Role</u>	<u>Category</u>	From	<u>To</u>
Jill Dupree	Chair		03/15/2016	03/15/2026
Warren Johnson	Vice-Chair		09/14/2021	06/30/2023
Maureen Johnson		State Appointee	12/22/2022	08/02/2026
Julia ONeil-Welch	Member		03/17/2022	03/17/2024
Joan Pavolis	Treasurer		03/15/2020	03/15/2025

Annual Plan 2024 Overview and Certification

## Plan History

The following required actions have taken place on the dates indicated.

REQ	UIREMENT	DATE
		COMPLETED
Α.	Advertise the public hearing on the LHA website.	05/01/2023
В.	Advertise the public hearing in public postings.	05/01/2023
C.	Notify all LTO's and RAB, if there is one, of the hearing and	N/A
	provide access to the Proposed Annual Plan.	N/A
D.	Post draft AP for tenant and public viewing.	04/24/2023
E.	Hold quarterly meeting with LTO or RAB to review the draft AP.	N/A
	(Must occur before the LHA Board reviews the Annual Plan.)	N/A
F.	Annual Plan Hearing. Hosted by the LHA Board, with a quorum of members present. (For Boston, the Administrator will host	06/27/2023
	the hearing.)	00/2//2023
G.	Executive Director presents the Annual Plan to the Board.	06/27/2023
H.	Board votes to approve the AP. (For Boston Housing Authority, the Administrator approves and submits the AP.)	06/27/2023

## **Certification**

# CERTIFICATION OF LHA USER AUTHORIZATION FOR DHCD CAPITAL SOFTWARE AND HOUSING APPLICATIONS

I, Cathy Vaillant, Executive Director of the Westborough Housing Authority, certify on behalf of the Housing Authority that I have conducted an annual review of all Westborough Housing Authority users of DHCD Capital Software applications and Housing Applications and that all current LHA users are authorized to use the systems and have the appropriate level of user access based on their job responsibility. I approve all system access and access levels for all Westborough Housing Authority users.

This certification applies to the following applications:

- Capital Planning System (CPS)
- Consolidated Information Management System (CIMS)
- Cap Hub
- DHCD Housing Management Systems

#### CERTIFICATION FOR SUBMISSION OF THE ANNUAL PLAN

I, Cathy Vaillant, Executive Director of the Westborough Housing Authority, certify on behalf of the Housing Authority that: a) the above actions all took place on the dates listed above; b) all facts and information contained in this Annual Plan are true, correct and complete to the best of my knowledge and belief and c) that the Annual Plan was prepared in accordance with and meets the requirements of the regulations at 760 CMR 4.16 and 6.09.

The Board and Executive Director further certify that LHA operations and all LHA Board-adopted policies are in accordance with M.G.L. c. 121B and all Massachusetts state-aided public housing regulations, including, but not limited to 760 CMR 4.00; 5.00; 6.00; 8.00; and 11:00, as well as adhere to Department-promulgated guidance.

Date of certification: 07/13/2023

The Department of Housing and Community Development (DHCD) completed its review of this Annual Plan (AP) on August 8, 2023. Review comments have been inserted into the plan.

#### Annual Plan Capital Improvement Plan (CIP)

#### Capital Improvement Plan

#### DHCD Description of CIPs:

The Capital Improvement Plan (CIP) is a five year plan which identifies capital projects, provides a planning scope, schedule and budget for each capital project and identifies options for financing and implementing the plan. The CIP identifies anticipated spending for each Department of Housing and Community Development (DHCD) fiscal year (July 1 to June 30) based on the project schedules.

Local Housing Authorities (LHAs) receive yearly awards from DHCD (Formula Funding Awards) which they target to their most urgent capital needs in their CIP. They may also receive special awards from DHCD for specific projects which meet specific criteria. Special awards may be given for certain emergency, regulation compliance, energy and water conservation, and other projects. The first three years of the CIP are based on actual awards made to the LHA, while years four and five are based on estimated planning amounts, not actual awards.

LHAs may sometimes secure other sources of funding and assistance that you will note in their CIP, such as: Community Preservation Act (CPA) funding, Community Development Block Grant (CDBG) funding, Local Affordable Housing Trust Funds (AHTF), HOME grants, income from leasing a cell tower on their property, savings from net meter credit contracts with solar developers, utility rebates and contracted work from utility providers, and Sheriff's Department work crews. However, not all of these funding sources are available every year, or in all communities.

The CIP includes the following parts:

- A table of available funding sources and amounts
- A list of planned capital projects showing spending per fiscal year
- A table showing special awards and other funding for targeted projects, if any, which supplements Formula Funding awarded to the LHA
- A 'narrative' with a variety of additional information.

#### Annual Plan

#### Capital Improvement Plan (CIP)

## Aggregate Funding Available for Projects in the First Three Years of the CIP:

Category of Funds	Allocation	Planned Spending	Description
Balance of Formula Funding (FF)	\$215,918.30		Total of all FF awards minus prior FF spending
LHA Emergency Reserve	\$21,591.83		Amount to reserve for emergencies
Net FF Funds (First 3 Years of the CIP)	\$194,326.47		Funds to plan & amount actually planned in the first 3 years of the CIP
ADA Set-aside	\$8,402.75	\$8,402.75	Accessibility projects
DMH Set-aside	\$0.00	\$0.00	Dept. of Mental Health facility
DDS Set-aside	\$16,164.64	\$16,164.64	Dept. of Developmental Services facility
Unrestricted Formula Funding (FF)	\$169,759.08	\$228,930.48	Funds awarded by DHCD to be used on projects selected by the LHA and approved by DHCD.
Special DHCD Funding	\$269,540.43	\$269,540.43	Targeted awards from DHCD
Community Development Block Grant (CDBG) Funds	\$0.00	\$0.00	Federal funds awarded by a city or town for specific projects.
Community Preservation Act (CPA) Funds	\$0.00	\$0.00	Community Preservation Act funds awarded by a city of town for specific projects.
Operating Reserve(OR) Funds	\$0.00	\$0.00	Funds from the LHA's operating budget.
Other Funds	\$100,000.00	\$100,000.00	Funds other than those in the above categories. See explanation below.
Total funds and planned spending	\$563,866.90	\$623,038.30	Total of all anticipated funding available for planned projects and the total of planned spending.

#### **Capital Improvement Plan (CIP)**

#### **CIP Definitions:**

**ADA Set-aside** is funding allocated within the Formula Funding (FF) for use on projects that improve accessibility for people with disabilities. 10% of FF awards are designated for this purpose.

**Available State Bond Funding** is the amount of State Bond Funding available to the LHA for the first three years of the CIP. It is calculated by totaling all of FF and Special Awards granted to the LHA through the end of the third year of the plan and subtracting the amount of these funds spent prior to July 1 of the first year of the plan.

**Amount spent prior to the plan** is the total amount of Formula Funding (FF) and Special Awards spent prior to July 1 of the first year of the plan.

**Capital project** is a project that adds significant value to an asset or replaces building systems or components. Project cost must be greater than \$1000.

**CDBG** stands for Community Development Block Grant, a potential source of project funds.

CPA stands for Community Preservation Act, a potential source of project funds.

**CapHub Project Number** is the number given to projects entered into DHCD's project management system known as CapHub.

**DMH Set-aside** is funding allocated within the Formula Funding (FF) for use on facilities leased to the Department of Mental Health (DMH) program vendors, if any exist at this LHA.

**DDS Set-aside** is funding allocated within the Formula Funding (FF) for use on facilities leased to the Department of Developmental Services (DDS) program vendors, if any exist at this LHA.

**Formula Funding** (FF) is an allocation of state bond funds to each LHA according to the condition (needs) of its portfolio in comparison to the entire state-aided public housing portfolio.

**Operating Reserve** is an account, funded from the LHA operating budget, primarily used for unexpected operating costs, including certain extraordinary maintenance or capital projects.

Other Funds could include other funding by the city or town or from other sources.

**Special Awards** are DHCD awards targeted to specific projects. Award programs include funds for emergencies beyond what an LHA can fund, for complying with regulatory requirements, for projects that will save water or energy use, and various other programs the department may run from time to time.

Total Cost is the sum of investigation, design, administration, permitting, and construction costs for a project

**Unrestricted Formula Funding (FF)** is money awarded to the LHA by DHCD under the Formula Funding program other than amounts set aside (restricted) for accessibility improvements or for facilities operated by DMH or DDS.

07/13/2023

Westborough Housing Authority (LHA)

#### Annual Plan

#### Capital Improvement Plan (CIP)

#### **Regional Capital Assistance Team**

Westborough Housing Authority participates in the Regional Capital Assistance Team (RCAT) program and project implementation responsibilities are as follows:

o For projects with construction cost under \$10,000, the LHA has the sole responsibility to initiate, implement and manage the project. RCAT offers technical assistance upon request.

o For projects with construction cost between \$10,000 and \$100,000 the RCAT will have lead responsibility to initiate, implement and manage the project with both DHCD and LHA involvement and oversight throughout the process. For projects in this range, the LHA will work with the RCAT Project Manager who will contact the LHA to initiate projects.

o For projects with construction cost over \$100,000, or projects below that threshold that are complex or have a subsequent phase that exceeds \$100,000 construction cost, DHCD will take the lead and draft a WO or RFS to hire a designer to prepare plans and specs. RCAT will not be involved in the implementation of projects in this range and the LHA will continue to work directly with the DHCD Project Manager and DHCD design staff.

#### **Capital Improvement Plan (CIP)**

Formula Funding and Special DHCD Award Planned Spending - Other funding not included

Cap Hub Project Number	Project Name	Development(s)	Total Cost	Amount Spent Prior to Plan	Remaining Planned for 2023	fy2024 Planned	fy2025	fy2026	fy2027	fy2028
	2008 FF Master CFA	MAYBERRY COURT 667-01	\$1,323	\$1,323	\$0	\$0	\$0	\$0	\$0	\$0
	FF: Asphalt Replacement and Overlay	FORREST LANE 705-01	\$141,364	\$141,364	\$0	\$0	\$0	\$0	\$0	\$0
	ARPA FF: Kitchen Rehab and Replace Hot Water Heater	MAYBERRY COURT 667-01	\$784,864	\$27,706	\$0	\$650,182	\$0	\$0	\$0	\$0
	New Unit Entry Walkway	KEMP HOUSE 689-01	\$12,460	\$0	\$0	\$668	\$11,792	\$0	\$0	\$0
	ARPA FF: Storage Shed Installation - Forrest Lane	FORREST LANE 705-01	\$100,000	\$0	\$0	\$0	\$0	\$0	\$0	\$0
	Site Drainage Improvements	FORREST LANE 705-01	\$181,395	\$0	\$0	\$407	\$172,888	\$0	\$0	\$0
328058	Storage Shed	KEMP HOUSE 689-01	\$5,250	\$0	\$0	\$3,055	\$2,196	\$0	\$0	\$0
	Bathroom modernization	VETERANS 200-01	\$343,116	\$0	\$0	\$0	\$0	\$0	\$148,011	\$195,106
	Replace Door Locks - Mayberry	MAYBERRY COURT 667-01	\$57,475	\$0	\$0	\$0	\$0	\$57,475	\$0	\$0
	LED Exterior Lighting	KEMP HOUSE 689-01	\$11,344	\$0	\$0	\$0	\$11,344	\$0	\$0	\$0

#### **Capital Improvement Plan (CIP)**

#### FUNDS IN ADDITION TO ANNUAL FORMULA FUNDING AWARD

Cap Hub	Project Name	DHCD Special		Special DHC	D Awards			Other	Funding	
Project Number		Award Comment	Emergency Reserve	Compliance Reserve	Sustain- ability	Special Awards	CDBG	СРА	Operating Reserve	Other Funds
		ARPA Formula Funding	\$244,102	\$33,800	\$0	\$0	\$0	\$0	\$0	\$99,228
	Replace Hot Water Heater ARPA FF: Storage	ARPA Formula	\$0	\$0	\$0	\$0	\$0	\$0	\$0	\$100,000
328030	Shed Installation - Forrest Lane	Funding	ŶŬ	ŶŬ	ŲÇ	ΨŪ	ΨŪ	ΨŬ	ŶŬ	<i>\</i>

## Capital Improvement Plan (CIP) Narrative

## **Including Requests to DHCD & Supporting Statements**

#### 1. Request for increased spending flexibility.

DHCD designates a spending target (cap share) and an allowable spending range for each year of the CIP. A Housing Authority may request to shift the cap shares of the first three years in order to increase scheduling flexibility. A CIP utilizing this flexibility is called an Alternate CIP. The total spending over three years and over five years must continue to meet the limits set by DHCD. DHCD will approve an Alternate CIP only with acceptable justification and only if funding is available.

Westborough Housing Authority has submitted an Alternate CIP with the following justification:

• Projected spending on projects currently in bidding or construction exceeds Cap Share in one or more years of the CIP.

We currently have negative \$75k in year 1

#### 2. Request for additional funding.

A Housing Authority may request additional funding from DHCD for projects that qualify as emergencies, required legal compliance upgrades, or sustainability improvements.

Westborough Housing Authority has not requested additional funding.

#### 3. Overall goals of the Housing Authority's CIP

Our goals for the CIP is bring our 705 handicap unit at 705 back online. We also want to improve our electric consumption by replacing hot water heaters at 667-1.

#### 4. Changes from the Housing Authority's previous CIP

Every new CIP differs from the previous CIP because projects have been completed and a new year has been added with new projects. These changes and other significant changes to the content of the CIP are highlighted below:

We added a LED lighting project to our 689 exterior

#### 5. Requirements of previous CIP approval

There were no special conditions attached to the approval of our previous CIP.

#### 6. Quarterly capital reports

Our most recent quarterly capital report (form 80 and 90) was submitted on 01/12/2023.

#### 7. Capital Planning System (CPS) updates

Our CPS facility data has been updated with current condition information, including changes resulting from projects completed in the past year, as of 04/19/2023.

#### 8. Project priorities

All the projects in our CIP are high priority (Priority 1 and 2 projects).

#### 9. High priority deficiencies

We have not been able to include all of our high priority (CPS priority 1 and 2) projects in our CIP:

Please see attached:

#### 10. Accessibility

We are not aware of any accessibility deficiencies in our portfolio.

#### **11. Special needs development**

Westborough Housing Authority has one or more special needs (167 or 689 programs) development. We have completed the service provider input process according to the required procedures detailed in the lease agreement and held an annual meeting with the service provider staff at all special needs developments as of 04/11/2023.

#### 12. Energy and water consumption

Our 12 most recent monthly energy reports are for months 4/2022 to 3/2023.

The following table lists the DHCD thresholds for Per Unit Monthly (PUM) expense for electricity, natural gas, oil, and water use and the developments at the Housing Authority that have expenses in excess of the thresholds, if any.

	Electric PUM > Threshold	Gas PUM > Threshold	Oil PUM > Threshold	Water PUM > Threshold
Threshold PUM:	\$100	\$80	\$50	\$60
	667-01			705-01

(LHA)

We are currently doing a large-scale hot water project to reduce the energy used at the 667-1

We found a toilet running in the 705 vacant unit. Issue has been resolved.

#### **13.** Energy or water saving initiatives

Westborough Housing Authority is not currently pursuing any energy or water-saving audits or grants that could affect CIP project scope, costs or timing of projects.

AP-2024-Westborough Housing Autho-00848 had an energy audit under the Low-Income Energy Affordability Network (LEAN) program on 06/13/2020

#### 14. Vacancy rate

Our unadjusted vacancy rate reported to DHCD is as follows. (The unadjusted vacancy rate captured in these figures is the percentage of ALL housing units that are vacant, including both offline units being used for other purposes and units with DHCD vacancy waivers.) 3% c. 667 (DHCD Goal 2%) 0% c. 200 (DHCD Goal 2%) 8% c. 705 (DHCD Goal 2%)

Westborough Housing Authority will address the excess vacancies in the following manner: We have a waiver for our capital project at the 705.

Units are ready, just waiting for CHAMP to fill them

## **CIP Approval For Westborough Housing Authority for FY 2024**

Formula Funding Capital Improvement Plan (CIP), WorkPlan 5001

#### 8/8/2023

Congratulations! The CIP-2024 submitted by Westborough Housing Authority is approved, subject to the following conditions:

• Please design projects to more resilient standards as needed. Also, consider applying to the LEAN program for the LED lighting project.

• Your LHA participates in the Regional Capital Assistance Team (RCAT) program and project implementation responsibilities are as follows:

- o For projects with construction cost under \$10,000, the LHA has the sole responsibility to initiate, implement and manage the project. RCAT will offer technical assistance upon your request. DHCD recently revised the Small Project Guide to address statutory and policy changes. It is available on the web at http://www.mass.gov/hed/docs/dhcd/ph/small-projects/dhcdsmallprojectsguide.pdf. The Guide contains step-by-step instructions to help you make sure that your projects are done efficiently, cost-effectively and according to applicable statutes, rules and regulations. Please be sure to complete projects in accordance with the requirements and procedures described in the Guide.
- o For projects with construction cost between \$10,000 and \$100,000 the RCAT will have lead responsibility to initiate, implement and manage the project with LHA involvement and oversight throughout the process. If you have projects in this range, you will be working with your RCAT Project Manager who will contact you to initiate your project (s). Please note that DHCD has increased the threshold for independent implementation to \$100,000 construction cost in response to the passage of Chapter 218. Projects with an estimated Construction cost greater than \$25,000 still require soliciting the professional services of an architect or engineer. (See DHCD Small Project guide "When to Hire a Designer" (http://www.mass.gov/hed/docs/dhcd/ph/small-projects/dhcdsmallprojectsguide.pdf ). The RCAT may be able to provide "In House" specifications with an estimated construction cost greater than \$25,000, but requires the approval of DHCD before proceeding.
- For projects with construction cost over \$100,000, or projects below that threshold that are complex or have a subsequent phase that exceeds \$100,000 construction cost, DHCD will take the lead and draft a WO or RFS to hire a designer to prepare plans and specs. At this point, RCAT will not be involved in the implementation of projects in this range and you will continue to work directly with your DHCD Project Manager and DHCD design staff.

There are no projects to be managed independently by the LHA or RCAT.

There are no large or complex projects to be managed by DHCD.

Going forward, if you need to add a project that is not in your approved CIP you will need to submit a revision through CIMS. Instructions for revising your CIP can be found on the CIMS Forms menu.

Details of the Approved CIP can be found at the link to 'Approved & Active CIP Reports' on the CIMS forms page in the CIP Reports section. Projects may utilize funding from multiple sources. The 'Original Approved' report details the proposed funding as submitted by the LHA. Please feel free to call DHCD Project Manager Ali Makke at (617) 573-1178 with any questions.

\*\*'Primary PM' is used to identify the agency responsible for updating a project's budget and schedule. This document was created on 8/8/2023 by Ali Makke, Project Manager Maintenance and Repair Plan

#### Maintenance Objective

The goal of good property maintenance at a public housing authority is to serve the residents by assuring that the homes in which they live are decent, safe, and sanitary.

#### About This Maintenance and Repair Plan

This Maintenance & Repair Plan consists of several subsections describing maintenance systems followed by charts showing typical preventive maintenance, routine maintenance, and unit inspection tasks and schedules. These subsections are:

- a. **Classification and Prioritization of Maintenance Tasks** Defines and prioritizes types of work to be accomplished by maintenance staff and vendors. Explains how the housing authority is expected to respond to work orders (tasks or requests) based on the work order classification.
- b. **Emergency Response System** Defines what constitutes an emergency and how to notify staff of an emergency.
- c. **Normal Maintenance Response System** How to contact the maintenance staff for a non-emergency request.
- d. **Work Order Management** Description of the housing authority's system for managing work orders (tasks and requests).
- e. **Maintenance Plan Narrative & Policy Statement** Self-assessment, basic information, and goals for the coming year, along with a description of the housing authority's maintenance program.
- f. **Preventive Maintenance Schedule** A listing and schedule of tasks designed to keep systems and equipment operating properly, to extend the life these systems and equipment, and to avoid unexpected breakdowns.
- g. **Routine Maintenance Schedule** A listing and schedule of ordinary maintenance tasks such as mopping, mowing, raking, and trash collection required to keep the facilities in good condition.
- h. **Unit Inspections** Scheduling of annual unit inspections.

#### **Classification and Prioritization of Maintenance Tasks**

Maintenance items are tracked as "work orders" and are classified in the following categories. They are prioritized in the order listed. The following classifications and prioritization are required by the Department of Housing and Community Development (DHCD).

- I. **Emergencies** Emergencies are only those conditions which are **immediately threatening** to the life or safety of our residents, staff, or structures.
  - Goal: initiated with 24 to 48 hours.
- II. Vacancy Refurbishment Work necessary to make empty units ready for new tenants.
  - After emergencies, the refurbishment of vacancies for immediate re-occupancy has the highest priority for staff assignments. Everyday a unit is vacant is a day of lost rent.
  - Goal: vacancy work orders are completed within 30 calendar days or if not completed within that timeframe, LHA has a waiver.
- III. **Preventive Maintenance** Work which must be done to **preserve and extend the useful life** of various elements of your physical property and avoid emergency situations.
  - A thorough Preventive Maintenance Program and Schedule that deals with all elements of the physical property is provided later in the document.
  - The Preventive Maintenance Program is reviewed and updated annually and as new systems and facilities are installed.
- IV. Programmed Maintenance Work which is important and is completed to the greatest extent possible within time and budget constraints. Programmed maintenance is grouped and scheduled to make its completion as efficient as possible. Sources of programmed maintenance include:
  - Routine Work includes those tasks that need to be done on a regular basis to keep our physical property in good shape. (Mopping, Mowing, Raking, Trash, etc.)
  - Inspections are the other source of programmed maintenance.
    - o Inspections are visual and operational examinations of parts of our property to determine their condition.
    - o All dwelling units, buildings and sites must be inspected at least annually.
    - Goal: Inspection-generated work orders are completed within 30 calendar days from the date of inspection, OR if cannot be completed within 30 calendar days, are added to the Deferred Maintenance Plan or the Capital Improvement Plan in the case of qualifying capital repairs (unless health/safety issue).
- V. **Requested Maintenance** Work which is requested by residents or others, does not fall into any category above, and should be accomplished as time and funds are available.
  - Requests from residents or others for maintenance work which does not fall into one of the other categories has the lowest priority for staff assignment.
  - Goal: Requested work orders are completed in 14 calendar days from the date of tenant request or if not completed within that timeframe (and not a health or safety issue), the task is added and completed in a timely manner as a part of the Deferred Maintenance Plan and/or CIP.

#### Emergency Request System

For emergency requests call the numbers listed here. Qualifying emergency work requests are listed below.

METHOD	CONTACT INFO.	TIMES
Call Answering Service	508-366-1225	After business hours.
Call LHA at Phone Number	508-366-1225	M-Th 9AM-2PM

List of Emergencies - Emergencies are those conditions which are immediately threatening to the life or safety of our residents, staff, or structures. The following is a list of typical conditions that warrant an emergency response. If there is an emergency condition whether or not enumerated on this list please notify the office or answering service at the numbers listed above. If you have any questions regarding this list or other matters that may constitute an emergency, please contact the Westborough Housing Authority main office.

QUALIFYING EMERGENCY WORK REQUESTS
Fires of any kind (Call 911)
Gas leaks/ Gas odor (Call 911)
No electric power in unit
Electrical hazards, sparking outlets
Broken water pipes, flood
No water/ unsafe water
Sewer or toilet blockage
Roof leak
Lock outs
Door or window lock failure
No heat
No hot water
Snow or ice hazard condition
Dangerous structural defects
Inoperable smoke/CO detectors, beeping or chirping

#### Normal Maintenance Request Process

Make normal (non-emergency) maintenance requests using the following methods:

METHOD	CONTACT INFO.	TIMES
Text Phone Number		
Call Answering Service		
Call Housing Authority Office	508-366-1225	9am - 2pm, Monday thru Thursday
Submit Online at Website		
Email to Following Email		
Other		

Non-emergency calls after hours will be recorded by the Answering Service and submitted to office the next day.

#### Work Order Management

A. DHCD review of this housing authority's operations shows that the authority uses the following system for tracking work orders:

Type of work order system:

Work order classification used:

Emergency	
Vacancy	
Preventative Maintenance	
Routine	
Inspections	
Tenant Requests	

B. We also track deferred maintenance tasks in our work order system.

C. Our work order process includes the following steps:

Step	Description	Checked steps are used by LHA
1	Maintenance Request taken/submitted per the standard procedures listed above for the Emergency Request System and the Normal Maintenance Request Process.	<b>√</b>
2	Maintenance Requests logged into the work system	$\checkmark$
3	Work Orders generated	$\checkmark$
4	Work Orders assigned	$\checkmark$
5	Work Orders tracked	$\checkmark$
6	Work Orders completed/closed out	$\checkmark$
7	Maintenance Reports or Lists generated	$\checkmark$

D. Additional comments by the LHA regarding work order management:

We use PHA Web for work orders, all types.

#### Maintenance Plan Narrative

Following are Westborough Housing Authority's answers to questions posed by DHCD.

A. Narrative Question #1: How would you assess your Maintenance Operations based on feedback you've received from staff, tenants, DHCD's Performance Management Review (PMR) & Agreed Upon Procedures (AUP), and any other sources?

Our Maintenance Operations are excellent. Once again we had no audit findings. The Work Order System is working well and helps us keep track of both incomplete and completed orders.

B. Narrative Question #2: What changes have you made to maintenance operations in the past year?

Our Maintenance Operations are finally back to normal. All work orders continue to be tracked. We have relaxed the mask and protective wear protocol, however, if requested, we still wear them. 100% inspections were done and all findings have been completed.

C. Narrative Question #3: What are your maintenance goals for this coming year?

Having set a standard of excellence, we will strive to stay at that level into the future. We take pride in our work, and we will continue to complete all work orders within the set timelines established by DHCD.

D. Maintenance Budget Summary

The budget numbers shown below are for the consolidated budget only. They do not include values from supplemental budgets, if any.

	Total Regular Maintenance Budget	Extraordinary Maintenance Budget
Last Fiscal Year Budget	\$192,601.00	\$59,400.00
Last Fiscal Year Actual Spending	\$230,239.00	\$41,971.00
Current Fiscal Year Budget	\$213,300.00	\$29,400.00

#### E. Unit Turnover Summary

# Turnovers Last Fiscal Year	17
Average time from date vacated to	
make Unit "Maintenance Ready"	32 days
Average time from date vacated to	
lease up of unit	62 days

#### Attachments

These items have been prepared by the Westborough Housing Authority and appear on the following pages:

<u>Preventive Maintenance Schedule</u> - a table of preventive maintenance items showing specific tasks, who is responsible (staff or vendor), and the month(s) they are scheduled

<u>Deferred Maintenance Schedule</u> - a table of maintenance items which have been deferred due to lack of resources.

## Preventive Maintenance Tasks

Building Components	Frequency	Jan	Feb	Mar	Apr	May	Jun	July	Aug	Sept	Oct	Nov	Dec
Tenant Unit Inspections	Annually		Х	Х	Х								
Hot Water Tanks/drain residue & deposits	Annually		Х	Х	Х								
Electrical Panels(basement)/visible defects	Bi-Annual		Х						Х				
Inspect Building Common Areas/Windows	Quarterly	Х			Х			Х			Х		
Fire Extinguishers/outside contractor	Annual									X			
Roofs/from ground level	Annual						X						
Gutters/clean & check structual condition	Bi-Annual				Х						Х		
Pest Control/spray for ants and bee hives	As Necessary					Х	Х	Х	х				
Replace flags/order flags/as needed	Quarterly	Х			Х			Х			Х		
Emergency lights/Test	Quarterly		Х			Х			Х			Х	
Lube & tighten exterior door hardware	Quarterly	Х			Х			Х			Х		
Landscaping	Seasonal												
Prune trees/Trim bushes	Monthly				Х	Х	Х	Х	Х	Х			
Cut Grass	Weekly				Х	Х	Х	Х	Х	Х	X		
Lawn equipment/tune-up & storage	Bi-Annual				Х								Х
Winter equipment/tune-up & storage	Bi-Annual					Х						Х	
Grounds													
Walkways and landings clear of debris and													
trip hazards	Daily												
Exterior lighting	Monthly	Х	Х	Х	Х	Х	X	Х	Х	Х	Х	Х	
Grounds & Dumpster area clean and safe	Daily												
Turn off/on all exterior water spickets	Annual					Х					Х		
Vehicles													
Tune-Up	Bi-Annual					x						X	
Check Tire Pressure	As Necessary												
Check Oil	Quarterly		X			Х			х			Х	
Lights and Turn Signals	Weekly												
Oil Change	Tri-Annual				Х				Х				Х
MA Inspection Sticker	Annual					Х							

#### Westborough Housing Authority Deferred Maintenance Plan:

Deferred Maintenance is maintenance, upgrades, or repairs that are deferred to a future budget cycle or postponed for some other reason. The purpose of a Deferred Maintenance Plan is to ensure that an identified deficiency is not overlooked when that deficiency cannot be addressed immediately.

Deferred Maintenance should not be confused with Capital Improvement Projects (CIP). Large projects that will fall under our "Formula Funding" are still added to our CIP project list.

Items are added to our Deferred Maintenance List when an existing work order needs to be deferred.

Some of the reasons we defer a deficiency are:

#### 1. Items Best Completed When Unit is Vacant

- Anything noticed during an inspection that can and should wait until the unit is vacant would be added to our Deferred Maintenance Plan and then completed when the unit becomes vacant.
- 2. Items that cannot be completed because of the season.
  - Example: Landscaping, Exterior painting. These would be added to our Deferred Maintenance Plan and completed when the season permits.

#### 3. Lack of Funding

• During annual inspection, it was noticed that the common areas needed to be repainted. Because of a severe winter, the operating budget does not have sufficient funds to complete all the necessary painting at this time. The work order is moved to the "Deferred Maintenance Plan". It will be completed as the operating budget permits.

#### 4. Efficiency – Items can be grouped together by location, task or trade

• Example: A contractor is required for several work orders, they are deferred and scheduled to be completed all at once.

#### 5. Vacancy Crisis

• When the housing authority experiences an unusually high vacancy count, low priority work orders will be moved to the deferred list to allow vacancies to be turned over.

#### 6. Organizational and Upkeep Tasks

• Any tasks that occur infrequently enough that they don't fall under the category of routine work orders. Painting offices or common areas, etc. Any tasks that occur infrequently enough that they don't fall under the category of routine work orders.

Deferred Maintenance plan will include the following information for each item:

Work Order Number, Date Added, Item Description, Site location or Unit Number, Reason Deferred, Materials needed, Target Completion Date, Closed date, and Other Comments.

The Deferred Maintenance List will be reviewed and prioritized weekly.

### Westborough Housing Authority Deferred Work Order Report

Filter Criteria Includes: 1) Project: All Projects, 2) Deferred Type: All Types, 3) Deferred Note: N/A, 4) Completed: From 1/1/2021

Work Order Number	<b>Completed Date/Time</b>	Deferred Note	Deferred Type
1616	3/1/2021 10:55 AM	Capital Project	Capital Improvement Plan

**End of Report** 

#### Annual Plan 2024 Annual Operating Budget

#### **Operating Budget**

The tables on the following pages show the approved budget and actual income and spending per budget account (row) for the fiscal year ending 09/30/2022. It also shows the approved budget for the current year (2023) if there is one, and the percent change from last year's spending to this year's approved budget. The final column shows the current approved amount for each account divided by the number of housing units and by 12 months to show the amount per unit per month (PUM). The chart does not show a draft budget for the coming fiscal year as that will typically be developed in the final month of the fiscal year.

The budget format and accounts are mandated by the Department of Housing and Community Development (DHCD). For a better understanding of the accounts and discussion of special situations see the notes following the budget tables and the "Definitions of Accounts" at the end of this section.

The LHA maintains a consolidated budget (400-1) for all state-aided 667 (Elderly), 200 (family), and 705 (scattered site family) developments owned by the LHA. It does not maintain separate budgets for each development.

#### **Operating Reserve**

The LHA's operating reserve is the amount of funds that an LHA sets aside to sustain itself during lean years, or to remedy urgent health and safety concern or address deferred maintenance items. In addition, while DHCD approves a fixed non-utility operating budget level for every LHA (called the Allowable Non-Utility Expense Level, or ANUEL), LHAs can propose a budget that exceeds that level, with the additional cost to be funded from the Operating Reserve, as long as the reserve will still remain above the minimum threshold set by DHCD.

DHCD defines a full (100%) Operating Reserve (OR) amount to be equal to one-half of the previous year's operating expenses and requires LHAs to maintain a minimum OR of 35% of this amount to cover any unplanned but urgent needs that may arise during the year and that can't be funded by the operating budget. If the reserve is between 20% and 35% of the full level, the LHA must obtain prior written approval from DHCD to spend reserve funds, unless the expense is to resolve a health and safety issue. If the reserve is below the 20% level, the LHA can only spend OR funds on health and safety issues. In both cases, the LHA should address the health and safety issue immediately but must retroactively inform DHCD and obtain its approval.

The Westborough Housing Authority operating reserve at the end of fiscal year 2022 was \$152,579.00, which is 46% of the full reserve amount defined above.

#### Annual Plan 2024 Annual Operating Budget

	Consolidated Budget (400-1) for all state-aided 667 (Elderly), 200 (family), and 705 (scattered site family) developments owned by Westborough Housing Authority.							
REVENUE								
						2023		
		2022	2022 Actual	2023	% Change	Dollars		
		Approved	Amounts	Approved	from 2022	Budgeted		
Account		Revenue	Received	Revenue	Actual to	per Unit per		
Number	Account Class	Budget		Budget	2023 Budget	 Month		
3110	Shelter Rent - Tenants	\$492,000.00	\$512,299.00	\$499,860.00	-2.4%	\$408.38		
3111	Shelter Rent - Tenants -	\$0.00	\$0.00	\$0.00	0%	\$0.00		
	Fraud/Retroactive							
3115	Shelter Rent - Federal Section 8	\$0.00	\$0.00	\$0.00	0%	\$0.00		
3190	Nondwelling Rentals	\$0.00	\$0.00	\$0.00	0%	\$0.00		
3400	Administrative Fee - MRVP	\$0.00	\$0.00	\$0.00	0%	\$0.00		
3610	Interest on Investments - Unrestricted	\$200.00	\$1,557.00	\$1,200.00	-22.9%	\$0.98		
3611	Interest on Investments - Restricted	\$0.00	\$0.00	\$0.00	0%	\$0.00		
3690	Other Revenue	\$550.00	\$693.00	\$550.00	-20.6%	\$0.45		
3691	Other Revenue - Retained	\$7,500.00	\$22,505.00	\$5,500.00	-75.6%	\$4.49		
3692	Other Revenue - Operating Reserves	\$0.00	\$0.00	\$0.00	0%	\$0.00		
3693	Other Revenue - Energy Net Meter	\$7,500.00	\$20,005.00	\$5,500.00	-72.5%	\$4.49		
3801	Operating Subsidy - DHCD (4001)	\$102,568.00	\$55,129.00	\$142,815.00	159.1%	\$116.68		
3802	Operating Subsidy - MRVP Landlords	\$0.00	\$0.00	\$0.00	0%	\$0.00		
3803	Restricted Grants Received	\$0.00	\$0.00	\$0.00	0%	\$0.00		
3920	Gain/Loss From Sale/Disp. of Prop.	\$0.00	\$0.00	\$0.00	0%	\$0.00		
3000	TOTAL REVENUE	\$610,318.00	\$612,188.00	\$655,425.00	7.1%	\$535.48		

Г

#### Annual Plan 2024 Annual Operating Budget

	Consolidated Budget (400-1) for a				ttered site family	v) developments
		owned by Wes	tborough Housin	g Authority.		
EXPENSES Account Number		2022 Approved Expense Budget	2022 Actual Amounts Spent	2023 Approved Expense Budget	% Change from 2022 Actual to 2023 Budget.	2023 Dollars Budgeted per Unit per Month
4110 4120	Administrative Salaries Compensated Absences	\$84,324.00 \$0.00				-
4130 4140	Legal Members Compensation	\$0.00 \$1,500.00				
4150 4170	Travel & Related Expenses Accounting Services	\$3,753.00 \$15,000.00	\$1,032.00	\$4,557.00	341.6%	\$3.72
4171	Audit Costs	\$0.00	\$0.00	\$0.00	0%	\$0.00
4180 4190	Penalties & Interest Administrative Other	\$0.00 \$26,749.00	\$31,371.00	\$29,608.00	-5.6%	\$24.19
4191 4100	Tenant Organization TOTAL ADMINISTRATION	\$0.00 \$131,326.00	\$125,396.00	\$142,480.00	13.6%	\$116.41
4310 4320	Water Electricity	\$35,800.00 \$89,490.00				
4330 4340	Gas Fuel	\$12,126.00 \$0.00				
4360	Net Meter Utility Debit/Energy Conservation	\$0.00	\$40,011.00	\$0.00	-100%	\$0.00
4390 4391	Other Solar Operator Costs	\$1,500.00 \$45,000.00				
4392	Net Meter Utility Credit (Negative Amount)	\$-45,000.00				
4300	TOTAL UTILITIES	\$138,916.00	\$125,781.00	\$146,930.00	16.8%	\$120.04

#### Annual Plan 2024 Annual Operating Budget

	Consolidated Budget (400-1) for a	-			ttered site family	) developments
EXPENSES	5	owned by Wes	stborough Housin	g Authority.		
		2022 Approved	2022 Actual Amounts	2023 Approved	% Change from 2022	2023 Dollars Budgeted per
Account		Expense	Spent	Expense	Actual to	Unit per
Number	Account Class	Budget		Budget	2023 Budget	Month
4410	Maintenance Labor	\$112,786.00	\$105,795.00	\$115,533.00	9.2%	\$94.39
4420	Materials & Supplies	\$23,270.00	\$34,027.00	\$27,767.00	-18.4%	\$22.69
4430	Contract Costs	\$56,545.00	\$90,417.00	\$70,000.00	-22.6%	\$57.19
4400	TOTAL MAINTENANCE	\$192,601.00	\$230,239.00	\$213,300.00	-7.4%	\$174.20
4510	Insurance	\$30,450.00	\$22,091.00	\$30,420.00	37.7%	\$24.8
4520	Payment in Lieu of Taxes	\$4,566.00	\$4,438.00	\$4,600.00	3.7%	\$3.7
4540	Employee Benefits	\$104,959.00	\$98,604.00	\$112,195.00	13.8%	\$91.6
4541	Employee Benefits - GASB 45	\$0.00	\$8,644.00	\$0.00	-100%	\$0.0
4542	Pension Expense - GASB 68	\$0.00	\$0.00	\$0.00	0%	\$0.00
4570	Collection Loss	\$1,000.00	\$4,725.00	\$0.00	-100%	\$0.0
4571	Collection Loss - Fraud/Retroactive	\$0.00	\$0.00	\$0.00	0%	\$0.0
4580	Interest Expense	\$0.00	\$0.00	\$0.00	0%	\$0.0
4590	Other General Expense	\$0.00	\$0.00	\$0.00	0%	\$0.0
4500	TOTAL GENERAL EXPENSES	\$140,975.00	\$138,502.00	\$147,215.00	6.3%	\$120.2
4610	Extraordinary Maintenance	\$59,400.00	\$41,971.00	\$29,400.00	-30%	\$24.02
4611	Equipment Purchases - Non	\$12,000.00	\$10,259.00	\$8,000.00	-22%	\$6.54
	Capitalized	¢0.00	ćo oo	¢0.00	00/	ćo o
4612	Restricted Reserve Expenditures	\$0.00	\$0.00			-
4715	Housing Assistance Payments	\$0.00	\$0.00		0%	-
4801	Depreciation Expense	\$0.00				-
4600	TOTAL OTHER EXPENSES	\$71,400.00	\$207,056.00			-
4000	TOTAL EXPENSES	\$675,218.00	\$826,974.00	\$687,325.00	-16.9%	\$561.54

	Consolidated Budget (400-1) for all state-aided 667 (Elderly), 200 (family), and 705 (scattered site family) developments								
	owned by Westborough Housing Authority.								
SUMMARY									
Account	A securit Class	2022 Approved	2022 Actual Amounts	2023 Approved	% Change from 2022 Actual to	2023 Dollars Budgeted per Unit per			
Number	Account Class	Budget		Budget	2023 Budget	Month			
3000	TOTAL REVENUE	\$610,318.00	\$612,188.00	\$655,425.00	7.1%	\$535.48			
4000	TOTAL EXPENSES	\$675,218.00	\$826,974.00	\$687,325.00	-16.9%	\$561.54			
2700	NET INCOME (DEFICIT)	\$-64,900.00	\$-214,786.00	\$-31,900.00	-85.1%	\$-26.06			
7520	Replacements of Equip Capitalized	\$41,850.00	\$41,800.00	\$0.00	-100%	\$0.00			
7540	Betterments & Additions - Capitalized	\$0.00	\$0.00	\$0.00	0%	\$0.00			
7500	TOTAL NONOPERATING EXPENDITURES	\$41,850.00	\$41,800.00	\$0.00	-100%	\$0.00			
7600	EXCESS REVENUE OVER EXPENSES	\$-106,750.00	\$-256,586.00	\$-31,900.00	-87.6%	\$-26.06			

#### **Explanation of Budget Accounts**

The following explains how each of the line items is to be prepared.

<u>3110:</u> Shelter Rent: The shelter rent projection should be based on the current rent roll plus anticipated changes expected from annual rent re-determinations or as a result of regulatory amendments.

<u>3111: Shelter Rent – Tenants - Fraud/Retroactive</u>: This account should be used for the reporting of total rent receipts from residents due to unreported income. These are often called fraud or retroactive balances. In cases where deficit LHAs discover, pursue cases, and have entered into a written fraud/retroactive repayment agreement with a present or former tenant who did not report income, the LHA will be allowed to retain two-thirds of the funds recovered. One third of the total dollar amount recovered should be included in the LHA's quarterly or year-end Operating Statement as Shelter Rent, account #3111, and two-thirds of this total dollar amount should be included in Other Revenue-Retained, account #3691.

<u>3115:</u> Shelter Rent - Section 8: This account applies only to those developments receiving support through the federal government's Housing and Urban Development (HUD) Section 8 New Construction and/or Substantial Rehab Programs.

<u>3190: Non-Dwelling Rental:</u> This account should be credited with the rents, other than tenants rents reported in line 3110 and 3115, including charges for utilities and equipment, billed to lessees of non-dwelling facilities as well as apartments rented for non-dwelling purposes, such as social service programs.

<u>3400: Administrative Fee- MRVP/AHVP</u>: This account should be credited with Administrative Fees to be received for the MRVP/AHVP Program. The MRVP/AHVP administrative fee is \$50.00 per unit per month, as of July 1, 2020.

<u>3610:</u> Interest on Investments – Unrestricted: This account should be credited with interest earned on unrestricted administrative fund investments.

<u>3611:</u> Interest on Investments – Restricted: This account should be credited with interest earned on restricted administrative fund investments. For example, an LHA may receive a grant whose use is restricted to a specific purpose, and the interest income earned on that grant may also be restricted to the same purpose.

<u>3690:</u> Other Operating Revenues: This account should be credited with income from the operation of the project that cannot be otherwise classified. Income credits to this account include, but are not limited to, penalties for delinquent payments, rental of equipment, charges for use of community space, charges to other projects or programs for the use of central office management and maintenance space, commissions and profits from vending machines, including washing machines, and certain charges to residents for additional services, materials, and/or repairs of damage caused by neglect or abuse in accordance with the Department's regulations on lease provisions.

<u>3691: Other Revenue – Retained</u>: This account should be credited with certain miscellaneous revenue to be <u>retained</u> by the LHA, and which is not used to reduce the amount of operating subsidy the LHA is due. The most common examples for this account is receipts for the rental of roof antennas to cell phone providers and net meter credits earned on electricity bills from Net Meter Power Purchase Agreements (PPA's). Generally, surplus LHAs may retain 100% of these savings and deficit LHAs may retain 25% of the savings, with

the 75% balance used to offset its need for operating subsidy. However, for the period 7/1/16 through 6/30/20, all deficit LHAs may keep 100% of the net meter credit savings, while they can keep 50% effective 7/1/2020.

<u>3692: Other Revenue - Operating Reserves:</u> This account should be credited with funds that LHAs plan to utilize from their operating reserve accounts in excess of the Allowable Non-Utility Expense Level (ANUEL). To be approvable, LHA must maintain the DHCD prescribed operating reserve minimum level after deducting the amount budgeted. The only exception to this is when the expenses are for health and safety issues.

<u>3693: Other Revenue – Net Meter:</u> This account should normally be credited with 75% of the total net meter credit savings realized by a deficit LHA, while surplus LHAs with net meter credit savings would enter \$0 here. Savings are calculated as the value of the net meter credits appearing on the LHA's electric bills (or, in some cases, paid in cash to the LHA by their utility company), minus the cost of the payments made to the solar power developer under their Power Purchase Agreement (PPA). Deficit LHAs normally may retain 25% of the savings. That amount should be included as Other Revenue – Retained on line #3691. However, please note that for the period 7/1/16 through 6/30/20 all LHAs may retain 100% of their total net meter credit savings, and should report those savings as Other Revenue – Retained on line #3691. LHAs can keep 50% of savings effective 7/1/2020.

<u>3801:</u> Operating Subsidy – DHCD (400-1): This account represents all state-funded operating subsidy to be received and or to be earned for the fiscal year. At the end of each fiscal year, this account will be adjusted in the operating statement to equal the actual subsidy earned by the LHA.

#### <u>3802: Operating Subsidy – MRVP/AHVP Landlords:</u>

The credit balance in this account represents the anticipated total receipts from DHCD during the fiscal year for housing assistance payments to landlords. At the end of each fiscal year this account will be adjusted to equal the actual subsidy earned.

<u>3920:</u> Gain/Loss from Sale or Disposition of Property (Capitalized or Non-Capitalized): The debit or credit balance of this account represents the following items: a) Cash proceeds from the sale of property that was either: 1) non-capitalized; or 2) capitalized and has been fully depreciated, and b) Realized gain or loss from the sale or disposition of capitalized properly that has not been fully depreciated.

<u>4110:</u> Administrative Salaries: This account should be charged with the gross salaries of LHA personnel engaged in administrative duties and in the supervision, planning, and direction of maintenance activities and operating services during the operations period. It should include the salaries of the executive director, assistant executive director, accountants, accounting clerks, clerks, secretaries, project managers, management aides, purchasing agents, engineers, draftsmen, maintenance superintendents, and all other employees assigned to administrative duties.

<u>4120: Compensated Absences:</u> The debit balance in this account represents the actual cost incurred during the fiscal year for vacation, paid holidays, vested sick leave and earned compensatory time. This account includes both the direct compensated absences cost and associated employer payroll expenses (employment taxes, pension cost, etc.).

<u>4130: Legal Expense:</u> This account should be charged with retainers and fees paid to attorneys for legal services relating to the operation of the projects.

<u>4140: Compensation to Authority Members:</u> A local authority may compensate its members for performance of their duties and such other services as they may render to the authority in connection with its Chapter 200 development(s). Compensation for any other program is not authorized. Because of this, LHAs must base such compensation only on the actual rent receipts for these developments plus a prorated share of other operating receipts of funds on a per unit basis. The precise amount that members may be compensated is defined by statute to a maximum of \$40 per member per day, and \$50 for the chairperson per day. The total of all compensation to all board members is not to exceed two percent (2%) of actual gross income of Chapter 200 developments in any given year, consistent with the approved budget amount. In no case shall the payment of compensation exceed \$12,500 annually for the chairperson, or \$10,000 for any member other than the chairperson. Please note the statute requires the member to perform housing authority business in order to receive compensation.

<u>4150:</u> Travel and Related Expense: Legitimate travel expenses incurred by board members and staff in the discharge of their duties for any **state-aided program** are reimbursable from this account, as consistent with Department policy.

<u>4170: Contractual Accounting Services:</u> Fees for accounting services that are provided routinely and are contracted for on an annual basis. Only accounting services performed on a contractual basis (fee accountant) should be included in this item. Full or part-time LHA accounting staff that provides routine accounting services should be included in Account 4110, Administrative Salaries.

<u>4171:</u> Audit Costs: This account includes the state program's prorated share of audit fees paid to an Independent Public Accountant (IPA). The procurement of an IPA is necessary to satisfy the Federal Government's audit requirements. Costs for these services should be shared with all state and federal programs of LHA. Audit costs are to be absorbed within the ANUEL. The new Agreed Upon procedures (AUP) audit costs for state-assisted public housing programs should also be included in this account.

<u>4180:</u> <u>Penalties and Interest:</u> Any expenses incurred from penalties, fees, and interest paid on delinquent accounts shall be included in this line item.

<u>4190: Administrative Other</u>: This account is provided for recording the cost of administrative items for which no specific amount is prescribed in this 4100 group of accounts. It includes, but is not limited to, the cost of such items as: reports and accounting forms; stationery and other office supplies; postage; telephone services; messenger service; rental of office space; advertising for bids; publications; membership dues; collection agency & court costs, training costs; management fees, and fiscal agent fees.

<u>4191: Tenant Organization: LTO Funding by the LHA</u>. Upon request the LHA shall fund all LTOs in a city or town at the annual rate of \$6.00 per state-aided public housing unit occupied or available for occupancy by residents represented by such LTO(s) or an annual total of \$500.00 prorated among all such LTO(s), whichever is more. For more information on the creation and funding of LTOs see 760 CMR 6.09.

Authorities which operate computer learning centers, which are funded by the state consolidated budget or by other sources (which are typically recorded in line #3691 as "Other Revenue Retained", should budget the cost of the centers on this line.

<u>4310: Water:</u> This account should be charged with the cost of water and sewer charges purchased for all purposes.

<u>4320: Electricity</u>: This account should be charged with the total cost of electricity purchased for all purposes. Many LHAs have entered into Net Meter Credit Power Purchase Agreements (PPA's). In these deals, an LHA executes a contract with a solar power developer who constructs and owns an off- site solar electricitygenerating site. In exchange for contracting to purchase a percentage of the solar power produced, the LHA receives a credit on its utility electric bill for each KWH purchased or in some cases receives a direct cash payment from their utility company. Please ensure that the amount charged to this account is the total cost of electricity BEFORE any reductions due to the receipt of net meter credits.

<u>4330: Gas:</u> This account should be charged with the cost of gas (natural, artificial, or liquefied) purchased for all purposes.

<u>4340:</u> Fuel: This account should be charged with the cost of coal, fuel oil, steam purchased, and any other fuels (except electricity and gas) used in connection with Local Housing Authority operation of plants for the heating of space or water supplied to tenants as a part of rent.

<u>4360: Net Meter Utility Debit/Energy Conservation:</u> This account is to be charged with costs incurred for energy conservation measures.

<u>4390:</u> Other Utilities: This account should be charged with the cost of utilities which are not provided for in accounts 4310 through 4360. In addition, for all quarterly or year-end operating statements 9/30/20 or later, and all budgets 6/30/21 or later, please use this line to record the total net meter credits earned as reported in Line 4392, MINUS the Solar Operator Costs reported in Line 4391, with the result expressed as a positive number. For example, if you reported -\$20,000 in Net Meter Utility Credits in Line 4392 and \$15,000 in Solar Operator Costs in Line 4391, you would subtract the \$15,000 reported on Line 4391 from the -\$20,000 reported on Line 4392, and post the remainder of \$5,000 on Line 4360, as a positive number. This number essentially represents the "net" savings the LHA earned from its net meter credit contract.

<u>4391: Solar Operator Costs:</u> Many LHAs have entered into Net Meter Credit Power Purchase Agreements (PPA's). In these deals, an LHA executes a contract with a solar power developer who constructs and owns an off-site solar electricity-generating site. The LHA makes regular (usually monthly) payments to the developer for its contracted share of the solar electricity produced by the site. Those payments should be entered in this account.

<u>4392: Net Meter Utility Credit (Negative Amount):</u> As noted in account #4391 above, many LHAs have executed Net Meter Credit Power Purchase Agreements (PPA's). In exchange for contracting to purchase a percentage of the solar power produced, the LHA receives a credit on its utility electric bill for each KWH purchased from the developer, which reduces the balance on its electric bill, or, in some cases, the credits are paid in cash to the LHA by the utility company. The total gross amount of the net meter credits that appear on the LHA's utility bills should be carried in this account and entered as a negative number. In cases where credits are paid in cash to the Host LHA, the net balance after paying out the amounts due the participating housing authorities, should also be carried in this account and entered as a negative number.

<u>4410:</u> Maintenance Labor: This account should be charged with the gross salaries and wages, or applicable portions thereof, for LHA personnel engaged in the routine maintenance of the project.

<u>4420:</u> <u>Materials & Supplies</u>: This account should be charged with the cost of materials, supplies, and expendable equipment used in connection with the routine maintenance of the project. This includes the operation and maintenance of automotive and other movable equipment, and the cost of materials, supplies, and expendable equipment used in connection with operating services such as janitorial services, elevator services, extermination of rodents and household pests, and rubbish and garbage collection.

<u>4430: Contract Costs:</u> This account should be charged with contract costs (i.e. the cost of services for labor, materials, and supplies furnished by a firm or by persons other than Local Authority employees) incurred in connection with the routine maintenance of the project, including the maintenance of automotive and other movable equipment. This account should also be charged with contract costs incurred in connection with such operating services as janitorial services, fire alarm and elevator service, extermination of rodents and household pests, rubbish and garbage collection, snow removal, landscape services, oil burner maintenance, etc.

<u>4510:</u> Insurance: Includes the total amount of premiums charged all forms of insurance. Fire and extended coverage, crime, and general liability are handled by DHCD on a statewide basis. All other necessary insurance policies include: Workers' Compensation, boiler, vehicle liability and owner, etc.

#### 4520: Payments in Lieu of Taxes:

This account should be charged with all payments in lieu of taxes accruing to a municipality or other local taxing body.

<u>4540:</u> Employee Benefits: This account should be charged with local housing authority contributions to employee benefit plans such as pension, retirement, and health and welfare plans. It should also be charged with administrative expenses paid to the State or other public agencies in connection with a retirement plan, if such payment is required by State Law, and with Trustee's fees paid in connection with a private retirement plan, if such payment is required under the retirement plan contract.

Employee benefits are based upon a given percentage of the total payroll; therefore, the total amount approved in this account will be based on the approved budgeted salaries representing the state's fair share.

<u>4541: Employee Benefits - GASB 45: This line covers "</u>Other Post-Employment Benefits" (OPEB). Of the total benefits offered by employers to attract and retain qualified employees, some benefits, including salaries and active-employee healthcare are taken while the employees are in active service, whereas other benefits, including post-employment healthcare and other OPEB are taken after the employees' services have ended. Nevertheless, both types of benefits constitute compensation for employee services. In accordance with required accounting practices, this amount is not projected in the budget (and is therefore blank) but the estimated future costs of this item is carried in the operating statement.

<u>4542: Pension Expense – GASB 68:</u> The primary objective of GASB 68 Statement is to improve accounting and financial reporting for pension costs. It also improves information provided by state and local governmental employers about financial support for pensions that is provided by other entities. As with account 4541 above, in accordance with required accounting practices, this amount is not projected in the budget (and is therefore blank) but the estimated future costs of this item is carried in the operating statement.

<u>4570:</u> Collection Loss: The balance in this account represents the estimated expense to cover unexpected losses for tenant rents. Note: Do not include losses from fraud/retroactive balances here. Report them in Account 4571 – Collection Loss – Fraud/Retroactive.

<u>4571: Collection Loss – Fraud/Retroactive:</u> The balance in this account represents the estimated expense to cover unexpected losses for tenant rents due to unreported income, i.e. fraud/retroactive balances.

<u>4580:</u> Interest Expense: The debit balance in this account represents the interest expense paid and accrued on loans and notes payable. This debt can be from operating borrowings or capital borrowings.

<u>4590:</u> Other General Expense: This account represents the cost of all items of general expenses for which no specific account is prescribed in the general group of accounts.

<u>4610:</u> Extraordinary Maintenance – Non-Capitalized: This account should be debited with all *costs* (labor, materials and supplies, expendable equipment (such as many tools or routine repair parts), and contract work) of repairs, replacements (but not replacements of non-expendable equipment), and rehabilitation of such a substantial nature that the work is clearly not a part of the routine maintenance and operating program. The items charged to this account should not increase the useful life or value of the asset being repaired. These items are not capitalized and are not added as an increase to fixed assets at the time of completion. Nor are these items depreciated. An example of this would be scheduled repainting of apartments.

<u>4611: Equipment Purchases – Non-Capitalized:</u> This account should be debited with the costs of equipment that does not meet the LHA's criteria for capitalization. Because these items are being expended when paid, they should not be categorized as a fixed asset and therefore will not be depreciated. These items include stoves, refrigerators, small tools, most computers and software, etc.

The budget is a planning tool and as our portfolio ages it is essential that LHAs evaluate their properties annually and plan for extraordinary maintenance. To that end DHCD very strongly recommends that for all 400-1 operating budgets, depending on the age of the portfolio and condition, LHAs spend between \$100 and \$500 a year per unit in Extraordinary Maintenance, Equipment Purchases, Replacement of Equipment, and Betterments & Additions to ensure that the aging public housing stock is preserved.

<u>4715:</u> Housing Assistance Payments: This account should be debited with all housing assistance payments paid to landlords for the MRVP program on a monthly basis.

<u>4801: Depreciation Expense:</u> This account should be debited with annual fixed asset depreciation expenses as determined by the LHA's capitalization policy.

<u>7520: Replacement of Equipment – Capitalized:</u> This account should be debited with the acquisition cost (only the net cash amount) of non-expendable equipment purchased as a replacement of equipment of substantially the same kind. These items, such as vehicles, computers, or furniture, meet the LHA's criteria for capitalization and will also be added to fixed assets and therefore depreciated over the useful life.

<u>7540: Betterments & Additions – Capitalized:</u> This account should be debited with the acquisition cost (only the net cash amount) of non-expendable equipment and major non-routine repairs that are classified as a betterment or addition. These items meet the LHA's criteria for capitalization and will also be added to fixed

assets and therefore depreciated over the useful life of the asset. Examples are: major roof replacement, structural repairs such as siding, or major paving work.

In accordance with GAAP accounting, inventory purchases (Replacement of Equipment and Betterments & Additions) are distinguished between capitalized and non-capitalized items. Any inventory or equipment purchase greater than \$5,000 is required by DHCD to be capitalized, inventoried and depreciated. Any inventory or equipment purchase costing \$1,000 to \$4,999 should be inventoried by LHA staff for control purposes only but is not subject to capitalization or depreciation, it is, however, required to be expensed when the items are paid for. An LHA's inventory listing should include both capitalized and non-capitalized items of \$1,000 and more, as well as all refrigerators and stoves of any value. All items that appear on the inventory listing should be tagged with a unique identification number, and all refrigerators and stoves (regardless of value) should be tagged. LHAs may adopt a capitalization policy that capitalizes inventory purchases at a lesser amount than the \$5,000 requirement (i.e. \$1,000 - \$4,999); however, no capitalization policy can have an amount higher than \$5,000. Any inventory or equipment purchases costing \$0 to \$999 are to be expensed when paid for.

#### Narrative Responses to the Performance Management Review (PMR) Findings

The Performance Management Review conducted by the Department of Housing and Community Development (DHCD) for the 2022 LHA fiscal year resulted in the following ratings. Criteria which received a 'Corrective Action' rating show both a reason for the rating and a response by the LHA. The reason indicates Westborough Housing Authority's understanding of why they received the rating, while the responses describe their goals and the means by which they will meet or improve upon the performance-based assessment standards established by DHCD in the PMR. When the PMR rating is 'Operational Guidance', the LHA may have responded, but was not required to.

#### Category: Management

Criterion: Occupancy Rate - the percentage of units that are occupied on monthly report. Rating: No Findings

Criterion: Tenant Accounts Receivable (TAR) - the percentage of uncollected rent and related charges owed by tenants to the local housing authority (LHA), out of the total amount of rent and related costs charged to tenants.

Rating: Operational Guidance

Reason: A few tenants received rent assistance from SHERA. The last payment received was March 2022. There were instructions from SHERA that no legal action could be taken for 6 months after the last payment, bringing us to November 1, 2022.

Response: On November 1, 2022 the tenants received 14 day quit notices and have since worked out court ordered repayment agreements with the Housing Authority to pay back the arrearages.

Criterion: Certifications and Reporting Submissions - timely submission of statements and certifications Rating: No Findings

Rating: No Findings

Criterion: Completion of mandatory online board member training

**Rating: No Findings** 

Criterion: Annual Plan Submitted - Annual Plan (AP) submitted on time

**Rating: No Findings** 

Criterion: Staff completed relevant certifications or trainings Rating:

### **Category: Financial**

Criterion: Adjusted Net Income - a measure of overspending or underspending.

Rating: No Findings

Criterion: Current Operating Reserve as a percentage of total maximum reserve level. Rating: No Findings

### **Category: Capital Planning**

8/10/2023

Criterion: Timely spending of capital funds awarded under the Formula Funding program Rating: Operational Guidance

Reason: The Housing Authority has had Capital Funds tied up in a Hot Water Heater project at Mayberry Court for over 3 years. Unfortunately, due to the pandemic, the necessary electrical parts will not be available until May 2023. Once received, all the Capital Funds will be spent.

Response: We are waiting for parts to come in so we can proceed with the Hot Water Heater Project at Mayberry Court. Originally the project was planned to be completed in October 2022. This project has taken up most of the Capital Funds.

#### **Category: CHAMP**

Criterion: Paper applications are available, received and entered into CHAMP Rating:

Criterion: Vacancies are recorded correctly and occupied using CHAMP Rating:

### **Category: Facility Management - Inspection Standards and Practices**

Criterion: 100% of units inspected during FYE under review Rating:

Criterion: Unit inspection reports create, track, and report work orders for inspection repairs, and inspection WOs completed within 30 days or add to DM / CIP Rating:

Criterion: Unit inspection reports accurately reflect necessary repairs Rating:

#### **Category: Facility Management - Vacancy Turnover Standards and Practices**

Criterion: Work orders created for every vacancy and completed within 30 days (or waiver requested) Rating:

Criterion: Vacancy turnover work orders accurately reflect necessary repairs

Rating:

### **Category: Facility Management - Preventive Maintenance Standards and Practices**

Criterion: LHA Preventive Maintenance Plan accurately reflects all necessary work to maximize life of LHA components Rating:

#### **Category: Facility Management - Work Order Types and Systems**

Criterion: All emergency work orders are created, tracked, reported and completed within 48 hours Rating:

Criterion: All requested work orders are created, tracked, reported and completed within 14 days or added to DM/CIP Rating:

## Explanation of PMR Criteria Ratings

CRITERION	DESCRIPTION
Management	
Occupancy Rate	<ul> <li>The rating is calculated using the following formula: (Total Number of Occupied units on Monthly Report divided by (Total Number of Units Minus Units that Received a Waiver Minus Number of Units Vacant less than 30 days on Monthly Report)</li> <li>"No Findings": Occupancy Rate is at or above 98%</li> <li>Operational Guidance: Occupancy rate is at 95% up to 97.9%</li> <li>Corrective Action: Adjusted occupancy rate is less than 95%</li> </ul>
Tenant Accounts Receivable (TAR)	<ul> <li>This criterion calculates the percentage of uncollected rent and related charges owed by starting with the amount reported by the LHA, as uncollected balances for the TAR (Account 1122 from the Balance Sheet) minus Normal Repayment Agreements* divided by Shelter (Tenant) Rent (account 3110 from the Operating Statement)</li> <li>"No Findings" : At or below 2%</li> <li>"Operational Guidance": More than 2% , but less than 5%</li> <li>"Corrective Action": 5% or more</li> </ul>
Certifications and Reporting Submissions	<ul> <li>Housing authorities are required to submit 4 quarterly vacancy certifications by end of the month following quarter end; 4 quarterly operating statements and 4 Tenant Accounts Receivable (TAR) reports within 60 days of quarter end.</li> <li>"No Findings": At least 11 of the required 12 reports were submitted and at least 9 were submitted on time.</li> <li>"Operational Guidance": Less than 11 of the required 12 reports were submitted and/or less than 9 were submitted on time.</li> </ul>
Board Member Training	<ul> <li>Percentage of board members that have completed the mandatory online board member training.</li> <li>"No Findings" : 80% or more completed training</li> <li>"Operational Guidance" : 60-79.9% completed training</li> <li>"Corrective Action" : &lt;60 % completed training</li> </ul>
Staff Certifications and Training	<ul> <li>Each LHA must have at least one staff member complete a relevant certification or training During the fiscal year. The number of required trainings varies by LHA size.</li> <li>No Findings: LHAs completed the required number of trainings Corrective Action: LHAs have not completed any trainings</li> </ul>
Annual Plan (AP) Submitted	<ul> <li>Housing authorities are required to submit an annual plan every year.</li> <li>"No Findings" =Submitted on time</li> <li>"Operational Guidance" =Up to 45 days late</li> <li>"Corrective Action" =More than 45 days late</li> </ul>

CRITERION	DESCRIPTION
СНАМР	
Paper applications	<ul> <li>Paper applications are available, received and entered into CHAMP</li> <li>No Findings: Paper applications are available; And paper applications are date and time stamped correctly; And 90% of new paper applications are entered into CHAMP within 15 calendar days of date/time stamp; And 2% or less of new paper applications are entered more than 30 days after date/time stamp</li> <li>Operational Guidance: Paper applications are available; And paper applications are date and time stamped and entered correctly; And 75% - 89% of new paper applications are entered into CHAMP within 15 calendar days; And 3% - 5% of new paper applications are entered more than 30 days after date/time stamp</li> <li>Corrective Action: Paper applications are not available; Or the LHA has failed to date and time stamp paper applications and/or failed to enter them correctly; Or Less than 75% of new paper applications are entered into CHAMP within 15 calendar days of date/time stamp; Or more than 5% of new paper applications are entered more than 30 days after date/time stamp; Or more than 5% of new paper applications are entered more than 30 days after date stamp; Or more than 5% of new paper applications are entered more than 30 days after date/time stamp; Or more than 5% of new paper applications are entered more than 30 days after date/time stamp; Or more than 5% of new paper applications are entered more than 30 days after</li> </ul>
Vacancies occupied using CHAMP	<ul> <li>Vacancies are recorded correctly and occupied using CHAMP</li> <li>No Findings: All vacancies during the fiscal year are recorded in DHCD's Housing Applications Vacancy System within 30 days; And the housed Applicant ID and Pull List ID match between DHCD's Housing Applications Vacancy System and CHAMP for unit occupied during the fiscal year, excluding administrative transfers; And 25% or less of occupied units have data entry errors</li> <li>Operational Guidance: All vacancies during the fiscal year are recorded in DHCD's Housing Applications Vacancy System, all vacancies are not recorded within 30 days; Or the Housed Applicant ID and Pull List ID match between DHCD's Housing Applications Vacancy System and CHAMP for units occupied during the fiscal year, excluding administrative transfers; And greater than 25% of occupied units have data entry errors</li> <li>Corrective Action: All vacancies during the fiscal year are not recorded in DHCD's Housing Applications Vacancy System; Or the Housed Applicant ID and Pull List ID do not match (or data is missing) between DHCD's Housing Applications Vacancy System and CHAMP for units occupied during the fiscal year, excluding administrative transfers</li> </ul>

CRITERION	DESCRIPTION
Financial	
Adjusted Net Income	The Adjusted Net Income criterion calculation starts with an LHA's Net Income and subtracts Depreciation, GASB 45 (Retirement Costs), GASB 68 (Retirement Costs), Extraordinary Maintenance (maintenance expense outside of routine/ordinary expenses), and Equipment Purchases – Non Capitalized. This Adjusted Net Income amount is then divided by the Total Expenses of the LHA. If this Adjusted Net Income amount is positive, it means underspending and if it is negative it means overspending. Underspending Rating: • "No Findings" : 0 to 9.9% • "Operational Guidance": 10 to 14.9% • "Corrective Action": 15% or higher Overspending Rating: • "No Findings" : 0 to -4.9% • "Operational Guidance": -5% to -9.9% • "Corrective Action": -10% or below
Operating Reserves	<ul> <li>Current Operating Reserve as a percentage of total maximum reserve level. Appropriate reserve level is buffer against any unforeseen events or expenditures.</li> <li>"No Findings" :35%+ of maximum operating reserve</li> <li>"Operational Guidance": 20% to 34.9% of maximum operating reserve</li> <li>"Corrective Action": &lt;20% of maximum operating reserve</li> </ul>
Capital Planning	
Capital Spending	<ul> <li>Under the Formula Funding Program (FF), authorities receive undesignated funds to spend on projects in their Capital Improvement Plan. They are rated on the percentage of available funds they have spent over a three-year period</li> <li>"No Findings" = at least 80%</li> <li>"Operational Guidance" = At least 50%</li> <li>"Corrective Action" = Less than 50%</li> </ul>

CRITERION	DESCRIPTION
Health & Safety	
Health & safety violations	DHCD has observed conditions at the LHA's developments and reported health and safety violations. The LHA has certified the number of corrected violations in each category.
Facility Management – Inspection Standards and Practices 100% Unit Inspections	<ul> <li>All units inspected at LHA during FY under review</li> <li>No Findings: 100% of units inspected Corrective Action: Less than 100% of units inspected</li> </ul>
LHA Inspections Reports/Work Orders	<ul> <li>Unit inspection reports create, track, and report work orders for inspection repairs, and inspection WOs completed within 30 days or add to DM/CIP</li> <li>No Findings: All inspection work orders/lease violations are created, tracked, and reported; And non-health and safety work orders for inspection repairs/lease violations are completed within 30 days or added to DM/CIP; And health and safety work orders for inspection repairs/lease violations are addressed within 48 hours</li> <li>Operational Guidance: All health and safety inspection work orders/lease violations are created, tracked, reported and completed within 48 hours; And LHA fail to create, track, or report no more than 1 or 2 (based on LHA size) non-EHS (exigent health and safety) deficiencies; Or LHA failed to complete any non-EHS work orders/lease violations appropriately</li> <li>Corrective Action: Any EHS work orders/lease violations not created, tracked, reported, or completed; Or 1 of the following: LHA failed to create, track or report (small LHA); b) More than 2 non-EHS deficiencies (Medium/Large)</li> </ul>
Accuracy of LHA Inspections	<ul> <li>Unit inspection reports accurately reflect necessary repairs</li> <li>No Findings: c.667 unit has less than 2 EHS deficiencies and c.200/705 unit has less than 3 EHS deficiencies</li> <li>Operational Guidance: c.667 unit has 2 EHS deficiencies or c.200/705 has 3 EHS deficiencies</li> <li>Corrective Action: c.667 has equal to or greater than 3 EHS deficiencies or c.200/705 unit has equal to or greater than 4 EHS deficiencies</li> </ul>
Facility Management – Vacancy Turnover Standards and Practices	

CRITERION	DESCRIPTION
Vacancy Turnover Work Orders	<ul> <li>Work orders created for every vacancy and completed within 30 days (or waiver requested)</li> <li>No Findings: Vacancy work orders are created, tracked and reported for every unit and reflect all work in unit; And Vacancy work orders are Maintenance Ready in &lt;=30 days for c.667 units or &lt;=45 days for c.200/705 units or have approved waiver</li> <li>Operational Guidance: Vacancy work orders are created, tracked and reported for every unit; And work orders do not reflect all work completed in unit; Or vacancy work orders are Maintenance Ready in 31-45 days for c.667 and 46-60 days for c.200/705 and no approved waiver</li> <li>Corrective Action: Vacancy work orders are not created, tracked and reported for every unit; Or vacancy work orders are Maintenance Ready in 31-45 days for c.667 and 46-60 days for c.200/705 and no approved waiver</li> </ul>
Accuracy and Standard of Vacancy Turnovers	<ul> <li>Vacancy turnover work orders accurately reflect necessary repairs         <ul> <li>No Findings: c.667 unit less than 2 EHS deficiencies and c.200/705 less than 3 EHS deficiencies</li> <li>Operational Guidance: c.667 2 EHS deficiencies or c.200/705 3 EHS deficiencies</li> </ul> </li> <li>Corrective Action: c.667 equal to or greater than 3 EHS deficiencies or c.200/705 equal to or greater than 4 EHS deficiencies</li> </ul>
Facility Management – Preventative Maintenance Standards and Practices	
LHA Preventative Maintenance Schedule Accuracy and Implementation of Preventative Schedules	<ul> <li>LHA preventative maintenance schedule accurately reflects all necessary work to maximize the life of LHA components <ul> <li>No Findings: c.667 unit less than 2 EHS deficiencies and c.200/705 less than 3 EHS deficiencies</li> <li>Operational Guidance: c.667 2 EHS deficiencies or c.200/705 3 EHS deficiencies</li> <li>Corrective Action: c.667 equal to or greater than 3 EHS deficiencies or c.200/705 equal to or greater than 4 EHS deficiencies</li> </ul> </li> </ul>
Work Order Types and Systems	
Emergency Work Orders	<ul> <li>All emergency work orders are created, tracked, reported and completed within 48 hours</li> <li>No Findings: All emergency work orders under review are created, tracked, reported and completed within 48 hours</li> <li>Operational Guidance: All emergency work orders completed within 48 hours; Less than 100% but greater than or equal to 80% of work orders under review are correctly created, tracked and reported administratively</li> </ul>

CRITERION	DESCRIPTION
	<ul> <li>Corrective Action: Not all emergency work orders are completed within 48 hours; Or less than 80% of work orders under review are correctly created, tracked and reported administratively</li> </ul>
Requested Work	All requested work orders are created, tracked, reported and completed
Orders	within 14 days or added to DM/CIP
	<ul> <li>No Findings: All requested work orders under review are created,</li> </ul>
	tracked, and reported; All work is complete within 14 days or added to DM/CIP
	<ul> <li>Operational Guidance: All requested work orders completed within</li> </ul>
	14 days or added to DM/CIP; And less than 100% of work orders under review are correctly created, tracked and reported
	Corrective Action: Not all requested work orders are completed within 14
	days or added to DM/CIP

Westborough Housing Authority (LHA)

## **Policies**

The following policies are currently in force at the Westborough Housing Authority:

Policy	Last Ratified by Board Vote	Notes
*Rent Collection Policy	07/25/2017	
*Personnel Policy	08/27/2019	
*Capitalization Policy	07/25/2017	
*Procurement Policy	07/25/2017	
*Grievance Policy	01/26/2021	
Affirmative Action Policy	01/26/2021	
Community Room Use	06/18/2019	
Credit/Debit Card Policy	07/25/2017	
Investment Policy	07/25/2017	
Language Access Plan	02/23/2021	
Pet Policy	06/18/2019	
Travel Policy	07/25/2017	
Other – Define in the 'Notes' column	02/23/2021	Abandoned Unit Policy
Criminal Offender Records Information (CORI) Policy	07/28/2020	
Records Conservation and Disposal Policy	01/26/2021	
Smoking Policy	10/26/2021	
Fair Housing Marketing Plan	06/28/2022	

Policy	Last Ratified by Board Vote	Notes
Reasonable Accommodations Policy	06/28/2022	

\* Starred policies are required by DHCD. Policies without a "Latest Revision" date are not yet in force.

The list of policies has been provided by the LHA and has not been verified by DHCD.

## <u>Waivers</u>

AP-2024-Westborough Housing Autho-00848 has no current waivers from the regulations of the Department of Housing and Community Development (DHCD).

#### Glossary

- **ADA**: Americans with Disabilities Act. Often used as shorthand for accessibility related issues or improvements.
- AHVP: Alternative Housing Voucher Program
- Alternative Housing Voucher Program provides rental vouchers to disabled applicants who are not elderly and who have been determined eligible for Chapter 667 (elderly and disabled) housing.
- Allowable Non-Utility Expense Level (ANUEL) is the amount of non-utility expense allowed for each local housing authority based upon the type(s) of housing programs administered.
- ANUEL: Allowable Non-Utility Expense Level
- AP: Annual Plan
- Annual Plan: A document prepared by each Local Housing Authority, incorporating the Capital Improvement Plan (CIP), Maintenance and Repair Plan, Budget, responses to the Performance Management Review, and other elements.
- Cap Share is the amount of Formula Funding spending approved by DHCD for each year.
- **Capital Funds**: Funds provided by DHCD to an LHA for the modernization and preservation of state-aided public housing, including Formula Funds and Special Capital Funds.
- **Capital Needs Assessment**, similar to the CIP, often used for developments in the Section 8 New Construction/Substantial Rehabilitation program. Such developments are generally not eligible for state capital funds and therefore do not participate in the CIP process. However, to track their ongoing capital needs and plan for construction projects to address those needs, they often conduct a CNA to determine when building systems will wear out and need to be replaced, and what replacement will cost, so they can plan the ensure that the necessary funding will be available
- **Capital Projects** are projects that add significant value to an asset or replace building systems or components. Project cost must be greater than \$1000.
- **CIMS** is a web-based software system used for creating CIP's and Annual Plans. For the CIP, the CIMS program allows the LHA to prioritize, select and schedule projects, assign funding sources and direct project spending to specific fiscal years to create a CIP that is consistent with the LHA's FF award amount and FF cap shares, plus any additional funding resources the LHA has identified. The LHA submits its CIP and DHCD conducts its review of the LHA's CIP in CIMS. For the Annual Plan CIMS imports data from other DHCD systems and combines that with data entered by the LHA.
- **CIP**: A Capital Improvement Plan (CIP) is a five (5) year plan which identifies capital projects, provides a planning scope, schedule and budget for each capital project and identifies options for financing and implementing the plan. The contents of a CIP are limited to available resources. An approved CIP is required in order to receive Formula Funds.
- **CNA:** Capital Needs Assessment

- **CPS** is DHCD's transparent Web-based capital planning system that catalogues the condition of every building and site in the statewide public housing portfolio, providing LHAs with detailed technical information to make strategic long-term capital investments. It includes a Facility Condition Index (FCI) for every development that compares the value of expired components of a development relative to its replacement cost.
- **Deferred Maintenance** is maintenance, upgrades, or repairs that are deferred to a future budget cycle or postponed for some other reason. Sometimes it is referred to as extraordinary maintenance.
- **Deficit housing authority:** a housing authority whose income (mainly from rent) does not cover all its normal operating costs in its approved operating budget, and which therefore operates at a deficit and requires operating subsidy from DHCD.
- DHCD: Massachusetts Department of Housing & Community Development
- **Extraordinary Maintenance**: see the description for budget line 4610 in the Explanation of Budget Accounts in the Budget Section of this Annual Plan.
- **FF**: Formula Funding
- **Formula Funding** is state bond funding allocated to each LHA according to the condition (needs) of its portfolio in comparison to the entire state-aided public housing portfolio.
- FYE: Fiscal Year End
- **HHA Administrative Fee** is the fee paid to an HHA from the RCAT Program budget.
- **HHA**: Host Housing Authority for the RCAT program.

Host Housing Authority (HHA). An LHA selected by the Department to employ and oversee an RCAT.

- HUD: U.S. Department of Housing and Urban Development
- LHA: Local Housing Authority
- LTO: Local Tenants Organization
- Management and Occupancy Report: This is an annual HUD review process that is used to evaluate the performance of developments in various HUD housing programs, including the Section 8 New Construction/Substantial Rehabilitation program, which some LHAs operate. It is similar to the state PMR process in that it evaluates LHA performance on variety of financial, housing quality, and other standards
- Massachusetts Rental Voucher Program (MRVP) is a state-funded program that provides rental subsidies to low-income families and individuals.
- MOR: Management and Occupancy Report
- **MRVP**: Massachusetts Rental V DHCD's annual review of each housing authority's performance. It pulls together data on the authority's occupancy rates, tenant accounts receivables, accounts payable, budget variance, operating reserve, capital improvement plan submission, capital spending, annual inspections and work order and maintenance systems to identify and address areas of strength and areas for development. Its goal is to allow DHCD and the LHA to

take a deep dive into the data, lift up best practices, and work together towards improving operations oucher Program.

#### Performance Management Review (PMR):

- **PMR**: Performance Management Review
- **RCAT**: Regional Capital Assistance Team
- **Regional Capital Assistance Team**: One of three organizations employed at HHAs designated by the Department to carry out the RCAT Program.
- Sec.8 NC/SR (or S8NCSR): Section 8 New Construction and Substantial Rehabilitation
- Section 8 New Construction and Substantial Rehabilitation (Sec.8 NC/SR): This term refers to a federal HUD housing program operated at a small number of state public housing developments whose construction was funded by state grants, but whose ongoing operating costs are supported by project-based subsidies from HUD's federal Section 8 program, rather than from state public housing operating funds..
- **Special Awards**: In addition to allocations to each LHA, DHCD has created limited set aside funds to provide for extreme emergency or code compliance needs which are beyond the capacity of an LHA's current FF balance.
- **Surplus housing authority:** a housing authority whose income (mainly from rent) covers all its normal operating costs in its approved operating budget, and which therefore operates at a surplus and does not require operating subsidy from DHCD.

## **Attachments**

The following items have been uploaded as attachments to this Annual Plan.

Due to the COVID-19 emergency, on-site Performance Management Review (PMR) assessments by the Facilities Management Specialists were cancelled for the December fiscal year end housing authorities. Therefore, the Facility Management categories have been omitted from the PMR document.

- Public Comments and LHA Responses
- Cover sheet for tenant satisfaction surveys
- Tenant Satisfaction Survey 667 Program
- Tenant Satisfaction Survey 667 Program
- Performance Management Review
- AP 2024 Thank You

2 Rogers Road Westborough, MA 01581 Office: 508-366-1225

Annual Plan Public Hearing Minutes June 27<sup>th</sup>, 2023 at 2 Rogers Road

1. Annual Plan Public Hearing called to Order at 3:12

The following members present:

- Jill Dupree Chairperson
- Joan Pavolis Vice Chairperson
- Julia O'Neil-Welch Treasurer
- Maureen Johnson State Appointee / Assistant Treasurer
- John DeCarolis Tenant Board Member
- Cathy Vaillant Executive Director
- Richard Conlon Fee Accountant
- 2. Public Comments and LHA Responses
  - No comments or responses received
- 3. Meeting Closure
  - Joan Pavolis motions to adjourn the meeting, Maureen Johnson seconds, all in favor, meeting adjourned at 3:28.

yly & Vailler

Cathy Vailant Executive Director

## **Resident Surveys – Background**

Since 2016 DHCD has been working with the Center for Survey Research (CSR) at the University of Massachusetts Boston to survey residents in the state public housing units it oversees. The surveys are confidential, mailed directly to residents, and returned to CSR by mail (or, starting in 2019, completed on-line). CSR surveys residents of elderly/disabled units (also known as Chapter 667) and family units (also known as Chapter 200 and Chapter 705).

During each round all units are mailed surveys, with one exception: in the case of the twelve housing authorities with more than 225 c.200 family units, a randomly selected group of 225 units was surveyed at each housing authority. This group was determined to be large enough to generate statistically useful results. In both rounds, responses from c.200 and c.705 residents are always combined.

## Round One Surveys (2016 - 2018)

In Round One of the surveys, CSR surveyed residents of elderly/disabled units (c.667) in three groups in the Fall of 2016, 2017 and 2018. CSR surveyed residents of family units (c.705 and c.200) in the Spring of 2016. (Note: there are many more c.667 units, so they were broken down into three groups).

Notes on Round One Surveys

- 1. In previous publications of this survey data, if there were at least twenty responses from residents of an authority's c.667 units or from their c.200/705 units, then there is a separate report for that program.
- 2. We originally combined data from c.667 and c.200/705 units for some LHAs with limited family data. However, to be consistent with the new Round Two methodology described below, we recalculated the Round One data using the new methodology. Since we no longer combine results from the different programs several LHAs no longer have a report for their c.200/705 units given the small data set for those units.

## Round Two Surveys (2019 - 2022)

Round Two of the surveys began in 2019. CSR surveyed about one-third of the elderly/disabled units in Fall 2019, Fall 2021, and Fall 2022. CSR surveyed all family units in Fall 2020.

## Notes on Round Two Surveys

- 1. We refined our reporting methodology and will issue survey results for any program (c.667 or c.200/705) meeting these requirements:
  - 8-19 completed surveys received, if the response rate is at least 40%
  - o 20-29 completed surveys received, if the response rate is at least 20%
  - 30+ completed surveys received, if the response rate is at least 15%
- Responses from the family units will not be combined with responses from elderly/disabled units as they originally were in Round One. Since the variance between the results of the elderly/disabled and family programs was sometimes significant, we determined that combining the two yielded less accurate results.

## Westborough Housing Authority Chapter 667 Housing Summary 2019 – 2022

DHCD is working with the Center for Survey Research at the University of Massachusetts Boston to survey residents in the housing units it oversees.

## Fall 2019:

• Surveys were sent to 6955 housing units (Chapter 667). 3352 surveys were filled out and returned.

## Fall 2021:

• Surveys were sent to 8350 housing units (Chapter 667). 3787 surveys were filled out and returned.

## Fall 2022:

- Surveys were sent to 9118 housing units (Chapter 667). 3951 surveys were filled out and returned.
- In the Westborough Housing Authority, surveys were sent to a total of 40 Westborough housing units (Chapter 667); 20 surveys were completed.

This report provides some information about how the residents from the **Westborough Housing Authority** who answered the survey responded. It compares their answers to those from residents in the entire state and to those from small LHAs in Central Massachusetts. These small LHAs in Central Massachusetts include: Acton, Auburn, Ayer, Charlton, Clinton, Concord, Dudley, Gardner, Grafton, Groton, Holden, Hopkinton, Hudson, Lancaster, Leicester, Littleton, Lunenburg, Maynard, North Brookfield, Northborough, Northbridge, Oxford, Pepperell, Shrewsbury, Southborough, Southbridge, Spencer, Sterling, Sudbury, Sutton, Templeton, Upton, Uxbridge, Webster, West Boylston, West Brookfield, Westborough, Westford, and Winchendon.

## Communication

• **Communication with management:** Residents were asked about how they interacted with their Housing Authorities in this peer group in the last 12 months. The table below shows what percentage of residents said they did each of the following:

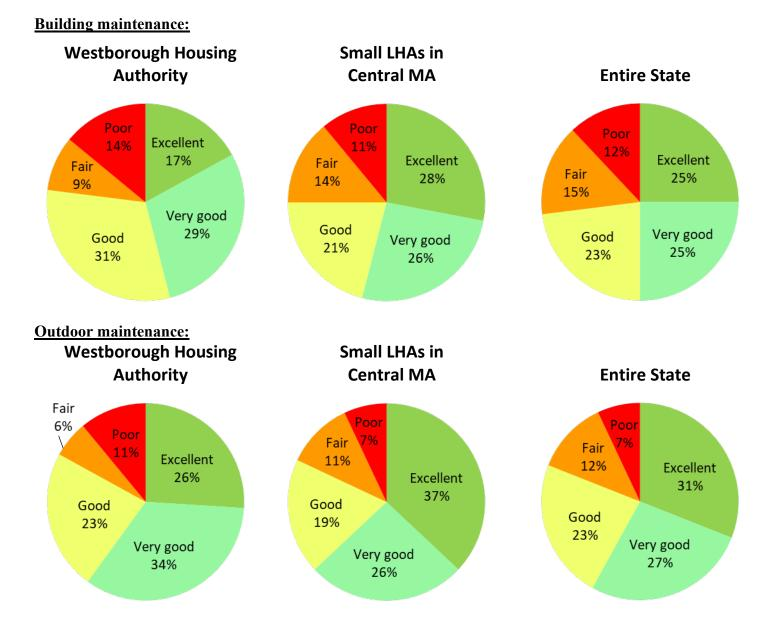
	Westborough Housing Authority	Small LHAs in Central MA *	Entire State
Felt they were usually or always treated with courtesy and respect when they contacted management	89%	86%	83%
Knew the Executive Director held a meeting with residents	24%	45%	42%

<sup>\*</sup> Small LHAs in Central Massachusetts: Acton, Auburn, Ayer, Charlton, Clinton, Concord, Dudley, Gardner, Grafton, Groton, Holden, Hopkinton, Hudson, Lancaster, Leicester, Littleton, Lunenburg, Maynard, North Brookfield, Northborough, Northbridge, Oxford, Pepperell, Shrewsbury, Southborough, Southbridge, Spencer, Sterling, Sudbury, Sutton, Templeton, Upton, Uxbridge, Webster, West Boylston, West Brookfield, Westborough, Westford, and Winchendon.

• **Communication with maintenance staff:** Residents were asked about their interactions with the Westborough Housing Authority maintenance staff in the last 12 months.

	Westborough Housing Authority	Small LHAs in Central MA	Entire State
Felt they were treated with courtesy and respect when they contacted maintenance	91%	88%	87%
Were contacted by the Housing Authority before entering their apartment	94%	90%	91%

• **Overall maintenance** Respondents were asked how they would they rate overall building maintenance (such as clean halls and stairways and having lights and elevators that work) and outdoor space maintenance (such as litter removal and clear walkways) in the last 12 months.



• Heating and Water Problems: About one-quarter of respondents had a problem with their heating and more than one-third had a plumbing problem in the last 12 months.

	Westborough Housing Authority	Small LHAs in Central MA	Entire State
Had any heating problem	26%	32%	37%
Had any water problem	43%	57%	58%

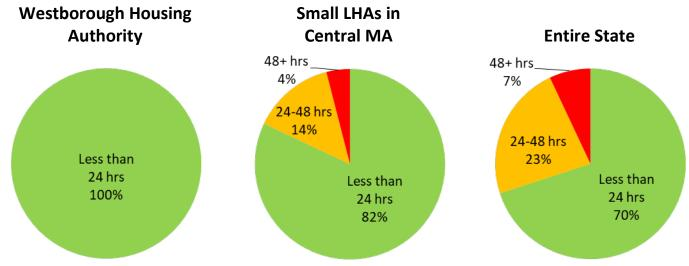
## • Heating Problems

## How many times did residents completely lose heat?

The chart below shows how many times respondents had completely lost heat in the last 12 months. The green part of the bars shows what percentage of residents did not have the problem at all. The yellow shows who had the problem one time. The orange shows those who had the problem 2-3 times. And the red shows those who had the problem 4 or more times in the last 12 months.



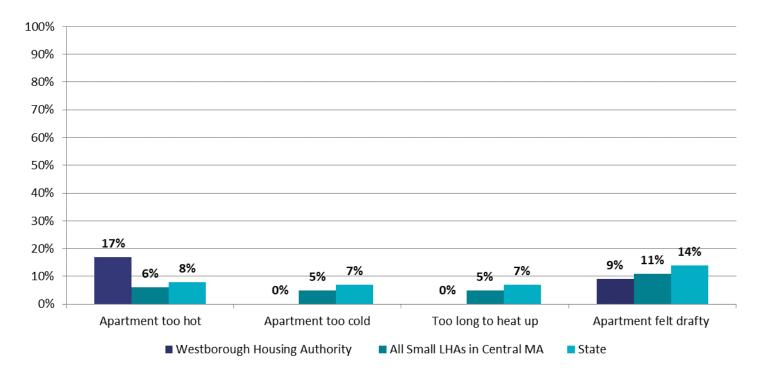
**How long did it usually take for heat to come back on?** For those respondents who reported completely losing heat, we asked how long it usually took for the heat to come back on – less than 24 hours, 24 - 48 hours, or more than 48 hours.



## • Other Heating Problems

## In the last 12 months did residents have other heating problems?

The chart below shows what percentage of residents experienced other heating problems in the last 12 months.



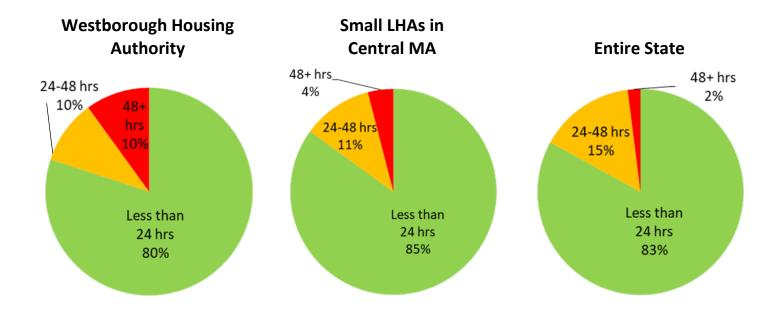
## • Water or Plumbing Problems

## How many times did residents have no hot water in their apartment?

The chart below shows how many times respondents did not have no hot water in their apartment in the last 12 months. The green part of the bars shows what percentage of residents did not have the problem at all. The yellow shows who had the problem one time. The orange shows those who had the problem 2-3 times. And the red shows those who had the problem 4 or more times in the last 12 months.



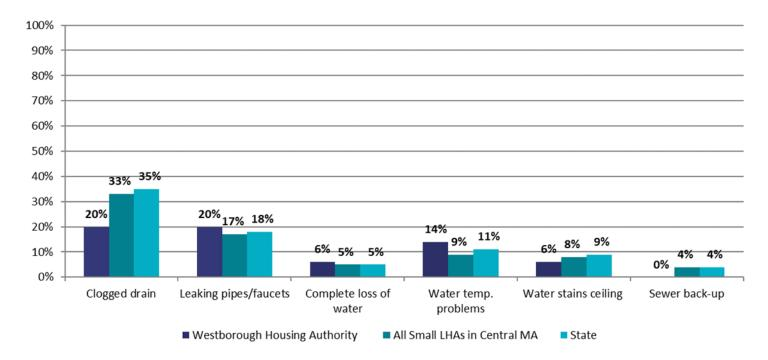
How long did it usually take for hot water to come back on? For those respondents who reported not having hot water in their apartment, we asked how long it usually took for hot water to come back on – less than 24 hours, 24 - 48 hours, or more than 48 hours.



• Other Water or Plumbing Problems

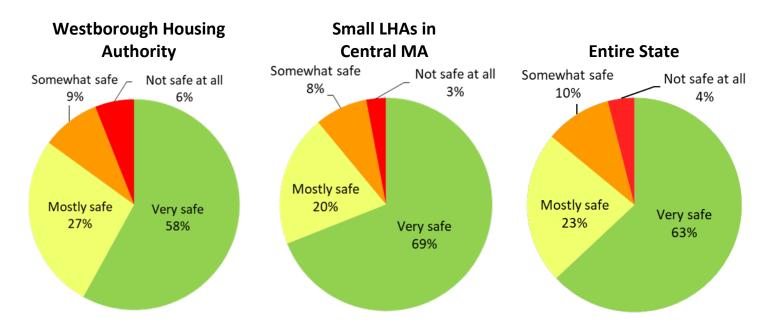
## In the last 12 months did residents have other water or plumbing problems?

The chart below shows how many times respondents had other water or plumbing problems in the last 12 months.

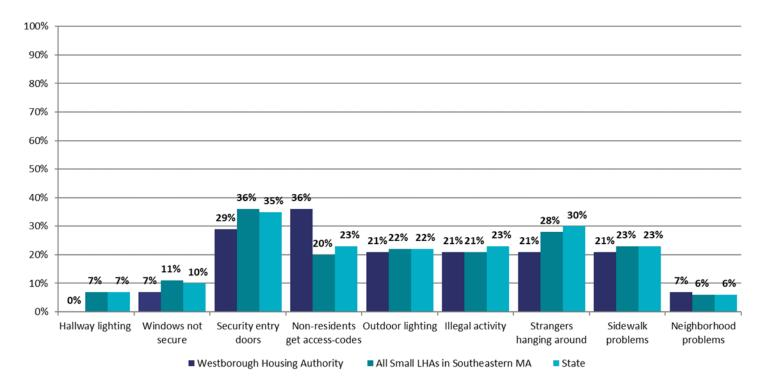


## Safety

**Respondents were asked how safe they felt in their development**. The charts below show what percentage of residents said they felt "very safe", "mostly" safe, "somewhat safe", or "not safe at all" in their development in the last 12 months.

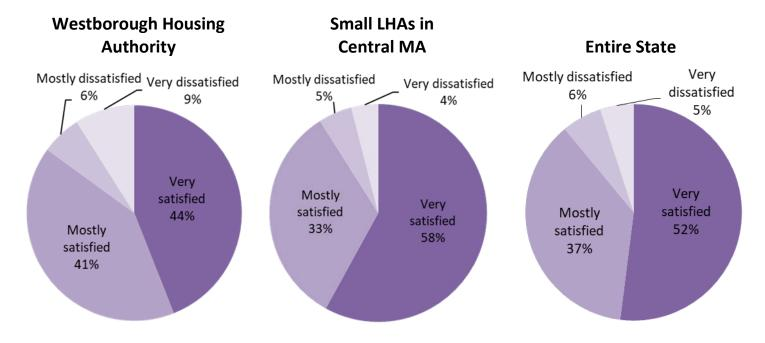


**Reasons why respondents felt unsafe in their development:** Respondents were asked why they felt unsafe in their development. This chart shows what specific concerns respondents mentioned.



## **Overall Satisfaction**

**Respondents were asked about their overall satisfaction living in their development**. The chart below shows what percentage of people said they were "very satisfied", "mostly satisfied", "mostly dissatisfied", or "very dissatisfied".



#### Massachusetts Department of Housing and Community Development

## Resident Survey WESTBOROUGH HOUSING AUTHORITY



Chapter 667 Housing Fall 2022

## NOTE

This copy of the survey shows the percentage of respondents who chose each answer. DHCD also collected demographic information from survey respondents, such as gender, race, education, and age. The responses to these demographic questions are not included in this report in order to protect the anonymity of respondents.

In the fall of 2022, surveys were sent to **76** housing units (Chapter 667) in the Westborough Housing Authority. **35** surveys were completed. The percentages presented here are based on that number.

## How many years have you lived in your <u>current</u> apartment? 17% Less than 2 years 23% 2 to 5 years

- **29%** 6 to 10 years
- **31%** More than 10 years

## Maintenance & Repair

- 8. In the last 12 months, how often were you treated with courtesy and respect by the maintenance staff of your development??
  0% Never
  - 8% Sometimes
  - 26% Usually
  - 66% Always
- **9.** Does the Housing Authority let you know before they enter your apartment?
  - 94% Yes3% No3% Don't Know
- **10.** "Building maintenance" includes things such as clean halls and stairways and having lights and elevators that work. In the last 12 months, how would you rate the overall building maintenance?
  - 14% Poor
  - **9%** Fair
  - **31%** Good
  - 29% Very Good
  - 17% Excellent
- **11.** In the last 12 months, how would you rate how well the outdoor space is maintained at your development (such as litter removal and clear walkways)?
  - **11%** Poor
  - 6% Fair
  - 23% Good
  - 34% Very Good
  - 26% Excellent
- **12.** In the last 12 months, how many times did you completely lose heat in your apartment?
  - **91%** Never  $\rightarrow$  If Never, go to #14 6% Once
    - **3%** 2 or 3 times
    - **0%** 4 times or more

- 13. How long did it usually take for your heat to come back on?
  - 100% Less than 24 hours
    - **0%** 24 to 48 hours
    - **0%** More than 48 hours
- **14.** In the last 12 months, did you have any of these other heating problems?

	Yes
a. Apartment was too hot	17%
b. Apartment was too cold	0%
c. Took too long for apartment to heat up	0%
d. Apartment felt too drafty	9%

- **15.** In the last 12 months, how many times did you have no hot water in your apartment?
  - 71% Never  $\rightarrow$  If Never, go to #17
  - 20% Once
  - **9%** 2 or 3 times
  - 0% 4 times or more
- **16.** How long did it usually take for the hot water to come back on?
  - 80% Less than 24 hours
  - **10%** 24 to 48 hours
  - 10% More than 48 hours
- **17.** In the last 12 months, did you have any of these other water or plumbing problems?

		Yes
a.	Clogged drains (sink, toilet, shower)	20%
b.	Leaking pipes or faucets	20%
C.	Complete loss of water	6%
d.	Water temperature problems (too hot, too cold, unreliable)	14%
e.	Water stains on the ceiling	6%
f.	Sewer backed-up into your apartment	0%

## Communication

- **18.** In the last 12 months, has the Executive Director at your development held any meetings with residents?
  - 24% Yes
  - 55% No
  - 21% Don't remember

- 19. In the last 12 months, how often were you treated with courtesy and respect by the management office of your development?3% Never
  - **9%** Sometimes
  - 20% Usually
  - 68% Always
    - 0% Always

## Safety

- **20.** In the last 12 months, in general, how safe did you feel in your development?
  - **58%** Very safe  $\rightarrow$  If Very safe, go to #22
  - 27% Mostly safe
  - 9% Somewhat safe
  - 6% Not at all safe
- **21.** For those who felt not at all, somewhat, or mostly safe: Why do you feel unsafe in your development? *(Check all that apply.)*

## Building/Indoor Concerns

- **0%** Not enough lighting in the hallways
- 4% Windows are not secure
- 29% Security of entry doors
- **36%** Other tenants give door access code to non-residents

## Outdoor Concerns

- **21%** Not enough outdoor lights
- 21% Illegal activity in the development
- **21%** Strangers hanging around who should not be there
- 21% Sidewalks are difficult to walk on

## Other Concerns

- **7%** The neighborhood/area the development is in
- 36% Another reason
- **22.** Overall, how satisfied are you living in your development?
  - 44% Very satisfied
  - 41% Mostly satisfied
  - 6% Mostly dissatisfied
  - 9% Very dissatisfied

# WESTBOROUGH HOUSING AUTHORITY

## Performance Management Review (PMR) Report

## Fiscal Year End 09/30/2022

\*For a detailed report of the Performance Management Review (PMR), please contact the Local Housing Authority

DEPARTMENT OF HOUSING AND COMMUNITY DEVELOPMENT (DHCD) PMR Desk Audit Ratings Summary Official Published PMR Record For a detailed report of the Performance Management Review (PMR), please contact the Local Housing Authority					
Housing Authority		W	estborough Housing Au	thority	
Fiscal Year Ending			09/30/2022		
Housing Management Specialist		Kaliah Wheeler			
Facilities Management Specialist		Wilzor Exantus			
Criteria	Criteria		Score/Rating		
		Ν	lanagement		
	c.667	c.705	c.200	Cumulative	
Occupancy Rate	No Findings	No Findings	No Findings	No Findings	
	c.667	c.705	c.200	Cumulative	
Tenant Accounts Receivable (TAR)	No Findings	Corrective Action	Corrective Action	Operational Guidance	
Board Member Training		No Findings			
Certifications and Reporting Submissions		No Findings			
Annual Plan			No Findings		
			Financial		
Adjusted Net Income		No Findings			
Operating Reserves		No Findings			
	Capital				
Capital Spending	Operational Guidance				

## DEPARTMENT OF HOUSING AND COMMUNITY DEVELOPMENT (DHCD) Staff Certification & Training Rating

For any questions on your FMS PMR Ratings, please contact your HMS.		
LHA Name WESTBOROUGH HOUSING AUTHORITY		
FYE	09/30/2022	
HMS Name	Kaliah Wheeler	
FMS Name Wilzor Exantus		

Criteria	Rating
Staff Certification and Training	No Findings

LHA	Westborough Housing Authority
	Occupancy
Rating All: Rating 667: Rating 200: Rating 705:	No Findings No Findings No Findings No Findings
	Enter vacancies into system at least monthly and ensure that there are no duplicates. Reach out to HMS if
	accidental duplicates occur. Use online vacancy system, see user guide if need help. All vacancies must be reported; and quarterly certifications must be completed certifying all data is in system. Request waivers when applicable.
	Follow tenant selection best practices to improve vacancy turnover (pulling lists in CHAMP as soon as vacancy occurs and previewing list to prescreen in advance of vacancies as needed).
	Include unit turnovers in capital improvement plan.
	Engage in a management agreement or contract with private firms to help with heavy unit turnover. Review turnovers with staff weekly or biweekly to monitor status of vacant units.
	Develop plan for updating units with long term occupancy to limit turn over time at vacancy; family units may need consistent attentions o when lease up, condition is not affecting vacancy turnover time.
	Ensure that yearly inspection findings are addressed and address tenant damage/lease violations.
	Please refer to PHN 2022-15 Vacancy Waiver Policy Update, Attachment B.
	Other:
	Tenant Accounts Receivable (TAR)
Rating All: Rating 667: Rating 200:	Operational Guidance No Findings Corrective Action
Rating 705:	Corrective Action
	Create or update rent collection policy and procedures and submit to DHCD for review, with supporting Board vote.
	Adhere to your rent collection policy and lease, i.e. sending notices, reminder letters, 14 day notice to quit, 30 day notice etc. Send notices to tenants early and frequently.
	Increase ways to accept rent payment, i.e. check scanners, lock boxes, electronic debit, autopay, etc.
	Report to credit bureau when resident has vacated unit with past due rent balance.
	Consider using small claims court (https://www.mass.gov/info-details/massachusetts-law-about-small-claims)
V	Create written repayment agreements, either in house or court ordered, and ensure they are adhered to.
V	Evaluate vacated balances to better understand what is collectible and what is unlikely to be collected. Don't allow tenant balances to build-up before doing lease enforcement. Review aged receivables report regularly.
	Set reasonable thresholds for commencing legal action.

	Board Member Training
	board Member Training
Rating:	No Findings
	Ensure you update the board attendance application with the most recent board members, and their term dates.
	Ensure each board member has a unique email for the board member training.
	Provide computer guidance as needed to help board members complete the training.
	Other:
	Certifications and Reporting Submissions
Rating:	No Findings
	Submit all four quarterly vacancy certifications by the end of the month following the quarter end.
	Submit all four quarters of Tenants Accounts Receivables (TAR) application within 60 days of quarter end.
	Submit all four quarterly operating statements within 60 days of the quarter end.
	Schedule board meetings well in advance. Consider scheduling a backup date to ensure you are able to have your board vote/approval in time to meet reporting deadlines.
	Set a recurring appointment in your email calendar for help remembering reporting dates and deadlines.
	Other:
	Annual Plan Submission
Rating:	No Findings
	Annual Plan submitted up to 45 days late
	Annual Plan not submitted/submitted more than 45 days late Other:

	Adjusted Net Income/Revenue
Rating:	No Findings
	Revenue:
	Update and adhere to rent collection policy
	Update marketing plan
	Update internal policies related to vacant unit turnover
	Review rent roll to identify outstanding rents and/or patterns of rent delinquency. Review operating statements to identify trends in revenue collection such as LHA-wide or development-
	centered rent issues.
	Follow tenant selection best practices to improve vacancy turnover (pulling lists in CHAMP as soon as vacancy occurs and previewing list to prescreen in advance of vacancies as needed)
	Set up repayment agreements with tenants as soon as tenant becomes in arrears; do not let large balances accrue.
	Make it easier for tenants to pay rent. For example, consider online payments, lockboxes for night time drop- off or extended office hours
	Review budget reports with both fee accountant/financial staff and your board to stay on top of revenue trends.
	Ensure rent determinations are completed regularly and are in adherence with DHCD policy
	Expense:
	Salaries
	Monitor expenses throughout the year; over or underspending in certain budget lines, can be fixed by reducing or increasing other lines to ensure you stay within your ANUEL.
	Consider a reorganization of staff time/roles and improve processes.
	Hire temporary workers or offer overtime to current employees to pick up the workload of staff out on leave.
	Ensure your budget is in compliance with state and federal requirements regarding allocations. Legal
	Review and if needed revise tenant selection process, rent collection process and notice to quit process to reduce evictions/legal costs.
	Start tracking or better estimate evicition costs based on historical averages throughout the year. If legal costs for evictions are running higher than expected, reduce other budget lines to ensure you stay within your ANUEL.
	If you qualify, use DHCD's regional attorney program.
	Utilities
	Use online resources such as WegoWise, MassEnergyInsight or software provided by your utility company to track and monitor utility usage. Review the usage monthly to look for unusual expenditures.
	Weatherize units to improve insulation. Reach out to maintenance director or DHCD staff for more
	information.
	Request a referral from your HMS to DHCD's sustainability coordinator if you are interested in saving money
	through the installation of low-flow toilets, showerheads, LED lights or other cost-savings, energy-efficient
	measures. DHCD frequently has incentive programs that pay for the procurement and installation of energy and water saving appliances and tools at your LHA.
	Ensure that you have an air conditioner policy that precludes a/c being in windows out of season/enforce policy if already in place.

Maintenance

- Develop or update your preventive maintenance, deferred maintenance and routine maintenance plans and review monthly with maintenance staff.
- Develop or update your procurement and purchasing policies and review with staff.
- Develop a system to schedule and track preventive maintenance, reach out to your facilities management specialist for assistance.
- ☐ If contractor costs are high, see if your current maintenance team can complete the work or if it is possible to contract with a tradesman.
- Consider bulk purchasing for supplies and shop around for the best deals.
- Consider investing (through purchase or maintenance) in equipment that may reduce hours spent on maintenance (such as a snow blower to reduce time shoveling).
- □ Other: Please see Public Housing Notice 2018-08 for due dates.

## **Operating Reserve**

Rating:	No Findings
	Please refer to 2019-01 Revisions to PMR Criteria for 1st Publishing Year and 2018-04 PHN 2018-04 Operating Reserve Augmentation and New Spending Thresholds and current budget guidelines. An LHA may spend down to 35% of maximum reserve level without consulting DHCD, but the LHA must
	budget these expenses in the correct line items of their annual operating budget. If the expense occurred after DHCD approval of the annual operating budget, the LHA should submit a budget revision with these expenditures.
	Any expenditures from the operating reserve that will result in a projected operating reserve of less than 35% of maximum reserve level, requires <i>prior written approval</i> from DHCD, <i>unless the expenses are to resolve health and safety issues.</i>
	Each LHA must maintain a projected operating reserve of 20% of maximum reserve level, which <i>remains the minimum operating reserve level for all LHAs.</i>
	Other:

	Capital Spending
Rating:	Operational Guidance
$\checkmark$	Spent 50-79% of the past three years of Formula Funding (FF)
	Spent less than 50% of the past three years of Formula Funding (FF)
	Other:

	Staff Training and Certification
Rating:	No Findings
	Develop an employee training policy (including how to request training, training options)
	Assess workplace to determine office capabilities to access learning options (e.g. available workspace, hardware equipped to fully participate in webinars)
	Create a shared calendar of current and upcoming trainings to gauge employee interest.
	Diversify the LHAs learning options (i.e., online, recorded, phased, in person, etc.) ; Survey the workforce to determine which learning options are preferred
	Subscribe staff to DHCD Public Housing Constant Contact to receive updates on upcoming DHCD trainings (i.e. CHAMP, FMS, etc.)
	Other:

## DEPARTMENT OF HOUSING AND COMMUNITY DEVELOPMENT (DHCD) CHAMP PMR Report

For any questions on your CHAMP PMR Report, please contact your HMS.		
Housing Authority Westborough Housing Authority		
Fiscal Year End Date	September 30, 2022	
Dates	October 1, 2021 to September 30, 2022	
HMS Name	Kaliah Wheeler	

## Criteria 1: Paper applications available, received and entered into CHAMP

Criteria 1A: Paper Application Availability

#### Rating: No Findings

Recommendations: 1. No recommendations.

Criteria 1B: Paper Application Timestamps

**Rating: No Findings** 

Recommendations: 1. No recommendations.

Criteria 1C: Paper Application Entry

Rating: No Findings

Recommendations: 1. No recommendations.

## Criteria 2: All vacancies are reported and all occupied units filled with CHAMP

Criteria 2A: Vacancies Reported and Recorded on Time

**Rating: Corrective Action** 

#### Recommendations: 1. Ensure that all vacancies are recorded in the DHCD Housing Apps Vacancy Reporting System within 30 days of the vacancy date.

2. Establish reoccurring calendars reminders to help ensure vacancy data is entered into the DHCD Housing Apps Vacancy Reporting System within 30 days.

#### Criteria 2B: Vacancies Filled Using CHAMP

Rating: Operational Guidance

## Recommendations: 1. Ensure that all offers of housing were made using CHAMP for all units occupied in the Fiscal Year (Excluding Admin Transfers).

- 2. Ensure that all unit offer data is correctly entered into the DHCD Housing Apps Vacancy Reporting System (Including Application ID, List Pull ID, Applicant Priority/Preference, and Lease Start date)
- 3. Prioritize entering Admin Transfers accurately into the Vacancy Reporting System. This includes selecting "Admin" as the priority for the applicant being transferred.

## DEPARTMENT OF HOUSING AND COMMUNITY DEVELOPMENT (DHCD) PMR Physical Condition Report

<b>F</b> .	-	ondition Report
FC	LHA Name	R Ratings, please contact your FMS. WESTBOROUGH HOUSING AUTHORITY
	FYE	09/30/2022
HMS Name		Kaliah Wheeler
	FMS Name	Wilzor Exantus
Criteria 1: 100% of	units inspected during FYE under review	
Rating: No Findings		
Recommendations: 1. Ensure that all Notices of Lease Violation are issued for all tenant related deficiencies identified ounit inspection		
	2. Ensure that all Lease Violations are res	solved per DHCD guidance
Criteria 2: Unit inspe completed within 30	ection Reports create, track, and report Wor days or added to DM/CIP	k Orders for inspection repairs, and Work Orders are
Rating: No Findings		
Recommendations:	<ol> <li>Ensure that all Notices of Lease Violation unit inspection</li> </ol>	on are issued for all tenant related deficiencies identified during
	2. Ensure that all Lease Violations are res	solved per DHCD guidance
Criteria 3: Unit Insp	ection Reports accurately reflect necessary	repairs
Rating: Operational	Guidance	
Recommendations:	1. Ensure that all Notices of Lease Violation unit inspection	on are issued for all tenant related deficiencies identified during
	2. Ensure that all Lease Violations are res	solved per DHCD guidance
	3. Ensure that work orders are created, tra	acked, and completed for all Health and Safety deficiencies
Criteria 4: Work Orc	lers created for every vacancy and complete	ed within 30 days (or waiver requested)
Rating: No Findings		
Recommendations:	1. No recommendations	
Criteria 5: Vacancy	Turnover Work Orders accurately reflect ne	cessary repairs
Rating: No Findings		
_		

Recommendations: 1. No recommendations

Criteria 6: LHA Preventive Maintenance Plan accurately reflects all necessary work to maximize life of LHA components

#### Rating: No Findings

Recommendations: 1. No recommendations

Criteria 7: All emergency work orders are created, tracked, reported and completed within 48 hours

Rating: No Findings

Recommendations: 1. No recommendations

Criteria 8: All requested work orders are created, tracked, reported and completed within 14 days or added to DM/CIP

Rating: No Findings

Recommendations: 1. No recommendations

#### **Health & Safety Deficiencies**

Inspection reports were provided to the LHA at the time of the DHCD site visit. Health and safety deficiencies were identified during the PMR Inspection. These items must be completed or initiated within 48 hours. Following completion of these health and safety deficiencies, the Executive Director must login to the FMS software application and certify, by electronic signature, that all health and safety deficiencies have been completed. Please contact your assigned FMS for further assistance.

The Board of Commissioners, Staff, and Residents would like to recognize and give special thanks to the following:

The Clergy for their continuous support and comfort, especially in the time of need.

The Council on Aging, Veteran's Agent, SHINE Program, and Food Pantry for assisting the residents with health care concerns, and for working with the Housing Authority to recognize the needs and provide activities, nourishment, and individualized services.

Police Chief Lourie and the entire Westborough Police Department for continuous concern, attention, and response to the needs of the Housing Authority and it's residents.

Fire Chief Purcell and the entire Westborough Fire Department for the professional and respectful manner they exhibit when assisting our residents during a medical time of need.

Governor Healey for her support of Massachusetts Public Housing.

Senator Eldridge, Representative Donaghue, Representative Gregoire, and Representative Kane for their support of the Housing Programs and Bills with the best interest of our residents in mind.

Selectman Ian Johnson, Allen Edinberg, Shelby Marshall, Sean Keogh, and Patrick Welch for their support of the Housing Authority and its residents.

The Board of Health for their continued help and support.

Throughout the years, the Housing Authority has endeavored to improve the quality of life our seniors, disabled persons and low-income families. With the support of the Commissioners and the community, the Westborough Housing Authority continues to provide safe, decent, and affordable housing opportunities.