## Northborough Housing Authority Annual Plan for Fiscal Year 2024 For State-Aided Public Housing

The Annual Plan is a document compiled by housing authority staff in advance of each new fiscal year. The plan serves as both a tool for the Local Housing Authority (LHA) to reflect upon the prior fiscal year, and as an opportunity to develop a clear and transparent plan that builds on successes, identifies needs, and corrects any issues that have arisen in prior years. Additionally, the Annual Plan is an important tool for tenants, who may use the document to better understand the operations and needs of their housing authority, advocate for changes to policies and procedures, access data about the housing authority, and participate in their housing authority's governance.

In addition to the physical document, the Annual Plan is also a process of public engagement. Throughout the Annual Plan process, the LHA executive director or their designee will be expected to review the Plan with any Local Tenant Organizations (LTO's) and Resident Advisory Board (RAB) before the LHA presents the plan to the LHA Board of Commissioners; make a draft available for review to all residents and the general public; post on the website and make a copy available to each LTO at least 30 business days before the public hearing; hold a hearing on the document; and collect, integrate, and report back on substantive comments. Additionally, the Board will read, offer recommendations, and approve the Annual Plan in advance of its submission to DHCD.

The law that mandates the Annual Plan is An Act Relative to Local Housing Authorities, Massachusetts General Laws, Chapter 121B Section 28A. The regulation that expands upon Section 28A is 760 CMR 4.16. The regulations that address Local Tenant Organization (LTO) and resident participation in the Annual Plan are 760 CMR 6.09 (3)(h) and 760 CMR 6.09(4)(a)(4).

The Northborough Housing Authority's Annual Plan for their 2024 fiscal year includes the following components:

- 1. Overview and Certification
- 2. Capital Improvement Plan (CIP)
- 3. Maintenance and Repair Plan
- 4. Operating Budget
- 5. Narrative responses to Performance Management Review (PMR) findings
- 6. Policies
- 7. Waivers
- 8. Glossary
- 9. Other Elements
  - a. Public Comments and LHA Responses
  - b. Cover sheet for tenant satisfaction surveys
  - c. Tenant Satisfaction Survey 667 Program
  - d. Performance Management Review

### **State-Aided Public Housing Developments**

The following table identifies the state-aided public housing units with developments of more than 8 units listed separately. Units in developments of 8 or fewer units are aggregated as noted. Units that the LHA provides to assist clients of the Department of Mental Health (DMH), the Department of Developmental Services (DDS), or other agencies are also aggregated separately.

| Dev No | Туре    | Development Name                     | Num<br>Bldgs | Year<br>Built | Dwelling<br>Units |
|--------|---------|--------------------------------------|--------------|---------------|-------------------|
| 667-01 | Elderly | COLONIAL VILLAGE 667-01              | 11           | 1969          | 72                |
| 667-02 | Elderly | HERITAGE VILLAGE 667-02              | 6            | 1984          | 32                |
| 705-03 | Family  | RUTLAND RD. 705-03                   | 6            | 2001          | 12                |
|        | Family  | Family units in smaller developments | 9            |               | 14                |
|        | Other   | Special Occupancy units              | 1            |               | 8                 |
| Total  |         |                                      | 33           |               | 138               |

### **LHA Central Office**

Northborough Housing Authority 26 Village Drive, Northborough, MA, 01532 Ron Bonney, Executive Director

Phone: 508-393-2408

Email: ron@northboroughhousing.com

### **LHA Board of Commissioners**

|                | <u>Role</u> | <u>Category</u> | <u>From</u> | <u>To</u>  |
|----------------|-------------|-----------------|-------------|------------|
| Rae Carlsen    | Member      |                 | 09/01/2020  | 04/30/2025 |
| Andrew Dowd    | Treasurer   |                 | 09/01/2020  | 04/30/2025 |
| Brad Newman    | Vice-Chair  |                 | 04/01/2001  | 04/30/2026 |
| Rita Osborne   | Chair       |                 | 07/01/2000  | 04/30/2024 |
| Elaine Solomon | Member      | Tenant          | 08/01/2020  | 04/30/2024 |

### **Plan History**

The following required actions have taken place on the dates indicated.

| REQ | REQUIREMENT  |            |  |  |  |  |
|-----|--|------------|--|--|--|--|
|     |  | COMPLETED  |  |  |  |  |
| A.  | Advertise the public hearing on the LHA website.   | 07/10/2023 |  |  |  |  |
| В.  | Advertise the public hearing in public postings.   | 07/10/2023 |  |  |  |  |
| C.  | Notify all LTO's and RAB, if there is one, of the hearing and  | NI/A       |  |  |  |  |
|     | provide access to the Proposed Annual Plan.  | N/A        |  |  |  |  |
| D.  | Post draft AP for tenant and public viewing.   | 07/21/2023 |  |  |  |  |
| E.  | Hold quarterly meeting with LTO or RAB to review the draft AP.   | NI/A       |  |  |  |  |
|     | (Must occur before the LHA Board reviews the Annual Plan.)   | N/A        |  |  |  |  |
| F.  | Annual Plan Hearing. Hosted by the LHA Board, with a quorum of members present. (For Boston, the Administrator will host the hearing.) | 09/06/2023 |  |  |  |  |
| G.  | Executive Director presents the Annual Plan to the Board.  | 09/06/2023 |  |  |  |  |
| H.  | Board votes to approve the AP. (For Boston Housing Authority, the Administrator approves and submits the AP.)                          | 09/06/2023 |  |  |  |  |

## Annual Plan 2024 Overview and Certification

Prepared for Submittal to DHCD

### Certification

CERTIFICATION OF LHA USER AUTHORIZATION FOR DHCD CAPITAL SOFTWARE AND HOUSING APPLICATIONS

I, Ron Bonney, Executive Director of the Northborough Housing Authority, certify on behalf of the Housing Authority that I have conducted an annual review of all Northborough Housing Authority users of DHCD Capital Software applications and Housing Applications and that all current LHA users are authorized to use the systems and have the appropriate level of user access based on their job responsibility. I approve all system access and access levels for all Northborough Housing Authority users.

This certification applies to the following applications:

- Capital Planning System (CPS)
- Consolidated Information Management System (CIMS)
- Cap Hub
- DHCD Housing Management Systems

#### CERTIFICATION FOR SUBMISSION OF THE ANNUAL PLAN

I, Ron Bonney, Executive Director of the Northborough Housing Authority, certify on behalf of the Housing Authority that: a) the above actions all took place on the dates listed above; b) all facts and information contained in this Annual Plan are true, correct and complete to the best of my knowledge and belief and c) that the Annual Plan was prepared in accordance with and meets the requirements of the regulations at 760 CMR 4.16 and 6.09.

The Board and Executive Director further certify that LHA operations and all LHA Board-adopted policies are in accordance with M.G.L. c. 121B and all Massachusetts state-aided public housing regulations, including, but not limited to 760 CMR 4.00; 5.00; 6.00; 8.00; and 11:00, as well as adhere to Department-promulgated guidance.

Date of certification: 10/19/2023

This Annual Plan (AP) will be reviewed by the Department of Housing and Community Development (DHCD) following the public comment period, the public hearing, and LHA approval.

### Capital Improvement Plan (CIP)

### **Capital Improvement Plan**

### **DHCD Description of CIPs:**

The Capital Improvement Plan (CIP) is a five year plan which identifies capital projects, provides a planning scope, schedule and budget for each capital project and identifies options for financing and implementing the plan. The CIP identifies anticipated spending for each Department of Housing and Community Development (DHCD) fiscal year (July 1 to June 30) based on the project schedules.

Local Housing Authorities (LHAs) receive yearly awards from DHCD (Formula Funding Awards) which they target to their most urgent capital needs in their CIP. They may also receive special awards from DHCD for specific projects which meet specific criteria. Special awards may be given for certain emergency, regulation compliance, energy and water conservation, and other projects. The first three years of the CIP are based on actual awards made to the LHA, while years four and five are based on estimated planning amounts, not actual awards.

LHAs may sometimes secure other sources of funding and assistance that you will note in their CIP, such as: Community Preservation Act (CPA) funding, Community Development Block Grant (CDBG) funding, Local Affordable Housing Trust Funds (AHTF), HOME grants, income from leasing a cell tower on their property, savings from net meter credit contracts with solar developers, utility rebates and contracted work from utility providers, and Sheriff's Department work crews. However, not all of these funding sources are available every year, or in all communities.

The CIP includes the following parts:

- A table of available funding sources and amounts
- A list of planned capital projects showing spending per fiscal year
- A table showing special awards and other funding for targeted projects, if any, which supplements Formula Funding awarded to the LHA
- A 'narrative' with a variety of additional information.

### **Capital Improvement Plan (CIP)**

### **Additional Remarks by Northborough Housing Authority**

The NHA's main goal is to achieve and maintain full occupancy. While we have several major renovation projects ongoing, we will make every attempt to maximize energy efficiency, increasing our focus on preventative maintenance and helping the state with its goals to achieve Net Zero. We continue to work to improve the lives of our current tenants and seek funding to expand our programs to help those waiting for decent, safe, affordable housing in our state. As we look forward we welcome the opportunity to partner with our host community, the state, and other stakeholders working to expand opportunities for our current and future residents.

### **Capital Improvement Plan (CIP)**

### Aggregate Funding Available for Projects in the First Three Years of the CIP:

| Category of Funds                                 | Allocation   | Planned      | Description  |
|---|--------------|--------------|--|
| Balance of Formula<br>Funding (FF)                | \$788,631.89 | Spending     | Total of all FF awards minus prior FF spending   |
| LHA Emergency Reserve                             | \$78,863.19  |              | Amount to reserve for emergencies  |
| Net FF Funds (First 3<br>Years of the CIP)        | \$709,768.70 |              | Funds to plan & amount actually planned in the first 3 years of the CIP                            |
| ADA Set-aside                                     | \$4,699.50   | \$4,699.50   | Accessibility projects   |
| DMH Set-aside                                     | \$8,771.54   | \$8,771.54   | Dept. of Mental Health facility  |
| DDS Set-aside                                     | \$0.00       | \$0.00       | Dept. of Developmental Services facility   |
| Unrestricted Formula<br>Funding (FF)              | \$696,297.66 | \$863,065.60 | Funds awarded by DHCD to be used on projects selected by the LHA and approved by DHCD.             |
| Special DHCD Funding                              | \$0.00       | \$0.00       | Targeted awards from DHCD  |
| Community Development<br>Block Grant (CDBG) Funds | \$0.00       | \$0.00       | Federal funds awarded by a city or town for specific projects.                                     |
| Community Preservation Act (CPA) Funds            | \$0.00       | \$0.00       | Community Preservation Act funds awarded by a city of town for specific projects.                  |
| Operating Reserve(OR) Funds                       | \$0.00       | \$0.00       | Funds from the LHA's operating budget.   |
| Other Funds                                       | \$0.00       | \$0.00       | Funds other than those in the above categories. See explanation below.                             |
| Total funds and planned spending                  | \$709,768.70 | \$876,536.64 | Total of all anticipated funding available for planned projects and the total of planned spending. |

### Capital Improvement Plan (CIP)

#### **CIP Definitions:**

**ADA Set-aside** is funding allocated within the Formula Funding (FF) for use on projects that improve accessibility for people with disabilities. 10% of FF awards are designated for this purpose.

**Available State Bond Funding** is the amount of State Bond Funding available to the LHA for the first three years of the CIP. It is calculated by totaling all of FF and Special Awards granted to the LHA through the end of the third year of the plan and subtracting the amount of these funds spent prior to July 1 of the first year of the plan.

**Amount spent prior to the plan** is the total amount of Formula Funding (FF) and Special Awards spent prior to July 1 of the first year of the plan.

**Capital project** is a project that adds significant value to an asset or replaces building systems or components. Project cost must be greater than \$1000.

CDBG stands for Community Development Block Grant, a potential source of project funds.

**CPA** stands for Community Preservation Act, a potential source of project funds.

**CapHub Project Number** is the number given to projects entered into DHCD's project management system known as CapHub.

**DMH Set-aside** is funding allocated within the Formula Funding (FF) for use on facilities leased to the Department of Mental Health (DMH) program vendors, if any exist at this LHA.

**DDS Set-aside** is funding allocated within the Formula Funding (FF) for use on facilities leased to the Department of Developmental Services (DDS) program vendors, if any exist at this LHA.

**Formula Funding** (FF) is an allocation of state bond funds to each LHA according to the condition (needs) of its portfolio in comparison to the entire state-aided public housing portfolio.

**Operating Reserve** is an account, funded from the LHA operating budget, primarily used for unexpected operating costs, including certain extraordinary maintenance or capital projects.

**Other Funds** could include other funding by the city or town or from other sources.

**Special Awards** are DHCD awards targeted to specific projects. Award programs include funds for emergencies beyond what an LHA can fund, for complying with regulatory requirements, for projects that will save water or energy use, and various other programs the department may run from time to time.

Total Cost is the sum of investigation, design, administration, permitting, and construction costs for a project

**Unrestricted Formula Funding (FF)** is money awarded to the LHA by DHCD under the Formula Funding program other than amounts set aside (restricted) for accessibility improvements or for facilities operated by DMH or DDS.

### **Capital Improvement Plan (CIP)**

### **Regional Capital Assistance Team**

Northborough Housing Authority participates in the Regional Capital Assistance Team (RCAT) program and project implementation responsibilities are as follows:

o For projects with construction cost under \$10,000, the LHA has the sole responsibility to initiate, implement and manage the project. RCAT offers technical assistance upon request.

o For projects with construction cost between \$10,000 and \$100,000 the RCAT will have lead responsibility to initiate, implement and manage the project with both DHCD and LHA involvement and oversight throughout the process. For projects in this range, the LHA will work with the RCAT Project Manager who will contact the LHA to initiate projects.

o For projects with construction cost over \$100,000, or projects below that threshold that are complex or have a subsequent phase that exceeds \$100,000 construction cost, DHCD will take the lead and draft a WO or RFS to hire a designer to prepare plans and specs. RCAT will not be involved in the implementation of projects in this range and the LHA will continue to work directly with the DHCD Project Manager and DHCD design staff.

### **Capital Improvement Plan (CIP)**

Formula Funding and Special DHCD Award Planned Spending - Other funding not included

| Cap Hub<br>Project<br>Number | Project Name   | Development(s)                | Total<br>Cost | Amount<br>Spent<br>Prior to<br>Plan | fy2024<br>Spent | fy2024<br>Planned | fy2025 | fy2026 | fy2027 | fy2028 |
|------------------------------|--|-------------------------------|---------------|-------------------------------------|-----------------|-------------------|--------|--------|--------|--------|
| 215024                       | 2008 FF Master<br>CFA  | COLONIAL VILLAGE<br>667-01    | \$2,400       | \$2,400                             | \$0             | \$0               | \$0    | \$0    | \$0    | \$0    |
| 215063                       | FF: Walkway<br>Repave - Back of<br>Dev                             | COLONIAL VILLAGE<br>667-01    | \$37,485      | \$37,485                            | \$0             | \$0               | \$0    | \$0    | \$0    | \$0    |
| 215088                       | Temporary<br>Driveway Repairs                                      | OTIS STREET<br>705-2B         | \$5,783       | \$0                                 | \$0             | \$5,783           | \$0    | \$0    | \$0    | \$0    |
| 215093                       | HVAC Overhaul  | SPECIAL NEEDS<br>(DMH) 167-01 | \$67,656      | \$67,656                            | \$0             | \$0               | \$0    | \$0    | \$0    | \$0    |
| 215096                       | Foundation<br>Drainage System                                      | CRESTWOOD<br>DRIVE 705-2A     | \$45,427      | \$45,107                            | \$0             | \$320             | \$0    | \$0    | \$0    | \$0    |
| 215097                       | Concrete Patio   | OTIS STREET<br>705-2B         | \$11,385      | \$0                                 | \$0             | \$11,385          | \$0    | \$0    | \$0    | \$0    |
| 215101                       | Roof<br>Replacement<br>22/24                                       | COLONIAL VILLAGE<br>667-01    | \$35,978      | \$1,000                             | \$0             | \$34,978          | \$0    | \$0    | \$0    | \$0    |
| 215102                       | Roof<br>Replacement  | Greenwood 705-1A              | \$9,831       | \$0                                 | \$0             | \$9,831           | \$0    | \$0    | \$0    | \$0    |
| 215103                       | Vacant Unit<br>Rehab   | Emerson 705-1C                | \$129,285     | \$57,607                            | \$0             | \$110,685         | \$0    | \$0    | \$0    | \$0    |
| 215111                       | New Bathroom<br>Components   | Northgate 705-1B              | \$10,446      | \$0                                 | \$0             | \$10,446          | \$0    | \$0    | \$0    | \$0    |
| •                            | Rear Porch<br>Replacement  | SPECIAL NEEDS<br>(DMH) 167-01 | \$23,141      | \$0                                 | \$0             | \$23,141          | \$0    | \$0    | \$0    | \$0    |
| •                            | ARPA Targeted<br>Award:167-01<br>Fire Alarm<br>System<br>Northboro | SPECIAL NEEDS<br>(DMH) 167-01 | \$100,581     | \$0                                 | \$0             | \$100,581         | \$0    | \$0    | \$0    | \$0    |

### **Capital Improvement Plan (CIP)**

Formula Funding and Special DHCD Award Planned Spending - Other funding not included

| Cap Hub<br>Project<br>Number | Project Name  | Development(s)              | Total<br>Cost | Amount<br>Spent<br>Prior to<br>Plan | fy2024<br>Spent | fy2024<br>Planned | fy2025    | fy2026    | fy2027 | fy2028    |
|------------------------------|---|-----------------------------|---------------|-------------------------------------|-----------------|-------------------|-----------|-----------|--------|-----------|
| •                            | New Roofs   | COLONIAL VILLAGE<br>667-01  | \$130,664     | \$0                                 | \$0             | \$0               | \$2,254   | \$128,411 | \$0    | \$0       |
|                              | ARPA Targeted:<br>667-1 Fed-Pacific<br>panel<br>replacement | COLONIAL VILLAGE<br>667-01  | \$490,050     | \$0                                 | \$0             | \$0               | \$233,687 | \$256,364 | \$0    | \$0       |
| •                            | Replace roof  | COLONIAL VILLAGE<br>667-01  | \$32,519      | \$0                                 | \$0             | \$32,519          | \$0       | \$0       | \$0    | \$0       |
|                              | New Kitchens in<br>(8) in Building<br>2-4                   | COLONIAL VILLAGE<br>667-01  | \$127,674     | \$0                                 | \$0             | \$0               | \$0       | \$0       | \$0    | \$127,674 |
| •                            | Roof<br>Replacement<br>36/38                                | COLONIAL VILLAGE<br>667-01  | \$34,031      | \$0                                 | \$0             | \$34,031          | \$0       | \$0       | \$0    | \$0       |
| •                            | Emergency<br>Generator                                      | HERITAGE VILLAGE<br>667-02  | \$75,625      | \$0                                 | \$0             | \$75,625          | \$0       | \$0       | \$0    | \$0       |
| •                            | Replace Widows  | Emerson 705-1C              | \$48,440      | \$0                                 | \$0             | \$0               | \$1,931   | \$46,510  | \$0    | \$0       |
| •                            | Replace Interior<br>Components                              | Birch Hill 705-1D           | \$63,566      | \$0                                 | \$0             | \$63,566          | \$0       | \$0       | \$0    | \$0       |
| •                            | Roof<br>Replacement   | Birch Hill 705-1D           | \$18,653      | \$0                                 | \$0             | \$18,653          | \$0       | \$0       | \$0    | \$0       |
| •                            | Interior rehab<br>(Vacant)                                  | Boundary, 1 and 2<br>705-1E | \$90,554      | \$0                                 | \$0             | \$0               | \$90,554  | \$0       | \$0    | \$0       |
| •                            | Domestic water piping repairs                               | Boundary, 1 and 2<br>705-1E | \$20,100      | \$0                                 | \$0             | \$20,100          | \$0       | \$0       | \$0    | \$0       |
| •                            | New Kitchens  | Boundary, 1 and 2<br>705-1E | \$52,679      | \$0                                 | \$0             | \$0               | \$1,136   | \$51,544  | \$0    | \$0       |
| •                            | New Interior<br>Doors                                       | CRESTWOOD<br>DRIVE 705-2A   | \$35,571      | \$0                                 | \$0             | \$0               | \$13,467  | \$22,105  | \$0    | \$0       |

### **Capital Improvement Plan (CIP)**

Formula Funding and Special DHCD Award Planned Spending - Other funding not included

| Cap Hub<br>Project<br>Number | ,                        | Development(s)            | Total<br>Cost | Amount<br>Spent<br>Prior to<br>Plan | fy2024<br>Spent | fy2024<br>Planned | fy2025 | fy2026 | fy2027 | fy2028 |
|------------------------------|--------------------------|---------------------------|---------------|-------------------------------------|-----------------|-------------------|--------|--------|--------|--------|
| •                            | Replace Kitchens         | CRESTWOOD<br>DRIVE 705-2A | \$38,162      | \$0                                 | \$0             | \$36,459          | \$0    | \$0    | \$0    | \$0    |
| •                            | Fencing                  | OTIS STREET<br>705-2B     | \$6,431       | \$0                                 | \$0             | \$6,431           | \$0    | \$0    | \$0    | \$0    |
|                              | Driveway<br>Replacement. | OTIS STREET<br>705-2B     | \$22,974      | \$0                                 | \$0             | \$0               | \$0    | \$0    | \$0    | \$0    |

# Annual Plan Capital Improvement Plan

Prepared for Submittal to DHCD

### Capital Improvement Plan (CIP) Narrative

### **Including Requests to DHCD & Supporting Statements**

### 1. Request for increased spending flexibility.

DHCD designates a spending target (cap share) and an allowable spending range for each year of the CIP. A Housing Authority may request to shift the cap shares of the first three years in order to increase scheduling flexibility. A CIP utilizing this flexibility is called an Alternate CIP. The total spending over three years and over five years must continue to meet the limits set by DHCD. DHCD will approve an Alternate CIP only with acceptable justification and only if funding is available.

Northborough Housing Authority has submitted an Alternate CIP with the following justification:

 The TDC for a proposed project exceeds the Cap Share for a single year and it doesn't make sense to spread it

Several projects have funding divided over multiply years and this places some years over the capshare

### 2. Request for additional funding.

A Housing Authority may request additional funding from DHCD for projects that qualify as emergencies, required legal compliance upgrades, or sustainability improvements.

Northborough Housing Authority has requested \$100,581.00 in DHCD Emergency Reserve funding for project #215-167-01-001-23-819, ARPA Targeted Award:167-01 Fire Alarm System Northboro. Reason: HIS IS ARPA TARGETED> SHOULD BE COMPLIANCE RESRVE BUT SYSTEM ONLY ALLOWS ONE ENTRY

Northborough Housing Authority has requested \$490,050.00 in DHCD Compliance Reserve funding for project #215-667-01-0-23-817, ARPA Targeted: 667-1 Fed-Pacific panel replacement. Reason: This is an ARPA Targeted project

### 3. Overall goals of the Housing Authority's CIP

The NHA has deleted many project and restructured the CIP to reflect the accurate needs of the HA

#### 4. Changes from the Housing Authority's previous CIP

Every new CIP differs from the previous CIP because projects have been completed and a new year has been added with new projects. These changes and other significant changes to the content of the CIP are highlighted below:

As mentioned above many projects were deleted and new projects created to reflect the needs of the Housing authority

# Annual Plan Capital Improvement Plan

Prepared for Submittal to DHCD

### 5. Requirements of previous CIP approval

There were no special conditions attached to the approval of our previous CIP.

### 6. Quarterly capital reports

Our most recent quarterly capital report (form 80 and 90) was submitted on 07/13/2023.

### 7. Capital Planning System (CPS) updates

Our CPS facility data has been updated with current condition information, including changes resulting from projects completed in the past year, as of 07/20/2023.

### 8. Project priorities

All the projects in our CIP are high priority (Priority 1 and 2 projects).

### 9. High priority deficiencies

We have included all of our high priority (CPS priority 1 and 2) projects in our CIP.

### 10. Accessibility

We are not aware of any accessibility deficiencies in our portfolio.

### 11. Special needs development

Northborough Housing Authority has one or more special needs (167 or 689 programs) development. We have completed the service provider input process according to the required procedures detailed in the lease agreement and held an annual meeting with the service provider staff at all special needs developments as of 05/15/2023.

### 12. Energy and water consumption

Our 12 most recent monthly energy reports are for months 9/2021 to 9/2022.

The following table lists the DHCD thresholds for Per Unit Monthly (PUM) expense for electricity, natural gas, oil, and water use and the developments at the Housing Authority that have expenses in excess of the thresholds, if any.

|                | Electric        | Gas             | Oil             | Water           |
|----------------|-----------------|-----------------|-----------------|-----------------|
|                | PUM > Threshold | PUM > Threshold | PUM > Threshold | PUM > Threshold |
| Threshold PUM: | \$100           | \$80            | \$50            | \$60            |

667-01 705-1B

# Annual Plan Capital Improvement Plan

Prepared for Submittal to DHCD

The NHA is working to schedule a lean audit to look into the excessive energy usage

### 13. Energy or water saving initiatives

Northborough Housing Authority is currently pursuing energy or water-saving audits or grants as Kitchen and bathroom upgades

### 14. Vacancy rate

Our unadjusted vacancy rate reported to DHCD is as follows. (The unadjusted vacancy rate captured in these figures is the percentage of ALL housing units that are vacant, including both offline units being used for other purposes and units with DHCD vacancy waivers.)

3% c. 667 (DHCD Goal 2%)

0% c. 200 (DHCD Goal 2%)

12% c. 705 (DHCD Goal 2%)

Northborough Housing Authority will address the excess vacancies in the following manner: 07-1921 as well as typical unit turns will address the vacany issue

### Maintenance and Repair Plan

### **Maintenance Objective**

The goal of good property maintenance at a public housing authority is to serve the residents by assuring that the homes in which they live are decent, safe, and sanitary.

### **About This Maintenance and Repair Plan**

This Maintenance & Repair Plan consists of several subsections describing maintenance systems followed by charts showing typical preventive maintenance, routine maintenance, and unit inspection tasks and schedules. These subsections are:

- a. Classification and Prioritization of Maintenance Tasks Defines and prioritizes types of work to be accomplished by maintenance staff and vendors. Explains how the housing authority is expected to respond to work orders (tasks or requests) based on the work order classification.
- b. **Emergency Response System** Defines what constitutes an emergency and how to notify staff of an emergency.
- c. **Normal Maintenance Response System** How to contact the maintenance staff for a non-emergency request.
- d. **Work Order Management** Description of the housing authority's system for managing work orders (tasks and requests).
- e. **Maintenance Plan Narrative & Policy Statement** Self-assessment, basic information, and goals for the coming year, along with a description of the housing authority's maintenance program.
- f. **Preventive Maintenance Schedule** A listing and schedule of tasks designed to keep systems and equipment operating properly, to extend the life these systems and equipment, and to avoid unexpected breakdowns.
- g. **Routine Maintenance Schedule** A listing and schedule of ordinary maintenance tasks such as mopping, mowing, raking, and trash collection required to keep the facilities in good condition.
- h. **Unit Inspections** Scheduling of annual unit inspections.

#### **Classification and Prioritization of Maintenance Tasks**

Maintenance items are tracked as "work orders" and are classified in the following categories. They are prioritized in the order listed. The following classifications and prioritization are required by the Department of Housing and Community Development (DHCD).

- I. **Emergencies** Emergencies are only those conditions which are **immediately threatening** to the life or safety of our residents, staff, or structures.
  - Goal: initiated with 24 to 48 hours.
- II. Vacancy Refurbishment Work necessary to make empty units ready for new tenants.
  - After emergencies, the refurbishment of vacancies for immediate re-occupancy
    has the highest priority for staff assignments. Everyday a unit is vacant is a day of
    lost rent.
  - Goal: vacancy work orders are completed within 30 calendar days or if not completed within that timeframe, LHA has a waiver.
- III. **Preventive Maintenance** Work which must be done to **preserve and extend the useful life** of various elements of your physical property and avoid emergency situations.
  - A thorough Preventive Maintenance Program and Schedule that deals with all elements of the physical property is provided later in the document.
  - The Preventive Maintenance Program is reviewed and updated annually and as new systems and facilities are installed.
- IV. Programmed Maintenance Work which is important and is completed to the greatest extent possible within time and budget constraints. Programmed maintenance is grouped and scheduled to make its completion as efficient as possible. Sources of programmed maintenance include:
  - Routine Work includes those tasks that need to be done on a regular basis to keep our physical property in good shape. (Mopping, Mowing, Raking, Trash, etc.)
  - Inspections are the other source of programmed maintenance.
    - o Inspections are visual and operational examinations of parts of our property to determine their condition.
    - o All dwelling units, buildings and sites must be inspected at least annually.
    - O Goal: Inspection-generated work orders are completed within 30 calendar days from the date of inspection, OR if cannot be completed within 30 calendar days, are added to the Deferred Maintenance Plan or the Capital Improvement Plan in the case of qualifying capital repairs (unless health/safety issue).
- V. **Requested Maintenance** Work which is requested by residents or others, does not fall into any category above, and should be accomplished as time and funds are available.
  - Requests from residents or others for maintenance work which does not fall into one of the other categories has the lowest priority for staff assignment.
  - Goal: Requested work orders are completed in 14 calendar days from the date
    of tenant request or if not completed within that timeframe (and not a health or
    safety issue), the task is added and completed in a timely manner as a part of
    the Deferred Maintenance Plan and/or CIP.

### **Emergency Request System**

For emergency requests call the numbers listed here. Qualifying emergency work requests are listed below.

| METHOD                   | CONTACT INFO. | TIMES  |
|--------------------------|---------------|--------|
| Call Answering Service   | 508-393-2408  | 24 hrs |
| Call LHA at Phone Number | 508-393-2408  | 24 hrs |

List of Emergencies - Emergencies are those conditions which are immediately threatening to the life or safety of our residents, staff, or structures. The following is a list of typical conditions that warrant an emergency response. If there is an emergency condition whether or not enumerated on this list please notify the office or answering service at the numbers listed above. If you have any questions regarding this list or other matters that may constitute an emergency, please contact the Northborough Housing Authority main office.

| QUALIFYING EMERGENCY WORK REQUESTS                 |
|--|
| Fires of any kind (Call 911)                       |
| Gas leaks/ Gas odor (Call 911)                     |
| No electric power in unit                          |
| Electrical hazards, sparking outlets               |
| Broken water pipes, flood                          |
| No water/ unsafe water                             |
| Sewer or toilet blockage                           |
| Roof leak  |
| Lock outs  |
| Door or window lock failure                        |
| No heat  |
| No hot water                                       |
| Snow or ice hazard condition                       |
| Dangerous structural defects                       |
| Inoperable smoke/CO detectors, beeping or chirping |

### **Normal Maintenance Request Process**

Make normal (non-emergency) maintenance requests using the following methods:

| METHOD                        | CONTACT INFO.             | TIMES    |  |  |
|-------------------------------|---------------------------|----------|--|--|
| Text Phone Number             |                           |          |  |  |
| Call Answering Service        | 508-393-2408              | 24 hours |  |  |
| Call Housing Authority Office | 508-393-2408              | 24 hours |  |  |
| Submit Online at Website      |                           |          |  |  |
| Email to Following Email      | julie@northboroughhousing |          |  |  |
| Other                         |                           |          |  |  |

### **Work Order Management**

A. DHCD review of this housing authority's operations shows that the authority uses the following system for tracking work orders:

Type of work order system:

Work order classification used:

| Emergency       |   |
|-----------------|---|
| Vacancy         |   |
| Preventative    |   |
| Maintenance     |   |
| Routine         |   |
| Inspections     |   |
| Tenant Requests | · |

B. We also track deferred maintenance tasks in our work order system.

C. Our work order process includes the following steps:

| Step | Description   | Checked<br>steps are<br>used by LHA |
|------|---|-------------------------------------|
| 1    | Maintenance Request taken/submitted per the standard procedures listed above for the Emergency Request System and the Normal Maintenance Request Process. | <b>✓</b>                            |
| 2    | Maintenance Requests logged into the work system  | $\checkmark$                        |
| 3    | Work Orders generated   | $\checkmark$                        |
| 4    | Work Orders assigned  | <b>✓</b>                            |
| 5    | Work Orders tracked   | $\checkmark$                        |
| 6    | Work Orders completed/closed out  | <b>✓</b>                            |
| 7    | Maintenance Reports or Lists generated  | <b>✓</b>                            |

D. Additional comments by the LHA regarding work order management: We use PHA Network for work orders, all types.

#### Maintenance Plan Narrative

Following are Northborough Housing Authority's answers to questions posed by DHCD.

- A. Narrative Question #1: How would you assess your Maintenance Operations based on feedback you've received from staff, tenants, DHCD's Performance Management Review (PMR) & Agreed Upon Procedures (AUP), and any other sources?
  - We began randomized calls/talks to follow up on workorders and found the resident satisfaction to be high and corrected any issues that came to our attention. Our reviews and comments by the EOHLC and RCAT have and continue to be high during both our PMR and during major projects. We often shadow contractors to observe industry standards to maintain new equipment and our properties. We follow up on tenants, state and contractor suggestions and do our level best to provide the best possible service.
- B. Narrative Question #2: What changes have you made to maintenance operations in the past year?
  - NHA had an eight-month gap between directors, coupled with the retirement of a long-time maintenance mechanic and medical leave of another. After utilizing contractors to fill voids in service, we are now fully staffed. We are providing training and augment any gaps in our maintenance capabilities to provide the best experience possible for our tenants and making gains on our preventative maintenance plan.
- C. Narrative Question #3: What are your maintenance goals for this coming year?

With our staff back at full strength, we will respond to all emergencies first and return to our full preventative maintenance program. We will continue to train our new staff and expand our knowledge and capabilities to better serve our residents.

### D. Maintenance Budget Summary

The budget numbers shown below are for the consolidated budget only. They do not include values from supplemental budgets, if any.

|                                     | Total Regular Maintenance<br>Budget | Extraordinary<br>Maintenance Budget |
|-------------------------------------|-------------------------------------|-------------------------------------|
| Last Fiscal Year Budget             | \$269,270.00                        | \$30,000.00                         |
| Last Fiscal Year Actual<br>Spending | \$236,513.00                        | \$69,708.00                         |
| Current Fiscal Year<br>Budget       | \$287,884.00                        | \$30,000.00                         |

### E. Unit Turnover Summary

| # Turnovers Last Fiscal Year      | 13      |
|-----------------------------------|---------|
| Average time from date vacated to |         |
| make Unit "Maintenance Ready"     | 62 days |
| Average time from date vacated to |         |
| lease up of unit                  | 85 days |

#### **Attachments**

These items have been prepared by the Northborough Housing Authority and appear on the following pages:

<u>Preventive Maintenance Schedule</u> - a table of preventive maintenance items showing specific tasks, who is responsible (staff or vendor), and the month(s) they are scheduled

<u>Deferred Maintenance Schedule</u> - a table of maintenance items which have been deferred due to lack of resources.

## **Work Orders**

| Category | Next Scheduled | Description   | Location Type | Dev ID | Frequency           | Days To Skip | Month Name |
|----------|----------------|---|---------------|--------|---------------------|--------------|------------|
| Cleaning | 8/1/2023       | Clean Community Room, bathrooms, kitchen and offices. 2X a week. Restock paper goods.                             | General       | 667-1  | Monthly - first day | 0            | N/A        |
|          | 8/1/2023       | Clean Community Room, bathroom, kitchen, laundry room, porch area and entrances. Restock paper goods once a week. | General       | 667-2  | Monthly - first day | 0            | N/A        |
|          | 8/1/2023       | Powerwash buildings at HV including NAHC.   | General       | 667-2  | Annually            | 0            | N/A        |
|          | 8/1/2023       | Powerwash Crestwood Dr. houses.   | General       | 705-1  | Annually            | 0            | N/A        |
|          | 8/1/2023       | Powerwash Boundary St. house.   | General       | 705-1  | Annually            | 0            | N/A        |
|          | 8/1/2023       | Powerwash houses at 6, 8, 10, & 12 Otis St.   | General       | 705-1  | Annually            | 0            | N/A        |
|          | 8/1/2023       | Powerwash Bldg.'s at Rutland Rd.  | General       | 705-3  | Annually            | 0            | N/A        |
|          | 8/1/2023       | Powerwash 152 East Main St. Bldg.   | General       | 689    | Annually            | 0            | N/A        |
|          | 8/1/2023       | Powerwash 15 Greenwood Drive house.   | General       | 705-1  | Annually            | 0            | N/A        |
|          | 8/1/2023       | Powerwash 96 Northgate Road house.  | General       | 705-1  | Annually            | 0            | N/A        |
|          | 8/1/2023       | Powerwash 28 Emerson Road house.  | General       | 705-1  | Annually            | 0            | N/A        |
|          | 8/1/2023       | Powerwash 64 Birch Hill road house.   | General       | 705-1  | Annually            | 0            | N/A        |
|          | 10/14/2023     | Sweep, mop, and wax floors of front and back hallways of CV and HV 2x a year.                                     | General       | 667-1  | Every (nn) days     | 183          | N/A        |
|          | 11/3/2023      | Check and clean gutters and downspouts. Make any repairs if needed at 6 & 8 Otis St.                              | General       | 705-1  | Every (nn) days     | 183          | N/A        |
|          | 11/3/2023      | Check and clean gutters and downspouts. Make any repairs if needed at 10 & 12 Otis St.                            | General       | 705-1  | Every (nn) days     | 183          | N/A        |
|          | 11/3/2023      | Check and clean gutters and downspouts. Make any repairs if needed at 15 Greenwood Dr.                            | General       | 705-1  | Every (nn) days     | 183          | N/A        |
|          | 11/3/2023      | Check and clean gutters and downspouts. Make any repairs if needed at 18 & 20 Crestwood Dr.                       | General       | 705-1  | Every (nn) days     | 183          | N/A        |
|          | 11/3/2023      | Check and clean gutters and downspouts. Make any repairs if needed at 23 & 25 Crestwood Dr.                       | General       | 705-1  | Every (nn) days     | 183          | N/A        |
|          | 11/3/2023      | Check and clean gutters and downspouts. Make any repairs if needed at 28 Emerson Rd.                              | General       | 705-1  | Every (nn) days     | 183          | N/A        |
|          | 11/3/2023      | Check and clean gutters and downspouts. Make any repairs if needed at 64 Birch Hill Rd.                           | General       | 705-1  | Every (nn) days     | 183          | N/A        |
|          | 11/3/2023      | Check and clean gutters and downspouts. Make any repairs if needed at 96 Northgate Rd.                            | General       | 705-1  | Every (nn) days     | 183          | N/A        |

## **Work Orders**

| Category                   | Next Scheduled | Description   | Location Type | Dev ID | Frequency           | Days To Skip | Month Name |
|----------------------------|----------------|---|---------------|--------|---------------------|--------------|------------|
| Cleaning                   | 11/3/2023      | Check and clean gutters and downspouts. Make any repairs if needed at 166 Boundary St. Unit #1 and Unit #2.   | General       | 705-1  | Every (nn) days     | 183          | N/A        |
|                            | 11/3/2023      | Check and clean gutters and downspouts. Make any repairs if needed at Heritage Village all Buildings including NAHC.  | General       | 667-2  | Every (nn) days     | 183          | N/A        |
|                            | 11/3/2023      | Check and clean gutters and downspouts. Make any repairs if needed at Rutland Road all Buildings.   | General       | 705-3  | Every (nn) days     | 183          | N/A        |
| Electrical Work            | 9/1/2023       | Inspect emergency lighting in front and back hallways in all buildings of Heritage Village for annual inspection.   | General       | 667-2  | Annually            | 0            | N/A        |
|                            | 4/1/2024       | Inspect emergency lighting in front and back hallways in all buildings of Colonial Village for annual inspection.   | General       | 667-1  | Annually            | 0            | N/A        |
| Heating/Ventilza tion/A.C. | 8/1/2023       | Check and or change filter for air handler unit on 1st and 2nd floors. The new size filter used is 24x24x4 Qty. 1 and it's a pleated Merv 8 air filter.   | General       | 689    | Monthly - first day | 0            | N/A        |
|                            | 8/1/2023       | Inspect all components of HVAC system and hot water heaters at Heritage Village and Otis St.  | General       | 667-2  | Monthly - first day | 0            | N/A        |
|                            | 8/1/2023       | Inspect components in mechanical rooms of Rutland Rd.   | General       | 705-3  | Monthly - first day | 0            | N/A        |
|                            | 8/1/2023       | Inspect all components in mechanical rooms at 152 East Main St. Check to make sure there is no gelling in condensate drain lines. Make sure air filters on hot water heaters are cleaned and free of debris. Check outdoor units on cement slab on side of building. Clean coils if needed. | General       | 689    | Monthly - first day | 0            | N/A        |
|                            | 9/1/2023       | Do PM on HTP Elite Premier EP-110 high efficiency boiler and all its components for Otis St.  | General       | 705-1  | Annually            | 0            | N/A        |
|                            | 9/1/2023       | Do PM on HTP Elite Premier EP-150 High Efficiency Boiler and all its components for Heritage Village.   | General       | 667-2  | Annually            | 0            | N/A        |
|                            | 10/1/2023      | Heating season for RTU's 1&2. Inspect air filters. Replace if necessary. Chk. supply fan motor bearings,repair or replace the motor as necessary,inspect both the main unit control panel & heat section control box,clean burner area,verify gas heat system operates properly.            | General       | 667-1  | Annually            | 0            | N/A        |

## **Work Orders**

| Category                   | Next Scheduled | Description   | Location Type | Dev ID | Frequency           | Days To Skip | Month Name |
|----------------------------|----------------|---|---------------|--------|---------------------|--------------|------------|
| Heating/Ventilza tion/A.C. | 10/1/2023      | Turn on heat for in front & back hallways by turning on breaker in front hallways.  | General       | 667-1  | Annually            | 0            | N/A        |
|                            | 10/1/2023      | Turn up heat in front & back hallways by using t-<br>stats in front & back hallways.  | General       | 667-2  | Annually            | 0            | N/A        |
| 10/1/2023                  |                | Do Preventative Maintenance for boilers at Rutland Rd. Chk. for leaks, all operations, test safety relief valves, expansion tanks, air vents, scoops, pressure regulator, zone valves, electrical connections, indirect-fired water heaters, shut offs. Refer to Weil-McLain Gold GV water boiler-Series 3.   | General       | 705-3  | Annually            | 0            | N/A        |
|                            | 5/1/2024       | Schedule cleaning of boilers and furnaces for 166<br>Boundary St. #1 & 2, 15 Greenwood St., 28<br>Emerson Rd., and 64 Birch Hill Rd. with Northboro<br>Oil.   | General       | 705-1  | Annually            | 0            | N/A        |
|                            | 6/1/2024       | Turn off hall heats for summer months by shutting off breaker in front hallway.   | General       | 667-1  | Annually            | 0            | N/A        |
|                            | 6/1/2024       | Turn down heat in front and back hallways by using the t-stats for summer months.   | General       | 667-2  | Annually            | 0            | N/A        |
|                            | 6/3/2024       | Cooling season for RTU's 1 & 2. Chk. drain pans & condensate piping,inspect evaporator & condenser coils clean if necessary,chk. fan & motor bearings,inspect damper hinges & pins lube w/white grease,chk. fan shaft bearings,chk.supply fan belt replace/adjust if necessary,chk. wire terminal connections w/unit running chk. & record ambient temp.,compressor suction & discharge pressures,chk. filters chg. if necessary. | General       | 667-1  | Annually            | 0            | N/A        |
| Landscaping<br>Work        | 8/1/2023       | Mow lawn, weedwack, and blowoff walkways at CV weekly or as needed.   | General       | 667-1  | Monthly - first day | 0            | N/A        |
|                            | 8/1/2023       | Mow lawn, weedwack, and blowoff walkways at HV weekly or as needed.   | General       | 667-2  | Monthly - first day | 0            | N/A        |
|                            | 8/1/2023       | Mow lawn, weedwack, and blowoff driveway at RR weekly or as needed.   | General       | 705-3  | Monthly - first day | 0            | N/A        |
|                            | 8/1/2023       | Mow lawn, weedwack, and blow-off walkways at 12 Otis weekly or as needed.   | General       | 705-1  | Monthly - first day | 0            | N/A        |
|                            | 10/1/2023      | Remove fallen leaves and branches at Colonial Village.  | General       | 667-1  | Monthly - first day | 0            | N/A        |

## **Work Orders**

| Category              | Next Scheduled | Description   | Location Type | Dev ID | Frequency           | Days To Skip | Month Name |
|-----------------------|----------------|---|---------------|--------|---------------------|--------------|------------|
| Landscaping<br>Work   | 10/1/2023      | Remove fallen leaves and branches from Heritage Village.  | General       | 667-2  | Monthly - first day | 0            | N/A        |
|                       | 10/1/2023      | Remove fallen leaves and broken branches from Rutland Road.   | General       | 705-3  | Monthly - first day | 0            | N/A        |
|                       | 10/1/2023      | Remove fallen leaves and broken branches from 12 Otis St.   | General       | 705-1  | Monthly - first day | 0            | N/A        |
|                       | 3/1/2024       | Start spring clean-up Colonial Village.   | General       | 667-1  | Annually            | 0            | N/A        |
|                       | 3/1/2024       | Start spring clean-up at Heritage Village.  | General       | 667-2  | Annually            | 0            | N/A        |
|                       | 3/1/2024       | Start spring clean-up at Rutland Rd. and handicapped unit 16 Rutland Rd.  | General       | 705-3  | Annually            | 0            | N/A        |
|                       | 3/1/2024       | Start spring clean-up at 12 Otis St.  | General       | 705-1  | Annually            | 0            | N/A        |
|                       | 4/1/2024       | Service all lawn equipment at CV and HV for upcoming mowing season.   | General       | 667-1  | Annually            | 0            | N/A        |
|                       | 4/1/2024       | Service lawnmowers at scattered sites for upcoming mowing season.   | General       | 705-1  | Annually            | 0            | N/A        |
|                       | 6/4/2024       | Trim shrubs at CV.  | General       | 667-1  | Annually            | 0            | N/A        |
|                       | 6/11/2024      | Trim shrubs at HV.  | General       | 667-2  | Annually            | 0            | N/A        |
|                       | 6/18/2024      | Trim shrubs at 12 Otis St. and 16 RR.   | General       | 705-1  | Annually            | 0            | N/A        |
| Miscellaneous<br>Work | 8/1/2023       | Schedule sprinkler testing for 152 East Main St. with Impact Fire.  | General       | 689    | Annually            | 0            | N/A        |
|                       | 8/1/2023       | Inspect hot water heaters in the back hallways of CV.   | General       | 667-1  | Monthly - first day | 0            | N/A        |
|                       | 9/1/2023       | Schedule annual inspections for Heritage Village and NAHC.  | General       | 667-2  | Annually            | 0            | N/A        |
|                       | 9/1/2023       | Schedule fire extinguisher testing for CV,HV,RR garage and 152 E. Main St. with Impact Fire.  | General       | 667-1  | Annually            | 0            | N/A        |
|                       | 9/1/2023       | Change batteries and test all CO2 detectors. Change all batteries and test smoke detectors for all apartments and front and back hallways of buildings for annual inspection at Heritage Village. | General       | 667-2  | Annually            | 0            | N/A        |
|                       | 10/7/2023      | Schedule Big Blue Bug Solutions for 15 Heritage Village every 4 months.   | General       | 667-2  | Every (nn) days     | 122          | N/A        |
|                       | 11/1/2023      | Change batteries and test all smoke detectors for Rutland Rd. annual inspection.  | General       | 705-3  | Annually            | 0            | N/A        |
|                       | 11/1/2023      | Change batteries and test all CO2 detectors at Rutland Rd. for the annual inspection.   | General       | 705-3  | Annually            | 0            | N/A        |

## **Work Orders**

| Category              | Next Scheduled | Description  | Location Type | Dev ID | Frequency       | Days To Skip | Month Name |
|-----------------------|----------------|--|---------------|--------|-----------------|--------------|------------|
| Miscellaneous<br>Work | 11/1/2023      | Schedule annual inspections for Rutland Rd. Bldg.'s 2-24.  | General       | 705-3  | Annually        | 0            | N/A        |
|                       | 11/1/2023      | Put furniture and rug away for the winter season.  | General       | 667-2  | Annually        | 0            | N/A        |
|                       | 11/3/2023      | LOF, and inspection sticker for 2011 F350. Bring truck to MGM.<br>LOF is 2x a year. Sticker is annually.   | General       | 667-1  | Every (nn) days | 183          | N/A        |
|                       | 11/3/2023      | LOF, inspection sticker, service and install sander on 2014 F350 at MGM. LOF is 2x a year. Inspection and sander is annually.  | General       | 667-1  | Every (nn) days | 183          | N/A        |
|                       | 11/3/2023      | Schedule Bigelow Electrical for preventative maintenance on generator. 2X a year.  | General       | 667-1  | Every (nn) days | 183          | N/A        |
|                       | 3/1/2024       | Call Priority Fire and Security to schedule fire alarm testing for Colonial Village, Heritage Village, 152 East Main St. and 1 Heritage Village.                     | General       | AP     | Annually        | 0            | N/A        |
|                       | 4/1/2024       | Schedule annual inspections at Colonial Village for Bldg.'s 2,4,6,8,10, & 12.  | General       | 667-1  | Annually        | 0            | N/A        |
|                       | 5/1/2024       | Test all smoke detectors for all apartments at Colonial Village on annual inspection.  | General       | 667-1  | Annually        | 0            | N/A        |
|                       | 5/1/2024       | Prepare Heritage Village porch for tenants. Clean furniture, mop floor, put down carpet and cushions, fix any ripped screens.  | General       | 667-2  | Annually        | 0            | N/A        |
|                       | 5/1/2024       | Schedule annual inspections at Colonial Village for Bldg.'s 14,16,18,20,22 & 24.   | General       | 667-1  | Annually        | 0            | N/A        |
|                       | 6/1/2024       | Schedule annual inspections at Colonial Village for Bldg.'s 28,30,32,34,36 & 38.   | General       | 667-1  | Annually        | 0            | N/A        |
|                       | 7/1/2024       | Check storm drains.  | General       | 667-1  | Annually        | 0            | N/A        |
|                       | 7/1/2024       | Check storm drains.  | General       | 667-2  | Annually        | 0            | N/A        |
|                       | 7/1/2024       | Check storm drains.  | General       | 705-3  | Annually        | 0            | N/A        |
|                       | 7/30/2024      | Change batteries and test CO2 detectors. Change batteries and test all smoke detectors on annual inspections at 6 Otis St., 8 Otis St., 10 Otis St., and 12 Otis St. | General       | 705-1  | Annually        | 0            | N/A        |
|                       | 7/30/2024      | Change batteries and test CO2 detectors. Change batteries and test all smoke detectors for annual inspection at 15 Greenwood Dr.                                     | General       | 705-1  | Annually        | 0            | N/A        |

Work Orders

| Category                    | Next Scheduled | Description  | Location Type | Dev ID | Frequency | Days To Skip | Month Name |
|-----------------------------|----------------|--|---------------|--------|-----------|--------------|------------|
| Miscellaneous<br>Work       | 7/30/2024      | Change batteries and test CO2 detectors. Change batteries and test all smoke detectors for annual inspection at 28 Emerson Rd.   | General       | 705-1  | Annually  | 0            | N/A        |
|                             | 7/30/2024      | Change batteries and test CO2 detectors.<br>Change batteries and test all smoke detectors on<br>annual inspection at 64 Birch Hill Rd.   | General       | 705-1  | Annually  | 0            | N/A        |
|                             | 7/30/2024      | Change batteries and test CO2 detectors. Change batteries and test all smoke detectors on annual inspection at 96 Northgate Rd.  | General       | 705-1  | Annually  | 0            | N/A        |
|                             | 7/30/2024      | Change batteries and test CO2 detectors. Change batteries and test all smoke detectors on annual inspection at Boundary St. Unit # 1 and Unit # 2.                                   | General       | 705-1  | Annually  | 0            | N/A        |
|                             | 7/30/2024      | Change batteries and test smoke detectors at 18, 20, 23, & 25 Crestwood Dr. for annual inspection.   | General       | 705-1  | Annually  | 0            | N/A        |
| Plowing/Roadwo<br>rk/Paving | 10/1/2023      | Service all snow removal equipment, inventory ice melt, shovels, wipers for trucks, de-icer and put up reflectors at electrical panel on walkway and cleanouts for all CV buildings. | General       | 667-1  | Annually  | 0            | N/A        |
|                             | 4/29/2024      | Service all snow removal equipment and prep for storage.   | General       | 667-1  | Annually  | 0            | N/A        |
| Plumbing Work               | 3/1/2024       | Schedule pumping septic system at Boundary St. Unit #1 & 2 with Northboro Septic.  | General       | 705-1  | Annually  | 0            | N/A        |
|                             | 3/1/2024       | Schedule Northboro Septic pumping for 2-24 RR,64 Birch Hill Rd., 6-8 Otis St., 10-12 Otis St., and 152 East Main St.   | General       | 689    | Annually  | 0            | N/A        |

### **Deferred Maintenance Plan**

| ltem  | Date added to<br>Deferred<br>Maintenance<br>Plan | Location or<br>Unit Number | Reason<br>Deferred | Estimated<br>Cost | Original Work<br>Order Number | Target<br>Completion<br>Date | Actual<br>Completion<br>Date | Other<br>Comments |
|---|--|----------------------------|--------------------|-------------------|-------------------------------|------------------------------|------------------------------|-------------------|
| Powerwash buildings at HV including NAHC.   | 45139  | 667-2                      |                    |                   |                               | Annually                     |                              |                   |
| Powerwash Crestwood Dr. houses.             | 45139  | 705-1                      |                    |                   |                               | Annually                     |                              |                   |
| Powerwash Boundary St. house.               | 45139  | 705-1                      |                    |                   |                               | Annually                     |                              |                   |
| Powerwash houses at 6, 8, 10, & 12 Otis St. | 45139  | 705-1                      |                    |                   |                               | Annually                     |                              |                   |
| Powerwash Bldg.'s at Rutland Rd.            | 45139  | 705-3                      |                    |                   |                               | Annually                     |                              |                   |
| Powerwash 152 East Main St. Bldg.           | 45139  | 689                        |                    |                   |                               | Annually                     |                              |                   |
| Powerwash 15 Greenwood Drive house.         | 45139  | 705-1                      |                    |                   |                               | Annually                     |                              |                   |
| Powerwash 96 Northgate Road house.          | 45139  | 705-1                      |                    |                   |                               | Annually                     |                              |                   |
| Powerwash 28 Emerson Road house.            | 45139  | 705-1                      |                    |                   |                               | Annually                     |                              |                   |
| Powerwash 64 Birch Hill road house.         | 45139  | 705-1                      |                    |                   |                               | Annually                     |                              |                   |
|   |  |                            |                    |                   |                               |                              |                              |                   |
|   |  |                            |                    |                   |                               |                              |                              |                   |
|   |  | _                          |                    |                   |                               |                              |                              | _                 |
|   |  |                            |                    |                   |                               |                              |                              |                   |

### **Operating Budget**

The tables on the following pages show the approved budget and actual income and spending per budget account (row) for the fiscal year ending 12/31/2022. It also shows the approved budget for the current year (2023) if there is one, and the percent change from last year's spending to this year's approved budget. The final column shows the current approved amount for each account divided by the number of housing units and by 12 months to show the amount per unit per month (PUM). The chart does not show a draft budget for the coming fiscal year as that will typically be developed in the final month of the fiscal year.

The budget format and accounts are mandated by the Department of Housing and Community Development (DHCD). For a better understanding of the accounts and discussion of special situations see the notes following the budget tables and the "Definitions of Accounts" at the end of this section.

The LHA maintains a consolidated budget (400-1) for all state-aided 667 (Elderly), 200 (family), and 705 (scattered site family) developments owned by the LHA. It does not maintain separate budgets for each development.

### **Operating Reserve**

The LHA's operating reserve is the amount of funds that an LHA sets aside to sustain itself during lean years, or to remedy urgent health and safety concern or address deferred maintenance items. In addition, while DHCD approves a fixed non-utility operating budget level for every LHA (called the Allowable Non-Utility Expense Level, or ANUEL), LHAs can propose a budget that exceeds that level, with the additional cost to be funded from the Operating Reserve, as long as the reserve will still remain above the minimum threshold set by DHCD.

DHCD defines a full (100%) Operating Reserve (OR) amount to be equal to one-half of the previous year's operating expenses and requires LHAs to maintain a minimum OR of 35% of this amount to cover any unplanned but urgent needs that may arise during the year and that can't be funded by the operating budget. If the reserve is between 20% and 35% of the full level, the LHA must obtain prior written approval from DHCD to spend reserve funds, unless the expense is to resolve a health and safety issue. If the reserve is below the 20% level, the LHA can only spend OR funds on health and safety issues. In both cases, the LHA should address the health and safety issue immediately but must retroactively inform DHCD and obtain its approval.

The Northborough Housing Authority operating reserve at the end of fiscal year 2022 was \$1,178,476.00, which is 216.6% of the full reserve amount defined above.

Consolidated Budget (400-1) for all state-aided 667 (Elderly), 200 (family), and 705 (scattered site family) developments owned by Northborough Housing Authority.

|         | owned by Northborough Housing Authority.   |                |                |                |             |                 |  |  |
|---------|--|----------------|----------------|----------------|-------------|-----------------|--|--|
| REVENUE |  |                |                |                |             |                 |  |  |
|         |  | 2022           | 2022 Actual    | 2023           | % Change    | 2023<br>Dollars |  |  |
|         |  | Approved       | Amounts        | Approved       | from 2022   | Budgeted        |  |  |
| Account |  | Revenue        | Received       | Revenue        | Actual to   | per Unit per    |  |  |
| Number  | Account Class                              | Budget         |                | Budget         | 2023 Budget | Month           |  |  |
| 3110    | Shelter Rent - Tenants                     | \$815,520.00   | \$857,088.00   | \$852,576.00   | -0.5%       | \$546.52        |  |  |
| 3111    | Shelter Rent - Tenants - Fraud/Retroactive | \$0.00         | \$2,814.00     | \$0.00         | -100%       | \$0.00          |  |  |
| 3115    | Shelter Rent - Federal Section 8           | \$0.00         | \$0.00         | \$0.00         | 0%          | \$0.00          |  |  |
| 3190    | Nondwelling Rentals                        | \$0.00         | \$0.00         | \$0.00         | 0%          | \$0.00          |  |  |
| 3400    | Administrative Fee - MRVP                  | \$0.00         | \$0.00         | \$0.00         | 0%          | \$0.00          |  |  |
| 3610    | Interest on Investments -<br>Unrestricted  | \$930.00       | \$10,021.00    | \$6,000.00     | -40.1%      | \$3.85          |  |  |
| 3611    | Interest on Investments - Restricted       | \$0.00         | \$0.00         | \$0.00         | 0%          | \$0.00          |  |  |
| 3690    | Other Revenue                              | \$9,300.00     | \$6,573.00     | \$9,300.00     | 41.5%       | \$5.96          |  |  |
| 3691    | Other Revenue - Retained                   | \$69,000.00    | \$104,942.00   | \$73,000.00    | -30.4%      | \$46.79         |  |  |
| 3692    | Other Revenue - Operating Reserves         | \$71,517.00    | \$0.00         | \$70,291.00    | 100%        | \$45.06         |  |  |
| 3693    | Other Revenue - Energy Net Meter           | \$0.00         | \$0.00         | \$35,000.00    | 100%        | \$22.44         |  |  |
| 3801    | Operating Subsidy - DHCD (4001)            | \$154,854.00   | \$151,899.00   | \$162,597.00   | 7%          | \$104.23        |  |  |
| 3802    | Operating Subsidy - MRVP Landlords         | \$0.00         | \$0.00         | \$0.00         | 0%          | \$0.00          |  |  |
| 3803    | Restricted Grants Received                 | \$0.00         | \$0.00         | \$0.00         | 0%          | \$0.00          |  |  |
| 3920    | Gain/Loss From Sale/Disp. of Prop.         | \$0.00         | \$0.00         | \$0.00         | 0%          | \$0.00          |  |  |
| 3000    | TOTAL REVENUE                              | \$1,121,121.00 | \$1,133,337.00 | \$1,208,764.00 | 6.7%        | \$774.85        |  |  |

Consolidated Budget (400-1) for all state-aided 667 (Elderly), 200 (family), and 705 (scattered site family) developments owned by Northborough Housing Authority.

#### **EXPENSES** % Change 2023 2023 2022 **Dollars** from 2022 2022 Actual **Approved** Approved Budgeted Actual to Amounts Account Expense Expense per Unit per 2023 Budget. Spent Number Account Class Budget **Budget** Month \$245,896.00 \$213,779.00 15% \$157.63 4110 Administrative Salaries \$234,372.00 \$0.00 4120 Compensated Absences \$0.00 \$11.961.00 \$0.00 -100% \$3,500.00 \$4,000.00 \$2.56 4130 Legal \$0.00 100% \$0.00 4140 Members Compensation \$0.00 \$0.00 \$0.00 0% \$4.06 4150 Travel & Related Expenses \$6,328.00 \$390.00 \$6.328.00 1522.6% Accounting Services \$6.08 \$9,049.00 4170 \$8,994.00 \$9,480.00 5.4% \$4,500.00 \$2.88 \$3,780.00 \$3,780.00 19% 4171 Audit Costs \$0.00 4180 Penalties & Interest \$0.00 \$0.00 \$0.00 0% 4190 Administrative Other \$32,197.00 \$41,530.00 \$31,743.00 -23.6% \$20.35 \$500.00 \$0.32 4191 Tenant Organization \$500.00 \$0.00 100% \$289,726.00 \$280,434.00 \$302,447.00 \$193.88 4100 TOTAL ADMINISTRATION 7.8% 4310 lWater \$62,900.00 \$50,986.00 \$59,075.00 15.9% \$37.87 4320 \$134,100.00 \$191,700.00 \$122.88 Electricity \$167,638.00 14.4% \$11,500.00 \$14,648.00 \$18,676.00 \$11.97 4330 lGas 27.5% \$14,025.00 \$8.99 4340 lFuel \$12,375.00 \$16,054.00 -12.6% 4360 Net Meter Utility Debit/Energy \$66,000.00 \$95,446.00 \$70,000.00 -26.7% \$44.87 Conservation \$4,000.00 \$11,346.00 \$4,000.00 4390 Other -64.7% \$2.56 Solar Operator Costs \$64,000.00 \$69,009.00 \$70,000.00 \$44.87 4391 1.4% Net Meter Utility Credit (Negative \$-164,455.00 4392 \$-130,000.00 \$-140,000.0 -14.9% \$-89.74 (Amount 4300 TOTAL UTILITIES \$224,875.00 \$260,672.00 \$287,476.00 10.3% \$184.28

Consolidated Budget (400-1) for all state-aided 667 (Elderly), 200 (family), and 705 (scattered site family) developments owned by Northborough Housing Authority.

### **EXPENSES**

| LAFLINGLS |                                     | 1              | T.             | T              | 1           | 1            |
|-----------|-------------------------------------|----------------|----------------|----------------|-------------|--------------|
|           |                                     | 2022           | 2022 Actual    | 2023           | % Change    | 2023 Dollars |
|           |                                     | Approved       | Amounts        | Approved       | from 2022   | Budgeted per |
| Account   |                                     | Expense        | Spent          | Expense        | Actual to   | Unit per     |
| Number    | Account Class                       | Budget         |                | Budget         | 2023 Budget | Month        |
| 4410      | Maintenance Labor                   | \$177,080.00   | \$160,778.00   | \$181,074.00   | 12.6%       | \$116.07     |
| 4420      | Materials & Supplies                | \$28,190.00    | \$34,705.00    | \$31,810.00    | -8.3%       | \$20.39      |
| 4430      | Contract Costs                      | \$64,000.00    | \$41,030.00    | \$75,000.00    | 82.8%       | \$48.08      |
| 4400      | TOTAL MAINTENANCE                   | \$269,270.00   | \$236,513.00   | \$287,884.00   | 21.7%       | \$184.54     |
| 4510      | Insurance                           | \$34,479.00    | \$29,970.00    | \$38,550.00    | 28.6%       | \$24.71      |
| 4520      | Payment in Lieu of Taxes            | \$9,565.00     | \$8,118.00     | \$9,526.00     | 17.3%       | \$6.11       |
| 4540      | Employee Benefits                   | \$184,298.00   | \$194,545.00   | \$205,935.00   | 5.9%        | \$132.01     |
| 4541      | Employee Benefits - GASB 45         | \$0.00         | \$130,422.00   | \$0.00         | -100%       | \$0.00       |
| 4542      | Pension Expense - GASB 68           | \$0.00         | \$9,238.00     | \$0.00         | -100%       | \$0.00       |
| 4570      | Collection Loss                     | \$2,000.00     | \$758.00       | \$1,000.00     | 31.9%       | \$0.64       |
| 4571      | Collection Loss - Fraud/Retroactive | \$0.00         | \$2,814.00     | \$0.00         | -100%       | \$0.00       |
| 4580      | Interest Expense                    | \$0.00         | \$0.00         | \$0.00         | 0%          | \$0.00       |
| 4590      | Other General Expense               | \$0.00         | \$0.00         | \$0.00         | 0%          | \$0.00       |
| 4500      | TOTAL GENERAL EXPENSES              | \$230,342.00   | \$375,865.00   | \$255,011.00   | -32.2%      | \$163.47     |
| 4610      | Extraordinary Maintenance           | \$30,000.00    | \$69,708.00    | \$30,000.00    | -57%        | \$19.23      |
| 4611      | Equipment Purchases - Non           | \$16,000.00    | \$4,772.00     | \$5,000.00     | 4.8%        | \$3.21       |
|           | Capitalized                         |                |                |                |             |              |
| 4612      | Restricted Reserve Expenditures     | \$0.00         | \$0.00         | \$0.00         | 0%          | \$0.00       |
| 4715      | Housing Assistance Payments         | \$0.00         | \$0.00         | \$0.00         | 0%          | \$0.00       |
| 4801      | Depreciation Expense                | \$0.00         | \$222,694.00   | \$0.00         | -100%       | \$0.00       |
| 4600      | TOTAL OTHER EXPENSES                | \$46,000.00    | \$297,174.00   | \$35,000.00    | -88.2%      | \$22.44      |
| 4000      | TOTAL EXPENSES                      | \$1,060,213.00 | \$1,450,658.00 | \$1,167,818.00 | -19.5%      | \$748.60     |

Consolidated Budget (400-1) for all state-aided 667 (Elderly), 200 (family), and 705 (scattered site family) developments owned by Northborough Housing Authority.

### SUMMARY

| SUMMAN  |                                       |                |                |                |                       |                             |
|---------|---------------------------------------|----------------|----------------|----------------|-----------------------|-----------------------------|
|         |                                       | 2022           | 2022 Actual    | 2023           | % Change<br>from 2022 | 2023<br>Dollars<br>Budgeted |
| Account | Account Class                         | Approved       |                | Approved       | Actual to             | per Unit per                |
| Number  | Account Class                         | Budget         |                | Budget         | 2023 Budget           | Month                       |
| 3000    | TOTAL REVENUE                         | \$1,121,121.00 | \$1,133,337.00 | \$1,208,764.00 | 6.7%                  | \$774.85                    |
| 4000    | TOTAL EXPENSES                        | \$1,060,213.00 | \$1,450,658.00 | \$1,167,818.00 | -19.5%                | \$748.60                    |
| 2700    | NET INCOME (DEFICIT)                  | \$60,908.00    | \$-317,321.00  | \$40,946.00    | -112.9%               | \$26.25                     |
| 7520    | Replacements of Equip Capitalized     | \$10,000.00    | \$0.00         | \$0.00         | 0%                    | \$0.00                      |
| 7540    | Betterments & Additions - Capitalized | \$200,000.00   | \$9,550.00     | \$200,000.00   | 1994.2%               | \$128.21                    |
| 7500    | TOTAL NONOPERATING EXPENDITURES       | \$210,000.00   | \$9,550.00     | \$200,000.00   | 1994.2%               | \$128.21                    |
| 7600    | EXCESS REVENUE OVER EXPENSES          | \$-149,092.00  | \$-326,871.00  | \$-159,054.00  | -51.3%                | \$-101.96                   |

### **Explanation of Budget Accounts**

The following explains how each of the line items is to be prepared.

- <u>3110</u>: <u>Shelter Rent:</u> The shelter rent projection should be based on the current rent roll plus anticipated changes expected from annual rent re-determinations or as a result of regulatory amendments.
- 3111: Shelter Rent Tenants Fraud/Retroactive: This account should be used for the reporting of total rent receipts from residents due to unreported income. These are often called fraud or retroactive balances. In cases where deficit LHAs discover, pursue cases, and have entered into a written fraud/retroactive repayment agreement with a present or former tenant who did not report income, the LHA will be allowed to retain two-thirds of the funds recovered. One third of the total dollar amount recovered should be included in the LHA's quarterly or year-end Operating Statement as Shelter Rent, account #3111, and two-thirds of this total dollar amount should be included in Other Revenue-Retained, account #3691.
- <u>3115</u>: Shelter Rent Section 8: This account applies only to those developments receiving support through the federal government's Housing and Urban Development (HUD) Section 8 New Construction and/or Substantial Rehab Programs.
- <u>3190: Non-Dwelling Rental:</u> This account should be credited with the rents, other than tenants rents reported in line 3110 and 3115, including charges for utilities and equipment, billed to lessees of non-dwelling facilities as well as apartments rented for non-dwelling purposes, such as social service programs.
- <u>3400: Administrative Fee- MRVP/AHVP</u>: This account should be credited with Administrative Fees to be received for the MRVP/AHVP Program. The MRVP/AHVP administrative fee is \$50.00 per unit per month, as of July 1, 2020.
- <u>3610: Interest on Investments Unrestricted:</u> This account should be credited with interest earned on unrestricted administrative fund investments.
- <u>3611: Interest on Investments Restricted:</u> This account should be credited with interest earned on restricted administrative fund investments. For example, an LHA may receive a grant whose use is restricted to a specific purpose, and the interest income earned on that grant may also be restricted to the same purpose.
- <u>3690: Other Operating Revenues</u>: This account should be credited with income from the operation of the project that cannot be otherwise classified. Income credits to this account include, but are not limited to, penalties for delinquent payments, rental of equipment, charges for use of community space, charges to other projects or programs for the use of central office management and maintenance space, commissions and profits from vending machines, including washing machines, and certain charges to residents for additional services, materials, and/or repairs of damage caused by neglect or abuse in accordance with the Department's regulations on lease provisions.
- <u>3691: Other Revenue Retained</u>: This account should be credited with certain miscellaneous revenue to be <u>retained</u> by the LHA, and which is not used to reduce the amount of operating subsidy the LHA is due. The most common examples for this account is receipts for the rental of roof antennas to cell phone providers and net meter credits earned on electricity bills from Net Meter Power Purchase Agreements (PPA's). Generally, surplus LHAs may retain 100% of these savings and deficit LHAs may retain 25% of the savings, with

the 75% balance used to offset its need for operating subsidy. However, for the period 7/1/16 through 6/30/20, all deficit LHAs may keep 100% of the net meter credit savings, while they can keep 50% effective 7/1/2020.

3692: Other Revenue - Operating Reserves: This account should be credited with funds that LHAs plan to utilize from their operating reserve accounts in excess of the Allowable Non-Utility Expense Level (ANUEL). To be approvable, LHA must maintain the DHCD prescribed operating reserve minimum level after deducting the amount budgeted. The only exception to this is when the expenses are for health and safety issues.

3693: Other Revenue – Net Meter: This account should normally be credited with 75% of the total net meter credit savings realized by a deficit LHA, while surplus LHAs with net meter credit savings would enter \$0 here. Savings are calculated as the value of the net meter credits appearing on the LHA's electric bills (or, in some cases, paid in cash to the LHA by their utility company), minus the cost of the payments made to the solar power developer under their Power Purchase Agreement (PPA). Deficit LHAs normally may retain 25% of the savings. That amount should be included as Other Revenue – Retained on line #3691. However, please note that for the period 7/1/16 through 6/30/20 all LHAs may retain 100% of their total net meter credit savings, and should report those savings as Other Revenue – Retained on line #3691. LHAs can keep 50% of savings effective 7/1/2020.

<u>3801</u>: Operating Subsidy – DHCD (400-1): This account represents all state-funded operating subsidy to be received and or to be earned for the fiscal year. At the end of each fiscal year, this account will be adjusted in the operating statement to equal the actual subsidy earned by the LHA.

### 3802: Operating Subsidy – MRVP/AHVP Landlords:

The credit balance in this account represents the anticipated total receipts from DHCD during the fiscal year for housing assistance payments to landlords. At the end of each fiscal year this account will be adjusted to equal the actual subsidy earned.

<u>3920: Gain/Loss from Sale or Disposition of Property (Capitalized or Non-Capitalized):</u> The debit or credit balance of this account represents the following items: a) Cash proceeds from the sale of property that was either: 1) non-capitalized; or 2) capitalized and has been fully depreciated, and b) Realized gain or loss from the sale or disposition of capitalized properly that has not been fully depreciated.

4110: Administrative Salaries: This account should be charged with the gross salaries of LHA personnel engaged in administrative duties and in the supervision, planning, and direction of maintenance activities and operating services during the operations period. It should include the salaries of the executive director, assistant executive director, accountants, accounting clerks, clerks, secretaries, project managers, management aides, purchasing agents, engineers, draftsmen, maintenance superintendents, and all other employees assigned to administrative duties.

<u>4120: Compensated Absences:</u> The debit balance in this account represents the actual cost incurred during the fiscal year for vacation, paid holidays, vested sick leave and earned compensatory time. This account includes both the direct compensated absences cost and associated employer payroll expenses (employment taxes, pension cost, etc.).

<u>4130:</u> <u>Legal Expense:</u> This account should be charged with retainers and fees paid to attorneys for legal services relating to the operation of the projects.

- 4140: Compensation to Authority Members: A local authority may compensate its members for performance of their duties and such other services as they may render to the authority in connection with its Chapter 200 development(s). Compensation for any other program is not authorized. Because of this, LHAs must base such compensation only on the actual rent receipts for these developments plus a prorated share of other operating receipts of funds on a per unit basis. The precise amount that members may be compensated is defined by statute to a maximum of \$40 per member per day, and \$50 for the chairperson per day. The total of all compensation to all board members is not to exceed two percent (2%) of actual gross income of Chapter 200 developments in any given year, consistent with the approved budget amount. In no case shall the payment of compensation exceed \$12,500 annually for the chairperson, or \$10,000 for any member other than the chairperson. Please note the statute requires the member to perform housing authority business in order to receive compensation.
- <u>4150</u>: <u>Travel and Related Expense</u>: <u>Legitimate travel expenses incurred by board members and staff in the discharge of their duties for any **state-aided program** are reimbursable from this account, as consistent with Department policy.</u>
- 4170: Contractual Accounting Services: Fees for accounting services that are provided routinely and are contracted for on an annual basis. Only accounting services performed on a contractual basis (fee accountant) should be included in this item. Full or part-time LHA accounting staff that provides routine accounting services should be included in Account 4110, Administrative Salaries.
- <u>4171:</u> Audit Costs: This account includes the state program's prorated share of audit fees paid to an Independent Public Accountant (IPA). The procurement of an IPA is necessary to satisfy the Federal Government's audit requirements. Costs for these services should be shared with all state and federal programs of LHA. **Audit costs are to be absorbed within the ANUEL.** The new Agreed Upon procedures (AUP) audit costs for state-assisted public housing programs should also be included in this account.
- <u>4180:</u> Penalties and Interest: Any expenses incurred from penalties, fees, and interest paid on delinquent accounts shall be included in this line item.
- <u>4190:</u> Administrative Other: This account is provided for recording the cost of administrative items for which no specific amount is prescribed in this 4100 group of accounts. It includes, but is not limited to, the cost of such items as: reports and accounting forms; stationery and other office supplies; postage; telephone services; messenger service; rental of office space; advertising for bids; publications; membership dues; collection agency & court costs, training costs; management fees, and fiscal agent fees.
- 4191: Tenant Organization: LTO Funding by the LHA. Upon request the LHA shall fund all LTOs in a city or town at the annual rate of \$6.00 per state-aided public housing unit occupied or available for occupancy by residents represented by such LTO(s) or an annual total of \$500.00 prorated among all such LTO(s), whichever is more. For more information on the creation and funding of LTOs see 760 CMR 6.09.

Authorities which operate computer learning centers, which are funded by the state consolidated budget or by other sources (which are typically recorded in line #3691 as "Other Revenue Retained", should budget the cost of the centers on this line.

<u>4310:</u> Water: This account should be charged with the cost of water and sewer charges purchased for all purposes.

<u>4320: Electricity</u>: This account should be charged with the total cost of electricity purchased for all purposes. Many LHAs have entered into Net Meter Credit Power Purchase Agreements (PPA's). In these deals, an LHA executes a contract with a solar power developer who constructs and owns an off- site solar electricity-generating site. In exchange for contracting to purchase a percentage of the solar power produced, the LHA receives a credit on its utility electric bill for each KWH purchased or in some cases receives a direct cash payment from their utility company. Please ensure that the amount charged to this account is the total cost of electricity BEFORE any reductions due to the receipt of net meter credits.

<u>4330:</u> Gas: This account should be charged with the cost of gas (natural, artificial, or liquefied) purchased for all purposes.

<u>4340</u>: Fuel: This account should be charged with the cost of coal, fuel oil, steam purchased, and any other fuels (except electricity and gas) used in connection with Local Housing Authority operation of plants for the heating of space or water supplied to tenants as a part of rent.

<u>4360: Net Meter Utility Debit/Energy Conservation:</u> This account is to be charged with costs incurred for energy conservation measures.

4390: Other Utilities: This account should be charged with the cost of utilities which are not provided for in accounts 4310 through 4360. In addition, for all quarterly or year-end operating statements 9/30/20 or later, and all budgets 6/30/21 or later, please use this line to record the total net meter credits earned as reported in Line 4392, MINUS the Solar Operator Costs reported in Line 4391, with the result expressed as a positive number. For example, if you reported -\$20,000 in Net Meter Utility Credits in Line 4392 and \$15,000 in Solar Operator Costs in Line 4391, you would subtract the \$15,000 reported on Line 4391 from the -\$20,000 reported on Line 4392, and post the remainder of \$5,000 on Line 4360, as a positive number. This number essentially represents the "net" savings the LHA earned from its net meter credit contract.

4391: Solar Operator Costs: Many LHAs have entered into Net Meter Credit Power Purchase Agreements (PPA's). In these deals, an LHA executes a contract with a solar power developer who constructs and owns an off-site solar electricity-generating site. The LHA makes regular (usually monthly) payments to the developer for its contracted share of the solar electricity produced by the site. Those payments should be entered in this account.

4392: Net Meter Utility Credit (Negative Amount): As noted in account #4391 above, many LHAs have executed Net Meter Credit Power Purchase Agreements (PPA's). In exchange for contracting to purchase a percentage of the solar power produced, the LHA receives a credit on its utility electric bill for each KWH purchased from the developer, which reduces the balance on its electric bill, or, in some cases, the credits are paid in cash to the LHA by the utility company. The total gross amount of the net meter credits that appear on the LHA's utility bills should be carried in this account and entered as a negative number. In cases where credits are paid in cash to the Host LHA, the net balance after paying out the amounts due the participating housing authorities, should also be carried in this account and entered as a negative number.

<u>4410: Maintenance Labor:</u> This account should be charged with the gross salaries and wages, or applicable portions thereof, for LHA personnel engaged in the routine maintenance of the project.

<u>4420: Materials & Supplies</u>: This account should be charged with the cost of materials, supplies, and expendable equipment used in connection with the routine maintenance of the project. This includes the operation and maintenance of automotive and other movable equipment, and the cost of materials, supplies, and expendable equipment used in connection with operating services such as janitorial services, elevator services, extermination of rodents and household pests, and rubbish and garbage collection.

<u>4430: Contract Costs:</u> This account should be charged with contract costs (i.e. the cost of services for labor, materials, and supplies furnished by a firm or by persons other than Local Authority employees) incurred in connection with the routine maintenance of the project, including the maintenance of automotive and other movable equipment. This account should also be charged with contract costs incurred in connection with such operating services as janitorial services, fire alarm and elevator service, extermination of rodents and household pests, rubbish and garbage collection, snow removal, landscape services, oil burner maintenance, etc.

<u>4510: Insurance:</u> Includes the total amount of premiums charged all forms of insurance. Fire and extended coverage, crime, and general liability are handled by DHCD on a statewide basis. All other necessary insurance policies include: Workers' Compensation, boiler, vehicle liability and owner, etc.

#### 4520: Payments in Lieu of Taxes:

This account should be charged with all payments in lieu of taxes accruing to a municipality or other local taxing body.

<u>4540</u>: Employee Benefits: This account should be charged with local housing authority contributions to employee benefit plans such as pension, retirement, and health and welfare plans. It should also be charged with administrative expenses paid to the State or other public agencies in connection with a retirement plan, if such payment is required by State Law, and with Trustee's fees paid in connection with a private retirement plan, if such payment is required under the retirement plan contract.

Employee benefits are based upon a given percentage of the total payroll; therefore, the total amount approved in this account will be based on the approved budgeted salaries representing the state's fair share.

<u>4541</u>: Employee Benefits - GASB 45: This line covers "Other Post-Employment Benefits" (OPEB). Of the total benefits offered by employers to attract and retain qualified employees, some benefits, including salaries and active-employee healthcare are taken while the employees are in active service, whereas other benefits, including post-employment healthcare and other OPEB are taken after the employees' services have ended. Nevertheless, both types of benefits constitute compensation for employee services. In accordance with required accounting practices, this amount is not projected in the budget (and is therefore blank) but the estimated future costs of this item is carried in the operating statement.

<u>4542: Pension Expense – GASB 68:</u> The primary objective of GASB 68 Statement is to improve accounting and financial reporting for pension costs. It also improves information provided by state and local governmental employers about financial support for pensions that is provided by other entities. As with account 4541 above, in accordance with required accounting practices, this amount is not projected in the budget (and is therefore blank) but the estimated future costs of this item is carried in the operating statement.

- <u>4570</u>: Collection Loss: The balance in this account represents the estimated expense to cover unexpected losses for tenant rents. Note: Do not include losses from fraud/retroactive balances here. Report them in Account 4571 Collection Loss Fraud/Retroactive.
- <u>4571: Collection Loss Fraud/Retroactive:</u> The balance in this account represents the estimated expense to cover unexpected losses for tenant rents due to unreported income, i.e. fraud/retroactive balances.
- <u>4580</u>: Interest Expense: The debit balance in this account represents the interest expense paid and accrued on loans and notes payable. This debt can be from operating borrowings or capital borrowings.
- <u>4590:</u> Other General Expense: This account represents the cost of all items of general expenses for which no specific account is prescribed in the general group of accounts.
- 4610: Extraordinary Maintenance Non-Capitalized: This account should be debited with all costs (labor, materials and supplies, expendable equipment (such as many tools or routine repair parts), and contract work) of repairs, replacements (but not replacements of non-expendable equipment), and rehabilitation of such a substantial nature that the work is clearly not a part of the routine maintenance and operating program. The items charged to this account should not increase the useful life or value of the asset being repaired. These items are not capitalized and are not added as an increase to fixed assets at the time of completion. Nor are these items depreciated. An example of this would be scheduled repainting of apartments.
- <u>4611:</u> Equipment Purchases Non-Capitalized: This account should be debited with the costs of equipment that does not meet the LHA's criteria for capitalization. Because these items are being expended when paid, they should not be categorized as a fixed asset and therefore will not be depreciated. These items include stoves, refrigerators, small tools, most computers and software, etc.

The budget is a planning tool and as our portfolio ages it is essential that LHAs evaluate their properties annually and plan for extraordinary maintenance. To that end DHCD very strongly recommends that for all 400-1 operating budgets, depending on the age of the portfolio and condition, LHAs spend between \$100 and \$500 a year per unit in Extraordinary Maintenance, Equipment Purchases, Replacement of Equipment, and Betterments & Additions to ensure that the aging public housing stock is preserved.

- <u>4715</u>: <u>Housing Assistance Payments</u>: This account should be debited with all housing assistance payments paid to landlords for the MRVP program on a monthly basis.
- <u>4801: Depreciation Expense:</u> This account should be debited with annual fixed asset depreciation expenses as determined by the LHA's capitalization policy.
- <u>7520</u>: Replacement of Equipment Capitalized: This account should be debited with the acquisition cost (only the net cash amount) of non-expendable equipment purchased as a replacement of equipment of substantially the same kind. These items, such as vehicles, computers, or furniture, meet the LHA's criteria for capitalization and will also be added to fixed assets and therefore depreciated over the useful life.
- <u>7540</u>: Betterments & Additions Capitalized: This account should be debited with the acquisition cost (only the net cash amount) of non-expendable equipment and major non-routine repairs that are classified as a betterment or addition. These items meet the LHA's criteria for capitalization and will also be added to fixed

Annual Plan
Operating Budget

Standard Account Explanations

assets and therefore depreciated over the useful life of the asset. Examples are: major roof replacement, structural repairs such as siding, or major paving work.

In accordance with GAAP accounting, inventory purchases (Replacement of Equipment and Betterments & Additions) are distinguished between capitalized and non-capitalized items. Any inventory or equipment purchase greater than \$5,000 is required by DHCD to be capitalized, inventoried and depreciated. Any inventory or equipment purchase costing \$1,000 to \$4,999 should be inventoried by LHA staff for control purposes only but is not subject to capitalization or depreciation, it is, however, required to be expensed when the items are paid for. An LHA's inventory listing should include both capitalized and non-capitalized items of \$1,000 and more, as well as all refrigerators and stoves of any value. All items that appear on the inventory listing should be tagged with a unique identification number, and all refrigerators and stoves (regardless of value) should be tagged. LHAs may adopt a capitalization policy that capitalizes inventory purchases at a lesser amount than the \$5,000 requirement (i.e. \$1,000 - \$4,999); however, no capitalization policy can have an amount higher than \$5,000. Any inventory or equipment purchases costing \$0 to \$999 are to be expensed when paid for.

#### Narrative Responses to the Performance Management Review (PMR) Findings

The Performance Management Review conducted by the Department of Housing and Community Development (DHCD) for the 2022 LHA fiscal year resulted in the following ratings. Criteria which received a 'Corrective Action' rating show both a reason for the rating and a response by the LHA. The reason indicates Northborough Housing Authority's understanding of why they received the rating, while the responses describe their goals and the means by which they will meet or improve upon the performance-based assessment standards established by DHCD in the PMR. When the PMR rating is 'Operational Guidance', the LHA may have responded, but was not required to.

#### **Category: Management**

Criterion: Occupancy Rate - the percentage of units that are occupied on monthly report.

Rating: No Findings

Criterion: Tenant Accounts Receivable (TAR) - the percentage of uncollected rent and related charges owed by tenants to the local housing authority (LHA), out of the total amount of rent and related costs charged to tenants.

Rating: Corrective Action

Reason: During staff transition, the 12/31/2022 report was submitted late, so the criteria was not able to be evaluated.

Response: The report has since been submitted.

Criterion: Certifications and Reporting Submissions - timely submission of statements and

certifications

Rating: No Findings

Criterion: Completion of mandatory online board member training

Rating: No Findings

Criterion: Annual Plan Submitted - Annual Plan (AP) submitted on time

Rating: No Findings

Criterion: Staff completed relevant certifications or trainings

Rating: No Findings

#### **Category: Financial**

Criterion: Adjusted Net Income - a measure of overspending or underspending.

Rating: No Findings

Criterion: Current Operating Reserve as a percentage of total maximum reserve level.

Rating: Corrective Action

Reason: During staff transition, the 12/31/2022 report was submitted late, so the criteria

was not able to be evaluated.

Response: The report has since been submitted.

#### **Category: Capital Planning**

Criterion: Timely spending of capital funds awarded under the Formula Funding program

Rating: No Findings

**Category: CHAMP** 

Criterion: Paper applications are available, received and entered into CHAMP

Rating: Corrective Action

Reason: Two of the sample applications had incorrect timestamps entered into CHAMP. One was incorrectly marked 2:39AM rather than 2:39PM, and one was difficult to read due to where the timestamp was placed.

Response: We will encourage our application entry staff to be as accurate as possible.

Criterion: Vacancies are recorded correctly and occupied using CHAMP

Rating: Corrective Action

Reason: Our vacancy filled number in HAFIS was 10, but we had 12 units filled according to

PHA Network.

Response: We will work to get vacancies correctly recorded in HAFIS.

#### **Category: Facility Management - Inspection Standards and Practices**

Criterion: 100% of units inspected during FYE under review

Rating: No Findings

Criterion: Unit inspection reports create, track, and report work orders for inspection repairs, and

inspection WOs completed within 30 days or add to DM / CIP

Rating: No Findings

Criterion: Unit inspection reports accurately reflect necessary repairs

Rating: No Findings

#### **Category: Facility Management - Vacancy Turnover Standards and Practices**

Criterion: Work orders created for every vacancy and completed within 30 days (or waiver

requested)

Rating: No Findings

Criterion: Vacancy turnover work orders accurately reflect necessary repairs

Rating: No Findings

#### **Category: Facility Management - Preventive Maintenance Standards and Practices**

Criterion: LHA Preventive Maintenance Plan accurately reflects all necessary work to maximize life

of LHA components Rating: No Findings

#### **Category: Facility Management - Work Order Types and Systems**

Criterion: All emergency work orders are created, tracked, reported and completed within 48 hours

Rating: No Findings

Criterion: All requested work orders are created, tracked, reported and completed within 14 days or

added to DM/CIP Rating: No Findings

#### **Explanation of PMR Criteria Ratings**

| CRITERION                                      | DESCRIPTION   |
|--|---|
| Management                                     |   |
| Occupancy Rate                                 | The rating is calculated using the following formula: (Total Number of Occupied units on Monthly Report divided by (Total Number of Units Minus Units that Received a Waiver Minus Number of Units Vacant less than 30 days on Monthly Report)  • "No Findings": Occupancy Rate is at or above 98%  • Operational Guidance: Occupancy rate is at 95% up to 97.9%  • Corrective Action: Adjusted occupancy rate is less than 95%   |
| Tenant Accounts<br>Receivable (TAR)            | This criterion calculates the percentage of uncollected rent and related charges owed by starting with the amount reported by the LHA, as uncollected balances for the TAR (Account 1122 from the Balance Sheet) minus Normal Repayment Agreements* divided by Shelter (Tenant) Rent (account 3110 from the Operating Statement)  • "No Findings": At or below 2%  • "Operational Guidance": More than 2%, but less than 5%  • "Corrective Action": 5% or more                      |
| Certifications and<br>Reporting<br>Submissions | Housing authorities are required to submit 4 quarterly vacancy certifications by end of the month following quarter end; 4 quarterly operating statements and 4 Tenant Accounts Receivable (TAR) reports within 60 days of quarter end.  • "No Findings": At least 11 of the required 12 reports were submitted and at least 9 were submitted on time.  • "Operational Guidance": Less than 11 of the required 12 reports were submitted and/or less than 9 were submitted on time. |
| Board Member<br>Training                       | Percentage of board members that have completed the mandatory online board member training.  • "No Findings": 80% or more completed training  • "Operational Guidance": 60-79.9% completed training  • "Corrective Action": <60 % completed training  |
| Staff Certifications and Training              | Each LHA must have at least one staff member complete a relevant certification or training During the fiscal year. The number of required trainings varies by LHA size.  • No Findings: LHAs completed the required number of trainings Corrective Action: LHAs have not completed any trainings  |
| Annual Plan (AP)<br>Submitted                  | Housing authorities are required to submit an annual plan every year.  • "No Findings" =Submitted on time  • "Operational Guidance" =Up to 45 days late  • "Corrective Action" =More than 45 days late  |

| CRITERION                      | DESCRIPTION   |  |
|--------------------------------|---|--|
| СНАМР                          |   |  |
| Paper applications             | <ul> <li>Paper applications are available, received and entered into CHAMP</li> <li>No Findings: Paper applications are available; And paper applications are date and time stamped correctly; And 90% of new paper applications are entered into CHAMP within 15 calendar days of date/time stamp; And 2% or less of new paper applications are entered more than 30 days after date/time stamp</li> <li>Operational Guidance: Paper applications are available; And paper applications are date and time stamped and entered correctly; And 75% - 89% of new paper applications are entered into CHAMP within 15 calendar days; And 3% - 5% of new paper applications are entered more than 30 days after date/time stamp</li> <li>Corrective Action: Paper applications are not available; Or the LHA has failed to date and time stamp paper applications and/or failed to enter them correctly; Or Less than 75% of new paper applications are entered into CHAMP within 15 calendar days of date/time stamp; Or more than 5% of new paper applications are entered more than 30 days after date/time stamp</li> </ul>   |  |
| Vacancies occupied using CHAMP | <ul> <li>Vacancies are recorded correctly and occupied using CHAMP</li> <li>No Findings: All vacancies during the fiscal year are recorded in DHCD's Housing Applications Vacancy System within 30 days; And the housed Applicant ID and Pull List ID match between DHCD's Housing Applications Vacancy System and CHAMP for unit occupied during the fiscal year, excluding administrative transfers; And 25% or less of occupied units have data entry errors</li> <li>Operational Guidance: All vacancies during the fiscal year are recorded in DHCD's Housing Applications Vacancy System, all vacancies are not recorded within 30 days; Or the Housed Applicant ID and Pull List ID match between DHCD's Housing Applications Vacancy System and CHAMP for units occupied during the fiscal year, excluding administrative transfers; And greater than 25% of occupied units have data entry errors</li> <li>Corrective Action: All vacancies during the fiscal year are not recorded in DHCD's Housing Applications Vacancy System; Or the Housed Applicant ID and Pull List ID do not match (or data is missing) between DHCD's Housing Applications Vacancy System and CHAMP for units occupied during the fiscal year, excluding administrative transfers</li> </ul> |  |

| CRITERION           | DESCRIPTION   |
|---------------------|---|
| Financial           |   |
| Adjusted Net Income | The Adjusted Net Income criterion calculation starts with an LHA's Net Income and subtracts Depreciation, GASB 45 (Retirement Costs), GASB 68 (Retirement Costs), Extraordinary Maintenance (maintenance expense outside of routine/ordinary expenses), and Equipment Purchases – Non Capitalized. This Adjusted Net Income amount is then divided by the Total Expenses of the LHA. If this Adjusted Net Income amount is positive, it means underspending and if it is negative it means overspending. Underspending Rating:  "No Findings": 0 to 9.9%  "Corrective Action": 15% or higher  Overspending Rating:  "No Findings": 0 to -4.9%  "Operational Guidance": -5% to -9.9%  "Corrective Action": -10% or below |
| Operating Reserves  | Current Operating Reserve as a percentage of total maximum reserve level.  Appropriate reserve level is buffer against any unforeseen events or expenditures.    "No Findings":35%+ of maximum operating reserve  "Operational Guidance": 20% to 34.9% of maximum operating reserve  "Corrective Action": <20% of maximum operating reserve   |
| Capital Planning    |   |
| Capital Spending    | Under the Formula Funding Program (FF), authorities receive undesignated funds to spend on projects in their Capital Improvement Plan. They are rated on the percentage of available funds they have spent over a three-year period  • "No Findings" = at least 80%  • "Operational Guidance" = At least 50%  • "Corrective Action" = Less than 50%   |

| CRITERION   | DESCRIPTION  |
|---|--|
| Health & Safety   |  |
| Health & safety violations                                      | DHCD has observed conditions at the LHA's developments and reported health and safety violations. The LHA has certified the number of corrected violations in each category.   |
| Facility Management  - Inspection Standards and Practices       |  |
| 100% Unit Inspections   | All units inspected at LHA during FY under review  ■ No Findings: 100% of units inspected  Corrective Action: Less than 100% of units inspected  |
| LHA Inspections Reports/Work Orders                             | <ul> <li>Unit inspection reports create, track, and report work orders for inspection repairs, and inspection WOs completed within 30 days or add to DM/CIP</li> <li>No Findings: All inspection work orders/lease violations are created, tracked, and reported; And non-health and safety work orders for inspection repairs/lease violations are completed within 30 days or added to DM/CIP; And health and safety work orders for inspection repairs/lease violations are addressed within 48 hours</li> <li>Operational Guidance: All health and safety inspection work orders/lease violations are created, tracked, reported and completed within 48 hours; And LHA fail to create, track, or report no more than 1 or 2 (based on LHA size) non-EHS (exigent health and safety) deficiencies; Or LHA failed to complete any non-EHS work orders/lease violations appropriately</li> <li>Corrective Action: Any EHS work orders/lease violations not created, tracked, reported, or completed; Or 1 of the following: LHA failed to create, track or report a) More than 1 non-EHS deficiency (small LHA); b) More than 2 non-EHS deficiencies (Medium/Large)</li> </ul> |
| Accuracy of LHA Inspections                                     | <ul> <li>Unit inspection reports accurately reflect necessary repairs</li> <li>No Findings: c.667 unit has less than 2 EHS deficiencies and c.200/705 unit has less than 3 EHS deficiencies</li> <li>Operational Guidance: c.667 unit has 2 EHS deficiencies or c.200/705 has 3 EHS deficiencies</li> <li>Corrective Action: c.667 has equal to or greater than 3 EHS deficiencies or</li> </ul>   |
| Facility Management  - Vacancy Turnover Standards and Practices | c.200/705 unit has equal to or greater than 4 EHS deficiencies   |

| CRITERION   | DESCRIPTION  |
|---|--|
| Vacancy Turnover<br>Work Orders   | <ul> <li>Work orders created for every vacancy and completed within 30 days (or waiver requested)</li> <li>No Findings: Vacancy work orders are created, tracked and reported for every unit and reflect all work in unit; And Vacancy work orders are Maintenance Ready in &lt;=30 days for c.667 units or &lt;=45 days for c.200/705 units or have approved waiver</li> <li>Operational Guidance: Vacancy work orders are created, tracked and reported for every unit; And work orders do not reflect all work completed in unit; Or vacancy work orders are Maintenance Ready in 31-45 days for c.667 and 46-60 days for c.200/705 and no approved waiver</li> <li>Corrective Action: Vacancy work orders are not created, tracked and reported for every unit; Or vacancy work orders are Maintenance Ready in &gt;45 days for c.667 and &gt;60 days for c.200/705 and have no approved waiver</li> </ul> |
| Accuracy and<br>Standard of Vacancy<br>Turnovers  | Vacancy turnover work orders accurately reflect necessary repairs  No Findings: c.667 unit less than 2 EHS deficiencies and c.200/705 less than 3 EHS deficiencies  Operational Guidance: c.667 2 EHS deficiencies or c.200/705 3 EHS deficiencies  Corrective Action: c.667 equal to or greater than 3 EHS deficiencies or c.200/705 equal to or greater than 4 EHS deficiencies  |
| Facility Management  - Preventative  Maintenance  Standards and  Practices                  |  |
| LHA Preventative Maintenance Schedule Accuracy and Implementation of Preventative Schedules | <ul> <li>LHA preventative maintenance schedule accurately reflects all necessary work to maximize the life of LHA components</li> <li>No Findings: c.667 unit less than 2 EHS deficiencies and c.200/705 less than 3 EHS deficiencies</li> <li>Operational Guidance: c.667 2 EHS deficiencies or c.200/705 3 EHS deficiencies</li> <li>Corrective Action: c.667 equal to or greater than 3 EHS deficiencies or c.200/705 equal to or greater than 4 EHS deficiencies</li> </ul>  |
| Work Order Types and Systems  |  |
| Emergency Work<br>Orders  | <ul> <li>All emergency work orders are created, tracked, reported and completed within 48 hours</li> <li>No Findings: All emergency work orders under review are created, tracked, reported and completed within 48 hours</li> <li>Operational Guidance: All emergency work orders completed within 48 hours; Less than 100% but greater than or equal to 80% of work orders under review are correctly created, tracked and reported administratively</li> </ul>  |

| CRITERION                | DESCRIPTION   |
|--------------------------|---|
|                          | <ul> <li>Corrective Action: Not all emergency work orders are completed<br/>within 48 hours; Or less than 80% of work orders under review are<br/>correctly created, tracked and reported administratively</li> </ul> |
| Requested Work<br>Orders | All requested work orders are created, tracked, reported and completed within 14 days or added to DM/CIP  |
|                          | <ul> <li>No Findings: All requested work orders under review are created,<br/>tracked, and reported; All work is complete within 14 days or added<br/>to DM/CIP</li> </ul>  |
|                          | <ul> <li>Operational Guidance: All requested work orders completed within<br/>14 days or added to DM/CIP; And less than 100% of work orders<br/>under review are correctly created, tracked and reported</li> </ul>   |
|                          | Corrective Action: Not all requested work orders are completed within 14 days or added to DM/CIP  |

#### **Policies**

The following policies are currently in force at the Northborough Housing Authority:

| Policy  | Last Ratified<br>by Board Vote | Notes                            |
|---|--------------------------------|----------------------------------|
| *Rent Collection Policy                             | 05/05/2021                     |                                  |
| *Personnel Policy                                   | 11/04/2015                     |                                  |
| *Capitalization Policy                              | 06/01/2016                     |                                  |
| *Procurement Policy                                 | 05/03/2017                     |                                  |
| *Grievance Policy                                   | 09/03/2003                     |                                  |
| Smoking Policy                                      | 01/01/2017                     |                                  |
| Criminal Offender Records Information (CORI) Policy | 06/03/2020                     |                                  |
| Travel Policy                                       | 05/04/2016                     |                                  |
| Credit/Debit Card Policy                            | 05/04/2016                     |                                  |
| Other – Define in the 'Notes' column                | 02/01/2017                     | Abandoned Unit                   |
| Other – Define in the 'Notes' column                | 02/01/2017                     | Inventory                        |
| Other – Define in the 'Notes' column                | 06/05/2019                     | Common Hallway/Porch and Grounds |
| Other – Define in the 'Notes' column                | 02/01/2017                     | Inventory                        |
| Parking   | 04/04/2018                     |                                  |
| Other – Define in the 'Notes' column                | 03/04/2020                     | Lockout                          |
| Other – Define in the 'Notes' column                | 04/04/2018                     | Snow Removal                     |

| Policy                               | Last Ratified<br>by Board Vote | Notes  |
|--------------------------------------|--------------------------------|--|
| Other – Define in the 'Notes' column | 10/05/2006                     | Satellite/Dish Antenna                             |
| Other – Define in the 'Notes' column | 05/05/2021                     | Family Personal Property Policy<br>for 705 Tenants |
| Reasonable Accommodations Policy     | 04/05/2023                     |  |
| Fair Housing Marketing Plan          | 09/07/2022                     |  |
| Language Access Plan                 | 04/05/2023                     |  |

<sup>\*</sup> Starred policies are required by DHCD. Policies without a "Latest Revision" date are not yet in force.

The list of policies has been provided by the LHA and has not been verified by DHCD.

#### **Waivers**

AP-2024-Northborough Housing Auth-00887 has no current waivers from the regulations of the Department of Housing and Community Development (DHCD).

## Annual Plan 2024 Attachments

#### **Attachments**

The following items have been uploaded as attachments to this Annual Plan.

Due to the COVID-19 emergency, on-site Performance Management Review (PMR) assessments by the Facilities Management Specialists were cancelled for the December fiscal year end housing authorities. Therefore, the Facility Management categories have been omitted from the PMR document.

- Public Comments and LHA Responses
- Cover sheet for tenant satisfaction surveys
- Tenant Satisfaction Survey 667 Program
- Performance Management Review

## 2024 ANNUAL PLAN PUBLIC HEARING OF NORTHBOROUGH HOUSING AUTHORITY HELD ON 6 SEPTEMBER 2023

#### 26 VILLAGE DRIVE (COMMUNITY ROOM), NORTHBOROUGH MA 01532

**Members Present:** 

Rita Osborne, Chair

Elaine Solomon

**Brad Newman** 

Members Absent:

Andy Dowd, Rae Carlsen

Others Present:

Tenants Joanne Laswell, Diane Reynolds, Phyllis Anderson, Monica Osborn

Selectwoman Maselli

NHA Staff Julie Molloy and Ron Bonney

The meeting was called to order at 4:30 PM by Chair Rita Osborne.

#### Public Hearing for 2024 Annual Plan:

ED Bonney presented the 2024 Annual Plan, no major policy changes, Suggested additions to the plan were the addition of Door frames and doors to Heritage Village Buildings, the addition of a Side walk on even side of HV to improve the walkability of the development. Move up the replacement of the deck at our 152 E. Main Street property to be replaced by a fire escape to 2024. Tenants spoke about being included in several prior discussions of the plan and how most of their concerns raised are found in the plan. Selectwoman Maselli added several thoughts and shared her concern for public housing and additional housing for Northborough residents.

Motion made to add the, Addition of Door frames and doors to Heritage Village Buildings, the addition of a side walk on even side of HV to improve the walkability of the development. Move up the replacement of the deck at our 152 E. Main Street property to be replaced by a fire escape. The 2024 Annual Plan with additions was approved, motion made by Brad Newman, seconded by Elaine Solomon

Voted unanimously.

<u>Adjournment:</u> Motion made by Brad Newman, seconded by Elaine Solomon. Voted unanimously @ 4:55PM

#### Resident Surveys – Background

Since 2016 DHCD has been working with the Center for Survey Research (CSR) at the University of Massachusetts Boston to survey residents in the state public housing units it oversees. The surveys are confidential, mailed directly to residents, and returned to CSR by mail (or, starting in 2019, completed on-line). CSR surveys residents of elderly/disabled units (also known as Chapter 667) and family units (also known as Chapter 200 and Chapter 705).

During each round all units are mailed surveys, with one exception: in the case of the twelve housing authorities with more than 225 c.200 family units, a randomly selected group of 225 units was surveyed at each housing authority. This group was determined to be large enough to generate statistically useful results. In both rounds, responses from c.200 and c.705 residents are always combined.

#### **Round One Surveys (2016 – 2018)**

In Round One of the surveys, CSR surveyed residents of elderly/disabled units (c.667) in three groups in the Fall of 2016, 2017 and 2018. CSR surveyed residents of family units (c.705 and c.200) in the Spring of 2016. (Note: there are many more c.667 units, so they were broken down into three groups).

#### Notes on Round One Surveys

- 1. In previous publications of this survey data, if there were at least twenty responses from residents of an authority's c.667 units or from their c.200/705 units, then there is a separate report for that program.
- 2. We originally combined data from c.667 and c.200/705 units for some LHAs with limited family data. However, to be consistent with the new Round Two methodology described below, we recalculated the Round One data using the new methodology. Since we no longer combine results from the different programs several LHAs no longer have a report for their c.200/705 units given the small data set for those units.

#### **Round Two Surveys (2019 – 2022)**

Round Two of the surveys began in 2019. CSR surveyed about one-third of the elderly/disabled units in Fall 2019, Fall 2021, and Fall 2022. CSR surveyed all family units in Fall 2020.

#### Notes on Round Two Surveys

- 1. We refined our reporting methodology and will issue survey results for any program (c.667 or c.200/705) meeting these requirements:
  - 8-19 completed surveys received, if the response rate is at least 40%
  - o 20-29 completed surveys received, if the response rate is at least 20%
  - 30+ completed surveys received, if the response rate is at least 15%
- 2. Responses from the family units will not be combined with responses from elderly/disabled units as they originally were in Round One. Since the variance between the results of the elderly/disabled and family programs was sometimes significant, we determined that combining the two yielded less accurate results.

#### **Northborough Housing Authority**

Chapter 667 Housing Fall 2019

DHCD is working with the Center for Survey Research at the University of Massachusetts Boston to survey residents in the housing units it oversees.

In the Fall of 2019, surveys were sent to 7172 housing units (Chapter 667). 3421 surveys were filled out and returned.

In the **Northborough Housing Authority**, surveys were sent to a total of **104** Northborough housing units (Chapter 667); **62** surveys were completed.

This report provides some information about how the residents from the **Northborough Housing Authority** who answered the survey responded. It compares their answers to those from residents in the entire state and to those from small LHAs in Central Massachusetts. These small LHAs in Central Massachusetts include: Charlton, Clinton, Hopkinton, Hudson, Leicester, Lunenburg, Northborough, Northbridge, Sudbury, Sutton, Templeton, Westford, and Winchendon.

#### Communication

• Communication with management: Residents were asked about how they interacted with their Housing Authorities in this peer group in the last 12 months. The table below shows what percentage of residents said they did each of the following:

|   | Northborough<br>Housing Authority | Small LHAs in<br>Central MA * | Entire<br>State |
|---|-----------------------------------|-------------------------------|-----------------|
| Felt they were usually or always treated with courtesy and respect when they contacted management | 88%                               | 88%                           | 87%             |
| Knew the Executive Director held a meeting with residents   | 14%                               | 57%                           | 54%             |

<sup>\*</sup> Small LHAs in Central Massachusetts include: Charlton, Clinton, Hopkinton, Hudson, Leicester, Lunenburg, Northborough, Northbridge, Sudbury, Sutton, Templeton, Westford, and Winchendon.

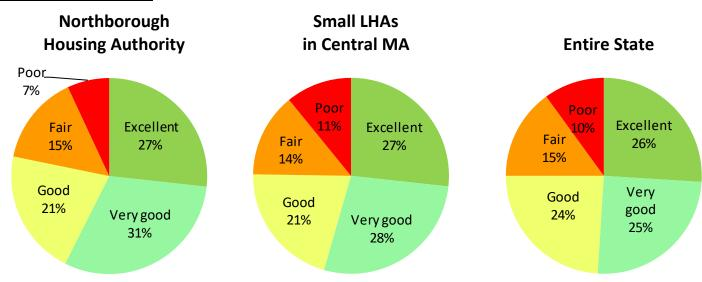
#### Maintenance and Repair

• Communication with maintenance staff: Residents were asked about their interactions with the Northborough Housing Authority maintenance staff in the last 12 months.

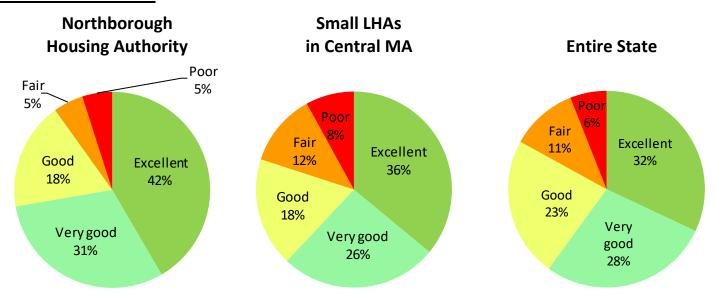
|  | Northborough<br>Housing Authority | Small LHAs in<br>Central MA | Entire<br>State |
|--|-----------------------------------|-----------------------------|-----------------|
| Felt they were treated with courtesy and respect when they contacted maintenance | 90%                               | 89%                         | 89%             |
| Were contacted by the Housing Authority before entering their apartment          | 92%                               | 92%                         | 92%             |

• Overall maintenance Respondents were asked how they would they rate overall building maintenance (such as clean halls and stairways and having lights and elevators that work) and outdoor space maintenance (such as litter removal and clear walkways) in the last 12 months.

#### **Building maintenance:**



#### **Outdoor maintenance:**



• **Heating and Water Problems:** About a third of respondents had a problem with their heating and about a half had a plumbing problem in the last 12 months.

|                         | Northborough<br>Housing Authority | Small LHAs in<br>Central MA | Entire<br>State |
|-------------------------|-----------------------------------|-----------------------------|-----------------|
| Had any heating problem | 32%                               | 37%                         | 40%             |
| Had any water problem   | 47%                               | 53%                         | 57%             |

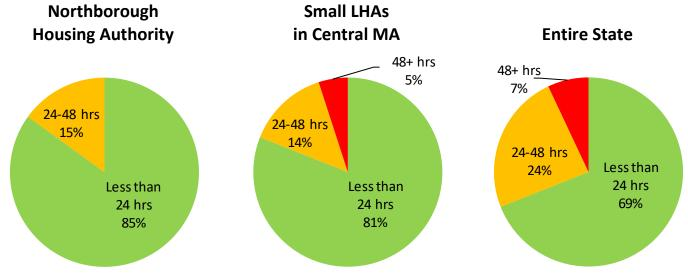
#### Heating Problems

#### How many times did residents completely lose heat?

The chart below shows how many times respondents had completely lost heat in the last 12 months. The green part of the bars shows what percentage of residents did not have the problem at all. The yellow shows who had the problem one time. The orange shows those who had the problem 2-3 times. And the red shows those who had the problem 4 or more times in the last 12 months.



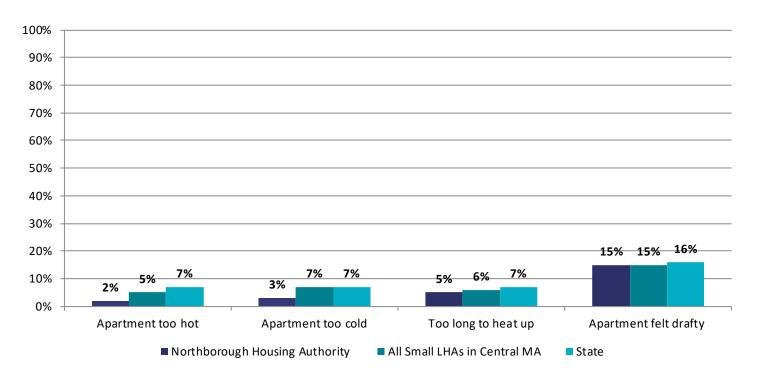
**How long did it usually take for heat to come back on?** For those respondents who reported completely losing heat, we asked how long it usually took for the heat to come back on – less than 24 hours, 24 - 48 hours, or more than 48 hours.



#### • Other Heating Problems

#### In the last 12 months did residents have other heating problems?

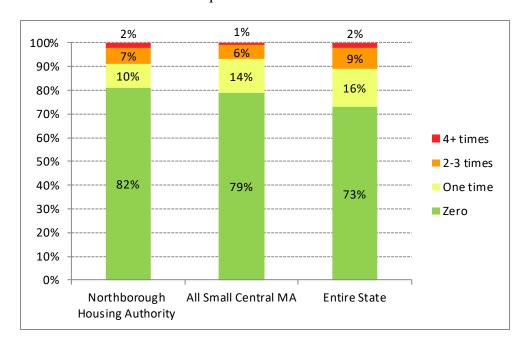
The chart below shows what percentage of residents experienced other heating problems in the last 12 months.



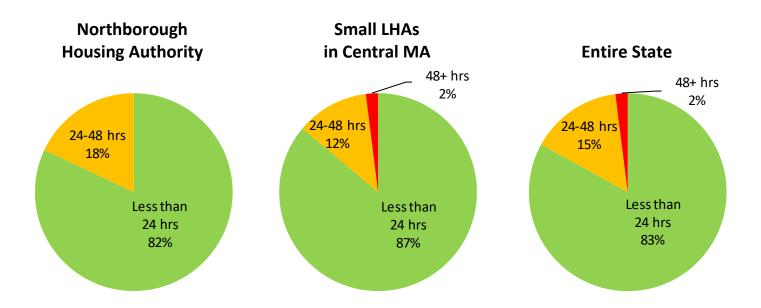
#### • Water or Plumbing Problems

#### How many times did residents have no hot water in their apartment?

The chart below shows how many times respondents did not have no hot water in their apartment in the last 12 months. The green part of the bars shows what percentage of residents did not have the problem at all. The yellow shows who had the problem one time. The orange shows those who had the problem 2-3 times. And the red shows those who had the problem 4 or more times in the last 12 months.



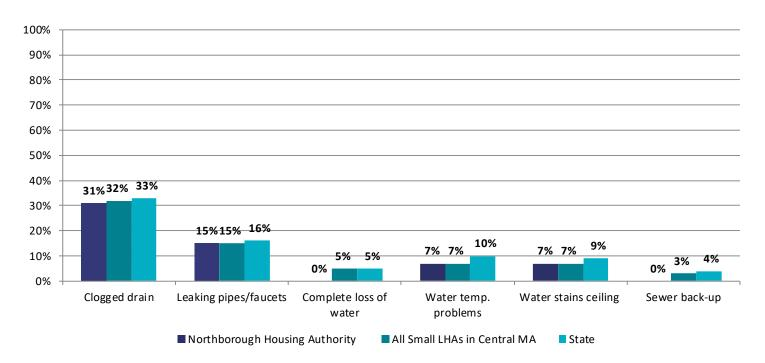
How long did it usually take for hot water to come back on? For those respondents who reported not having hot water in their apartment, we asked how long it usually took for hot water to come back on – less than 24 hours, 24 - 48 hours, or more than 48 hours.



#### • Other Water or Plumbing Problems

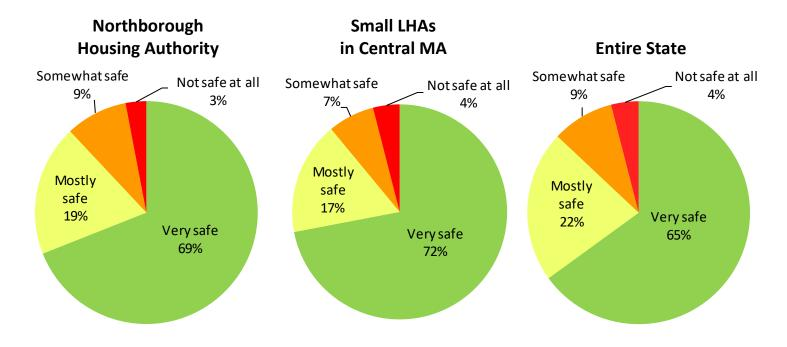
#### In the last 12 months did residents have other water or plumbing problems?

The chart below shows how many times respondents had other water or plumbing problems in the last 12 months.

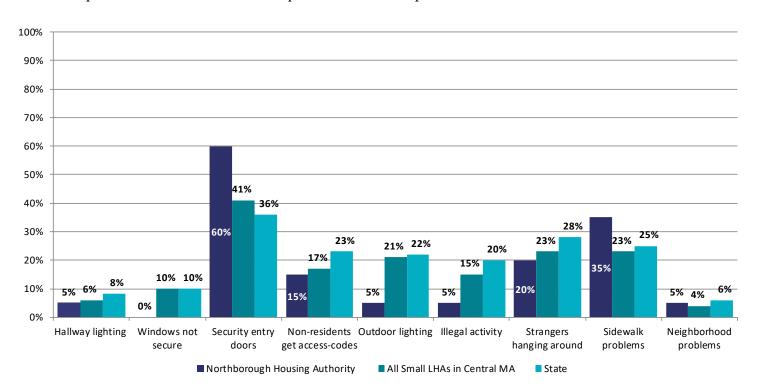


#### Safety

**Respondents were asked how safe they felt in their development**. The charts below show what percentage of residents said they felt "very safe", "mostly" safe, "somewhat safe", or "not safe at all" in their development in the last 12 months.

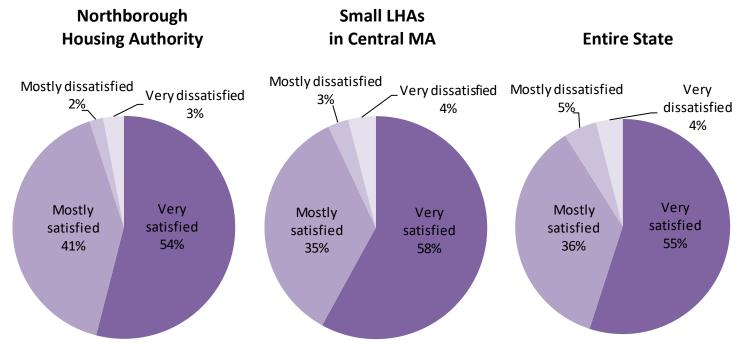


**Reasons why respondents felt unsafe in their development:** Respondents were asked why they felt unsafe in their development. This chart shows what specific concerns respondents mentioned.



#### **Overall Satisfaction**

Respondents were asked about their overall satisfaction living in their development. The chart below shows what percentage of people said they were "very satisfied", "mostly satisfied", "mostly dissatisfied", or "very dissatisfied".



## Northborough Housing Authority

Performance Management Review (PMR) Report
Fiscal Year End 12/31/2022

<sup>\*</sup>For a detailed report of the Performance Management Review (PMR), please contact the Local Housing Authority

### **Performance Management Review**

| DEPARTMENT OF HOUSING AND COMMUNITY DEVELOPMENT (DHCD)  PMR Desk Audit Ratings Summary Official Published PMR Record  For a detailed report of the Performance Management Review (PMR), please contact the Local Housing Authority |                |  |
|--|----------------|--|
| Housing Authority Northborough Housing Authority   |                |  |
| Fiscal Year Ending   | 12/31/2022     |  |
| Housing Management Specialist  | Kaliah Wheeler |  |
| Facilities Management Specialist Wilzor Exantus  |                |  |

| Criteria                                 |                   | Score/Ra             | ting           |                   |
|--|-------------------|----------------------|----------------|-------------------|
|  | Management        |                      |                |                   |
|  | c.667             | c.705                | c.200          | Cumulative        |
| Occupancy Rate                           | No Findings       | Operational Guidance | Not Applicable | No Findings       |
|  | c.667             | c.705                | c.200          | Cumulative        |
| Tenant Accounts Receivable (TAR)         | Corrective Action | Corrective Action    | Not Applicable | Corrective Action |
| Board Member Training                    |                   | No Findir            | ngs            |                   |
| Certifications and Reporting Submissions | No Findings       |                      |                |                   |
| Annual Plan                              | No Findings       |                      |                |                   |
|  |                   | Financi              | al             |                   |
| Adjusted Net Income                      | No Findings       |                      |                |                   |
| Operating Reserves                       | Corrective Action |                      |                |                   |
|  |                   | Capita               | 1              |                   |
| Capital Spending                         |                   | No Findii            | ngs            |                   |

Report Date: 3/27/2023

# DEPARTMENT OF HOUSING AND COMMUNITY DEVELOPMENT (DHCD) Staff Certification & Training Rating For any questions on your FMS PMR Ratings, please contact your HMS. LHA Name NORTHBOROUGH HOUSING AUTHORITY FYE 12/31/2022 HMS Name Kaliah Wheeler

Wilzor Exantus

| Criteria                         | Rating      |
|----------------------------------|-------------|
| Staff Certification and Training | No Findings |

**FMS Name** 

Report Date: 04/24/2023 13:51:16

LHA ID: 215

| LHA  | Northborough  |
|--|---|
| Rating All: Rating 667: Rating 705: Rating 200:          | Occupancy No Findings No Findings Operational Guidance Not Applicable Enter vacancies into system at least monthly and ensure that there are no duplicates. Reach out to HMS if   |
|  | accidental duplicates occur.  Use online vacancy system, see user guide if need help. All vacancies must be reported; and quarterly certifications must be completed certifying all data is in system. Request waivers when applicable.  Follow tenant selection best practices to improve vacancy turnover (pulling lists in CHAMP as soon as vacancy occurs and previewing list to prescreen in advance of vacancies as needed).  Include unit turnovers in capital improvement plan.  Engage in a management agreement or contract with private firms to help with heavy unit turnover.  Review turnovers with staff weekly or biweekly to monitor status of vacant units.  Develop plan for updating units with long term occupancy to limit turn over time at vacancy; family units may need consistent attentions o when lease up, condition is not affecting vacancy turnover time.  Ensure that yearly inspection findings are addressed and address tenant damage/lease violations.  Please refer to PHN 2022-15 Vacancy Waiver Policy Update, Attachment B.  Other: |
| Rating All:<br>Rating 667:<br>Rating 705:<br>Rating 200: | Tenant Accounts Receivable (TAR)  Corrective Action  Corrective Action  Corrective Action  Not Applicable   |
|  | Create or update rent collection policy and procedures and submit to DHCD for review, with supporting Board vote.   |
| V  | Adhere to your rent collection policy and lease, i.e. sending notices, reminder letters, 14 day notice to quit, 30 day notice etc. Send notices to tenants early and frequently.  |
|  | Increase ways to accept rent payment, i.e. check scanners, lock boxes, electronic debit, autopay, etc.  |
|  | Report to credit bureau when resident has vacated unit with past due rent balance.  |
|  | Consider using small claims court (https://www.mass.gov/info-details/massachusetts-law-about-small-claims)  |
| <b>V</b>   | Create written repayment agreements, either in house or court ordered, and ensure they are adhered to.  |
|  | Evaluate vacated balances to better understand what is collectible and what is unlikely to be collected. Don't allow tenant balances to build-up before doing lease enforcement. Review aged receivables report regularly.  |
|  | Set reasonable thresholds for commencing legal action.  Ensure proper documentation of past due balances and collection efforts with tenants.  Other:QE 12/31/2022 TAR report was not submitted on time, therefore, this criteria cannot be evaluated.  |

|              | Board Member Training   |
|--------------|---|
| Rating:      | No Findings   |
|              | Ensure you update the board attendance application with the most recent board members, and their term dates.  |
|              | Ensure each board member has a unique email for the board member training.  |
|              | Provide computer guidance as needed to help board members complete the training.  Other:  |
|              | Certifications and Reporting Submissions  |
| Rating:      | No Findings   |
|              | Submit all four quarterly vacancy certifications by the end of the month following the quarter end.   |
| $\checkmark$ | Submit all four quarters of Tenants Accounts Receivables (TAR) application within 60 days of quarter end.   |
| <b>V</b>     | Submit all four quarterly operating statements within 60 days of the quarter end.   |
|              | Schedule board meetings well in advance. Consider scheduling a backup date to ensure you are able to have your board vote/approval in time to meet reporting deadlines. |
| <b>~</b>     | Set a recurring appointment in your email calendar for help remembering reporting dates and deadlines.  |
| $\checkmark$ | Other: QE 12/31/2022 TAR Report & Operating Statement was not submitted on time. Please refer to 2022-06 calendar of submissions and certifications                     |
|              | Annual Plan Submission  |
| Rating:      | No Findings   |
|              | Annual Plan submitted up to 45 days late  |
|              | Annual Plan not submitted/submitted more than 45 days late  |
|              | Other:  |

|              | Adjusted Net Income/Revenue  |
|--------------|--|
| Rating:      | No Findings  |
|              | Revenue:   |
|              | Update and adhere to rent collection policy  |
|              | Update marketing plan  |
|              | Update internal policies related to vacant unit turnover   |
|              | Review rent roll to identify outstanding rents and/or patterns of rent delinquency.  |
|              | Review operating statements to identify trends in revenue collection such as LHA-wide or development-centered rent issues.   |
|              | Follow tenant selection best practices to improve vacancy turnover (pulling lists in CHAMP as soon as vacancy occurs and previewing list to prescreen in advance of vacancies as needed) |
|              | Set up repayment agreements with tenants as soon as tenant becomes in arrears; do not let large balances accrue.   |
|              | Make it easier for tenants to pay rent. For example, consider online payments, lockboxes for night time drop-<br>off or extended office hours  |
|              | Review budget reports with both fee accountant/financial staff and your board to stay on top of revenue trends.  |
|              | Ensure rent determinations are completed regularly and are in adherence with DHCD policy   |
|              | Expense:   |
|              | Salaries  Monitor expenses throughout the year; over or underspending in certain budget lines, can be fixed by   |
|              | reducing or increasing other lines to ensure you stay within your ANUEL.   |
|              | Consider a reorganization of staff time/roles and improve processes.   |
|              | Consider a reorganization of stair time/roles and improve processes.   |
|              | Hire temporary workers or offer overtime to current employees to pick up the workload of staff out on leave.   |
|              | Ensure your budget is in compliance with state and federal requirements regarding allocations.   |
|              | Legal  |
|              | Review and if needed revise tenant selection process, rent collection process and notice to quit process to  |
|              | reduce evictions/legal costs.  |
|              | Start tracking or better estimate evicition costs based on historical averages throughout the year. If legal   |
| <del>_</del> | costs for evictions are running higher than expected, reduce other budget lines to ensure you stay within  |
|              | your ANUEL.  |
|              | If you qualify, use DHCD's regional attorney program.  |
|              | Utilities  |
|              |  |
| _            | Use online resources such as WegoWise, MassEnergyInsight or software provided by your utility company to   |
|              | track and monitor utility usage. Review the usage monthly to look for unusual expenditures.  |
|              | Weatherize units to improve insulation. Reach out to maintenance director or DHCD staff for more information.  |
|              | Request a referral from your HMS to DHCD's sustainability coordinator if you are interested in saving money  |
|              | through the installation of low-flow toilets, showerheads, LED lights or other cost-savings, energy-efficient  |
|              | measures. DHCD frequently has incentive programs that pay for the procurement and installation of energy   |
|              | and water saving appliances and tools at your LHA.   |
|              | Ensure that you have an air conditioner policy that precludes a/c being in windows out of season/enforce policy if already in place.   |

|              | Maintenance   |
|--------------|---|
|              | Develop or update your preventive maintenance, deferred maintenance and routine maintenance plans and review monthly with maintenance staff.  |
|              | Develop or update your procurement and purchasing policies and review with staff.   |
|              | Develop a system to schedule and track preventive maintenance, reach out to your facilities management specialist for assistance.   |
|              | If contractor costs are high, see if your current maintenance team can complete the work or if it is possible to contract with a tradesman.   |
|              | Consider bulk purchasing for supplies and shop around for the best deals.   |
|              | Consider investing (through purchase or maintenance) in equipment that may reduce hours spent on maintenance (such as a snow blower to reduce time shoveling).  |
|              | Other:  |
|              | Operating Reserve   |
| Rating:      | Corrective Action   |
|              | Please refer to 2019-01 Revisions to PMR Criteria for 1st Publishing Year and 2018-04 PHN 2018-04 Operating Reserve Augmentation and New Spending Thresholds and current budget guidelines. An LHA may spend down to 35% of maximum reserve level without consulting DHCD, but the LHA must |
|              | budget these expenses in the correct line items of their annual operating budget. If the expense occurred after DHCD approval of the annual operating budget, the LHA should submit a budget revision with these expenditures.  |
|              | Any expenditures from the operating reserve that will result in a projected operating reserve of less than 35% of maximum reserve level, requires <i>prior written approval</i> from DHCD, <i>unless the expenses are to resolve health and safety issues</i> .                             |
|              | Each LHA must maintain a projected operating reserve of 20% of maximum reserve level, which <i>remains the</i> minimum operating reserve level for all LHAs.  |
| $\checkmark$ | Other: QE 12/31/2022 statement was not submitted on time, therefore, this criteria cannot be properly evaluated.  |
|              | Capital Spending  |
| Rating:      | No Findings   |
|              | Spent 50-79% of the past three years of Formula Funding (FF)  |
|              | Spent less than 50% of the past three years of Formula Funding (FF)  Other:   |

|         | Staff Training and Certification  |  |
|---------|---|--|
| Rating: | No Findings   |  |
|         | Develop an employee training policy (including how to request training, training options)   |  |
|         | Assess workplace to determine office capabilities to access learning options (e.g. available workspace, hardware equipped to fully participate in webinars)   |  |
|         | Create a shared calendar of current and upcoming trainings to gauge employee interest.  |  |
|         | Diversify the LHAs learning options (i.e., online, recorded, phased, in person, etc.); Survey the workforce to determine which learning options are preferred |  |
|         | Subscribe staff to DHCD Public Housing Constant Contact to receive updates on upcoming DHCD trainings (i.e. CHAMP, FMS, etc.)                                 |  |
|         | Other:  |  |

#### **DEPARTMENT OF HOUSING AND COMMUNITY DEVELOPMENT (DHCD) CHAMP PMR Report**

For any questions on your CHAMP PMR Report, please contact your HMS.

| Housing Authority    | Northborough Housing Authority       |
|----------------------|--------------------------------------|
| Fiscal Year End Date | December 31, 2022                    |
| Dates                | January 1, 2022 to December 31, 2022 |
| HMS Name             | Kaliah Wheeler                       |

#### Criteria 1: Paper applications available, received and entered into CHAMP

#### Criteria 1A: Paper Application Availability

Rating: No Findings

Recommendations: 1. No recommendations.

#### Criteria 1B: Paper Application Timestamps

#### Rating: Corrective Action

- Recommendations: 1. Prioritize the data entry of CHAMP Paper Applications to ensure that all CHAMP Paper Applications are entered into CHAMP accurately.
  - 2. Prioritize the intake of CHAMP Paper Applications to ensure that all CHAMP Paper Applications are date and timestamped.
  - 3. Ensure files are uploaded on time for the PMR

#### Criteria 1C: Paper Application Entry

#### Rating: Operational Guidance

- Recommendations: 1. Prioritize CHAMP Paper Application data entry to ensure that you LHA increases the number of CHAMP Paper Applications that entered within 15 calendar days. At least 90% of CHAMP Paper Applications must be entered into CHAMP within 15 calendar days of the date/timestamp.
  - 2. Prioritize CHAMP Paper Application data entry to ensure that your LHA reduces the number of CHAMP Paper Applications entered more than 30 days from receipt. No more than 2% of CHAMP Paper Applications can be entered more than 30 days after date/timestamp.

#### Criteria 2: All vacancies are reported and all occupied units filled with CHAMP

#### Criteria 2A: Vacancies Reported and Recorded on Time

#### Rating: Corrective Action

- Recommendations: 1. Ensure that all vacancies are recorded in the DHCD Housing Apps Vacancy Reporting System within 30 days of the vacancy date.
  - 2. Establish reoccurring calendars reminders to help ensure vacancy data is entered into the DHCD Housing Apps Vacancy Reporting System within 30 days.

#### Criteria 2B: Vacancies Filled Using CHAMP

Rating: Operational Guidance

Recommendations: 1. Ensure that all offers of housing were made using CHAMP for all units occupied

in the Fiscal Year (Excluding Admin Transfers).2. Ensure that all unit offer data is correctly entered into the DHCD Housing Apps Vacancy Reporting System (Including Application ID, List Pull ID, Applicant Priority/Preference, and Lease Start date)

Report Date: May 5, 2023

## DEPARTMENT OF HOUSING AND COMMUNITY DEVELOPMENT (DHCD) PMR Physical Condition Report

For any questions on your FMS PMR Ratings, please contact your FMS.

| LHA Name | NORTHBOROUGH HOUSING AUTHORITY |
|----------|--------------------------------|
| FYE      | 12/31/2022                     |
| HMS Name | Kaliah Wheeler                 |
| FMS Name | Wilzor Exantus                 |

Criteria 1: 100% of units inspected during FYE under review

Rating: No Findings

Recommendations: 1. No recommendations

Criteria 2: Unit inspection Reports create, track, and report Work Orders for inspection repairs, and Work Orders are completed within 30 days or added to DM/CIP

Rating: No Findings

Recommendations: 1. No recommendations

Criteria 3: Unit Inspection Reports accurately reflect necessary repairs

Rating: No Findings

Recommendations: 1. No recommendations

Criteria 4: Work Orders created for every vacancy and completed within 30 days (or waiver requested)

Rating: No Findings

Recommendations: 1. No recommendations

Criteria 5: Vacancy Turnover Work Orders accurately reflect necessary repairs

Rating: No Findings

Recommendations: 1. No recommendations

Criteria 6: LHA Preventive Maintenance Plan accurately reflects all necessary work to maximize life of LHA components

Rating: No Findings

Recommendations: 1. No recommendations

Criteria 7: All emergency work orders are created, tracked, reported and completed within 48 hours

Rating: No Findings

Recommendations: 1. No recommendations

Criteria 8: All requested work orders are created, tracked, reported and completed within 14 days or added to DM/CIP

Rating: No Findings

Recommendations: 1. No recommendations

#### **Health & Safety Deficiencies**

Inspection reports were provided to the LHA at the time of the DHCD site visit. Health and safety deficiencies were identified during the PMR Inspection. These items must be completed or initiated within 48 hours. Following completion of these health and safety deficiencies, the Executive Director must login to the FMS software application and certify, by electronic signature, that all health and safety deficiencies have been completed. Please contact your assigned FMS for further assistance.

Report Date: 04/24/2023 13:49:53

LHA ID: 215