Annual Plan 2025 Overview and Certification

Northbridge Housing Authority Annual Plan for Fiscal Year 2025 For State-Aided Public Housing

The Annual Plan is a document compiled by housing authority staff in advance of each new fiscal year. The plan serves as both a tool for the Local Housing Authority (LHA) to reflect upon the prior fiscal year, and as an opportunity to develop a clear and transparent plan that builds on successes, identifies needs, and corrects any issues that have arisen in prior years. Additionally, the Annual Plan is an important tool for tenants, who may use the document to better understand the operations and needs of their housing authority, advocate for changes to policies and procedures, access data about the housing authority, and participate in their housing authority's governance.

In addition to the physical document, the Annual Plan is also a process of public engagement. Throughout the Annual Plan process, the LHA executive director or their designee will be expected to review the Plan with any Local Tenant Organizations (LTO's) and Resident Advisory Board (RAB) before the LHA presents the plan to the LHA Board of Commissioners; make a draft available for review to all residents and the general public; post on the website and make a copy available to each LTO at least 30 business days before the public hearing; hold a hearing on the document; and collect, integrate, and report back on substantive comments. Additionally, the Board will read, offer recommendations, and approve the Annual Plan in advance of its submission to DHCD.

The law that mandates the Annual Plan is An Act Relative to Local Housing Authorities, Massachusetts General Laws, Chapter 121B Section 28A. The regulation that expands upon Section 28A is 760 CMR 4.16. The regulations that address Local Tenant Organization (LTO) and resident participation in the Annual Plan are 760 CMR 6.09 (3)(h) and 760 CMR 6.09(4)(a)(4).

The Northbridge Housing Authority's Annual Plan for their 2025 fiscal year includes the following components:

- 1. Overview and Certification
- 2. Capital Improvement Plan (CIP)
- 3. Maintenance and Repair Plan
- 4. Operating Budget
- 5. Narrative responses to Performance Management Review (PMR) findings
- 6. Policies
- 7. Waivers
- 8. Glossary
- 9. Other Elements
 - a. Public Comments and LHA Responses
 - b. Minutes extract FY 25 annual plan
 - c. Cover sheet for tenant satisfaction surveys
 - d. Tenant Satisfaction Survey 667 Program
 - e. Performance Management Review

State-Aided Public Housing Developments

The following table identifies the state-aided public housing units with developments of more than 8 units listed separately. Units in developments of 8 or fewer units are aggregated as noted. Units that the LHA provides to assist clients of the Department of Mental Health (DMH), the Department of Developmental Services (DDS), or other agencies are also aggregated separately.

Dev No	Туре	Development Name	Num Bldgs	Year Built	Dwelling Units
667-02	Elderly	COLONIAL DRIVE 667-02	12	1967	44
667-01	Elderly	LAKE TERRACE 667-01	6	1960	32
	Other	Special Occupancy units	1		8
Total			19		84

Massachusetts Rental Voucher Program (MRVP)

The Massachusetts Rental Voucher Program (MRVP) is a state-funded program that provides rental subsidies to low-income families and individuals. In most cases, a "mobile" voucher is issued to the household, which is valid for any market-rate housing unit that meets the standards of the state sanitary code and program rent limitations. In some cases, vouchers are "project-based" into a specific housing development; such vouchers remain at the development if the tenant decides to move out.

Northbridge Housing Authority manages 11 MRVP vouchers.

LHA Central Office

Northbridge Housing Authority Colonial Drive, Whitinsville, MA, 01588 Brett Lambert, Executive Director Phone: 508-234-7736 Email: brett@northbridgeha.org

Annual Plan 2025

(LHA)

Overview and Certification

LHA Board of Commissioners

	<u>Role</u>	<u>Category</u>	<u>From</u>	<u>To</u>
Robert Burrows	Member	Tenant	09/27/2021	09/27/2026
Elaine Mahoney	Treasurer		07/15/2019	05/19/2023
John OBrien	Chair		05/20/2015	05/19/2025
Christina Simonian	Vice-Chair	State Appointee	01/22/2018	06/30/2023

Plan History

The following required actions have taken place on the dates indicated.

		DATE					
REQ	REQUIREMENT						
		COMPLETED					
Α.	Advertise the public hearing on the LHA website.	10/31/2023					
В.	Advertise the public hearing in public postings.	10/31/2023					
C.	Notify all LTO's and RAB, if there is one, of the hearing and						
	provide access to the Proposed Annual Plan.						
D.	Post draft AP for tenant and public viewing.	10/31/2023					
E.	Hold quarterly meeting with LTO or RAB to review the draft AP.						
	(Must occur before the LHA Board reviews the Annual Plan.)	N/A					
F.	Annual Plan Hearing. Hosted by the LHA Board, with a quorum of members present. (For Boston, the Administrator will host the hearing.)	12/19/2023					
G.	Executive Director presents the Annual Plan to the Board.	12/19/2023					
H.	Board votes to approve the AP. (For Boston Housing Authority, the Administrator approves and submits the AP.)	12/19/2023					

Certification

CERTIFICATION OF LHA USER AUTHORIZATION FOR DHCD CAPITAL SOFTWARE AND HOUSING APPLICATIONS

I, Brett R Lambert, Executive Director of the Northbridge Housing Authority, certify on behalf of the Housing Authority that I have conducted an annual review of all Northbridge Housing Authority users of DHCD Capital Software applications and Housing Applications and that all current LHA users are authorized to use the systems and have the appropriate level of user access based on their job responsibility. I approve all system access and access levels for all Northbridge Housing Authority users.

This certification applies to the following applications:

- Capital Planning System (CPS)
- Consolidated Information Management System (CIMS)
- Cap Hub
- DHCD Housing Management Systems

CERTIFICATION FOR SUBMISSION OF THE ANNUAL PLAN

I, Brett Lambert, Executive Director of the Northbridge Housing Authority, certify on behalf of the Housing Authority that: a) the above actions all took place on the dates listed above; b) all facts and information contained in this Annual Plan are true, correct and complete to the best of my knowledge and belief and c) that the Annual Plan was prepared in accordance with and meets the requirements of the regulations at 760 CMR 4.16 and 6.09.

The Board and Executive Director further certify that LHA operations and all LHA Board-adopted policies are in accordance with M.G.L. c. 121B and all Massachusetts state-aided public housing regulations, including, but not limited to 760 CMR 4.00; 5.00; 6.00; 8.00; and 11:00, as well as adhere to Department-promulgated guidance.

Date of certification: 01/31/2024

This Annual Plan (AP) will be reviewed by the Department of Housing and Community Development (DHCD) following the public comment period, the public hearing, and LHA approval.

Annual Plan Capital Improvement Plan (CIP)

Capital Improvement Plan

DHCD Description of CIPs:

The Capital Improvement Plan (CIP) is a five year plan which identifies capital projects, provides a planning scope, schedule and budget for each capital project and identifies options for financing and implementing the plan. The CIP identifies anticipated spending for each Department of Housing and Community Development (DHCD) fiscal year (July 1 to June 30) based on the project schedules.

Local Housing Authorities (LHAs) receive yearly awards from DHCD (Formula Funding Awards) which they target to their most urgent capital needs in their CIP. They may also receive special awards from DHCD for specific projects which meet specific criteria. Special awards may be given for certain emergency, regulation compliance, energy and water conservation, and other projects. The first three years of the CIP are based on actual awards made to the LHA, while years four and five are based on estimated planning amounts, not actual awards.

LHAs may sometimes secure other sources of funding and assistance that you will note in their CIP, such as: Community Preservation Act (CPA) funding, Community Development Block Grant (CDBG) funding, Local Affordable Housing Trust Funds (AHTF), HOME grants, income from leasing a cell tower on their property, savings from net meter credit contracts with solar developers, utility rebates and contracted work from utility providers, and Sheriff's Department work crews. However, not all of these funding sources are available every year, or in all communities.

The CIP includes the following parts:

- A table of available funding sources and amounts
- A list of planned capital projects showing spending per fiscal year
- A table showing special awards and other funding for targeted projects, if any, which supplements Formula Funding awarded to the LHA
- A 'narrative' with a variety of additional information.

Additional Remarks by Northbridge Housing Authority

Looking forward to adding Heat pumps to lake terrace Apartments and starting that project for each building going forward. removing high risk trees and moving tree line back agency ide to help building and hopefully start allowing more sun to dry high-water table. looking forward to starting replacement of bathroom vent system at colonial drive to fight the moisture issue on that property.

Annual Plan

Capital Improvement Plan (CIP)

Aggregate Funding Available for Projects in the First Three Years of the CIP:

Category of Funds	Allocation	Planned Spending	Description
Balance of Formula Funding (FF)	\$479,794.77		Total of all FF awards minus prior FF spending
LHA Emergency Reserve	\$47,979.48		Amount to reserve for emergencies
Net FF Funds (First 3 Years of the CIP)	\$431,815.29		Funds to plan & amount actually planned in the first 3 years of the CIP
ADA Set-aside	\$1,951.52	\$1,000.00	Accessibility projects
DMH Set-aside	\$0.00	\$0.00	Dept. of Mental Health facility
DDS Set-aside	\$31,586.30	\$31,000.00	Dept. of Developmental Services facility
Unrestricted Formula Funding (FF)	\$398,277.47	\$412,645.78	Funds awarded by DHCD to be used on projects selected by the LHA and approved by DHCD.
Special DHCD Funding	\$222,742.43	\$115,758.43	Targeted awards from DHCD
Community Development Block Grant (CDBG) Funds	\$0.00	\$0.00	Federal funds awarded by a city or town for specific projects.
Community Preservation Act (CPA) Funds	\$0.00	\$0.00	Community Preservation Act funds awarded by a city of town for specific projects.
Operating Reserve(OR) Funds	\$0.00	\$0.00	Funds from the LHA's operating budget.
Other Funds	\$673,209.83	\$673,209.83	Funds other than those in the above categories. See explanation below.
Total funds and planned spending	\$1,327,767.55	\$1,233,614.04	Total of all anticipated funding available for planned projects and the total of planned spending.

Additional notes about funding:

We utilized the ARPA Grant to get a replacement fire alarm system at Colonial Drive.

CIP Definitions:

ADA Set-aside is funding allocated within the Formula Funding (FF) for use on projects that improve accessibility for people with disabilities. 10% of FF awards are designated for this purpose.

Available State Bond Funding is the amount of State Bond Funding available to the LHA for the first three years of the CIP. It is calculated by totaling all of FF and Special Awards granted to the LHA through the end of the third year of the plan and subtracting the amount of these funds spent prior to July 1 of the first year of the plan.

Amount spent prior to the plan is the total amount of Formula Funding (FF) and Special Awards spent prior to July 1 of the first year of the plan.

Capital project is a project that adds significant value to an asset or replaces building systems or components. Project cost must be greater than \$1000.

CDBG stands for Community Development Block Grant, a potential source of project funds.

CPA stands for Community Preservation Act, a potential source of project funds.

CapHub Project Number is the number given to projects entered into DHCD's project management system known as CapHub.

DMH Set-aside is funding allocated within the Formula Funding (FF) for use on facilities leased to the Department of Mental Health (DMH) program vendors, if any exist at this LHA.

DDS Set-aside is funding allocated within the Formula Funding (FF) for use on facilities leased to the Department of Developmental Services (DDS) program vendors, if any exist at this LHA.

Formula Funding (FF) is an allocation of state bond funds to each LHA according to the condition (needs) of its portfolio in comparison to the entire state-aided public housing portfolio.

Operating Reserve is an account, funded from the LHA operating budget, primarily used for unexpected operating costs, including certain extraordinary maintenance or capital projects.

Other Funds could include other funding by the city or town or from other sources.

Special Awards are DHCD awards targeted to specific projects. Award programs include funds for emergencies beyond what an LHA can fund, for complying with regulatory requirements, for projects that will save water or energy use, and various other programs the department may run from time to time.

Total Cost is the sum of investigation, design, administration, permitting, and construction costs for a project

Unrestricted Formula Funding (FF) is money awarded to the LHA by DHCD under the Formula Funding program other than amounts set aside (restricted) for accessibility improvements or for facilities operated by DMH or DDS.

01/31/2024

Northbridge Housing Authority (LHA)

Annual Plan

Capital Improvement Plan (CIP)

Regional Capital Assistance Team

Northbridge Housing Authority participates in the Regional Capital Assistance Team (RCAT) program and project implementation responsibilities are as follows:

o For projects with construction cost under \$10,000, the LHA has the sole responsibility to initiate, implement and manage the project. RCAT offers technical assistance upon request.

o For projects with construction cost between \$10,000 and \$100,000 the RCAT will have lead responsibility to initiate, implement and manage the project with both DHCD and LHA involvement and oversight throughout the process. For projects in this range, the LHA will work with the RCAT Project Manager who will contact the LHA to initiate projects.

o For projects with construction cost over \$100,000, or projects below that threshold that are complex or have a subsequent phase that exceeds \$100,000 construction cost, DHCD will take the lead and draft a WO or RFS to hire a designer to prepare plans and specs. RCAT will not be involved in the implementation of projects in this range and the LHA will continue to work directly with the DHCD Project Manager and DHCD design staff.

Formula Funding and Special DHCD Award Planned Spending - Other funding not included

Cap Hub Project Number	Project Name	Development(s)	Total Cost	Amount Spent Prior to Plan	fy2024 Spent	fy2024 Planned	fy2025	fy2026	fy2027	fy2028
216027	2008 FF Master CFA	LAKE TERRACE 667-01	\$13,280	\$6,680	\$0	\$4,007	\$2,594	\$0	\$0	\$0
	FF: Window Replacement Bldg Dev Wide Phase 1	COLONIAL DRIVE 667-02	\$182,179	\$182,179	\$0	\$0	\$0	\$0	\$0	\$0
216069	Attic Space	667-1,667-2	\$81,849	\$8,800	\$0	\$9,197	\$0	\$0	\$0	\$0
	SUST 2021 Range hood Exterior Ventilation Fans	LAKE TERRACE 667-01	\$298,996	\$256,285	\$0	\$35,111	\$0	\$0	\$0	\$0
216074	Emergency-ASHP - SUST	LAKE TERRACE 667-01	\$673,210	\$0	\$0	\$0	\$0	\$0	\$0	\$0
216080	Unit Renovation at Turnover Lake 1	LAKE TERRACE 667-01	\$9,999	\$0	\$0	\$9,999	\$0	\$0	\$0	\$0
216081	Unit Renovation at Turnover Lake 2	LAKE TERRACE 667-01	\$9,999	\$0	\$0	\$9,999	\$0	\$0	\$0	\$0
216082	Water Heater Replacement	LAKE TERRACE 667-01	\$9,958	\$0	\$0	\$9,958	\$0	\$0	\$0	\$0
216083	Tree Removal Lake Phase 1	LAKE TERRACE 667-01	\$9,999	\$0	\$0	\$9,999	\$0	\$0	\$0	\$0
216084	Tree Removal Lake Phase 2	LAKE TERRACE 667-01	\$9,999	\$0	\$0	\$9,999	\$0	\$0	\$0	\$0
216085	Unit Renovation at Turnover Colonial 1	COLONIAL DRIVE 667-02	\$9,999	\$0	\$0	\$9,999	\$0	\$0	\$0	\$0
	Unit Renovation at Turnover Colonial 2	COLONIAL DRIVE 667-02	\$9,999	\$0	\$0	\$9,999	\$0	\$0	\$0	\$0

Formula Funding and Special DHCD Award Planned Spending - Other funding not included

Cap Hub Project Number	Project Name	Development(s)	Total Cost	Amount Spent Prior to Plan	fy2024 Spent	fy2024 Planned	fy2025	fy2026	fy2027	fy2028
216087	Tree Removal Colonial Phase 1	COLONIAL DRIVE 667-02	\$9,900	\$0	\$0	\$9,900	\$0	\$0	\$0	\$0
216088	Tree Removal Colonial Phase 2	COLONIAL DRIVE 667-02	\$8,695	\$0	\$0	\$8,695	\$0	\$0	\$0	\$0
216089	ARPA Targeted Award: Northbridge Fire Alarm System	SUTTON HOUSE 689-01	\$48,730	\$0	\$0	\$28,598	\$20,133	\$0	\$0	\$0
216090	Tree Removal Sutton St.	SUTTON HOUSE 689-01	\$5,175	\$0	\$0	\$5,175	\$0	\$0	\$0	\$0
•	Kitchen Counter, sinks and faucet replacement	LAKE TERRACE 667-01	\$159,469	\$0	\$0	\$0	\$0	\$0	\$0	\$0
•	Unit Renovation at Turnover Lake 3	LAKE TERRACE 667-01	\$9,999	\$0	\$0	\$0	\$0	\$0	\$9,999	\$0
•	Upgrade GFCI	LAKE TERRACE 667-01	\$9,998	\$0	\$0	\$0	\$0	\$0	\$9,998	\$0
•	Heating System Repairs Phase1	LAKE TERRACE 667-01	\$9,831	\$0	\$0	\$0	\$0	\$0	\$9,831	\$0
•	Heating System Repairs Phase 2	LAKE TERRACE 667-01	\$9,831	\$0	\$0	\$0	\$0	\$0	\$0	\$9,831
•	Roof Replacement Building 4	LAKE TERRACE 667-01	\$9,680	\$0	\$0	\$0	\$0	\$0	\$9,680	\$0
•	Parking Lot Replacement	LAKE TERRACE 667-01	\$9,831	\$0	\$0	\$0	\$0	\$0	\$9,831	\$0
•	Bathroom Fan ventilation project	COLONIAL DRIVE 667-02	\$136,125	\$0	\$0	\$136,125	\$0	\$0	\$0	\$0

Formula Funding and Special DHCD Award Planned Spending - Other funding not included

Cap Hub Project Number	Project Name	Development(s)	Total Cost	Amount Spent Prior to Plan	fy2024 Spent	fy2024 Planned	fy2025	fy2026	fy2027	fy2028
		COLONIAL DRIVE 667-02	\$9,999	\$0	\$0	\$0	\$0	\$0	\$0	\$9,999

FUNDS IN ADDITION TO ANNUAL FORMULA FUNDING AWARD

Cap Hub	Project Name	DHCD Special		Special DHCD Awards				Other	Funding	
Project Number		Award Comment	Emergency	Compliance	Sustain-	Special	CDBG	СРА	Operating	Other
			Reserve	Reserve	ability	Awards			Reserve	Funds
216059	FF: Window	window	\$79,927	\$0	\$0	\$0	\$0	\$0	\$0	\$0
	Replacement Bldg	replacement								
	Dev Wide Phase 1									
216069	Attic Space	Targeted	\$0	\$0	\$81,849	\$0	\$0	\$0	\$0	\$0
		Insulation								
216070	SUST 2021 Range	Bath Fans and	\$0	\$16,000	\$282,996	\$0	\$0	\$0	\$0	\$0
	hood Exterior	Range Hoods								
	Ventilation Fans									
216074	Emergency-ASHP -	emergency boiler	\$0	\$0	\$0	\$0	\$0	\$0	\$0	\$673,210
	SUST	replacement								

Capital Improvement Plan (CIP) Narrative

Including Requests to DHCD & Supporting Statements

1. Request for increased spending flexibility.

DHCD designates a spending target (cap share) and an allowable spending range for each year of the CIP. A Housing Authority may request to shift the cap shares of the first three years in order to increase scheduling flexibility. A CIP utilizing this flexibility is called an Alternate CIP. The total spending over three years and over five years must continue to meet the limits set by DHCD. DHCD will approve an Alternate CIP only with acceptable justification and only if funding is available.

Northbridge Housing Authority has submitted an Alternate CIP with the following justification:

• Projected spending on projects currently in bidding or construction exceeds Cap Share in one or more years of the CIP.

Spending in 2025 exceeds CapShare.

2. Request for additional funding.

A Housing Authority may request additional funding from DHCD for projects that qualify as emergencies, required legal compliance upgrades, or sustainability improvements.

Northbridge Housing Authority has not requested additional funding.

3. Overall goals of the Housing Authority's CIP

The goals of the NHA are to execute several small projects to enhance the resident experience.

4. Changes from the Housing Authority's previous CIP

Every new CIP differs from the previous CIP because projects have been completed and a new year has been added with new projects. These changes and other significant changes to the content of the CIP are highlighted below:

No major changes.

5. Requirements of previous CIP approval

There were no special conditions attached to the approval of our previous CIP.

6. Quarterly capital reports

Our most recent quarterly capital report (form 80 and 90) was submitted on 05/16/2023.

7. Capital Planning System (CPS) updates

Our CPS facility data has been updated with current condition information, including changes resulting from projects completed in the past year, as of 10/30/2022.

8. Project priorities

All the projects in our CIP are high priority (Priority 1 and 2 projects).

9. High priority deficiencies

We have included all of our high priority (CPS priority 1 and 2) projects in our CIP.

10. Accessibility

We are not aware of any accessibility deficiencies in our portfolio.

11. Special needs development

Northbridge Housing Authority has one or more special needs (167 or 689 programs) development. We have completed the service provider input process according to the required procedures detailed in the lease agreement and held an annual meeting with the service provider staff at all special needs developments as of 02/17/2023.

12. Energy and water consumption

Our 12 most recent monthly energy reports are for months 8/2022 to 7/2023.

The following table lists the DHCD thresholds for Per Unit Monthly (PUM) expense for electricity, natural gas, oil, and water use and the developments at the Housing Authority that have expenses in excess of the thresholds, if any.

	Electric PUM > Threshold	Gas PUM > Threshold	Oil PUM > Threshold	Water PUM > Threshold
Threshold PUM:	\$100	\$80	\$50	\$60

667-02

NHA is currently working on a large ASHP project that will reduce consumption.

13. Energy or water saving initiatives

Northbridge Housing Authority is not currently pursuing any energy or water-saving audits or grants that could affect CIP project scope, costs or timing of projects.

14. Vacancy rate

Our unadjusted vacancy rate reported to DHCD is as follows. (The unadjusted vacancy rate captured in these figures is the percentage of ALL housing units that are vacant, including both offline units being used for other purposes and units with DHCD vacancy waivers.)

4% c. 667 (DHCD Goal 2%)

0% c. 200 (DHCD Goal 2%)

0% c. 705 (DHCD Goal 2%)

Northbridge Housing Authority will address the excess vacancies in the following manner: Upgrades on turnover will reduce the vacancy rate.

Maintenance and Repair Plan

Maintenance Objective

The goal of good property maintenance at a public housing authority is to serve the residents by assuring that the homes in which they live are decent, safe, and sanitary.

About This Maintenance and Repair Plan

This Maintenance & Repair Plan consists of several subsections describing maintenance systems followed by charts showing typical preventive maintenance, routine maintenance, and unit inspection tasks and schedules. These subsections are:

- a. **Classification and Prioritization of Maintenance Tasks** Defines and prioritizes types of work to be accomplished by maintenance staff and vendors. Explains how the housing authority is expected to respond to work orders (tasks or requests) based on the work order classification.
- b. **Emergency Response System** Defines what constitutes an emergency and how to notify staff of an emergency.
- c. **Normal Maintenance Response System** How to contact the maintenance staff for a non-emergency request.
- d. **Work Order Management** Description of the housing authority's system for managing work orders (tasks and requests).
- e. **Maintenance Plan Narrative & Policy Statement** Self-assessment, basic information, and goals for the coming year, along with a description of the housing authority's maintenance program.
- f. **Preventive Maintenance Schedule** A listing and schedule of tasks designed to keep systems and equipment operating properly, to extend the life these systems and equipment, and to avoid unexpected breakdowns.
- g. **Routine Maintenance Schedule** A listing and schedule of ordinary maintenance tasks such as mopping, mowing, raking, and trash collection required to keep the facilities in good condition.
- h. **Unit Inspections** Scheduling of annual unit inspections.

Classification and Prioritization of Maintenance Tasks

Maintenance items are tracked as "work orders" and are classified in the following categories. They are prioritized in the order listed. The following classifications and prioritization are required by the Department of Housing and Community Development (DHCD).

- I. **Emergencies** Emergencies are only those conditions which are **immediately threatening** to the life or safety of our residents, staff, or structures.
 - Goal: initiated with 24 to 48 hours.
- II. Vacancy Refurbishment Work necessary to make empty units ready for new tenants.
 - After emergencies, the refurbishment of vacancies for immediate re-occupancy has the highest priority for staff assignments. Everyday a unit is vacant is a day of lost rent.
 - Goal: vacancy work orders are completed within 30 calendar days or if not completed within that timeframe, LHA has a waiver.
- III. **Preventive Maintenance** Work which must be done to **preserve and extend the useful life** of various elements of your physical property and avoid emergency situations.
 - A thorough Preventive Maintenance Program and Schedule that deals with all elements of the physical property is provided later in the document.
 - The Preventive Maintenance Program is reviewed and updated annually and as new systems and facilities are installed.
- IV. Programmed Maintenance Work which is important and is completed to the greatest extent possible within time and budget constraints. Programmed maintenance is grouped and scheduled to make its completion as efficient as possible. Sources of programmed maintenance include:
 - Routine Work includes those tasks that need to be done on a regular basis to keep our physical property in good shape. (Mopping, Mowing, Raking, Trash, etc.)
 - Inspections are the other source of programmed maintenance.
 - o Inspections are visual and operational examinations of parts of our property to determine their condition.
 - o All dwelling units, buildings and sites must be inspected at least annually.
 - Goal: Inspection-generated work orders are completed within 30 calendar days from the date of inspection, OR if cannot be completed within 30 calendar days, are added to the Deferred Maintenance Plan or the Capital Improvement Plan in the case of qualifying capital repairs (unless health/safety issue).
- V. **Requested Maintenance** Work which is requested by residents or others, does not fall into any category above, and should be accomplished as time and funds are available.
 - Requests from residents or others for maintenance work which does not fall into one of the other categories has the lowest priority for staff assignment.
 - Goal: Requested work orders are completed in 14 calendar days from the date of tenant request or if not completed within that timeframe (and not a health or safety issue), the task is added and completed in a timely manner as a part of the Deferred Maintenance Plan and/or CIP.

Emergency Request System

For emergency requests call the numbers listed here. Qualifying emergency work requests are listed below.

METHOD	CONTACT INFO.	TIMES
Call LHA at Phone Number	(508) 234-7736	24-7
Other	(508) 234-7736 ext. 3	After hours, press ext 3 maintenance o

After hours, holiday and weekend emergency problems, the tenants call the office line but use option/extension (3) for on-call staff to be notified. During the case if on-call misses the call then the line is forwarded to the Executive Director.

List of Emergencies - Emergencies are those conditions which are immediately threatening to the life or safety of our residents, staff, or structures. The following is a list of typical conditions that warrant an emergency response. If there is an emergency condition whether or not enumerated on this list please notify the office or answering service at the numbers listed above. If you have any questions regarding this list or other matters that may constitute an emergency, please contact the Northbridge Housing Authority main office.

QUALIFYING EMERGENCY WORK REQUESTS					
Fires of any kind (Call 911)					
Gas leaks/ Gas odor (Call 911)					
No electric power in unit					
Electrical hazards, sparking outlets					
Broken water pipes, flood					
No water/ unsafe water					
Sewer or toilet blockage					
Roof leak					
Lock outs					
Door or window lock failure					
No heat					
No hot water					
Snow or ice hazard condition					
Dangerous structural defects					
Inoperable smoke/CO detectors, beeping or chirping					
Refrigerator Issues- if staff won't be availble in 24 Hours					
Stove Issues- Failure of all Burners					
Wellness Check - No response from Residents or Neighbors					

Normal Maintenance Request Process

Make normal (non-emergency) maintenance requests using the following methods:

METHOD	CONTACT INFO.	TIMES
Text Phone Number	(508) 234-7736	24-7
Call Answering Service		
Call Housing Authority Office	(508) 234-7736	Monday - Thurs. 8:00 A.M to 2:00 P.M.
Submit Online at Website	www.northbridgeha.org	24-7
Email to Following Email	info@northbridgeha.org	24-7
Other	(508) 234-7736 ext. 3	M,T,W,TH 2:00 P.M to 8:00 A.M. F-S. 24

Work Order Management

A. DHCD review of this housing authority's operations shows that the authority uses the following system for tracking work orders:

Type of work order system:

Work order classification used:

Emergency	
Vacancy	
Preventative Maintenance	
Routine	
Inspections	
Tenant Requests	

B. We also track deferred maintenance tasks in our work order system.

C. Our work order process includes the following steps:

Step	Description	Checked steps are used by LHA
1	Maintenance Request taken/submitted per the standard procedures listed above for the Emergency Request System and the Normal Maintenance Request Process.	V
2	Maintenance Requests logged into the work system	\checkmark
3	Work Orders generated	\checkmark
4	Work Orders assigned	\checkmark
5	Work Orders tracked	\checkmark
6	Work Orders completed/closed out	\checkmark
7	Maintenance Reports or Lists generated	

D. Additional comments by the LHA regarding work order management:

We use PHA-Web for work orders, all types.

Maintenance Plan Narrative

Following are Northbridge Housing Authority's answers to questions posed by DHCD.

A. Narrative Question #1: How would you assess your Maintenance Operations based on feedback you've received from staff, tenants, DHCD's Performance Management Review (PMR) & Agreed Upon Procedures (AUP), and any other sources?

Maintenance staff are very responsive and thorough. the challenge is the demand they have for only having 18 hours a week.

B. Narrative Question #2: What changes have you made to maintenance operations in the past year?

Added a 3rd guy part time but now we are back to two due to managing Upton Housing.

C. Narrative Question #3: What are your maintenance goals for this coming year?

Looking to find a way to add another staff if we can find the funds.

D. Maintenance Budget Summary

The budget numbers shown below are for the consolidated budget only. They do not include values from supplemental budgets, if any.

	Total Regular Maintenance Budget	Extraordinary Maintenance Budget
Last Fiscal Year Budget	\$151,695.00	\$3,080.00
Last Fiscal Year Actual Spending	\$133,046.00	\$13,073.00
Current Fiscal Year Budget	\$141,375.00	\$0.00

E. Unit Turnover Summary

# Turnovers Last Fiscal Year	8
Average time from date vacated to	
make Unit "Maintenance Ready"	34 days
Average time from date vacated to	
lease up of unit	64 days

F. Anything else to say regarding the Maintenance Plan Narrative?

during turnovers we completely renovate the units by sanding all hardwood floors and refinishing them, granite counters, waterproof floors in kitchens and bathrooms, paint entire units, upgrade all electrical fixtures, plugs and switches.. upgrading appliances as needed. We spend the extra time now, to save money later, as well as having less maintenance calls during the tenancy.

Attachments

These items have been prepared by the Northbridge Housing Authority and appear on the following pages:

<u>Preventive Maintenance Schedule</u> - a table of preventive maintenance items showing specific tasks, who is responsible (staff or vendor), and the month(s) they are scheduled

<u>Deferred Maintenance Schedule</u> - a table of maintenance items which have been deferred due to lack of resources.

	entive Maint	onanoo	UCIIC	uuie	and	Ulle	CRIIS	L						
LHA NAME: Northbridge			DE	VEL	ОРМ	ENT	: Col	onia	l Dri v	ve / L	.ake	Terra	ace	
Buildings & Grounds Preventive Mainte	enance													
Building Envelope														
TASK	Frequency	By	Jan	Feb	Mar	Apr	May	Jun	Jul	Aug	Sep	Oct	Nov	Dec
FLAT ROOF - Clear drains/scuppers, debris	Monthly / Bi-Annually	Staff / Vendor	х	х	х	х	х	х	х	x	х	х	х	Х
Check cracks, water pooling, leaks, flashing	Monthly	Staff	Х	х	х	х	х	х	х	х	х	Х	х	х
Reseal Joints	Every 5yrs	Vendor	^	^	^	~	X	^	~	^	^	^	~	^
SLOPED ROOF - Remove moss, clear debris from gutters/downspouts	Bi-Annually	Staff / Vendor				x	~					х		
Recaulk roof flashing	Every 2 Yrs / As Needed	Staff / Vendor				х								
WALLS - Repair mortar joints, Replace Bricks (as needed)	Annually / As Needed	Staff / Vendor				x								
WINDOWS - Wash, re-caulk if needed	Annually	Staff / Vendor				х								
DOORS - Wash, check weather stripping, re-paint as needed	Annually	Staff				х								
DECKS, EXT STAIRS - Wash	Annually	Staff				х				<u> </u>				
FOUNDATION - Check cracks, vent covers	Annually	Staff				X								
EXTERIOR SURFACES, FIXTURES - Refinish	Every 10yrs	Staff / Vendor				~								
Building Interior														
WOOD FLOORS - Refinish, polish	As Needed	Staff												
VINYL FLOORS - Refinish, polish	As Needed	Staff												
CEILINGS - Refinish	As Needed	Staff / Vendor												
WALLS - Refinish	As Needed	Staff / Vendor												
WALLS - Recaulk (kitchen and bath)	As Needed	Staff /												
FLOORS - Professionally clean common area	Annually	Vendor				Х								
WALLS - Wash off hand prints and dirt in high	Weekly	Staff	Х	Х	Х	Х	Х	Х	Х	Х	Х	Х	Х	Х
		1												
Pest Control														
PEST CONTROL - Notify residents, Apply Chemicals	Monthly / As Needed	Vendor	х	х	х	х	х	х	Х	х	х	х	х	Х
Common Kitchen, Laundry														
KITCHEN - Clean Range, Microwave, Refrigerator	Monthly / Annually	Staff	Х	Х	Х	х	х	х	Х	х	х	Х	х	Х
GAS STOVE - Valve and line cleaning	Annually	Vendor									Х			
LAUNDRY - Wipe surfaces, empty trash, mop floor, clean behind machines, check lint traps and clean as needed LAUNDRY - Professionally clean dryer vents	Weekly Annually	Staff Vendor	Х	Х	Х	Х	Х	Х	Х	Х	X X	Х	Х	Х

Preve	entive Maint	enance	Sche	dule	and	Che	<u>cklis</u>	t						
LHA NAME: Northbridge			DE	VEL	OPM	ENT	: Col	lonia	l Driv	/e / L	.ake	Terr	ace	
Buildings & Grounds Preventive Mainte	enance													
TASK	Frequency	By	Jan	Feb	Mar	Apr	May	Jun	Jul	Aug	Sep	Oct	Nov	Dec
Trash / Recycling Room														
Clean, mop floor, wash out containers	Weekly	Staff	Х	Х	Х	Х	Х	Х	Х	Х	Х	Х	Х	Х
Cans (Trash / Recycle) - Regualr pickup	Bi-Weekly / Weekly	Staff	х	x	x	х	x	x	х	x	x	x	х	х
Landscaping														
Aerate lawn/overseed/top dress with compost	Annually	Staff				х								
Mulch landscape beds	Annually	Staff				Х								
Shrubs, Trees (remove broken, dead, deformed branches)	Weekly / Seasonal	Staff	х	х	х	х	х	х	х	х	х	х	х	х
Remove weeds (don't let weeds go to seed)	Daily	Staff	х	х	х	х	х	х	х	х	х	х	х	х
Protect Shrubs (winter)	Seasonally											Х	Х	
Pest / Disease - Monitor, Integrated Pest Mgmt & Natural Gardening. DON'T use products harmful to environment	Monthly	Staff				х	х	x	х	x	х	х		
Watering/Irrigation - soak (dry out before watering again)	Weekly / Seasonal	Staff				х	х	х	х	х	х	х		
Irrigation System														
Spring (Start) / Fall (Shutdown) - blow out lines	Bi-Annually	Vendor					х					х		
Grounds														
Signage - inspect, clean, repair as needed	Monthly	Staff	Х	Х	Х	Х	Х	Х	Х	Х	Х	Х	Х	Х
Walks, Paving, Curbs - monitor, clean, repair as needed	Monthly	Staff	х	х	х	х	х	х	х	х	х	х	х	х
Parking Lot - Monitor condition, clean and reseal as needed	Annually	Staff / Vendor									х			
Fence - monitor condition, clean and repaint as needed	Annually	Staff					х							

Prev	<mark>entive Maint</mark>	enance	Sche	dule	and	Che	<u>cklis</u>	t						
LHA NAME: Northbridge			DE	EVEL	OPM	ENT	: Col	onia	l Driv	/e / L	.ake	Terra	ace	
Mechanical, Electrical Systems Preve	ntive Mainten	ance												
HVAC (Heating, Ventilation, Air Conditioning)														
TASK	Frequency	By	Jan	Feb	Mar	Apr	May	Jun	Jul	Aug	Sep	Oct	Nov	Dec
FURNACE, AHU - Filter Changing / Cleaning, Service	Annually	Staff / Vendor									х			
FCU, Window AC Filters, Duct Cleaning - Clean, Replace as needed	Bi-Annually	Staff					х						х	
Air Source Heat Pumps - Check Oil	Monthly	Staff	Х	х	х	х	х	Х	х	х	х	х	х	Х
Co-Gen System	Bi-Annually	Vendor					Х						Х	
Water system	Di Annuallu /													
Test / Check Water Temperatures	Bi-Annually / Annually	Staff					х					х		
Lubricate valves and pumps	Bi-Annually	Vendor					Х					Х		
Clean, Test integrity, Change Washers	Annually	Staff / Vendor									х			
Test pressure	Weekly	Staff	Х	Х	Х	Х	Х	Х	Х	Х	Х	Х	Х	х
Plumbing														
Toilets - check for leaks, running water	Annually	Staff						Х						
Faucets and shut-offs - check for leaks, drips	Annually	Staff						х						
Boilers/HW Tanks - Inspect, service	Quarterly	Staff / Vendor			х			х			х			х
Pumps - sump pump in basement, confirm operational	Weekly / Monthly	Staff	х	х	х	х	х	х	х	х	х	х	х	х
Fire Sprinklers														
Inspect, Test Backflow	Annually	Vendor						Х						
Sanitary system														
Clean, Lubricate valves and pumps	Bi-Annually	Vendor					Х					Х		
Replace toilet mechanism	Every 5yrs	Staff / Vendor									х			
Test system integrity	Annually	Staff / Vendor									х			
Storm drain system														
Clean, Lubricate valves and pumps	Bi-Annually	Vendor					х					Х		
Test system integrity	Annually	Staff / Vendor									х			
Electrical system						Ĺ		de d'		1.1em 11	- 1.			
Tighten connections in transformers and junctions	As Needed	Vendor	Howev	ver, if thi	is was n		commer rformed					y licens	ed EC a	fter an
Clean, Test	As Needed	Vendor					frared te							
Fire Alarms														
System (Hardwired) - Clean, Test	Annually	Vendor							Х					
Fire Extinguishers - Test, Recharge, Replace (if necessary)	Annually	Vendor			<u> </u>				Х					

LHA NAME: Northbridge			DE	VEL	OPM	ENT	: Col	onia	l Driv	/e / L	ake	Terra	ace	
Mechanical, Electrical Systems Preve	ntive Mainten	ance												
Generator														
TASK	Frequency	By	Jan	Feb	Mar	Apr	May	Jun	Jul	Aug	Sep	Oct	Nov	Dec
Test	Monthly	Automatic	Х	Х	Х	Х	Х	Х	Х	Х	Х	Х	Х	Х
Lubricate	Every 10hrs use	Vendor												
Small Generators	Monthly	Staff	Х	Х	Х	Х	Х	Х	Х	Х	Х	Х	Х	Х
Emergency Lighting (Not on Generator)														
Recharge batteries	Annually	Staff							Х					
Test	Monthly / Quarterly	Staff	Х	Х	Х	Х	Х	Х	Х	Х	Х	Х	Х	Х
ALL Light Fixtures														
Lighting - clean fixtures, replace lamps as needed	Monthly	Staff	Х	Х	Х	Х	Х	Х	Х	Х	Х	Х	Х	Х
Security systems														
Test system	Monthly	Staff	Х	Х	Х	Х	Х	Х	Х	Х	Х	Х	Х	Х
Elevator system														
Test lights	Monthly	Staff	Х	Х	Х	Х	Х	Х	Х	Х	Х	Х	Х	Х
Mechanical - professional service contract	Quarterly / Annually	Vendor			Х			Х			Х			х
Solid waste disposal system														
Clean compactors, Lubricate machinery	Monthly	Staff	Х	Х	Х	Х	Х	Х	Х	Х	Х	Х	Х	Х
Lubricate trash chute doors	Bi-Annually	Staff				Х						Х		

LHA NAME: Northbridge			יח	VEL	ОРМ	ENT	Col	onia	Driv	/e / I	ake '	Terr	ace	
				. V Balla				Unia			an c	Ien	ace	
Dwelling Unit Preventive Maintenance	•													
Heat and smoke detectors TASK	Frequency	By	Jan	Feb	Mar	Apr	May	Jun	Jul	Aug	Sep	Oct	Nov	Dec
		Бу	Jan	rep	mai	Арг	may	Jun	Jui	Aug	-	UCL	NOV	De
Battery Heat / Smoke Detectors - Test, Change batteries	Annually										Х			
Test hardwired detectors (with System)	Annually										Х			
Pest control														
Notify Residents, Install Chemicals	Monthly / As Needed	Vendor	Х	Х	Х	Х	Х	Х	Х	Х	Х	Х	Х	Х
Floors	As Needed					I				I			I	
Refinish floors	At Turnover /													
	As Needed													
Ceilings	At Turnover /		1			1				1			1	1
Refinish	As Needed													
Walls	7101100000	1												
Refinish	At Turnover /													
(Child)	As Needed At Turnover /													
Recaulk (kitchen and bath)	As Needed													
Kitchen fixtures														
KITCHEN - Clean Range, Microwave, Refrigerator	Annually										Х			
GAS STOVE - Valve and line cleaning	Annually	Vendor									Х			
UNIT APPLIANCES - clean interior and exterior, vacuum	Annually	Resident						Х						
under and behind HVAC fixtures	,	Staff												
Air Source Heat Pumps - Vacuum, Clean Condenser	Annually	Staff										Х		
		Staff /												
Unit Forced Hot Water - Check for Air locks, Bleed	Annually	Vendor									Х	Х		
Unit Electrical Baseboard - Vacuum around fins	Annually	Resident										Х		
Unit Forced Hot Air - Vacuum Vents	Annually	Resident										Х		
Unit Bathroom Fans - Inspect, Vacuum, Clean covers	Annually	Resident						Х						
Machine Preventive Maintenance														
Automobile TASK	Frequency	- By	lon	Eab	Mar		Merr	l	88	A	Ren	Oct	New	Dee
IAJK	rrequency	By	Jan	Feb	Mar	Apr	May	Jun	Jul	Aug	Sep	Oct	Nov	Dec
Lubricate, Change Filters	Per Manufacturers	Vendor										Х		
	Recommendations													
Change tires	Rotate Annually	Vendor										Х		
	Per Manufacturers											V		
Replace brakes, other fixed life parts	Recommendations	Vendor										Х		
	necountrations											Х		
Change brushes on sweepers	Annually	Vendor												
Change brushes on sweepers	Annually Annually	Vendor												
Annual Sticker (Vehicles, Trailers)		Vendor Vendor												
	Annually													
Annual Sticker (Vehicles, Trailers)	Annually (Varies)											Y		
Annual Sticker (Vehicles, Trailers)	Annually											Х		
Annual Sticker (Vehicles, Trailers) Small Engines	Annually (Varies) Per Manufacturers Recommendations	Vendor												
Annual Sticker (Vehicles, Trailers) Small Engines ALL WORK by Service Contract	Annually (Varies) Per Manufacturers Recommendations Per Manufacturers	Vendor Vendor										x x		
Annual Sticker (Vehicles, Trailers) Small Engines	Annually (Varies) Per Manufacturers Recommendations	Vendor												
Annual Sticker (Vehicles, Trailers) Small Engines ALL WORK by Service Contract	Annually (Varies) Per Manufacturers Recommendations Per Manufacturers	Vendor Vendor										Х		
Annual Sticker (Vehicles, Trailers) Small Engines ALL WORK by Service Contract OIL - Check Level , Change, Replace Filter	Annually (Varies) Per Manufacturers Recommendations Per Manufacturers Recommendations Per Manufacturers Recommendations	Vendor Vendor Staff												
Annual Sticker (Vehicles, Trailers) Small Engines ALL WORK by Service Contract	Annually (Varies) Per Manufacturers Recommendations Per Manufacturers Recommendations Per Manufacturers	Vendor Vendor										Х		
Annual Sticker (Vehicles, Trailers) Small Engines ALL WORK by Service Contract OIL - Check Level , Change, Replace Filter	Annually (Varies) Per Manufacturers Recommendations Per Manufacturers Recommendations Per Manufacturers Recommendations (OR Every Season)	Vendor Vendor Staff										x x		
Annual Sticker (Vehicles, Trailers) Small Engines ALL WORK by Service Contract OIL - Check Level , Change, Replace Filter	Annually (Varies) Per Manufacturers Recommendations Per Manufacturers Recommendations Per Manufacturers Recommendations	Vendor Vendor Staff										Х		
Annual Sticker (Vehicles, Trailers) Small Engines ALL WORK by Service Contract OIL - Check Level , Change, Replace Filter	Annually (Varies) Per Manufacturers Recommendations Per Manufacturers Recommendations Per Manufacturers Recommendations (OR Every Season) Per Manufacturers	Vendor Vendor Staff										x x		
Annual Sticker (Vehicles, Trailers) Small Engines ALL WORK by Service Contract OIL - Check Level , Change, Replace Filter Air Filter - Replace Foam/Paper Air cleaner	Annually (Varies) Per Manufacturers Recommendations Per Manufacturers Recommendations Per Manufacturers Recommendations (OR Every Season) Per Manufacturers Recommendations	Vendor Vendor Staff Staff										x x		

Northbridge Housing Authority Deferred Work Order Report

Filter Criteria Includes: 1) Project: All Projects, 2) Deferred Type: Deferred Maintenance Plan, 3) Deferred Note: N/A, 4) Completed: 4/1/2022 to 3/31/2024

Work Order Number	Completed Date/Time	Deferred Note	Deferred Type
652	10/20/2022 8:04 AM	waiting for contractor to pick up or come out to w	Deferred Maintenance Plan
664	8/23/2022 1:45 PM	waiting for state to give us a direction	Deferred Maintenance Plan
801	8/23/2022 1:47 PM	waiting for state to give us a plan	Deferred Maintenance Plan
855	8/23/2022 1:48 PM	waiting for the state to give us a plan	Deferred Maintenance Plan
928	12/26/2022 10:23 AM		Deferred Maintenance Plan
962	10/20/2022 8:02 AM	waiting for ladder that can reach roof of building	Deferred Maintenance Plan
1402	9/20/2023 1:46 PM	trying to get money to reglaze some bath tubs	Deferred Maintenance Plan
1551	8/30/2023 8:20 AM	waiting for state money for replacement	Deferred Maintenance Plan
1565	10/17/2023 8:04 AM	tenant moving to another unit, stain will be repai	Deferred Maintenance Plan
1584	8/30/2023 8:19 AM	waiting for parts	Deferred Maintenance Plan

End of Report

Operating Budget

The tables on the following pages show the approved budget and actual income and spending per budget account (row) for the fiscal year ending 03/31/2023. It also shows the approved budget for the current year (2024) if there is one, and the percent change from last year's spending to this year's approved budget. The final column shows the current approved amount for each account divided by the number of housing units and by 12 months to show the amount per unit per month (PUM). The chart does not show a draft budget for the coming fiscal year as that will typically be developed in the final month of the fiscal year.

The budget format and accounts are mandated by the Department of Housing and Community Development (DHCD). For a better understanding of the accounts and discussion of special situations see the notes following the budget tables and the "Definitions of Accounts" at the end of this section.

The LHA maintains a consolidated budget (400-1) for all state-aided 667 (Elderly), 200 (family), and 705 (scattered site family) developments owned by the LHA. It does not maintain separate budgets for each development.

LHA Comments

We have started a Management agreement with the Upton Housing Authority and will go forward for the next 3 years with the agreement.

We applied for the RSC grant and as approved, so we are hosting that with Uxbridge, Sutton, Grafton Bellingham housing Agencies.

Annual Plan 2025 Annual Operating Budget

Operating Reserve

The LHA's operating reserve is the amount of funds that an LHA sets aside to sustain itself during lean years, or to remedy urgent health and safety concern or address deferred maintenance items. In addition, while DHCD approves a fixed non-utility operating budget level for every LHA (called the Allowable Non-Utility Expense Level, or ANUEL), LHAs can propose a budget that exceeds that level, with the additional cost to be funded from the Operating Reserve, as long as the reserve will still remain above the minimum threshold set by DHCD.

DHCD defines a full (100%) Operating Reserve (OR) amount to be equal to one-half of the previous year's operating expenses and requires LHAs to maintain a minimum OR of 35% of this amount to cover any unplanned but urgent needs that may arise during the year and that can't be funded by the operating budget. If the reserve is between 20% and 35% of the full level, the LHA must obtain prior written approval from DHCD to spend reserve funds, unless the expense is to resolve a health and safety issue. If the reserve is below the 20% level, the LHA can only spend OR funds on health and safety issues. In both cases, the LHA should address the health and safety issue immediately but must retroactively inform DHCD and obtain its approval.

The Northbridge Housing Authority operating reserve at the end of fiscal year 2023 was \$79,809.00, which is 36.7% of the full reserve amount defined above.

Annual Plan 2025 Annual Operating Budget

	Consolidated Budget (400-1) for all s		Iderly), 200 (fam thbridge Housing		tered site family) developments
REVENUE		Owned by Nor	<u>Indridge fiousing</u>	Authonity.		
		2023 Approved	2023 Actual Amounts	2024 Approved	% Change from 2023	2024 Dollars Budgeted
Account		Revenue	Received	Revenue	Actual to	per Unit per
Number	Account Class	Budget		Budget	2024 Budget	Month
3110	Shelter Rent -Tenants	\$377,142.00	\$384,262.00	\$386,563.00	0.6%	\$423.86
3111	Shelter Rent - Tenants - Fraud/Retroactive	\$0.00	\$0.00	\$0.00	0%	\$0.00
3115	Shelter Rent -Federal Section 8\MRVP One-time Leased up Rev.	\$0.00	\$0.00	\$0.00	0%	\$0.00
3190	Nondwelling Rentals	\$0.00	\$0.00	\$0.00	0%	\$0.00
3400	Administrative Fee - MRVP	\$0.00	\$0.00	\$0.00	0%	\$0.00
3610	Interest on Investments - Unrestricted	\$0.00	\$6.00	\$0.00	-100%	\$0.00
3611	Interest on Investments - Restricted	\$0.00	\$0.00	\$0.00	0%	\$0.00
3690	Other Revenue	\$4,000.00	\$4,328.00	\$3,400.00	-21.4%	\$3.73
3691	Other Revenue - Retained	\$0.00	\$0.00	\$0.00	0%	\$0.00
3692	Other Revenue - Operating Reserves	\$0.00	\$0.00	\$0.00	0%	\$0.00
3693	Other Revenue - Energy Net Meter	\$0.00	\$0.00	\$0.00	0%	\$0.00
3801	Operating Subsidy - EOHLC (4001)	\$26,734.00	\$34,106.00	\$134,800.00	295.2%	\$147.81
3802	Operating Subsidy - MRVP Landlords	\$0.00	\$0.00	\$0.00	0%	\$0.00
3803	Restricted Grants Received	\$0.00	\$0.00	\$0.00	0%	\$0.00
3920	Gain/Loss From Sale/Disp. of Prop.	\$0.00	\$0.00	\$0.00	0%	\$0.00
3000	TOTAL REVENUE	\$407,876.00	\$422,702.00	\$524,763.00	24.1%	\$575.40

Annual Plan 2025 Annual Operating Budget

Consolidated Budget (400-1) for all state-aided 667 (Elderly), 200 (family), and 705 (scattered site family) developments owned by Northbridge Housing Authority.

			thomage nousing	5, 10, 01, 01, 01, 01, 01, 01, 01, 01, 01		
EXPENSES	.		1	•	1	
Account Number	Account Class	2023 Approved Expense Budget	2023 Actual Amounts Spent	2024 Approved Expense Budget	% Change from 2023 Actual to 2024 Budget.	2024 Dollars Budgeted per Unit per Month
4110	Administrative Salaries	\$63,272.00	\$60,575.00	\$67,667.00	11.7%	\$74.20
4120	Compensated Absences	\$0.00	\$1,742.00	\$0.00	-100%	\$0.00
4130	Legal	\$500.00	\$238.00	\$3,000.00	1160.5%	\$3.29
4140	Members Compensation	\$0.00	\$0.00	\$0.00	0%	\$0.00
4150	Travel & Related Expenses	\$2,560.00	\$0.00	\$2,910.00	100%	\$3.19
4170	Accounting Services	\$6,727.00	\$6,727.00	\$7,063.00	5%	\$7.74
4171	Audit Costs	\$3,421.00	\$3,780.00	\$4,073.00	7.8%	\$4.47
4180	Penalties & Interest	\$0.00	\$0.00	\$0.00	0%	\$0.00
4190	Administrative Other	\$21,021.00	\$17,072.00	\$72,696.00	325.8%	\$79.72
4191	Tenant Organization	\$0.00	\$0.00	\$0.00	0%	\$0.00
4100	TOTAL ADMINISTRATION	\$97,501.00	\$90,134.00	\$157,409.00	74.6%	\$172.60
4310	Water	\$28,122.00	\$22,758.00	\$23,105.00	1.5%	\$25.33
4320	Electricity	\$81,320.00	\$103,632.00	\$114,753.00	10.7%	\$125.83
4330	Gas	\$19,267.00	\$21,903.00	\$21,768.00	-0.6%	\$23.87
4340	Fuel	\$0.00	\$0.00	\$0.00	0%	\$0.00
4360	Net Meter Utility Debit/Energy Conservation	\$0.00	\$0.00	\$0.00	0%	\$0.00
4390	Other	\$0.00	\$0.00	\$0.00	0%	\$0.00
4391	Solar Operator Costs	\$0.00	\$0.00	\$0.00	0%	\$0.00
4392	Net Meter Utility Credit (Negative Amount)	\$0.00				
4300	TOTAL UTILITIES	\$128,709.00	\$148,293.00	\$159,626.00	7.6%	\$175.03

Г

Annual Plan 2025 Annual Operating Budget

Consolidated Budget (400-1) for all state-aided 667 (Elderly), 200 (family), and 705 (scattered site family) development											
	owned by Northbridge Housing Authority.										
EXPENSES											
		2023	2023 Actual	2024	% Change	2024 Dollars					
		Approved	Amounts	Approved	from 2023	Budgeted per					
Account		Expense	Spent	Expense	Actual to	Unit per					
Number	Account Class	Budget		Budget	2024 Budget	Month					
4410	Maintenance Labor	\$82,141.00	\$66,306.00	\$57,484.00	-13.3%	\$63.03					
4420	Materials & Supplies	\$40,000.00	\$45,800.00	\$38,000.00	-17%	\$41.67					
4430	Contract Costs	\$29,554.00	\$20,940.00	\$45,891.00	119.2%	\$50.32					
4400	TOTAL MAINTENANCE	\$151,695.00	\$133,046.00	\$141,375.00	6.3%	\$155.02					
4510	Insurance	\$17,411.00	\$17,969.00	\$19,031.00	5.9%	\$20.87					
4520	Payment in Lieu of Taxes	\$0.00	\$0.00	\$0.00	0%	\$0.00					
4540	Employee Benefits	\$10,580.00	\$18,088.00	\$25,115.00	38.8%	\$27.54					
4541	Employee Benefits - GASB 45	\$0.00	\$0.00	\$0.00	0%	\$0.00					
4542	Pension Expense - GASB 68	\$0.00	\$0.00	\$0.00	0%	\$0.00					
4570	Collection Loss	\$0.00	\$8,426.00	\$0.00	-100%	\$0.00					
4571	Collection Loss - Fraud/Retroactive	\$0.00	\$0.00	\$0.00	0%	\$0.00					
4580	Interest Expense	\$0.00	\$0.00	\$0.00	0%	\$0.00					
4590	Other General Expense	\$0.00	\$0.00	\$0.00	0%	\$0.00					
4500	TOTAL GENERAL EXPENSES	\$27,991.00	\$44,483.00	\$44,146.00	-0.8%	\$48.41					
4610	Extraordinary Maintenance	\$3,080.00	\$13,073.00	\$0.00	-100%	\$0.00					
4611	Equipment Purchases - Non	\$6,000.00	\$5,788.00	\$6,000.00	3.7%	\$6.58					
	Capitalized										
4612	Restricted Reserve Expenditures	\$0.00	\$0.00	\$0.00	0%	\$0.00					
4715	Housing Assistance Payments	\$0.00	\$0.00	\$0.00	0%	\$0.00					
4801	Depreciation Expense	\$0.00	\$82,668.00	\$0.00	-100%	\$0.00					
4600	TOTAL OTHER EXPENSES	\$9 <i>,</i> 080.00	\$101,529.00	\$6,000.00	-94.1%	\$6.58					
4000	TOTAL EXPENSES	\$414,976.00	\$517,485.00	\$508,556.00	-1.7%	\$557.63					

Consolidated Budget (400-1) for all state-aided 667 (Elderly), 200 (family), and 705 (scattered site family) developments											
owned by Northbridge Housing Authority.											
SUMMARY											
Account Number	Account Class	2023 Approved Budget	2023 Actual Amounts	2024 Approved Budget	% Change from 2023 Actual to 2024 Budget	2024 Dollars Budgeted per Unit per Month					
3000	TOTAL REVENUE	\$407,876.00	\$422,702.00	\$524,763.00	24.1%	\$575.40					
4000	TOTAL EXPENSES	\$414,976.00	\$517,485.00	\$508,556.00	-1.7%	\$557.63					
2700	NET INCOME (DEFICIT)	\$-7,100.00	\$-94,783.00	\$16,207.00	-117.1%	\$17.77					
7520	Replacements of Equip Capitalized	\$0.00	\$0.00	\$0.00	0%	\$0.00					
7540	Betterments & Additions - Capitalized	\$0.00	\$0.00	\$0.00	0%	\$0.00					
7500	TOTAL NONOPERATING EXPENDITURES	\$0.00	\$0.00	\$0.00	0%	\$0.00					
7600	EXCESS REVENUE OVER EXPENSES	\$-7,100.00	\$-94,783.00	\$16,207.00	-117.1%	\$17.77					

Explanation of Budget Accounts

The following explains how each of the line items is to be prepared.

<u>3110:</u> Shelter Rent: The shelter rent projection should be based on the current rent roll plus anticipated changes expected from annual rent re-determinations or as a result of regulatory amendments.

<u>3111: Shelter Rent – Tenants - Fraud/Retroactive</u>: This account should be used for the reporting of total rent receipts from residents due to unreported income. These are often called fraud or retroactive balances. In cases where deficit LHAs discover, pursue cases, and have entered into a written fraud/retroactive repayment agreement with a present or former tenant who did not report income, the LHA will be allowed to retain two-thirds of the funds recovered. One third of the total dollar amount recovered should be included in the LHA's quarterly or year-end Operating Statement as Shelter Rent, account #3111, and two-thirds of this total dollar amount should be included in Other Revenue-Retained, account #3691.

<u>3115:</u> Shelter Rent - Section 8: This account applies only to those developments receiving support through the federal government's Housing and Urban Development (HUD) Section 8 New Construction and/or Substantial Rehab Programs.

<u>3190: Non-Dwelling Rental:</u> This account should be credited with the rents, other than tenants rents reported in line 3110 and 3115, including charges for utilities and equipment, billed to lessees of non-dwelling facilities as well as apartments rented for non-dwelling purposes, such as social service programs.

<u>3400: Administrative Fee- MRVP/AHVP</u>: This account should be credited with Administrative Fees to be received for the MRVP/AHVP Program. The MRVP/AHVP administrative fee is \$50.00 per unit per month, as of July 1, 2020.

<u>3610:</u> Interest on Investments – Unrestricted: This account should be credited with interest earned on unrestricted administrative fund investments.

<u>3611:</u> Interest on Investments – Restricted: This account should be credited with interest earned on restricted administrative fund investments. For example, an LHA may receive a grant whose use is restricted to a specific purpose, and the interest income earned on that grant may also be restricted to the same purpose.

<u>3690:</u> Other Operating Revenues: This account should be credited with income from the operation of the project that cannot be otherwise classified. Income credits to this account include, but are not limited to, penalties for delinquent payments, rental of equipment, charges for use of community space, charges to other projects or programs for the use of central office management and maintenance space, commissions and profits from vending machines, including washing machines, and certain charges to residents for additional services, materials, and/or repairs of damage caused by neglect or abuse in accordance with the Department's regulations on lease provisions.

<u>3691: Other Revenue – Retained</u>: This account should be credited with certain miscellaneous revenue to be <u>retained</u> by the LHA, and which is not used to reduce the amount of operating subsidy the LHA is due. The most common examples for this account is receipts for the rental of roof antennas to cell phone providers and net meter credits earned on electricity bills from Net Meter Power Purchase Agreements (PPA's). Generally, surplus LHAs may retain 100% of these savings and deficit LHAs may retain 25% of the savings, with

the 75% balance used to offset its need for operating subsidy. However, for the period 7/1/16 through 6/30/20, all deficit LHAs may keep 100% of the net meter credit savings, while they can keep 50% effective 7/1/2020.

<u>3692: Other Revenue - Operating Reserves:</u> This account should be credited with funds that LHAs plan to utilize from their operating reserve accounts in excess of the Allowable Non-Utility Expense Level (ANUEL). To be approvable, LHA must maintain the DHCD prescribed operating reserve minimum level after deducting the amount budgeted. The only exception to this is when the expenses are for health and safety issues.

<u>3693: Other Revenue – Net Meter:</u> This account should normally be credited with 75% of the total net meter credit savings realized by a deficit LHA, while surplus LHAs with net meter credit savings would enter \$0 here. Savings are calculated as the value of the net meter credits appearing on the LHA's electric bills (or, in some cases, paid in cash to the LHA by their utility company), minus the cost of the payments made to the solar power developer under their Power Purchase Agreement (PPA). Deficit LHAs normally may retain 25% of the savings. That amount should be included as Other Revenue – Retained on line #3691. However, please note that for the period 7/1/16 through 6/30/20 all LHAs may retain 100% of their total net meter credit savings, and should report those savings as Other Revenue – Retained on line #3691. LHAs can keep 50% of savings effective 7/1/2020.

<u>3801:</u> Operating Subsidy – DHCD (400-1): This account represents all state-funded operating subsidy to be received and or to be earned for the fiscal year. At the end of each fiscal year, this account will be adjusted in the operating statement to equal the actual subsidy earned by the LHA.

<u>3802: Operating Subsidy – MRVP/AHVP Landlords:</u>

The credit balance in this account represents the anticipated total receipts from DHCD during the fiscal year for housing assistance payments to landlords. At the end of each fiscal year this account will be adjusted to equal the actual subsidy earned.

<u>3920:</u> Gain/Loss from Sale or Disposition of Property (Capitalized or Non-Capitalized): The debit or credit balance of this account represents the following items: a) Cash proceeds from the sale of property that was either: 1) non-capitalized; or 2) capitalized and has been fully depreciated, and b) Realized gain or loss from the sale or disposition of capitalized properly that has not been fully depreciated.

<u>4110:</u> Administrative Salaries: This account should be charged with the gross salaries of LHA personnel engaged in administrative duties and in the supervision, planning, and direction of maintenance activities and operating services during the operations period. It should include the salaries of the executive director, assistant executive director, accountants, accounting clerks, clerks, secretaries, project managers, management aides, purchasing agents, engineers, draftsmen, maintenance superintendents, and all other employees assigned to administrative duties.

<u>4120: Compensated Absences:</u> The debit balance in this account represents the actual cost incurred during the fiscal year for vacation, paid holidays, vested sick leave and earned compensatory time. This account includes both the direct compensated absences cost and associated employer payroll expenses (employment taxes, pension cost, etc.).

<u>4130: Legal Expense:</u> This account should be charged with retainers and fees paid to attorneys for legal services relating to the operation of the projects.

<u>4140: Compensation to Authority Members:</u> A local authority may compensate its members for performance of their duties and such other services as they may render to the authority in connection with its Chapter 200 development(s). Compensation for any other program is not authorized. Because of this, LHAs must base such compensation only on the actual rent receipts for these developments plus a prorated share of other operating receipts of funds on a per unit basis. The precise amount that members may be compensated is defined by statute to a maximum of \$40 per member per day, and \$50 for the chairperson per day. The total of all compensation to all board members is not to exceed two percent (2%) of actual gross income of Chapter 200 developments in any given year, consistent with the approved budget amount. In no case shall the payment of compensation exceed \$12,500 annually for the chairperson, or \$10,000 for any member other than the chairperson. Please note the statute requires the member to perform housing authority business in order to receive compensation.

<u>4150:</u> Travel and Related Expense: Legitimate travel expenses incurred by board members and staff in the discharge of their duties for any **state-aided program** are reimbursable from this account, as consistent with Department policy.

<u>4170: Contractual Accounting Services:</u> Fees for accounting services that are provided routinely and are contracted for on an annual basis. Only accounting services performed on a contractual basis (fee accountant) should be included in this item. Full or part-time LHA accounting staff that provides routine accounting services should be included in Account 4110, Administrative Salaries.

<u>4171:</u> Audit Costs: This account includes the state program's prorated share of audit fees paid to an Independent Public Accountant (IPA). The procurement of an IPA is necessary to satisfy the Federal Government's audit requirements. Costs for these services should be shared with all state and federal programs of LHA. Audit costs are to be absorbed within the ANUEL. The new Agreed Upon procedures (AUP) audit costs for state-assisted public housing programs should also be included in this account.

<u>4180:</u> <u>Penalties and Interest:</u> Any expenses incurred from penalties, fees, and interest paid on delinquent accounts shall be included in this line item.

<u>4190: Administrative Other</u>: This account is provided for recording the cost of administrative items for which no specific amount is prescribed in this 4100 group of accounts. It includes, but is not limited to, the cost of such items as: reports and accounting forms; stationery and other office supplies; postage; telephone services; messenger service; rental of office space; advertising for bids; publications; membership dues; collection agency & court costs, training costs; management fees, and fiscal agent fees.

<u>4191: Tenant Organization: LTO Funding by the LHA</u>. Upon request the LHA shall fund all LTOs in a city or town at the annual rate of \$6.00 per state-aided public housing unit occupied or available for occupancy by residents represented by such LTO(s) or an annual total of \$500.00 prorated among all such LTO(s), whichever is more. For more information on the creation and funding of LTOs see 760 CMR 6.09.

Authorities which operate computer learning centers, which are funded by the state consolidated budget or by other sources (which are typically recorded in line #3691 as "Other Revenue Retained", should budget the cost of the centers on this line.

<u>4310: Water:</u> This account should be charged with the cost of water and sewer charges purchased for all purposes.

<u>4320: Electricity</u>: This account should be charged with the total cost of electricity purchased for all purposes. Many LHAs have entered into Net Meter Credit Power Purchase Agreements (PPA's). In these deals, an LHA executes a contract with a solar power developer who constructs and owns an off- site solar electricitygenerating site. In exchange for contracting to purchase a percentage of the solar power produced, the LHA receives a credit on its utility electric bill for each KWH purchased or in some cases receives a direct cash payment from their utility company. Please ensure that the amount charged to this account is the total cost of electricity BEFORE any reductions due to the receipt of net meter credits.

<u>4330: Gas:</u> This account should be charged with the cost of gas (natural, artificial, or liquefied) purchased for all purposes.

<u>4340:</u> Fuel: This account should be charged with the cost of coal, fuel oil, steam purchased, and any other fuels (except electricity and gas) used in connection with Local Housing Authority operation of plants for the heating of space or water supplied to tenants as a part of rent.

<u>4360: Net Meter Utility Debit/Energy Conservation:</u> This account is to be charged with costs incurred for energy conservation measures.

<u>4390:</u> Other Utilities: This account should be charged with the cost of utilities which are not provided for in accounts 4310 through 4360. In addition, for all quarterly or year-end operating statements 9/30/20 or later, and all budgets 6/30/21 or later, please use this line to record the total net meter credits earned as reported in Line 4392, MINUS the Solar Operator Costs reported in Line 4391, with the result expressed as a positive number. For example, if you reported -\$20,000 in Net Meter Utility Credits in Line 4392 and \$15,000 in Solar Operator Costs in Line 4391, you would subtract the \$15,000 reported on Line 4391 from the -\$20,000 reported on Line 4392, and post the remainder of \$5,000 on Line 4360, as a positive number. This number essentially represents the "net" savings the LHA earned from its net meter credit contract.

<u>4391: Solar Operator Costs:</u> Many LHAs have entered into Net Meter Credit Power Purchase Agreements (PPA's). In these deals, an LHA executes a contract with a solar power developer who constructs and owns an off-site solar electricity-generating site. The LHA makes regular (usually monthly) payments to the developer for its contracted share of the solar electricity produced by the site. Those payments should be entered in this account.

<u>4392: Net Meter Utility Credit (Negative Amount):</u> As noted in account #4391 above, many LHAs have executed Net Meter Credit Power Purchase Agreements (PPA's). In exchange for contracting to purchase a percentage of the solar power produced, the LHA receives a credit on its utility electric bill for each KWH purchased from the developer, which reduces the balance on its electric bill, or, in some cases, the credits are paid in cash to the LHA by the utility company. The total gross amount of the net meter credits that appear on the LHA's utility bills should be carried in this account and entered as a negative number. In cases where credits are paid in cash to the Host LHA, the net balance after paying out the amounts due the participating housing authorities, should also be carried in this account and entered as a negative number.

<u>4410:</u> Maintenance Labor: This account should be charged with the gross salaries and wages, or applicable portions thereof, for LHA personnel engaged in the routine maintenance of the project.

<u>4420:</u> <u>Materials & Supplies</u>: This account should be charged with the cost of materials, supplies, and expendable equipment used in connection with the routine maintenance of the project. This includes the operation and maintenance of automotive and other movable equipment, and the cost of materials, supplies, and expendable equipment used in connection with operating services such as janitorial services, elevator services, extermination of rodents and household pests, and rubbish and garbage collection.

<u>4430: Contract Costs:</u> This account should be charged with contract costs (i.e. the cost of services for labor, materials, and supplies furnished by a firm or by persons other than Local Authority employees) incurred in connection with the routine maintenance of the project, including the maintenance of automotive and other movable equipment. This account should also be charged with contract costs incurred in connection with such operating services as janitorial services, fire alarm and elevator service, extermination of rodents and household pests, rubbish and garbage collection, snow removal, landscape services, oil burner maintenance, etc.

<u>4510:</u> Insurance: Includes the total amount of premiums charged all forms of insurance. Fire and extended coverage, crime, and general liability are handled by DHCD on a statewide basis. All other necessary insurance policies include: Workers' Compensation, boiler, vehicle liability and owner, etc.

4520: Payments in Lieu of Taxes:

This account should be charged with all payments in lieu of taxes accruing to a municipality or other local taxing body.

<u>4540:</u> Employee Benefits: This account should be charged with local housing authority contributions to employee benefit plans such as pension, retirement, and health and welfare plans. It should also be charged with administrative expenses paid to the State or other public agencies in connection with a retirement plan, if such payment is required by State Law, and with Trustee's fees paid in connection with a private retirement plan, if such payment is required under the retirement plan contract.

Employee benefits are based upon a given percentage of the total payroll; therefore, the total amount approved in this account will be based on the approved budgeted salaries representing the state's fair share.

<u>4541: Employee Benefits - GASB 45: This line covers "</u>Other Post-Employment Benefits" (OPEB). Of the total benefits offered by employers to attract and retain qualified employees, some benefits, including salaries and active-employee healthcare are taken while the employees are in active service, whereas other benefits, including post-employment healthcare and other OPEB are taken after the employees' services have ended. Nevertheless, both types of benefits constitute compensation for employee services. In accordance with required accounting practices, this amount is not projected in the budget (and is therefore blank) but the estimated future costs of this item is carried in the operating statement.

<u>4542: Pension Expense – GASB 68:</u> The primary objective of GASB 68 Statement is to improve accounting and financial reporting for pension costs. It also improves information provided by state and local governmental employers about financial support for pensions that is provided by other entities. As with account 4541 above, in accordance with required accounting practices, this amount is not projected in the budget (and is therefore blank) but the estimated future costs of this item is carried in the operating statement.

<u>4570:</u> Collection Loss: The balance in this account represents the estimated expense to cover unexpected losses for tenant rents. Note: Do not include losses from fraud/retroactive balances here. Report them in Account 4571 – Collection Loss – Fraud/Retroactive.

<u>4571: Collection Loss – Fraud/Retroactive:</u> The balance in this account represents the estimated expense to cover unexpected losses for tenant rents due to unreported income, i.e. fraud/retroactive balances.

<u>4580:</u> Interest Expense: The debit balance in this account represents the interest expense paid and accrued on loans and notes payable. This debt can be from operating borrowings or capital borrowings.

<u>4590:</u> Other General Expense: This account represents the cost of all items of general expenses for which no specific account is prescribed in the general group of accounts.

<u>4610:</u> Extraordinary Maintenance – Non-Capitalized: This account should be debited with all *costs* (labor, materials and supplies, expendable equipment (such as many tools or routine repair parts), and contract work) of repairs, replacements (but not replacements of non-expendable equipment), and rehabilitation of such a substantial nature that the work is clearly not a part of the routine maintenance and operating program. The items charged to this account should not increase the useful life or value of the asset being repaired. These items are not capitalized and are not added as an increase to fixed assets at the time of completion. Nor are these items depreciated. An example of this would be scheduled repainting of apartments.

<u>4611: Equipment Purchases – Non-Capitalized:</u> This account should be debited with the costs of equipment that does not meet the LHA's criteria for capitalization. Because these items are being expended when paid, they should not be categorized as a fixed asset and therefore will not be depreciated. These items include stoves, refrigerators, small tools, most computers and software, etc.

The budget is a planning tool and as our portfolio ages it is essential that LHAs evaluate their properties annually and plan for extraordinary maintenance. To that end DHCD very strongly recommends that for all 400-1 operating budgets, depending on the age of the portfolio and condition, LHAs spend between \$100 and \$500 a year per unit in Extraordinary Maintenance, Equipment Purchases, Replacement of Equipment, and Betterments & Additions to ensure that the aging public housing stock is preserved.

<u>4715:</u> Housing Assistance Payments: This account should be debited with all housing assistance payments paid to landlords for the MRVP program on a monthly basis.

<u>4801: Depreciation Expense:</u> This account should be debited with annual fixed asset depreciation expenses as determined by the LHA's capitalization policy.

<u>7520: Replacement of Equipment – Capitalized:</u> This account should be debited with the acquisition cost (only the net cash amount) of non-expendable equipment purchased as a replacement of equipment of substantially the same kind. These items, such as vehicles, computers, or furniture, meet the LHA's criteria for capitalization and will also be added to fixed assets and therefore depreciated over the useful life.

<u>7540: Betterments & Additions – Capitalized:</u> This account should be debited with the acquisition cost (only the net cash amount) of non-expendable equipment and major non-routine repairs that are classified as a betterment or addition. These items meet the LHA's criteria for capitalization and will also be added to fixed

assets and therefore depreciated over the useful life of the asset. Examples are: major roof replacement, structural repairs such as siding, or major paving work.

In accordance with GAAP accounting, inventory purchases (Replacement of Equipment and Betterments & Additions) are distinguished between capitalized and non-capitalized items. Any inventory or equipment purchase greater than \$5,000 is required by DHCD to be capitalized, inventoried and depreciated. Any inventory or equipment purchase costing \$1,000 to \$4,999 should be inventoried by LHA staff for control purposes only but is not subject to capitalization or depreciation, it is, however, required to be expensed when the items are paid for. An LHA's inventory listing should include both capitalized and non-capitalized items of \$1,000 and more, as well as all refrigerators and stoves of any value. All items that appear on the inventory listing should be tagged with a unique identification number, and all refrigerators and stoves (regardless of value) should be tagged. LHAs may adopt a capitalization policy that capitalizes inventory purchases at a lesser amount than the \$5,000 requirement (i.e. \$1,000 - \$4,999); however, no capitalization policy can have an amount higher than \$5,000. Any inventory or equipment purchases costing \$0 to \$999 are to be expensed when paid for.

Narrative Responses to the Performance Management Review (PMR) Findings

The Performance Management Review conducted by the Department of Housing and Community Development (DHCD) for the 2023 LHA fiscal year resulted in the following ratings. Criteria which received a 'Corrective Action' rating show both a reason for the rating and a response by the LHA. The reason indicates Northbridge Housing Authority's understanding of why they received the rating, while the responses describe their goals and the means by which they will meet or improve upon the performance-based assessment standards established by DHCD in the PMR. When the PMR rating is 'Operational Guidance', the LHA may have responded, but was not required to.

Category: Management

Criterion: Occupancy Rate - the percentage of units that are occupied on monthly report. Rating: No Findings

Criterion: Tenant Accounts Receivable (TAR) - the percentage of uncollected rent and related charges owed by tenants to the local housing authority (LHA), out of the total amount of rent and related costs charged to tenants.

Rating: Operational Guidance

Reason: Had a few Boards write off that needed to be posted. due to Move outs, Deaths, Hospitalizations.

Response: Will start sending notices out at the 14- 30-day vs giving extra time. then start the eviction process earlier if they refuse to enter into an agreements.

Criterion: Certifications and Reporting Submissions - timely submission of statements and certifications Rating: Operational Guidance

Rating: Operational Guidance

Reason: Need to set calendar reminder.

Response: addressed the action by added to phone and computer calendar.

Criterion: Completion of mandatory online board member training

Rating: No Findings

Criterion: Annual Plan Submitted - Annual Plan (AP) submitted on time

Rating: No Findings

Criterion: Staff completed relevant certifications or trainings

Rating: No Findings

Category: Financial

Criterion: Adjusted Net Income - a measure of overspending or underspending. Rating: No Findings

Criterion: Current Operating Reserve as a percentage of total maximum reserve level. Rating: No Findings

Category: Capital Planning

Criterion: Timely spending of capital funds awarded under the Formula Funding program Rating: Operational Guidance

Reason: Building More projects to spend the capital funds. we were below but added multiple projects to increase the spending.

Response: will go through to start building larger projects instead of many little projects to increase the spending.

Category: CHAMP

Criterion: Paper applications are available, received and entered into CHAMP Rating: Corrective Action

Reason: One of the applications was not stamped with the arrival date/time stamp.

Response: We have installed a new date/time stamp.

Criterion: Vacancies are recorded correctly and occupied using CHAMP Rating: Operational Guidance

Category: Facility Management - Inspection Standards and Practices

Criterion: 100% of units inspected during FYE under review Rating: No Findings

Criterion: Unit inspection reports create, track, and report work orders for inspection repairs, and inspection WOs completed within 30 days or add to DM / CIP Rating: Corrective Action

Reason: We completed inspection all at one time and due to having part time staff they were not able to complete W/O in 30 days.

Response: We will spread out the inspections to allow more time.

Criterion: Unit inspection reports accurately reflect necessary repairs Rating: No Findings

Category: Facility Management - Vacancy Turnover Standards and Practices

Criterion: Work orders created for every vacancy and completed within 30 days (or waiver requested) Rating: No Findings

Criterion: Vacancy turnover work orders accurately reflect necessary repairs Rating: No Findings

Category: Facility Management - Preventive Maintenance Standards and Practices

Criterion: LHA Preventive Maintenance Plan accurately reflects all necessary work to maximize life of LHA components Rating: No Findings

Category: Facility Management - Work Order Types and Systems

Criterion: All emergency work orders are created, tracked, reported and completed within 48 hours Rating: No Findings

Criterion: All requested work orders are created, tracked, reported and completed within 14 days or added to DM/CIP Rating: No Findings

Explanation of PMR Criteria Ratings

CRITERION	DESCRIPTION
Management	
Occupancy Rate	 The rating is calculated using the following formula: (Total Number of Occupied units on Monthly Report divided by (Total Number of Units Minus Units that Received a Waiver Minus Number of Units Vacant less than 30 days on Monthly Report) "No Findings": Occupancy Rate is at or above 98% Operational Guidance: Occupancy rate is at 95% up to 97.9% Corrective Action: Adjusted occupancy rate is less than 95%
Tenant Accounts Receivable (TAR)	 This criterion calculates the percentage of uncollected rent and related charges owed by starting with the amount reported by the LHA, as uncollected balances for the TAR (Account 1122 from the Balance Sheet) minus Normal Repayment Agreements* divided by Shelter (Tenant) Rent (account 3110 from the Operating Statement) "No Findings" : At or below 2% "Operational Guidance": More than 2% , but less than 5% "Corrective Action": 5% or more
Certifications and Reporting Submissions	 Housing authorities are required to submit 4 quarterly vacancy certifications by end of the month following quarter end; 4 quarterly operating statements and 4 Tenant Accounts Receivable (TAR) reports within 60 days of quarter end. "No Findings": At least 11 of the required 12 reports were submitted and at least 9 were submitted on time. "Operational Guidance": Less than 11 of the required 12 reports were submitted and/or less than 9 were submitted on time.
Board Member Training	 Percentage of board members that have completed the mandatory online board member training. "No Findings" : 80% or more completed training "Operational Guidance" : 60-79.9% completed training "Corrective Action" : <60 % completed training
Staff Certifications and Training	 Each LHA must have at least one staff member complete a relevant certification or training During the fiscal year. The number of required trainings varies by LHA size. No Findings: LHAs completed the required number of trainings Corrective Action: LHAs have not completed any trainings
Annual Plan (AP) Submitted	 Housing authorities are required to submit an annual plan every year. "No Findings" =Submitted on time "Operational Guidance" =Up to 45 days late "Corrective Action" =More than 45 days late

CRITERION	DESCRIPTION
СНАМР	
Paper applications	 Paper applications are available, received and entered into CHAMP No Findings: Paper applications are available; And paper applications are date and time stamped correctly; And 90% of new paper applications are entered into CHAMP within 15 calendar days of date/time stamp; And 2% or less of new paper applications are entered more than 30 days after date/time stamp Operational Guidance: Paper applications are available; And paper applications are date and time stamped and entered correctly; And 75% - 89% of new paper applications are entered into CHAMP within 15 calendar days; And 3% - 5% of new paper applications are entered more than 30 days after date/time stamp Corrective Action: Paper applications are not available; Or the LHA has failed to date and time stamp paper applications and/or failed to enter them correctly; Or Less than 75% of new paper applications are entered into CHAMP within 15 calendar days of date/time stamp; Or more than 5% of new paper applications are entered more than 30 days after date/time stamp; Or more than 5% of new paper applications are entered more than 30 days after date stamp; Or more than 5% of new paper applications are entered more than 30 days after date/time stamp; Or more than 5% of new paper applications are entered more than 30 days after date/time stamp; Or more than 5% of new paper applications are entered more than 30 days after
Vacancies occupied using CHAMP	 Vacancies are recorded correctly and occupied using CHAMP No Findings: All vacancies during the fiscal year are recorded in DHCD's Housing Applications Vacancy System within 30 days; And the housed Applicant ID and Pull List ID match between DHCD's Housing Applications Vacancy System and CHAMP for unit occupied during the fiscal year, excluding administrative transfers; And 25% or less of occupied units have data entry errors Operational Guidance: All vacancies during the fiscal year are recorded in DHCD's Housing Applications Vacancy System, all vacancies are not recorded within 30 days; Or the Housed Applicant ID and Pull List ID match between DHCD's Housing Applications Vacancy System and CHAMP for units occupied during the fiscal year, excluding administrative transfers; And greater than 25% of occupied units have data entry errors Corrective Action: All vacancies during the fiscal year are not recorded in DHCD's Housing Applications Vacancy System; Or the Housed Applicant ID and Pull List ID do not match (or data is missing) between DHCD's Housing Applications Vacancy System and CHAMP for units occupied during the fiscal year, excluding administrative transfers

CRITERION	DESCRIPTION
Financial	
Adjusted Net Income	The Adjusted Net Income criterion calculation starts with an LHA's Net Income and subtracts Depreciation, GASB 45 (Retirement Costs), GASB 68 (Retirement Costs), Extraordinary Maintenance (maintenance expense outside of routine/ordinary expenses), and Equipment Purchases – Non Capitalized. This Adjusted Net Income amount is then divided by the Total Expenses of the LHA. If this Adjusted Net Income amount is positive, it means underspending and if it is negative it means overspending. Underspending Rating: • "No Findings" : 0 to 9.9% • "Operational Guidance": 10 to 14.9% • "Corrective Action": 15% or higher Overspending Rating: • "No Findings" : 0 to -4.9% • "Operational Guidance": -5% to -9.9% • "Corrective Action": -10% or below
Operating Reserves	 Current Operating Reserve as a percentage of total maximum reserve level. Appropriate reserve level is buffer against any unforeseen events or expenditures. "No Findings" :35%+ of maximum operating reserve "Operational Guidance": 20% to 34.9% of maximum operating reserve "Corrective Action": <20% of maximum operating reserve
Capital Planning	
Capital Spending	 Under the Formula Funding Program (FF), authorities receive undesignated funds to spend on projects in their Capital Improvement Plan. They are rated on the percentage of available funds they have spent over a three-year period "No Findings" = at least 80% "Operational Guidance" = At least 50% "Corrective Action" = Less than 50%

CRITERION	DESCRIPTION
Health & Safety	
Health & safety violations	DHCD has observed conditions at the LHA's developments and reported health and safety violations. The LHA has certified the number of corrected violations in each category.
Facility Management – Inspection Standards and Practices 100% Unit Inspections	 All units inspected at LHA during FY under review No Findings: 100% of units inspected Corrective Action: Less than 100% of units inspected
LHA Inspections Reports/Work Orders	 Unit inspection reports create, track, and report work orders for inspection repairs, and inspection WOs completed within 30 days or add to DM/CIP No Findings: All inspection work orders/lease violations are created, tracked, and reported; And non-health and safety work orders for inspection repairs/lease violations are completed within 30 days or added to DM/CIP; And health and safety work orders for inspection repairs/lease violations are addressed within 48 hours Operational Guidance: All health and safety inspection work orders/lease violations are created, tracked, reported and completed within 48 hours; And LHA fail to create, track, or report no more than 1 or 2 (based on LHA size) non-EHS (exigent health and safety) deficiencies; Or LHA failed to complete any non-EHS work orders/lease violations appropriately Corrective Action: Any EHS work orders/lease violations not created, tracked, reported, or completed; Or 1 of the following: LHA failed to create, track or report (small LHA); b) More than 2 non-EHS deficiencies (Medium/Large)
Accuracy of LHA Inspections	 Unit inspection reports accurately reflect necessary repairs No Findings: c.667 unit has less than 2 EHS deficiencies and c.200/705 unit has less than 3 EHS deficiencies Operational Guidance: c.667 unit has 2 EHS deficiencies or c.200/705 has 3 EHS deficiencies Corrective Action: c.667 has equal to or greater than 3 EHS deficiencies or c.200/705 unit has equal to or greater than 4 EHS deficiencies
Facility Management – Vacancy Turnover Standards and Practices	

CRITERION	DESCRIPTION
Vacancy Turnover Work Orders	 Work orders created for every vacancy and completed within 30 days (or waiver requested) No Findings: Vacancy work orders are created, tracked and reported for every unit and reflect all work in unit; And Vacancy work orders are Maintenance Ready in <=30 days for c.667 units or <=45 days for c.200/705 units or have approved waiver Operational Guidance: Vacancy work orders are created, tracked and reported for every unit; And work orders do not reflect all work completed in unit; Or vacancy work orders are Maintenance Ready in 31-45 days for c.667 and 46-60 days for c.200/705 and no approved waiver Corrective Action: Vacancy work orders are not created, tracked and reported for every unit; Or vacancy work orders are Maintenance Ready in 31-45 days for c.667 and 46-60 days for c.200/705 and no approved waiver
Accuracy and Standard of Vacancy Turnovers	 Vacancy turnover work orders accurately reflect necessary repairs No Findings: c.667 unit less than 2 EHS deficiencies and c.200/705 less than 3 EHS deficiencies Operational Guidance: c.667 2 EHS deficiencies or c.200/705 3 EHS deficiencies Corrective Action: c.667 equal to or greater than 3 EHS deficiencies or c.200/705 equal to or greater than 4 EHS deficiencies
Facility Management – Preventative Maintenance Standards and Practices	
LHA Preventative Maintenance Schedule Accuracy and Implementation of Preventative Schedules	 LHA preventative maintenance schedule accurately reflects all necessary work to maximize the life of LHA components No Findings: c.667 unit less than 2 EHS deficiencies and c.200/705 less than 3 EHS deficiencies Operational Guidance: c.667 2 EHS deficiencies or c.200/705 3 EHS deficiencies Corrective Action: c.667 equal to or greater than 3 EHS deficiencies or c.200/705 equal to or greater than 4 EHS deficiencies
Work Order Types and Systems	
Emergency Work Orders	 All emergency work orders are created, tracked, reported and completed within 48 hours No Findings: All emergency work orders under review are created, tracked, reported and completed within 48 hours Operational Guidance: All emergency work orders completed within 48 hours; Less than 100% but greater than or equal to 80% of work orders under review are correctly created, tracked and reported administratively

CRITERION	DESCRIPTION			
	 Corrective Action: Not all emergency work orders are completed within 48 hours; Or less than 80% of work orders under review are correctly created, tracked and reported administratively 			
Requested Work	All requested work orders are created, tracked, reported and completed			
Orders	within 14 days or added to DM/CIP			
	 No Findings: All requested work orders under review are created, 			
	tracked, and reported; All work is complete within 14 days or added to DM/CIP			
	 Operational Guidance: All requested work orders completed within 			
	14 days or added to DM/CIP; And less than 100% of work orders under review are correctly created, tracked and reported			
	Corrective Action: Not all requested work orders are completed within 14			
	days or added to DM/CIP			

Northbridge Housing Authority (LHA)

Policies

The following policies are currently in force at the Northbridge Housing Authority:

Policy	Last Ratified by Board Vote	Notes
*Rent Collection Policy	05/16/2023	
*Personnel Policy	07/26/2017	
*Capitalization Policy	06/25/2009	
*Procurement Policy	06/25/2009	
*Grievance Policy	05/16/2023	
Smoking Policy	04/18/2023	
Other – Define in the 'Notes' column	12/12/2019	Grounds, Unit and Yard Policy
Pet Policy	06/08/2021	
Travel Policy	07/26/2017	
Sexual Harassment Policy	07/26/2017	
Maintenance and Other Charges	12/12/2019	
Parking	10/17/2023	
Other – Define in the 'Notes' column	12/12/2019	Snow Policy
Criminal Offender Records Information (CORI) Policy	09/01/2020	
Anti-Discriminatory Harassment Policy	07/26/2017	
Affirmative Action Policy	07/26/2017	
Credit/Debit Card Policy	10/01/2019	

Policy	Last Ratified by Board Vote	Notes
Equal Employment Opportunity Policy and Affirmative Action Plan	07/26/2017	
Other – Define in the 'Notes' column	02/02/2021	Abandoned Unit Policy
Reasonable Accommodations Policy	03/21/2023	
Records Conservation and Disposal Policy	12/12/2019	
Fair Housing Marketing Plan	03/21/2023	
Language Access Plan	03/21/2023	

* Starred policies are required by DHCD. Policies without a "Latest Revision" date are not yet in force.

The list of policies has been provided by the LHA and has not been verified by DHCD.

Waivers

Northbridge Housing Authority has received the following waivers from DHCD's regulations. This list does not include vacancy waivers, pet waivers, or any waivers that would release personally identifiable tenant or applicant data.

Description	Reason	Date Waiver Approved by DHCD	Date Expired
Biennial recertification of c.667 rents	To Free up time and cost to recertification.	11/16/2021	11/16/2030

The list of waivers has been provided by the LHA and has not been verified by DHCD.

Attachments

The following items have been uploaded as attachments to this Annual Plan.

Due to the COVID-19 emergency, on-site Performance Management Review (PMR) assessments by the Facilities Management Specialists were cancelled for the December fiscal year end housing authorities. Therefore, the Facility Management categories have been omitted from the PMR document.

- Public Comments and LHA Responses
- Minutes extract FY 25 annual plan
- Cover sheet for tenant satisfaction surveys
- Tenant Satisfaction Survey 667 Program
- Performance Management Review



December 19, 2023

RE: Annual Plan Hearing/Comments

The Northbridge Housing Authority held the Annual Plan public hearing on December 19,2023.

No public comments were made.

Sincerely,

Brett Lambert Executive Director Northbridge Housing Authority





EXTRACT OF THE REGULAR/ANNUAL PLAN PUBLIC HEARING MEETING MINUTES OF 12/19/2023

The members of the Northbridge Housing Authority met in Regular Session Via Remote/tele Conference and at 12 colonial Dr Whitinsville, Massachusetts at 5:00pm on 12/19/2023.

The meeting was called to order by the Chairperson and upon roll call those present and absent were as follows:

PRESENT: John O' Brien, Christina Simonian, Nancy Hill, Elaine Mahoney, Robert Burrows, Brett R. Lambert Executive Director

ABSENT: (None)

The Executive Director recommended that the Board approve the FY 25 Annual Plan.

Upon a motion made by Robert Burrows, seconded by Nancy Hill, it was unanimous.

VOTED: to approve The FY 25 Annual plan.

I, the undersigned, the duly appointed qualified and acting Secretary of the Northbridge Housing Authority, do hereby certify that on 12/19/2023, the above motion was made and approved.

Secretary



Resident Surveys – Background

Since 2016 DHCD has been working with the Center for Survey Research (CSR) at the University of Massachusetts Boston to survey residents in the state public housing units it oversees. The surveys are confidential, mailed directly to residents, and returned to CSR by mail (or, starting in 2019, completed on-line). CSR surveys residents of elderly/disabled units (also known as Chapter 667) and family units (also known as Chapter 200 and Chapter 705).

During each round all units are mailed surveys, with one exception: in the case of the twelve housing authorities with more than 225 c.200 family units, a randomly selected group of 225 units was surveyed at each housing authority. This group was determined to be large enough to generate statistically useful results. In both rounds, responses from c.200 and c.705 residents are always combined.

Round One Surveys (2016 - 2018)

In Round One of the surveys, CSR surveyed residents of elderly/disabled units (c.667) in three groups in the Fall of 2016, 2017 and 2018. CSR surveyed residents of family units (c.705 and c.200) in the Spring of 2016. (Note: there are many more c.667 units, so they were broken down into three groups).

Notes on Round One Surveys

- 1. In previous publications of this survey data, if there were at least twenty responses from residents of an authority's c.667 units or from their c.200/705 units, then there is a separate report for that program.
- 2. We originally combined data from c.667 and c.200/705 units for some LHAs with limited family data. However, to be consistent with the new Round Two methodology described below, we recalculated the Round One data using the new methodology. Since we no longer combine results from the different programs several LHAs no longer have a report for their c.200/705 units given the small data set for those units.

Round Two Surveys (2019 - 2022)

Round Two of the surveys began in 2019. CSR surveyed about one-third of the elderly/disabled units in Fall 2019, Fall 2021, and Fall 2022. CSR surveyed all family units in Fall 2020.

Notes on Round Two Surveys

- 1. We refined our reporting methodology and will issue survey results for any program (c.667 or c.200/705) meeting these requirements:
 - 8-19 completed surveys received, if the response rate is at least 40%
 - o 20-29 completed surveys received, if the response rate is at least 20%
 - 30+ completed surveys received, if the response rate is at least 15%
- 2. Responses from the family units will not be combined with responses from elderly/disabled units as they originally were in Round One. Since the variance between the results of the elderly/disabled and family programs was sometimes significant, we determined that combining the two yielded less accurate results.

Northbridge Housing Authority Chapter 667 Housing Fall 2019

DHCD is working with the Center for Survey Research at the University of Massachusetts Boston to survey residents in the housing units it oversees.

In the Fall of 2019, surveys were sent to 7172 housing units (Chapter 667). 3421 surveys were filled out and returned.

In the **Northbridge Housing Authority**, surveys were sent to a total of **76** Northbridge housing units (Chapter 667); **41** surveys were completed.

This report provides some information about how the residents from the **Northbridge Housing Authority** who answered the survey responded. It compares their answers to those from residents in the entire state and to those from small LHAs in Central Massachusetts. These small LHAs in Central Massachusetts include: Charlton, Clinton, Hopkinton, Hudson, Leicester, Lunenburg, Northborough, Northbridge, Sudbury, Sutton, Templeton, Westford, and Winchendon.

Communication

• **Communication with management:** Residents were asked about how they interacted with their Housing Authorities in this peer group in the last 12 months. The table below shows what percentage of residents said they did each of the following:

	Northbridge Housing Authority	Small LHAs in Central MA *	Entire State
Felt they were usually or always treated with courtesy and respect when they contacted management	95%	88%	87%
Knew the Executive Director held a meeting with residents	54%	57%	54%

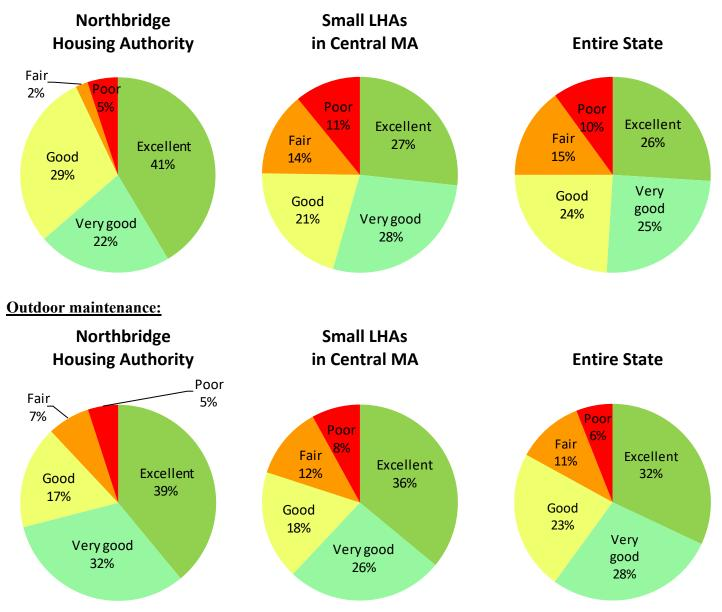
Maintenance and Repair

• **Communication with maintenance staff:** Residents were asked about their interactions with the Northbridge Housing Authority maintenance staff in the last 12 months.

	Northbridge Housing Authority	Small LHAs in Central MA	Entire State
Felt they were treated with courtesy and respect when they contacted maintenance	95%	89%	89%
Were contacted by the Housing Authority before entering their apartment.	81%	92%	92%

• **Overall maintenance** Respondents were asked how they would they rate overall building maintenance (such as clean halls and stairways and having lights and elevators that work) and outdoor space maintenance (such as litter removal and clear walkways) in the last 12 months.

Building maintenance:



• Heating and Water Problems: About a fifth of respondents had a problem with their heating and over half had a plumbing problem in the last 12 months.

	Northbridge Housing Authority	Small LHAs in Central MA	Entire State
Had any heating problem	22%	37%	40%
Had any water problem	51%	53%	57%

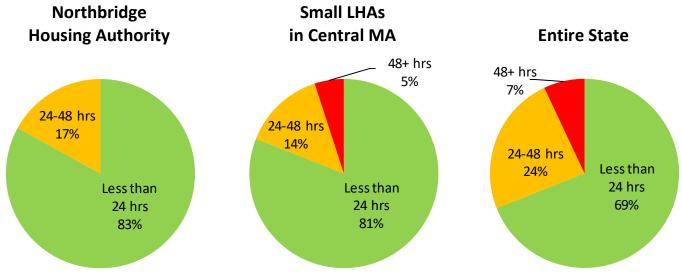
• Heating Problems

How many times did residents completely lose heat?

The chart below shows how many times respondents had completely lost heat in the last 12 months. The green part of the bars shows what percentage of residents did not have the problem at all. The yellow shows who had the problem one time. The orange shows those who had the problem 2-3 times. And the red shows those who had the problem 4 or more times in the last 12 months.



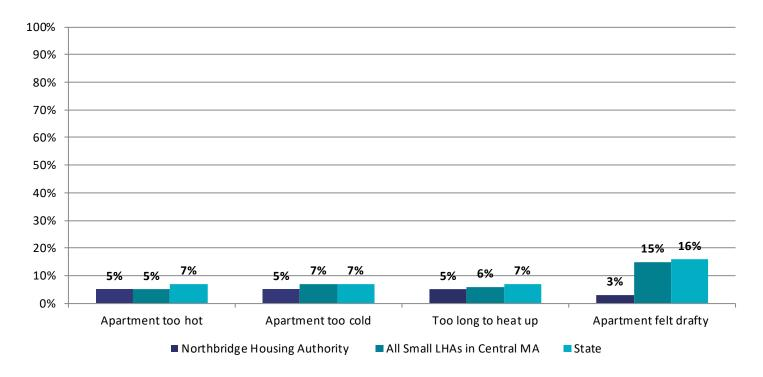
How long did it usually take for heat to come back on? For those respondents who reported completely losing heat, we asked how long it usually took for the heat to come back on – less than 24 hours, 24 - 48 hours, or more than 48 hours.



• Other Heating Problems

In the last 12 months did residents have other heating problems?

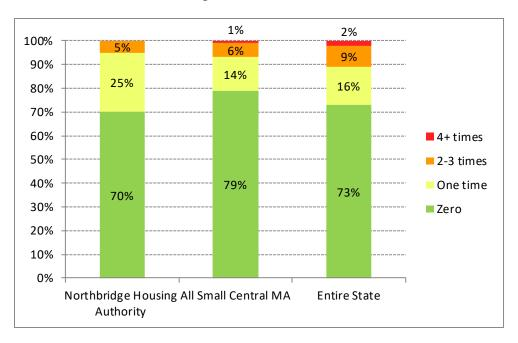
The chart below shows what percentage of residents experienced other heating problems in the last 12 months.



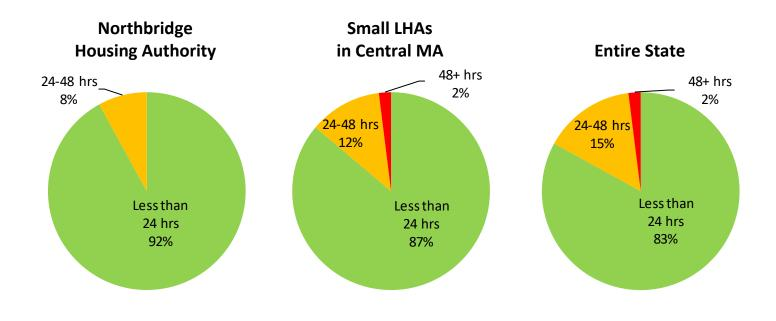
• Water or Plumbing Problems

How many times did residents have no hot water in their apartment?

The chart below shows how many times respondents did not have no hot water in their apartment in the last 12 months. The green part of the bars shows what percentage of residents did not have the problem at all. The yellow shows who had the problem one time. The orange shows those who had the problem 2-3 times. And the red shows those who had the problem 4 or more times in the last 12 months.



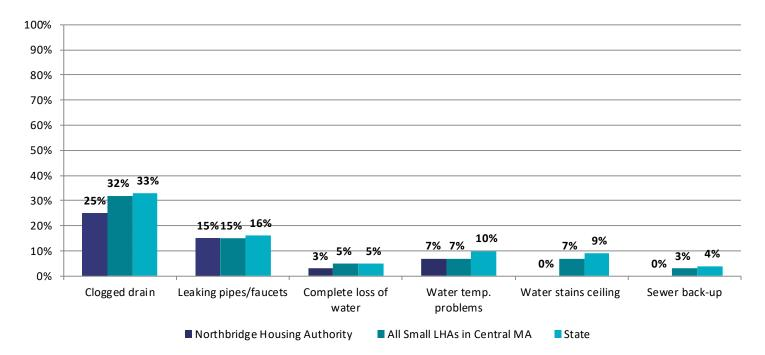
How long did it usually take for hot water to come back on? For those respondents who reported not having hot water in their apartment, we asked how long it usually took for hot water to come back on – less than 24 hours, 24 - 48 hours, or more than 48 hours.



• Other Water or Plumbing Problems

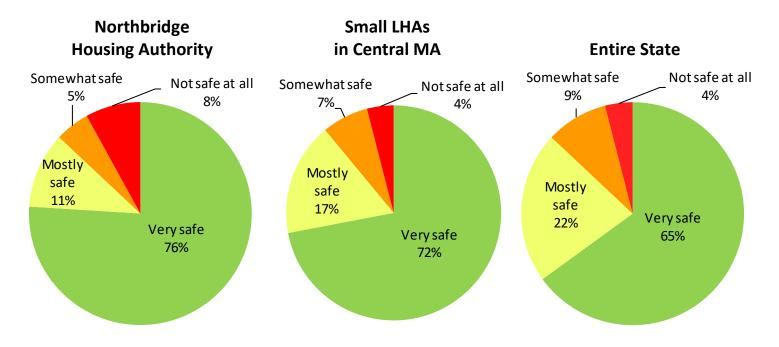
In the last 12 months did residents have other water or plumbing problems?

The chart below shows how many times respondents had other water or plumbing problems in the last 12 months.

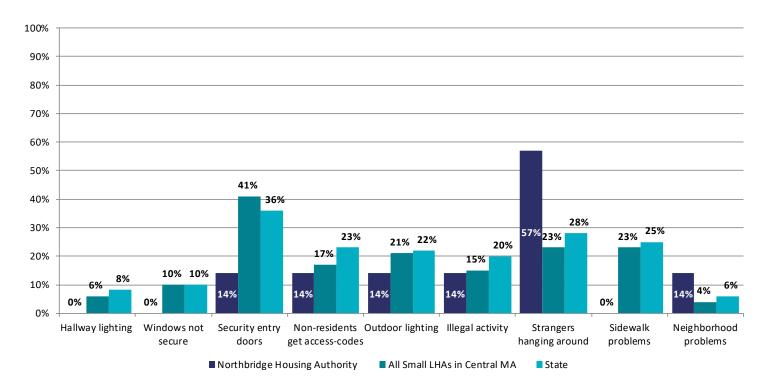


Safety

Respondents were asked how safe they felt in their development. The charts below show what percentage of residents said they felt "very safe", "mostly" safe, "somewhat safe", or "not safe at all" in their development in the last 12 months.

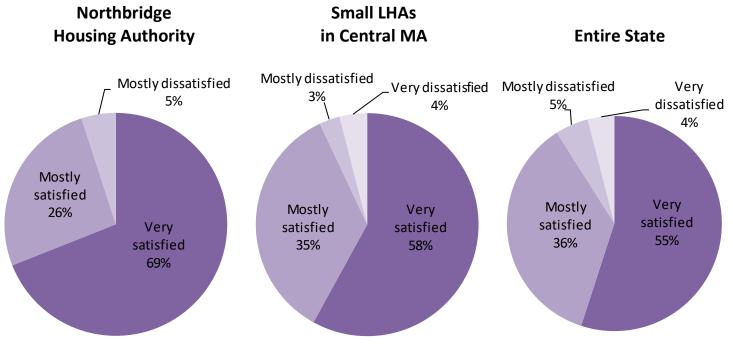


Reasons why respondents felt unsafe in their development: Respondents were asked why they felt unsafe in their development. This chart shows what specific concerns respondents mentioned.



Overall Satisfaction

Respondents were asked about their overall satisfaction living in their development. The chart below shows what percentage of people said they were "very satisfied", "mostly satisfied", "mostly dissatisfied", or "very dissatisfied".



NORTHBRIDGE HOUSING AUTHORITY

Performance Management Review (PMR) Report Fiscal Year End 03/31/2023

*For a detailed report of the Performance Management Review (PMR), please contact the Local Housing Authority

DEPARTMENT OF HOUSING AND COMMUNITY DEVELOPMENT (DHCD) PMR Desk Audit Ratings Summary Official Published PMR Record For a detailed report of the Performance Management Review (PMR), please contact the Local Housing Authority					
Housing Authority	Housing Authority		Northb	ridge Housing Auth	nority
Fiscal Year Ending	Fiscal Year Ending		03/31/2023		
Housing Management Specialist	Housing Management Specialist		Kaliah Wheeler		
Facilities Management Specialist		Wilzor Exantus			
Criteria		Score/Rating			
			Mana	gement	
	c.667		c.705	c.200	Cumulative
Occupancy Rate	No Findin	gs	Not Applicable	Not Applicable	No Findings
	c.667		c.705	c.200	Cumulative
Tenant Accounts Receivable (TAR)	Operational Gu	idance	Not Applicable	Not Applicable	Operational Guidance
Board Member Training	No Findings				
Certifications and Reporting Submissions	Operational Guidance				
Annual Plan		No Findings			
	Financial				
Adjusted Net Income	No Findings				
Operating Reserves	No Findings				
	Capital				
Capital Spending	Operational Guidance				

DEPARTMENT OF HOUSING AND COMMUNITY DEVELOPMENT (DHCD) Staff Certification & Training Rating

For any questions on your FMS PMR Ratings, please contact your HMS.		
LHA Name	NORTHBRIDGE HOUSING AUTHORITY	
FYE	03/31/2023	
HMS Name	Kaliah Wheeler	
FMS Name Wilzor Exantus		

Criteria	Rating
Staff Certification and Training	No Findings

LHA	Northbridge
Rating All: Rating 667: Rating 705: Rating 200:	Occupancy No Findings No Findings Not Applicable Not Applicable Enter vacancies into system at least monthly and ensure that there are no duplicates. Reach out to HMS if
	 accidental duplicates into system at least monthly and ensure that there are no duplicates. Reach out to miss in accidental duplicates occur. Use online vacancy system, see user guide if need help. All vacancies must be reported; and quarterly certifications must be completed certifying all data is in system. Request waivers when applicable. Follow tenant selection best practices to improve vacancy turnover (pulling lists in CHAMP as soon as vacancy occurs and previewing list to prescreen in advance of vacancies as needed). Include unit turnovers in capital improvement plan. Engage in a management agreement or contract with private firms to help with heavy unit turnover. Review turnovers with staff weekly or biweekly to monitor status of vacant units. Develop plan for updating units with long term occupancy to limit turn over time at vacancy; family units may need consistent attentions o when lease up, condition is not affecting vacancy turnover time. Ensure that yearly inspection findings are addressed and address tenant damage/lease violations. Please refer to PHN 2022-15 Vacancy Waiver Policy Update, Attachment B. Other:
Rating All: Rating 667: Rating 705: Rating 200 :	Tenant Accounts Receivable (TAR) Operational Guidance Operational Guidance Not Applicable Not Applicable
	Create or update rent collection policy and procedures and submit to DHCD for review, with supporting Board vote.
\checkmark	Adhere to your rent collection policy and lease, i.e. sending notices, reminder letters, 14 day notice to quit, 30 day notice etc. Send notices to tenants early and frequently.
	Increase ways to accept rent payment, i.e. check scanners, lock boxes, electronic debit, autopay, etc.
	Report to credit bureau when resident has vacated unit with past due rent balance.
	Consider using small claims court (https://www.mass.gov/info-details/massachusetts-law-about-small-claims)
	Create written repayment agreements, either in house or court ordered, and ensure they are adhered to.
	Evaluate vacated balances to better understand what is collectible and what is unlikely to be collected. Don't allow tenant balances to build-up before doing lease enforcement. Review aged receivables report regularly.
	Set reasonable thresholds for commencing legal action. Ensure proper documentation of past due balances and collection efforts with tenants.

	Board Member Training
Rating:	No Findings
	Ensure you update the board attendance application with the most recent board members, and their term dates.
	Ensure each board member has a unique email for the board member training.
	Provide computer guidance as needed to help board members complete the training.
	Other:
	Certifications and Reporting Submissions
Rating:	Operational Guidance
\checkmark	Submit all four quarterly vacancy certifications by the end of the month following the quarter end.
	Submit all four quarters of Tenants Accounts Receivables (TAR) application within 60 days of quarter end.
	Submit all four quarterly operating statements within 60 days of the quarter end.
	Schedule board meetings well in advance. Consider scheduling a backup date to ensure you are able to have your board vote/approval in time to meet reporting deadlines.
	Set a recurring appointment in your email calendar for help remembering reporting dates and deadlines.

	Annual Plan Submission
Rating:	No Findings
	Annual Plan submitted up to 45 days late
	Annual Plan not submitted/submitted more than 45 days late
	Other:

	Adjusted Net Income/Revenue
Rating:	No Findings
	Revenue:
	Update and adhere to rent collection policy
	Update marketing plan
	Update internal policies related to vacant unit turnover
	Review rent roll to identify outstanding rents and/or patterns of rent delinquency.
	Review operating statements to identify trends in revenue collection such as LHA-wide or development- centered rent issues.
	Follow tenant selection best practices to improve vacancy turnover (pulling lists in CHAMP as soon as vacancy occurs and previewing list to prescreen in advance of vacancies as needed)
	Set up repayment agreements with tenants as soon as tenant becomes in arrears; do not let large balances accrue.
	Make it easier for tenants to pay rent. For example, consider online payments, lockboxes for night time drop- off or extended office hours
	Review budget reports with both fee accountant/financial staff and your board to stay on top of revenue trends.
	Ensure rent determinations are completed regularly and are in adherence with DHCD policy
	Expense:
	Salaries
	Monitor expenses throughout the year; over or underspending in certain budget lines, can be fixed by
	reducing or increasing other lines to ensure you stay within your ANUEL.
	Consider a reorganization of staff time/roles and improve processes.
	Hire temporary workers or offer overtime to current employees to pick up the workload of staff out on leave.
	Ensure your budget is in compliance with state and federal requirements regarding allocations. Legal
	Review and if needed revise tenant selection process, rent collection process and notice to quit process to
	reduce evictions/legal costs.
	Start tracking or better estimate evicition costs based on historical averages throughout the year. If legal
	costs for evictions are running higher than expected, reduce other budget lines to ensure you stay within
_	your ANUEL.
	If you qualify, use DHCD's regional attorney program.
_	Utilities
	Use online resources such as WegoWise, MassEnergyInsight or software provided by your utility company to
	track and monitor utility usage. Review the usage monthly to look for unusual expenditures.
	Weatherize units to improve insulation. Reach out to maintenance director or DHCD staff for more
	information.
	Request a referral from your HMS to DHCD's sustainability coordinator if you are interested in saving money
	through the installation of low-flow toilets, showerheads, LED lights or other cost-savings, energy-efficient
	measures. DHCD frequently has incentive programs that pay for the procurement and installation of energy
	and water saving appliances and tools at your LHA.
	Ensure that you have an air conditioner policy that precludes a/c being in windows out of season/enforce
	policy if already in place.

Maintenance

- Develop or update your preventive maintenance, deferred maintenance and routine maintenance plans and review monthly with maintenance staff.
- Develop or update your procurement and purchasing policies and review with staff.
- Develop a system to schedule and track preventive maintenance, reach out to your facilities management specialist for assistance.
- If contractor costs are high, see if your current maintenance team can complete the work or if it is possible to contract with a tradesman.
- Consider bulk purchasing for supplies and shop around for the best deals.
- Consider investing (through purchase or maintenance) in equipment that may reduce hours spent on maintenance (such as a snow blower to reduce time shoveling).
- Other:

	Operating Reserve
Rating:	No Findings
	Please refer to 2019-01 Revisions to PMR Criteria for 1st Publishing Year and 2018-04 PHN 2018-04 Operating Reserve Augmentation and New Spending Thresholds and current budget guidelines. An LHA may spend down to 35% of maximum reserve level without consulting DHCD, but the LHA must
	budget these expenses in the correct line items of their annual operating budget. If the expense occurred after DHCD approval of the annual operating budget, the LHA should submit a budget revision with these expenditures.
	Any expenditures from the operating reserve that will result in a projected operating reserve of less than 35% of maximum reserve level, requires <i>prior written approval</i> from DHCD, <i>unless the expenses are to resolve health and safety issues</i> .
	Each LHA must maintain a projected operating reserve of 20% of maximum reserve level, which <i>remains the minimum operating reserve level for all LHAs.</i>

	Capital Spending
Rating:	Operational Guidance
\checkmark	Spent 50-79% of the past three years of Formula Funding (FF)
	Spent less than 50% of the past three years of Formula Funding (FF)

DEPARTMENT OF HOUSING AND COMMUNITY DEVELOPMENT (DHCD) CHAMP PMR Report

For any questions on your CHAMP PMR Report, please contact your HMS.		
Housing Authority	Northbridge Housing Authority	
Fiscal Year End Date	March 31, 2023	
Dates	April 1, 2022 to March 31, 2023	
HMS Name Kaliah Wheeler		

Criteria 1: Paper applications available, received and entered into CHAMP

Criteria 1A: Paper Application Availability

Rating: No Findings

Recommendations: 1. No recommendations.

Criteria 1B: Paper Application Timestamps

Rating: Corrective Action

Recommendations: 1. Prioritize the data entry of CHAMP Paper Applications to ensure that all CHAMP Paper Applications are entered into CHAMP accurately.

- 2. Prioritize the intake of CHAMP Paper Applications to ensure that all CHAMP Paper Applications are date and timestamped.
- 3. Ensure info is legible and entered in a visible space using a date and time stamp.

Criteria 1C: Paper Application Entry

Rating: Corrective Action

Recommendations: 1. Prioritize CHAMP Paper Application data entry to ensure that you LHA increases the number of CHAMP Paper Applications that entered within 15 calendar days. At least 90% of CHAMP Paper Applications must be entered into CHAMP within 15 calendar days of the date/timestamp.

2. Prioritize CHAMP Paper Application data entry to ensure that your LHA reduces the number of CHAMP Paper Applications entered more than 30 days from receipt. No more than 2% of CHAMP Paper Applications can be entered more than 30 days after date/timestamp.

Criteria 2: All vacancies are reported and all occupied units filled with CHAMP

Criteria 2A: Vacancies Reported and Recorded on Time

Rating: Operational Guidance

Recommendations: 1. Ensure that all vacancies are recorded in the DHCD Housing Apps Vacancy Reporting System within 30 days of the vacancy date.

2. Establish reoccurring calendars reminders to help ensure vacancy data is entered into the DHCD Housing Apps Vacancy Reporting System within 30 days.

Criteria 2B: Vacancies Filled Using CHAMP

Rating: No Findings

DEPARTMENT OF HOUSING AND COMMUNITY DEVELOPMENT (DHCD) PMR Physical Condition Report

	-	
Fo	r any questions on your FMS PM	R Ratings, please contact your FMS.
	LHA Name	NORTHBRIDGE HOUSING AUTHORITY
	FYE	03/31/2023
HMS Name		Kaliah Wheeler
	FMS Name	Wilzor Exantus
Criteria 1: 100% of u	units inspected during FYE under review	
Rating: No Findings		
Recommendations: 1. Ensure that all deficiencies found at the time of unit inspection are included in Inspection Reports including tenant violations		
	2. Ensure that work orders are created, tr inspection	acked, and completed for all deficiencies identified during unit
	ection Reports create, track, and report Wo days or added to DM/CIP	rk Orders for inspection repairs, and Work Orders are
Rating: Corrective A	ction	
Recommendations: 1. Ensure that all deficiencies found at the time of unit inspection are included in Inspecti including tenant violations		e time of unit inspection are included in Inspection Reports
	2. Ensure that work orders are created, tr inspection	acked, and completed for all deficiencies identified during unit
Criteria 3: Unit Inspe	ection Reports accurately reflect necessary	repairs
Rating: No Findings		
Recommendations:	1. No recommendations	
Criteria 4: Work Ord	lers created for every vacancy and complet	red within 30 days (or waiver requested)
Rating: No Findings		
Recommendations:	1. No recommendations	
Criteria 5: Vacancy	Turnover Work Orders accurately reflect ne	ecessary repairs
Rating: No Findings		
Recommendations:	1. No recommendations	

Criteria 6: LHA Preventive Maintenance Plan accurately reflects all necessary work to maximize life of LHA components

Rating: No Findings

Recommendations: 1. No recommendations

Criteria 7: All emergency work orders are created, tracked, reported and completed within 48 hours

Rating: No Findings

Recommendations: 1. Ensure that all Emergency Work Orders are created, tracked, and reported per DHCD guidance

2. Ensure that all Emergency Work Orders are completed within 48 hours

Criteria 8: All requested work orders are created, tracked, reported and completed within 14 days or added to DM/CIP

Rating: No Findings

Recommendations: 1. No recommendations

Health & Safety Deficiencies

Inspection reports were provided to the LHA at the time of the DHCD site visit. There were no Health and Safety deficiencies identified during the PMR Inspection.