Annual Plan 2026 Overview and Certification

Kingston Housing Authority Annual Plan for Fiscal Year 2026 For State-Aided Public Housing

The Annual Plan is a document compiled by housing authority staff in advance of each new fiscal year. The plan serves as both a tool for the Local Housing Authority (LHA) to reflect upon the prior fiscal year, and as an opportunity to develop a clear and transparent plan that builds on successes, identifies needs, and corrects any issues that have arisen in prior years. Additionally, the Annual Plan is an important tool for tenants, who may use the document to better understand the operations and needs of their housing authority, advocate for changes to policies and procedures, access data about the housing authority, and participate in their housing authority's governance.

In addition to the physical document, the Annual Plan is also a process of public engagement. Throughout the Annual Plan process, the LHA executive director or their designee will be expected to review the Plan with any Local Tenant Organizations (LTO's) and Resident Advisory Board (RAB) before the LHA presents the plan to the LHA Board of Commissioners; make a draft available for review to all residents and the general public; post on the website and make a copy available to each LTO at least 30 business days before the public hearing; hold a hearing on the document; and collect, integrate, and report back on substantive comments. Additionally, the Board will read, offer recommendations, and approve the Annual Plan in advance of its submission to DHCD.

The law that mandates the Annual Plan is An Act Relative to Local Housing Authorities, Massachusetts General Laws, Chapter 121B Section 28A. The regulation that expands upon Section 28A is 760 CMR 4.16. The regulations that address Local Tenant Organization (LTO) and resident participation in the Annual Plan are 760 CMR 6.09 (3)(h) and 760 CMR 6.09(4)(a)(4).

The Kingston Housing Authority's Annual Plan for their 2026 fiscal year includes the following components:

- 1. Overview and Certification
- 2. Capital Improvement Plan (CIP)
- 3. Maintenance and Repair Plan
- 4. Operating Budget
- 5. Narrative responses to Performance Management Review (PMR) findings
- 6. Policies
- 7. Waivers
- 8. Glossary
- 9. Other Elements
 - a. No Public Comment
 - b. Cover sheet for tenant satisfaction surveys
 - c. Tenant Satisfaction Survey 667 Program
 - d. Performance Management Review

State-Aided Public Housing Developments

The following table identifies the state-aided public housing units with developments of more than 8 units listed separately. Units in developments of 8 or fewer units are aggregated as noted. Units that the LHA provides to assist clients of the Department of Mental Health (DMH), the Department of Developmental Services (DDS), or other agencies are also aggregated separately.

Dev No	Туре	Development Name	Num Bldgs	Year Built	Dwelling Units
667-01	Elderly	MEADOWCREST 667-01	7	1976	48
	Other	Special Occupancy units	1		8
Total			8		56

LHA Central Office

Kingston Housing Authority 15 Hillcrest Road, Kingston, MA, 02364 Dede Riendeau, Management Agent Phone: 781-585-8028 Email: driendeau@plymha.org

LHA Board of Commissioners

Ro	le	<u>Category</u>	From	<u>To</u>
Matthew Donohue Vic	ember ce-Chair air		04/01/2023	03/01/2023 03/01/2028 03/01/2019

Kingston Housing Authority (LHA)

Annual Plan 2026 Overview and Certification

Plan History

The following required actions have taken place on the dates indicated.

REQ	REQUIREMENT			
		COMPLETED		
Α.	Advertise the public hearing on the LHA website.	11/07/2024		
В.	Advertise the public hearing in public postings.	11/08/2024		
C.	Notify all LTO's and RAB, if there is one, of the hearing and provide access to the Proposed Annual Plan.	N/A		
D.	Post draft AP for tenant and public viewing.	11/08/2024		
E.	Hold quarterly meeting with LTO or RAB to review the draft AP. (Must occur before the LHA Board reviews the Annual Plan.)	N/A		
F.	Annual Plan Hearing. Hosted by the LHA Board, with a quorum of members present. (For Boston, the Administrator will host the hearing.)	12/23/2024		
G.	Executive Director presents the Annual Plan to the Board.	01/14/2025		
H.	Board votes to approve the AP. (For Boston Housing Authority, the Administrator approves and submits the AP.)	01/14/2025		

Certification

CERTIFICATION OF LHA USER AUTHORIZATION FOR DHCD CAPITAL SOFTWARE AND HOUSING APPLICATIONS

I, Chris Plourde, Assistant Executive Director of the Kingston Housing Authority, certify on behalf of the Housing Authority that I have conducted an annual review of all Kingston Housing Authority users of DHCD Capital Software applications and Housing Applications and that all current LHA users are authorized to use the systems and have the appropriate level of user access based on their job responsibility. I approve all system access and access levels for all Kingston Housing Authority users.

This certification applies to the following applications:

- Capital Planning System (CPS)
- Consolidated Information Management System (CIMS)
- Cap Hub
- DHCD Housing Management Systems

CERTIFICATION FOR SUBMISSION OF THE ANNUAL PLAN

I, Chris Plourde, Assistant Executive Director of the Kingston Housing Authority, certify on behalf of the Housing Authority that: a) the above actions all took place on the dates listed above; b) all facts and information contained in this Annual Plan are true, correct and complete to the best of my knowledge and belief and c) that the Annual Plan was prepared in accordance with and meets the requirements of the regulations at 760 CMR 4.16 and 6.09.

The Board and Executive Director further certify that LHA operations and all LHA Board-adopted policies are in accordance with M.G.L. c. 121B and all Massachusetts state-aided public housing regulations, including, but not limited to 760 CMR 4.00; 5.00; 6.00; 8.00; and 11:00, as well as adhere to Department-promulgated guidance.

Date of certification: 01/28/2025

This Annual Plan (AP) will be reviewed by the Department of Housing and Community Development (DHCD) following the public comment period, the public hearing, and LHA approval.

Annual Plan Capital Improvement Plan (CIP)

Capital Improvement Plan

DHCD Description of CIPs:

The Capital Improvement Plan (CIP) is a five year plan which identifies capital projects, provides a planning scope, schedule and budget for each capital project and identifies options for financing and implementing the plan. The CIP identifies anticipated spending for each Department of Housing and Community Development (DHCD) fiscal year (July 1 to June 30) based on the project schedules.

Local Housing Authorities (LHAs) receive yearly awards from DHCD (Formula Funding Awards) which they target to their most urgent capital needs in their CIP. They may also receive special awards from DHCD for specific projects which meet specific criteria. Special awards may be given for certain emergency, regulation compliance, energy and water conservation, and other projects. The first three years of the CIP are based on actual awards made to the LHA, while years four and five are based on estimated planning amounts, not actual awards.

LHAs may sometimes secure other sources of funding and assistance that you will note in their CIP, such as: Community Preservation Act (CPA) funding, Community Development Block Grant (CDBG) funding, Local Affordable Housing Trust Funds (AHTF), HOME grants, income from leasing a cell tower on their property, savings from net meter credit contracts with solar developers, utility rebates and contracted work from utility providers, and Sheriff's Department work crews. However, not all of these funding sources are available every year, or in all communities.

The CIP includes the following parts:

- A table of available funding sources and amounts
- A list of planned capital projects showing spending per fiscal year
- A table showing special awards and other funding for targeted projects, if any, which supplements Formula Funding awarded to the LHA
- A 'narrative' with a variety of additional information.

Annual Plan

Capital Improvement Plan (CIP)

Aggregate Funding Available for Projects in the First Three Years of the CIP:

Category of Funds	Allocation	Planned Spending	Description
Balance of Formula Funding (FF)	\$386,946.66		Total of all FF awards minus prior FF spending
LHA Emergency Reserve	\$38,694.67		Amount to reserve for emergencies
Net FF Funds (First 3 Years of the CIP)	\$348,251.99		Funds to plan & amount actually planned in the first 3 years of the CIP
ADA Set-aside	\$1,266.05	\$1,000.00	Accessibility projects
DMH Set-aside	\$0.00	\$0.00	Dept. of Mental Health facility
DDS Set-aside	\$11,263.67	\$10,500.00	Dept. of Developmental Services facility
Unrestricted Formula Funding (FF)	\$335,722.27	\$368,271.22	Funds awarded by DHCD to be used on projects selected by the LHA and approved by DHCD.
Special DHCD Funding	\$158,045.00	\$148,445.00	Targeted awards from DHCD
Community Development Block Grant (CDBG) Funds	\$0.00	\$0.00	Federal funds awarded by a city or town for specific projects.
Community Preservation Act (CPA) Funds	\$0.00	\$0.00	Community Preservation Act funds awarded by a city of town for specific projects.
Operating Reserve(OR) Funds	\$0.00	\$0.00	Funds from the LHA's operating budget.
Other Funds	\$0.00	\$0.00	Funds other than those in the above categories. See explanation below.
Total funds and planned spending	\$506,296.99	\$528,216.22	Total of all anticipated funding available for planned projects and the total of planned spending.

CIP Definitions:

ADA Set-aside is funding allocated within the Formula Funding (FF) for use on projects that improve accessibility for people with disabilities. 10% of FF awards are designated for this purpose.

Available State Bond Funding is the amount of State Bond Funding available to the LHA for the first three years of the CIP. It is calculated by totaling all of FF and Special Awards granted to the LHA through the end of the third year of the plan and subtracting the amount of these funds spent prior to July 1 of the first year of the plan.

Amount spent prior to the plan is the total amount of Formula Funding (FF) and Special Awards spent prior to July 1 of the first year of the plan.

Capital project is a project that adds significant value to an asset or replaces building systems or components. Project cost must be greater than \$1000.

CDBG stands for Community Development Block Grant, a potential source of project funds.

CPA stands for Community Preservation Act, a potential source of project funds.

CapHub Project Number is the number given to projects entered into DHCD's project management system known as CapHub.

DMH Set-aside is funding allocated within the Formula Funding (FF) for use on facilities leased to the Department of Mental Health (DMH) program vendors, if any exist at this LHA.

DDS Set-aside is funding allocated within the Formula Funding (FF) for use on facilities leased to the Department of Developmental Services (DDS) program vendors, if any exist at this LHA.

Formula Funding (FF) is an allocation of state bond funds to each LHA according to the condition (needs) of its portfolio in comparison to the entire state-aided public housing portfolio.

Operating Reserve is an account, funded from the LHA operating budget, primarily used for unexpected operating costs, including certain extraordinary maintenance or capital projects.

Other Funds could include other funding by the city or town or from other sources.

Special Awards are DHCD awards targeted to specific projects. Award programs include funds for emergencies beyond what an LHA can fund, for complying with regulatory requirements, for projects that will save water or energy use, and various other programs the department may run from time to time.

Total Cost is the sum of investigation, design, administration, permitting, and construction costs for a project

Unrestricted Formula Funding (FF) is money awarded to the LHA by DHCD under the Formula Funding program other than amounts set aside (restricted) for accessibility improvements or for facilities operated by DMH or DDS.

01/14/2025

Kingston Housing Authority (LHA)

Annual Plan

Capital Improvement Plan (CIP)

Regional Capital Assistance Team

Kingston Housing Authority participates in the Regional Capital Assistance Team (RCAT) program and project implementation responsibilities are as follows:

o For projects with construction cost under \$10,000, the LHA has the sole responsibility to initiate, implement and manage the project. RCAT offers technical assistance upon request.

o For projects with construction cost between \$10,000 and \$100,000 the RCAT will have lead responsibility to initiate, implement and manage the project with both DHCD and LHA involvement and oversight throughout the process. For projects in this range, the LHA will work with the RCAT Project Manager who will contact the LHA to initiate projects.

o For projects with construction cost over \$100,000, or projects below that threshold that are complex or have a subsequent phase that exceeds \$100,000 construction cost, DHCD will take the lead and draft a WO or RFS to hire a designer to prepare plans and specs. RCAT will not be involved in the implementation of projects in this range and the LHA will continue to work directly with the DHCD Project Manager and DHCD design staff.

Formula Funding and Special DHCD Award Planned Spending - Other funding not included

Cap Hub Project Number	Project Name	Development(s)	Total Cost	Amount Spent Prior to Plan	Remaining Planned for 2024	fy2025 Planned	fy2026	fy2027	fy2028	fy2029
145042	DHW Replacement and Switchgear Replacement	MEADOWCREST 667-01	\$144,785	\$6,520	\$0	\$60,662	\$77,604	\$0	\$0	\$0
145056	Replace Comm Bldg Walkways - Replace with concreat walkways to eliminate drainage issues		\$54,140	\$0	\$0	\$46,103	\$0	\$0	\$1,503	\$0
145060	Comm. Bldg. Court Yard Heath and Safety Repairs	MEADOWCREST 667-01	\$60,780	\$60,460	\$0	\$320	\$0	\$0	\$0	\$0
145062	ARPA FF: Parking Lot Light Replacement	MEADOWCREST 667-01	\$68,748	\$0	\$0	\$58,241	\$2,403	\$0	\$0	\$0
145063	Bathroom Exhaust System 667-1 PH. 1	MEADOWCREST 667-01	\$66,000	\$0	\$0	\$34,362	\$31,639	\$0	\$0	\$0
145064	Community Building Selective Masonry Repairs	MEADOWCREST 667-01	\$38,100	\$0	\$0	\$27,312	\$10,789	\$0	\$0	\$0
145065	Exterior Handrail Replacement	MEADOWCREST 667-01	\$33,947	\$0	\$0	\$0	\$33,947	\$0	\$0	\$0
145066	Community Building Canopy Repairs	MEADOWCREST 667-01	\$18,195	\$0	\$0	\$18,195	\$0	\$0	\$0	\$0

Formula Funding and Special DHCD Award Planned Spending - Other funding not included

Cap Hub Project Number	Project Name	Development(s)	Total Cost	Amount Spent Prior to Plan	Remaining Planned for 2024	fy2025 Planned	fy2026	fy2027	fy2028	fy2029
145067	Exterior Patio Accessibility Upgrades	PEMBROKE STREET 689-01	\$38,365	\$0	\$0	\$0	\$38,365	\$0	\$0	\$0
•	Hot Water Heater Replacement - Remaining bldgs	MEADOWCREST 667-01	\$71,402	\$0	\$0	\$71,402	\$0	\$0	\$0	\$0
•	Stairwell Glass Guard Replacement	MEADOWCREST 667-01	\$19,629	\$0	\$0	\$0	\$0	\$0	\$19,629	\$0
•	Bath Exhaust System - Phase 2	MEADOWCREST 667-01	\$64,363	\$0	\$0	\$0	\$0	\$0	\$0	\$7,727
•	Smoke Detector Replacement	MEADOWCREST 667-01	\$134,099	\$0	\$0	\$0	\$0	\$1,889	\$132,211	\$0

FUNDS IN ADDITION TO ANNUAL FORMULA FUNDING AWARD

Cap Hub	Project Name	DHCD Special		Special DHC	D Awards		Other Funding			
Project Number		Award Comment	Emergency Reserve	Compliance Reserve	Sustain- ability	Special Awards	CDBG	CPA	Operating Reserve	Other Funds
145056	Replace Comm Bldg Walkways - Replace with concreat walkways to eliminate	H&S FY20: Replace Comm Bldg Walkways - Replace with concreat walkways to eliminate	\$41,750	\$0	\$0	\$7,000	\$0	\$0	\$0	\$0
145062	drainage issues ARPA FF: Parking Lot Light	drainage issues ARPA Formula Funding	\$0	\$0	\$39,000	\$26,748	\$0	\$0	\$0	\$0
145065	Replacement Exterior Handrail Replacement	exterior handrail replacement	\$0	\$33,947	\$0	\$0	\$0	\$0	\$0	\$0

Capital Improvement Plan (CIP) Narrative

Including Requests to DHCD & Supporting Statements

1. Request for increased spending flexibility.

DHCD designates a spending target (cap share) and an allowable spending range for each year of the CIP. A Housing Authority may request to shift the cap shares of the first three years in order to increase scheduling flexibility. A CIP utilizing this flexibility is called an Alternate CIP. The total spending over three years and over five years must continue to meet the limits set by DHCD. DHCD will approve an Alternate CIP only with acceptable justification and only if funding is available.

Kingston Housing Authority has submitted an Alternate CIP with the following justification:

• We have urgent projects that require excess spending in year 1 or 2.

We have urgent projects that require excess spending in year 1 or 2.

2. Request for additional funding.

A Housing Authority may request additional funding from DHCD for projects that qualify as emergencies, required legal compliance upgrades, or sustainability improvements.

Kingston Housing Authority has not requested additional funding.

3. Overall goals of the Housing Authority's CIP

KHA's overall goals are to continue modernizing and repairing 667-1 building envelopes and exterior conditions, improve accessibility at the 667-1 and 689-1 properties, and update critical building systems at 667-1. KHA is making good progress with exterior modernization towards a larger goal of introducing dwelling unit interior renovations in the next 5-7 years.

4. Changes from the Housing Authority's previous CIP

Every new CIP differs from the previous CIP because projects have been completed and a new year has been added with new projects. These changes and other significant changes to the content of the CIP are highlighted below:

Previously proposed un-FISH'd projects were rearranged slightly based on developing needs and minor issues identified during the previous year.

5. Requirements of previous CIP approval

There were no special conditions attached to the approval of our previous CIP.

6. Quarterly capital reports

Our most recent quarterly capital report (form 80 and 90) was submitted on 09/30/2024.

7. Capital Planning System (CPS) updates

Our CPS facility data has been updated with current condition information, including changes resulting from projects completed in the past year, as of 11/05/2024.

8. Project priorities

All the projects in our CIP are high priority (Priority 1 and 2 projects).

9. High priority deficiencies

We have not been able to include all of our high priority (CPS priority 1 and 2) projects in our CIP:

Unselected priority 1 and 2 projects will be included in future CIP's as FF becomes available. LHA receives insufficient FF to include all priority 1 and 2 needs in this CIP.

10. Accessibility

We have identified the following accessibility deficiencies in our portfolio: Community Building courtyard steps, exterior apartment building handrails, dumpster pads (and routes to dumpsters).

We have incorporated the following projects in our CIP to address accessibility deficiencies: The Community Building courtyard steps are currently being addressed through the project #145060. The exterior apartment building handrails are being addressed through the project #145065. The dumpsters will be moved/addressed through the Parking Lot Light Replacement project #145062.

11. Special needs development

Kingston Housing Authority has one or more special needs (167 or 689 programs) development. We have completed the service provider input process according to the required procedures detailed in the lease agreement and held an annual meeting with the service provider staff at all special needs developments as of 06/14/2024.

12. Energy and water consumption

Our 12 most recent monthly energy reports are for months 7/2023 to 6/2024.

The following table lists the DHCD thresholds for Per Unit Monthly (PUM) expense for electricity, natural gas, oil, and water use and the developments at the Housing Authority that have expenses in excess of the thresholds, if any.

	Electric PUM > Threshold	Gas PUM > Threshold	Oil PUM > Threshold	Water PUM > Threshold
Threshold PUM:	\$100	\$80	\$50	\$60
	667-01			

Electric usage is mainly due to ASHP heating/cooling demand. LHA plans to submit LEAN application with RCAT assistance to identify any air sealing or insulation deficiencies.

13. Energy or water saving initiatives

Kingston Housing Authority is not currently pursuing any energy or water-saving audits or grants that could affect CIP project scope, costs or timing of projects.

14. Vacancy rate

Our unadjusted vacancy rate reported to DHCD is as follows. (The unadjusted vacancy rate captured in these figures is the percentage of ALL housing units that are vacant, including both offline units being used for other purposes and units with DHCD vacancy waivers.) 2.1% c. 667 (DHCD Goal 2%)

0% c. 200 (DHCD Goal 2%)

0% c. 705 (DHCD Goal 2%)

Kingston Housing Authority will address the excess vacancies in the following manner: Vacancy rate at 667-1 is typical of vacancy problem throughout state. CIP projects do not address vacancy rate, but LHA has plans for turnover in coordination with state-wide vacancy effort. Maintenance and Repair Plan

Maintenance Objective

The goal of good property maintenance at a public housing authority is to serve the residents by assuring that the homes in which they live are decent, safe, and sanitary.

About This Maintenance and Repair Plan

This Maintenance & Repair Plan consists of several subsections describing maintenance systems followed by charts showing typical preventive maintenance, routine maintenance, and unit inspection tasks and schedules. These subsections are:

- a. **Classification and Prioritization of Maintenance Tasks** Defines and prioritizes types of work to be accomplished by maintenance staff and vendors. Explains how the housing authority is expected to respond to work orders (tasks or requests) based on the work order classification.
- b. **Emergency Response System** Defines what constitutes an emergency and how to notify staff of an emergency.
- c. Normal Maintenance Response System How to contact the maintenance staff for a non-emergency request.
- d. **Work Order Management** Description of the housing authority's system for managing work orders (tasks and requests).
- e. **Maintenance Plan Narrative & Policy Statement** Self-assessment, basic information, and goals for the coming year, along with a description of the housing authority's maintenance program.
- f. **Preventive Maintenance Schedule** A listing and schedule of tasks designed to keep systems and equipment operating properly, to extend the life these systems and equipment, and to avoid unexpected breakdowns.
- g. **Routine Maintenance Schedule** A listing and schedule of ordinary maintenance tasks such as mopping, mowing, raking, and trash collection required to keep the facilities in good condition.
- h. **Unit Inspections** Scheduling of annual unit inspections.

Classification and Prioritization of Maintenance Tasks

Maintenance items are tracked as "work orders" and are classified in the following categories. They are prioritized in the order listed. The following classifications and prioritization are required by the Department of Housing and Community Development (DHCD).

- I. **Emergencies** Emergencies are only those conditions which are **immediately threatening** to the life or safety of our residents, staff, or structures.
 - Goal: initiated with 24 to 48 hours.
- II. Vacancy Refurbishment Work necessary to make empty units ready for new tenants.
 - After emergencies, the refurbishment of vacancies for immediate re-occupancy has the highest priority for staff assignments. Everyday a unit is vacant is a day of lost rent.
 - Goal: vacancy work orders are completed within 30 calendar days or if not completed within that timeframe, LHA has a waiver.
- III. **Preventive Maintenance** Work which must be done to **preserve and extend the useful life** of various elements of your physical property and avoid emergency situations.
 - A thorough Preventive Maintenance Program and Schedule that deals with all elements of the physical property is provided later in the document.
 - The Preventive Maintenance Program is reviewed and updated annually and as new systems and facilities are installed.
- IV. Programmed Maintenance Work which is important and is completed to the greatest extent possible within time and budget constraints. Programmed maintenance is grouped and scheduled to make its completion as efficient as possible. Sources of programmed maintenance include:
 - Routine Work includes those tasks that need to be done on a regular basis to keep our physical property in good shape. (Mopping, Mowing, Raking, Trash, etc.)
 - Inspections are the other source of programmed maintenance.
 - o Inspections are visual and operational examinations of parts of our property to determine their condition.
 - o All dwelling units, buildings and sites must be inspected at least annually.
 - Goal: Inspection-generated work orders are completed within 30 calendar days from the date of inspection, OR if cannot be completed within 30 calendar days, are added to the Deferred Maintenance Plan or the Capital Improvement Plan in the case of qualifying capital repairs (unless health/safety issue).
- V. **Requested Maintenance** Work which is requested by residents or others, does not fall into any category above, and should be accomplished as time and funds are available.
 - Requests from residents or others for maintenance work which does not fall into one of the other categories has the lowest priority for staff assignment.
 - Goal: Requested work orders are completed in 14 calendar days from the date of tenant request or if not completed within that timeframe (and not a health or safety issue), the task is added and completed in a timely manner as a part of the Deferred Maintenance Plan and/or CIP.

Emergency Request System

For emergency requests call the numbers listed here. Qualifying emergency work requests are listed below.

METHOD	CONTACT INFO.	TIMES	
Call Answering Service	508-510-8526	After normal business hours	
Call LHA at Phone Number	781-585-8028	9:00am - 1:00pm M - F	

List of Emergencies - Emergencies are those conditions which are immediately threatening to the life or safety of our residents, staff, or structures. The following is a list of typical conditions that warrant an emergency response. If there is an emergency condition whether or not enumerated on this list please notify the office or answering service at the numbers listed above. If you have any questions regarding this list or other matters that may constitute an emergency, please contact the Kingston Housing Authority main office.

QUALIFYING EMERGENCY WORK REQUESTS
Fires of any kind (Call 911)
Gas leaks/ Gas odor (Call 911)
No electric power in unit
Electrical hazards, sparking outlets
Broken water pipes, flood
No water/ unsafe water
Sewer or toilet blockage
Roof leak
Lock outs
Door or window lock failure
No heat
No hot water
Snow or ice hazard condition
Dangerous structural defects
Inoperable smoke/CO detectors, beeping or chirping

Normal Maintenance Request Process

Make normal (non-emergency) maintenance requests using the following methods:

METHOD	CONTACT INFO.	TIMES
Text Phone Number		
Call Answering Service	508-510-8526	After normal business hours
Call Housing Authority Office	781-585-8028	9:00am - 1:00pm M - F
Submit Online at Website		
Email to Following Email		
Other		

Work Order Management

A. DHCD review of this housing authority's operations shows that the authority uses the following system for tracking work orders:

Type of work order system:

Work order classification used:

Emergency	
Vacancy	
Preventative Maintenance	
Routine	
Inspections	
Tenant Requests	

B. We also track deferred maintenance tasks in our work order system.

C. Our work order process includes the following steps:

Step	Description	Checked steps are used by LHA
1	Maintenance Request taken/submitted per the standard procedures listed above for the Emergency Request System and the Normal Maintenance Request Process.	V
2	Maintenance Requests logged into the work system	\checkmark
3	Work Orders generated	\checkmark
4	Work Orders assigned	\checkmark
5	Work Orders tracked	\checkmark
6	Work Orders completed/closed out	\checkmark
7	Maintenance Reports or Lists generated	\checkmark

Maintenance Plan Narrative

Following are Kingston Housing Authority's answers to questions posed by DHCD.

A. Narrative Question #1: How would you assess your Maintenance Operations based on feedback you've received from staff, tenants, DHCD's Performance Management Review (PMR) & Agreed Upon Procedures (AUP), and any other sources?

Kingston's maintenance operations are established and consistent. The day to day work orders are easily addressed, turnovers completed in a timely fashion and site maintained.

B. Narrative Question #2: What changes have you made to maintenance operations in the past year?

We did increase the hours of the onsite maintenance staff member to help alleviate some of the assistance form the Plymouth staff.

C. Narrative Question #3: What are your maintenance goals for this coming year?

Continue to maintain our operations as we have done. Plymouth may be reorganizing its staff to try and better facilitate all our need in our portfolio. This will bring better experience to the site to increase efficiency and production.

D. Maintenance Budget Summary

The budget numbers shown below are for the consolidated budget only. They do not include values from supplemental budgets, if any.

	Total Regular Maintenance Budget	Extraordinary Maintenance Budget
Last Fiscal Year Budget	\$99,871.00	\$30,000.00
Last Fiscal Year Actual Spending	\$99,266.00	\$25,295.00
Current Fiscal Year Budget	\$117,176.00	\$45,000.00

E. Unit Turnover Summary

# Turnovers Last Fiscal Year	5
Average time from date vacated to	
make Unit "Maintenance Ready"	0 days
Average time from date vacated to	
lease up of unit	0 days

Attachments

These items have been prepared by the Kingston Housing Authority and appear on the following pages:

<u>Preventive Maintenance Schedule</u> - a table of preventive maintenance items showing specific tasks, who is responsible (staff or vendor), and the month(s) they are scheduled

<u>Deferred Maintenance Schedule</u> - a table of maintenance items which have been deferred due to lack of resources.

2.3 PREVENTIVE MAINTENANCE POLICIES AND PROCEDURES CONT.

- 1. Kingston Housing Maintenance will be responsible for some items and qualified sub-contractors will be used also under the supervision of the Maintenance Department
- Preventive Maintenance contracts will be arranged through the Modernization Department for maintenance and service of Elevators, HVAC systems, Boilers, trash removal, extermination and other services as required
- 3. Work orders will be generated for all scheduled maintenance work items
- B. Vehicle Equipment Maintenance
 - 1. The Kingston Housing Authority has developed a policy and procedures to ensure all vehicles, tools and equipment are maintained for safety, proper operation and longer useful life
 - 2. A Preventive Maintenance Schedule and checklist has been created for all vehicles, tools and equipment listing item, frequency and procedures
 - 3. A work order and checklist is generated for each vehicle monthly
 - 4. Work orders for Tools and equipment are grouped together and a checklist is provided
- C. Pest Control
 - The Kingston Housing Authority will make all efforts to provide a healthy and pest free environment for its residents. The Authority will determine which, if any, pests infest its properties and will then provide the best possible treatment for the eradication of the pests. All residents will be informed at least 48 hours before treatment. The notification will be in writing and will include instructions that describe how to prepare the unit for treatment.

2.3 PREVENTIVE MAINTENANCE POLICIES AND PROCEDURES CONT

D. Life Safety Systems

- The Kingston Housing Authority has a comprehensive program for the maintenance and testing of life safety systems to ensure that they will be fully functional in the case of an emergency. The Maintenance Supervisor shall be responsible for the scheduling, testing and servicing of this equipment. All testing reports are sent to the Fire Department. Life Safety Systems are included on the Preventive Maintenance Schedule with item, frequency and procedure. Equipment listed below:
 - i. Fire Alarm systems and panels
 - ii. Fire extinguishers
 - iii. Backup Generators
 - iv. Emergency Lighting
 - v. Smoke detectors/CO detectors
- E. Preventive Maintenance Schedule-components
 - 1. Property/Site
 - 2. Building Exteriors
 - 3. Building Systems
 - 4. Common Areas
 - 5. Dwelling Units

Property/Site

ltem	Description	Frequency
Fences	Inspect and repair all fencing and gates, repaint any as needed	Yearly May
Retaining walls	Inspect all retaining walls, looking for cracks, leaning, deterioration,	Yearly May
Walkways/Sidewalks	Inspect all walks for cracks, deterioration, safety hazards, damage to curbs- repair any issues, repaint curbs	Twice Yearly Sept./May
Driveways/Parking Lots	Inspect all areas for pot holes, cracks, deterioration, faded line/directional/informational markings- repair/repaint any issues	Twice Yearly Sept./May
Signs	Inspect all project, address, parking, HC signs and posts-repair/replace damaged or faded signs/posts- repaint Building Address Number- Clear	Yearly June
Drainage	Inspect all storm drains for proper drainage, grates undamaged and even with surface-Clean catch basins/ pipes as needed	Twice Yearly August/April
Downspout/area drains	Inspect to make sure drains are clear and flowing properly-clear pipes	Twice yearly August/April
Steps/Ramps/Railings	Inspect all exterior steps, ramps and railings for deterioration, rot or damage- repair/replace/repaint as needed	Twice Yearly Feb./Sept.
Window Wells	Inspect for damage, standing water or debris	Twice Yearly Sept./May
Exterior lighting	Check all parking lot, driveway, and building lights for proper operation, adjust timers as needed, check photocells for proper operation, check poles for damage, replace bulbs as needed	Quarterly
Trees	Inspect sites for broken/dead limbs or trees, inspect for limbs touching/overhanging building	Twice Yearly Sept./April

Kingston Housing Authority Preventive Maintenance Schedule **Property/Site**

ltem	Description	Frequency
Dumpster Areas	Inspect condition of fencing and gates- painting, repair, adjust	Twice Yearly Feb./August
Utility Enclosures	Inspect condition of enclosure and gate- secure, paint, repair, remove vegetation	Twice Yearly Feb./August
Grounds/Lawn	Repair plowing damage, Aerate, reseed, lime and fertilize lawns-fill any dips or low areas, check for drainage away from buildings	Yearly April

Kingston Housing Authority Preventive Maintenance Schedule Building Exterior

ltem	Description	Frequency
Doors	Inspect for Damaged: frames/thresholds/trim - hardware/locks – surface(holes/paint/rust/glass) – deteriorated/missing caulking/weather- stripping – proper closing and catching	Weekly
Foundations	Inspect for: Cracks/gaps, deterioration or damage	Twice Yearly March/Nov.
Lighting	Inspect for: working lights, damage to fixture, photo cell/ timer operating correctly, ample light for area	Quarterly
Roofs	Inspect for Damaged or missing: Facias, soffits, rake trim- roof vents, soffit vents- drains/scuppers-flashings- shingles- flat roofing-ponding-flashings-exhaust fans- excessive wear	Quarterly
Chimneys	Inspect for: leaning-chimney cap rusted missing/damaged- damaged/missing bricks or mortar-flashing loose/missing -	Quarterly
Gutters and Downspouts	Inspect gutters for: pitch, attached securely and proper draining-overflow- paint- no leaks at joints or ends Inspect Downspouts for: attached to building securely-attached to gutter outlet-clear-damage-splash blocks or extensions -pooling near building-	Quarterly
Exterior Walls	Inspect walls for any leaning, bowing, cracking or bulging- Inspect siding properly attached, no mold or mildew, no missing/damaged/rotted pieces of trim or siding- Inspect Masonry walls for missing bricks, spalling or crumbling- cracks, loose, soft or missing mortar joints- condition of paint or stain – insect damage/presence	Quarterly

Building Exterior

ltem	Description	Frequency
Windows	Inspect for: broken, fogged or cracked panes – Damaged sills, casings, sash or jambs – missing/damaged screens – condition of paint/stain – Insect damage/decay/rot	Quarterly
Doors	Inspect for: damage to frames, thresholds and trim-Damaged/missing locks, closers and hardware – damage to surface: holes, paint, rust and glass- Weather-stripping present – Proper closing and catching Storm doors: damage, condition of screen, closer, catch and glass	Quarterly
Porches and Decks	Inspect for: Rotted/damaged decking or structure-Railings secure - Condition of Paint on railings, ceiling, trim and other painted areas – Insect Damage – Proper flashing at wall – Cracks or damage on concrete floors – corrosion of iron fittings	Quarterly

Kingston Housing Authority Preventive Maintenance Schedule Building Systems

Banangeysterne			
ltem	Description	Frequency	
Domestic Water	Leaking, Ventilation, Pressure relief, valves operable, temperature, shut valves operable,	Quarterly	
Electrical systems	Blocked access/improper storage, burnt Breakers, evidence of leaks/corrosion, Missing Covers/knockouts or any gaps, Electrical Closet doors secure	Quarterly	
Fire Protection-Alarms	Testing by Licensed Contractor-all devices, panels and other components tested yearly Local smoke and CO detectors inspected by PHA twice yearly -yearly battery replacement	Yearly- Twice yearly by PHA	
Fire Protection- Fire Extinguishers	Testing by licensed Contractor	Yearly	
Generators	Twice yearly maintenance by Licensed Contractor- Visual inspection weekly by PHA	Twice Yearly- Weekly by PHA	
HVAC- Air Conditioning	Clean/replace filters, Clear drain lines, Inspect Condensers and Air handlers	Twice Yearly/PHA	

Building Systems

ltem	Description	Frequency
Septic systems	Pump Tank, clean zabel filter	Yearly
Sewerage Pumps/Pits	Inspect pumps, clean floats, clean pit, clean over flow grate, check alarm and controls	Quarterly by Maintenance- Yearly by Contractor
Security Systems	Inspect for proper operation-Check for missing or damaged components	Yearly
Intercom Systems	Inspect for proper operation-Test	Twice Yearly

Common Areas

ltem	Description	Frequency
Lobby/ Entrance areas	Inspect for: Doors/Frames damaged – Proper operation of locks - automatic door openers and controls operable - closers functioning- Damage to mail boxes	Monthly
Basements/Garage	Inspect for: overhead door secure/operable- all flammables in fire proof cabinet - water stains/mold – Garbage/debris -	Quarterly
Closet/Utility/Mechanical	Inspect for: Door/lock secure - no items stored inside – Electrical panels clear – missing covers, knockouts, breakers or gaps in electrical closets	Quarterly
Laundry Areas	Inspect for: Damage to machines - leaks - dryer vents clean/hoses attached – drain hoses secure in drain pipe -	Quarterly
Trash Collection Areas	Inspect for: Doors and closers operable - trash doors close tightly/all hardware operable – pests – cleanliness – no loose trash	Weekly
Community Room	Inspect For: Damage to furniture - cleanliness of room/furniture – debris -	Weekly
Halls/Corridors/Stairs	Inspect for: Damaged/missing handrails/side rails – Damaged/loose stair treads – Clear egress – Exit signs – Tripping Hazards	Quarterly
Kitchen	Inspect for: Faucet/pipes leaking – dishwasher/garbage disposal operable – Counter tops damaged – Range/range hood, clean/operable – refrigerator clean/operable/missing/damaged parts – pests – Odors – Cabinets missing or damaged – Drains clear	Quarterly
Storage	Inspect for: Excessive/ flammable items	Quarterly

Common Areas

ltem	Description	Frequency
Office	Inspect for damage to windows, doors, flooring, electrical	Quarterly
Restrooms	Inspect for: Faucet/pipes leaking – All drains clear - Toilet Flushing, seat secure and tight to the floor – GFCI operable – Clean – Trash barrel present	Weekly
Common Electrical	Inspect for: missing/broken cover plates – broken/missing outlets or switches – broken/missing light fixtures or lenses -	Weekly
Common Flooring	Inspect for: Damage to floors- Bulging/buckling – Missing floor tiles or baseboards – Tripping Hazards – Secure transition strips – Stains/mold - need of wax – cleaning of carpets – worn areas -	Weekly
Common Ceilings	Inspect for: Missing/Damaged ceiling tiles and grid – Holes, cracks, peeling paint – Water stains/mold – Bulging/buckling – condition of paint -	Quarterly
Common Walls	Inspect for: Damage/holes/scratches/dents – condition of paint – damage to wallpaper/borders – damage to trim - water stains	Quarterly
Common Doors	Inspect for: Damaged surface holes, paint, rust – Damage to frames/trim – Damage to locks/closers/magnetic catches/ - proper alignment and closing – proper operation of locks –	Quarterly
Common Windows	Inspect for: Proper alignment, fit, and operation – all hardware present and functioning – locking – movement of sash- Water stains/signs of leaking	Quarterly

Common Areas

ltem	Description	Frequency
Common HVAC	Inspect for: Cleanliness of heating units, grilles, fins - fan motors, check for leaks - condition of paint on cover or baseboard – thermostat working - filter	Monthly

2.6 DEFERRED MAINTENANCE POLICY AND PROCEDURES

Deferred Maintenance work items are repairs, upgrades or maintenance that must be postponed due various reasons. Emergency work items cannot be included in the Deferred Maintenance plan. Items on the Deferred Maintenance list are smaller projects that would not be included in the CIP. The purpose of the Deferred Maintenance plan is to ensure work items do not go uncompleted and that all routine orders are completed in less than 45 days.

- A. Reasons work items are deferred
 - 1. Funds not available
 - 2. Seasonal constraints
 - 3. Coordination with sub-contractors
 - 4. Manpower
 - 5. Grouping items by location, task or trade
- B. How Deferred Maintenance items are identified
 - 1. Annual inspection of Units
 - 2. Scheduled inspections of buildings and sites
 - 3. Work orders requested by tenants
 - 4. Preventative Maintenance
- C. A Deferred Maintenance work order will be generated with the information below when an item is deferred
 - 1. Priority
 - 2. Date added to Deferred Maintenance list
 - 3. Site or unit number
 - 4. Item description
 - 5. Reason deferred
 - 6. Original work order number
 - 7. Projected cost
 - 8. Time and materials needed to complete
 - 9. Forecasted date of completion
 - 10. The Maintenance Supervisor will receive the deferred work orders
- D. Deferred maintenance work orders are reviewed with the Executive Director, Modernization Department and Maintenance Supervisor to schedule completion as soon as possible

Operating Budget

The tables on the following pages show the approved budget and actual income and spending per budget account (row) for the fiscal year ending 03/31/2024. It also shows the approved budget for the current year (2025) if there is one, and the percent change from last year's spending to this year's approved budget. The final column shows the current approved amount for each account divided by the number of housing units and by 12 months to show the amount per unit per month (PUM). The chart does not show a draft budget for the coming fiscal year as that will typically be developed in the final month of the fiscal year.

The budget format and accounts are mandated by the Department of Housing and Community Development (DHCD). For a better understanding of the accounts and discussion of special situations see the notes following the budget tables and the "Definitions of Accounts" at the end of this section.

The LHA maintains a consolidated budget (400-1) for all state-aided 667 (Elderly), 200 (family), and 705 (scattered site family) developments owned by the LHA. It does not maintain separate budgets for each development.

Operating Reserve

The LHA's operating reserve is the amount of funds that an LHA sets aside to sustain itself during lean years, or to remedy urgent health and safety concern or address deferred maintenance items. In addition, while DHCD approves a fixed non-utility operating budget level for every LHA (called the Allowable Non-Utility Expense Level, or ANUEL), LHAs can propose a budget that exceeds that level, with the additional cost to be funded from the Operating Reserve, as long as the reserve will still remain above the minimum threshold set by DHCD.

DHCD defines a full (100%) Operating Reserve (OR) amount to be equal to one-half of the previous year's operating expenses and requires LHAs to maintain a minimum OR of 35% of this amount to cover any unplanned but urgent needs that may arise during the year and that can't be funded by the operating budget. If the reserve is between 20% and 35% of the full level, the LHA must obtain prior written approval from DHCD to spend reserve funds, unless the expense is to resolve a health and safety issue. If the reserve is below the 20% level, the LHA can only spend OR funds on health and safety issues. In both cases, the LHA should address the health and safety issue immediately but must retroactively inform DHCD and obtain its approval.

The Kingston Housing Authority operating reserve at the end of fiscal year 2024 was \$173,660.00, which is 93.4% of the full reserve amount defined above.

Annual Plan 2026 Annual Operating Budget

Consolidated Budget (400-1) for all state-aided 667 (Elderly), 200 (family), and 705 (scattered site family) developments owned by Kingston Housing Authority.							
REVENUE							
						2025	
		2024	2024 Actual	2025	% Change	Dollars	
		Approved	Amounts	Approved	from 2024	Budgeted	
Account		Revenue	Received	Revenue	Actual to	per Unit per	
Number	Account Class	Budget		Budget	2025 Budget	Month	
3110	Shelter Rent -Tenants	\$240,000.00	\$265,434.00	\$265,000.00	-0.2%	\$460.07	
3111	Shelter Rent - Tenants -	\$0.00	\$0.00	\$0.00	0%	\$0.00	
	Fraud/Retroactive						
3115	Shelter Rent -Federal Section 8\MRVP	\$0.00	\$0.00	\$0.00	0%	\$0.00	
	One-time Leased up Rev.						
3190	Nondwelling Rentals	\$0.00	-	\$0.00	0%	\$0.00	
3400	Administrative Fee - MRVP	\$0.00	\$0.00	\$0.00	0%	\$0.00	
3610	Interest on Investments - Unrestricted	\$7,000.00	\$12,664.00	\$8,000.00	-36.8%	\$13.89	
3611	Interest on Investments - Restricted	\$0.00	\$0.00	\$0.00	0%	\$0.00	
3690	Other Revenue	\$500.00	\$2,449.00	\$500.00	-79.6%	\$0.8	
3691	Other Revenue - Retained	\$17,700.00	\$17,700.00	\$35,400.00	100%	\$61.46	
3692	Other Revenue - Operating Reserves	\$0.00	\$0.00	\$0.00	0%	\$0.00	
3693	Other Revenue - Energy Net Meter	\$17,700.00	\$17,700.00	\$0.00	-100%	\$0.00	
3801	Operating Subsidy - EOHLC (4001)	\$148,789.00	\$53,346.00	\$123,167.00	130.9%	\$213.83	
3802	Operating Subsidy - MRVP Landlords	\$0.00	\$0.00	\$0.00	0%	\$0.00	
3803	Restricted Grants Received	\$0.00	\$0.00	\$0.00	0%	\$0.00	
3920	Gain/Loss From Sale/Disp. of Prop.	\$0.00	\$0.00	\$0.00	0%	\$0.00	
3000	TOTAL REVENUE	\$431,689.00	\$369,293.00	\$432,067.00	17%	\$750.12	

Г

Annual Plan 2026 Annual Operating Budget

	Consolidated Budget (400-1) for a	ll state-aided 667 (Elderly), 200 (fam	nily), and 705 (scat	ttered site family) developments		
		owned by Ki	ingston Housing A	Authority.				
EXPENSES								
Account Number	Account Class	2024 Approved Expense Budget	2024 Actual Amounts Spent	2025 Approved Expense Budget	% Change from 2024 Actual to 2025 Budget.	2025 Dollars Budgeted per Unit per Month		
4110	Administrative Salaries	\$0.00	\$0.00	\$0.00	0%	\$0.00		
4120	Compensated Absences	\$0.00	\$1,823.00	\$0.00	-100%	\$0.00		
4130	Legal	\$3,000.00	\$0.00	\$3,000.00	100%	\$5.21		
4140	Members Compensation	\$0.00	\$0.00	\$0.00	0%	\$0.00		
4150	Travel & Related Expenses	\$1,032.00	\$0.00	\$430.00	100%	\$0.75		
4170	Accounting Services	\$14,700.00	\$13,262.00	\$15,000.00	13.1%	\$26.04		
4171	Audit Costs	\$4,500.00	\$0.00	\$2,250.00	100%	\$3.91		
4180	Penalties & Interest	\$0.00	\$0.00	\$0.00	0%	\$0.00		
4190	Administrative Other	\$135,073.00	\$89,163.00	\$78,773.00	-11.7%	\$136.76		
4191	Tenant Organization	\$0.00	\$0.00	\$0.00	0%	\$0.00		
4100	TOTAL ADMINISTRATION	\$158,305.00	\$104,248.00	\$99,453.00	-4.6%	\$172.66		
4310	Water	\$28,492.00	\$32,627.00	\$36,478.00	11.8%	\$63.33		
4320	Electricity	\$93,997.00	\$90,553.00	\$101,249.00	11.8%	\$175.78		
4330	Gas	\$4,387.00	\$3,300.00	\$4,332.00	31.3%	\$7.52		
4340	Fuel	\$0.00	\$0.00	\$0.00	0%	\$0.00		
4360	Net Meter Utility Debit/Energy Conservation	\$0.00	\$0.00	\$0.00	0%	\$0.00		
4390	Other	\$0.00	\$0.00	\$0.00	0%	\$0.00		
4391	Solar Operator Costs	\$0.00	\$0.00	\$0.00	0%	\$0.00		
4392	Net Meter Utility Credit (Negative Amount)	\$0.00	\$0.00	\$0.00	0%	\$0.00		
4300	TOTAL UTILITIES	\$126,876.00	\$126,480.00	\$142,059.00	12.3%	\$246.63		

Annual Plan 2026 Annual Operating Budget

Consolidated Budget (400-1) for all state-aided 667 (Elderly), 200 (family), and 705 (scattered site family) developments owned by Kingston Housing Authority. EXPENSES							
Account		Expense	Spent	Expense	Actual to	Unit per	
Number	Account Class	Budget		Budget	2025 Budget	Month	
4410	Maintenance Labor	\$46,026.00	\$44,395.00	\$51,730.00	16.5%	\$89.81	
4420	Materials & Supplies	\$18,312.00	\$14,186.00	\$22,951.00	61.8%	\$39.85	
4430	Contract Costs	\$35,533.00	\$40,685.00	\$42,495.00	4.4%	\$73.78	
4400	TOTAL MAINTENANCE	\$99,871.00	\$99,266.00	\$117,176.00	18%	\$203.43	
4510	Insurance	\$12,280.00	\$14,030.00	\$17,445.00	24.3%	\$30.29	
4520	Payment in Lieu of Taxes	\$0.00	\$0.00	\$0.00	0%	\$0.00	
4540	Employee Benefits	\$17,657.00	\$1,329.00	\$20,534.00	1445.1%	\$35.65	
4541	Employee Benefits - GASB 45	\$0.00	\$0.00	\$0.00	0%	\$0.00	
4542	Pension Expense - GASB 68	\$0.00	\$0.00	\$0.00	0%	\$0.00	
4570	Collection Loss	\$0.00	\$0.00	\$0.00	0%	\$0.00	
4571	Collection Loss - Fraud/Retroactive	\$0.00	\$0.00	\$0.00	0%	\$0.00	
4580	Interest Expense	\$0.00	\$0.00	\$0.00	0%	\$0.00	
4590	Other General Expense	\$0.00	\$0.00	\$0.00	0%	\$0.00	
4500	TOTAL GENERAL EXPENSES	\$29,937.00	\$15,359.00	\$37,979.00	147.3%	\$65.94	
4610	Extraordinary Maintenance	\$30,000.00	\$25,295.00	\$45,000.00	77.9%	\$78.13	
4611	Equipment Purchases - Non Capitalized	\$6,000.00	\$1,254.00	\$6,000.00	378.5%	\$10.42	
4612	Restricted Reserve Expenditures	\$0.00	\$0.00	\$0.00	0%	\$0.00	
4715	Housing Assistance Payments	\$0.00	\$0.00	\$0.00	0%	\$0.00	
4801	Depreciation Expense	\$0.00	\$144,823.00	\$0.00	-100%	\$0.00	
4600	TOTAL OTHER EXPENSES	\$36,000.00	\$171,372.00	\$51,000.00	-70.2%	\$88.54	
4000	TOTAL EXPENSES	\$450,989.00	\$516,725.00	\$447,667.00	-13.4%	\$777.20	

	Consolidated Budget (400-1) for all state-aided 667 (Elderly), 200 (family), and 705 (scattered site family) developments								
	owned by Kingston Housing Authority.								
SUMMARY									
Account Number	Account Class	2024 Approved Budget	2024 Actual Amounts	2025 Approved Budget	% Change from 2024 Actual to 2025 Budget	2025 Dollars Budgeted per Unit per Month			
3000	TOTAL REVENUE	\$431,689.00	\$369,293.00	\$432,067.00	17%	\$750.12			
4000	TOTAL EXPENSES	\$450,989.00	\$516,725.00	\$447,667.00	-13.4%	\$777.20			
2700	NET INCOME (DEFICIT)	\$-19,300.00	\$-147,432.00	\$-15,600.00	-89.4%	\$-27.08			
7520	Replacements of Equip Capitalized	\$0.00	\$0.00	\$0.00	0%	\$0.00			
7540	Betterments & Additions - Capitalized	\$40,000.00	\$0.00	\$40,000.00	100%	\$69.44			
7500	TOTAL NONOPERATING EXPENDITURES	\$40,000.00	\$0.00	\$40,000.00	100%	\$69.44			
7600	EXCESS REVENUE OVER EXPENSES	\$-59,300.00	\$-147,432.00	\$-55,600.00	-62.3%	\$-96.53			

Explanation of Budget Accounts

The following explains how each of the line items is to be prepared.

<u>3110:</u> Shelter Rent: The shelter rent projection should be based on the current rent roll plus anticipated changes expected from annual rent re-determinations or as a result of regulatory amendments.

<u>3111: Shelter Rent – Tenants - Fraud/Retroactive</u>: This account should be used for the reporting of total rent receipts from residents due to unreported income. These are often called fraud or retroactive balances. In cases where deficit LHAs discover, pursue cases, and have entered into a written fraud/retroactive repayment agreement with a present or former tenant who did not report income, the LHA will be allowed to retain two-thirds of the funds recovered. One third of the total dollar amount recovered should be included in the LHA's quarterly or year-end Operating Statement as Shelter Rent, account #3111, and two-thirds of this total dollar amount should be included in Other Revenue-Retained, account #3691.

<u>3115:</u> Shelter Rent - Section 8: This account applies only to those developments receiving support through the federal government's Housing and Urban Development (HUD) Section 8 New Construction and/or Substantial Rehab Programs.

<u>3190: Non-Dwelling Rental:</u> This account should be credited with the rents, other than tenants rents reported in line 3110 and 3115, including charges for utilities and equipment, billed to lessees of non-dwelling facilities as well as apartments rented for non-dwelling purposes, such as social service programs.

<u>3400: Administrative Fee- MRVP/AHVP</u>: This account should be credited with Administrative Fees to be received for the MRVP/AHVP Program. The MRVP/AHVP administrative fee is \$50.00 per unit per month, as of July 1, 2020.

<u>3610:</u> Interest on Investments – Unrestricted: This account should be credited with interest earned on unrestricted administrative fund investments.

<u>3611:</u> Interest on Investments – Restricted: This account should be credited with interest earned on restricted administrative fund investments. For example, an LHA may receive a grant whose use is restricted to a specific purpose, and the interest income earned on that grant may also be restricted to the same purpose.

<u>3690:</u> Other Operating Revenues: This account should be credited with income from the operation of the project that cannot be otherwise classified. Income credits to this account include, but are not limited to, penalties for delinquent payments, rental of equipment, charges for use of community space, charges to other projects or programs for the use of central office management and maintenance space, commissions and profits from vending machines, including washing machines, and certain charges to residents for additional services, materials, and/or repairs of damage caused by neglect or abuse in accordance with the Department's regulations on lease provisions.

<u>3691: Other Revenue – Retained</u>: This account should be credited with certain miscellaneous revenue to be <u>retained</u> by the LHA, and which is not used to reduce the amount of operating subsidy the LHA is due. The most common examples for this account is receipts for the rental of roof antennas to cell phone providers and net meter credits earned on electricity bills from Net Meter Power Purchase Agreements (PPA's). Generally, surplus LHAs may retain 100% of these savings and deficit LHAs may retain 25% of the savings, with

the 75% balance used to offset its need for operating subsidy. However, for the period 7/1/16 through 6/30/20, all deficit LHAs may keep 100% of the net meter credit savings, while they can keep 50% effective 7/1/2020.

<u>3692: Other Revenue - Operating Reserves:</u> This account should be credited with funds that LHAs plan to utilize from their operating reserve accounts in excess of the Allowable Non-Utility Expense Level (ANUEL). To be approvable, LHA must maintain the DHCD prescribed operating reserve minimum level after deducting the amount budgeted. The only exception to this is when the expenses are for health and safety issues.

<u>3693: Other Revenue – Net Meter:</u> This account should normally be credited with 75% of the total net meter credit savings realized by a deficit LHA, while surplus LHAs with net meter credit savings would enter \$0 here. Savings are calculated as the value of the net meter credits appearing on the LHA's electric bills (or, in some cases, paid in cash to the LHA by their utility company), minus the cost of the payments made to the solar power developer under their Power Purchase Agreement (PPA). Deficit LHAs normally may retain 25% of the savings. That amount should be included as Other Revenue – Retained on line #3691. However, please note that for the period 7/1/16 through 6/30/20 all LHAs may retain 100% of their total net meter credit savings, and should report those savings as Other Revenue – Retained on line #3691. LHAs can keep 50% of savings effective 7/1/2020.

<u>3801:</u> Operating Subsidy – DHCD (400-1): This account represents all state-funded operating subsidy to be received and or to be earned for the fiscal year. At the end of each fiscal year, this account will be adjusted in the operating statement to equal the actual subsidy earned by the LHA.

<u>3802: Operating Subsidy – MRVP/AHVP Landlords:</u>

The credit balance in this account represents the anticipated total receipts from DHCD during the fiscal year for housing assistance payments to landlords. At the end of each fiscal year this account will be adjusted to equal the actual subsidy earned.

<u>3920:</u> Gain/Loss from Sale or Disposition of Property (Capitalized or Non-Capitalized): The debit or credit balance of this account represents the following items: a) Cash proceeds from the sale of property that was either: 1) non-capitalized; or 2) capitalized and has been fully depreciated, and b) Realized gain or loss from the sale or disposition of capitalized properly that has not been fully depreciated.

<u>4110:</u> Administrative Salaries: This account should be charged with the gross salaries of LHA personnel engaged in administrative duties and in the supervision, planning, and direction of maintenance activities and operating services during the operations period. It should include the salaries of the executive director, assistant executive director, accountants, accounting clerks, clerks, secretaries, project managers, management aides, purchasing agents, engineers, draftsmen, maintenance superintendents, and all other employees assigned to administrative duties.

<u>4120: Compensated Absences:</u> The debit balance in this account represents the actual cost incurred during the fiscal year for vacation, paid holidays, vested sick leave and earned compensatory time. This account includes both the direct compensated absences cost and associated employer payroll expenses (employment taxes, pension cost, etc.).

<u>4130: Legal Expense:</u> This account should be charged with retainers and fees paid to attorneys for legal services relating to the operation of the projects.

<u>4140: Compensation to Authority Members:</u> A local authority may compensate its members for performance of their duties and such other services as they may render to the authority in connection with its Chapter 200 development(s). Compensation for any other program is not authorized. Because of this, LHAs must base such compensation only on the actual rent receipts for these developments plus a prorated share of other operating receipts of funds on a per unit basis. The precise amount that members may be compensated is defined by statute to a maximum of \$40 per member per day, and \$50 for the chairperson per day. The total of all compensation to all board members is not to exceed two percent (2%) of actual gross income of Chapter 200 developments in any given year, consistent with the approved budget amount. In no case shall the payment of compensation exceed \$12,500 annually for the chairperson, or \$10,000 for any member other than the chairperson. Please note the statute requires the member to perform housing authority business in order to receive compensation.

<u>4150:</u> Travel and Related Expense: Legitimate travel expenses incurred by board members and staff in the discharge of their duties for any **state-aided program** are reimbursable from this account, as consistent with Department policy.

<u>4170: Contractual Accounting Services:</u> Fees for accounting services that are provided routinely and are contracted for on an annual basis. Only accounting services performed on a contractual basis (fee accountant) should be included in this item. Full or part-time LHA accounting staff that provides routine accounting services should be included in Account 4110, Administrative Salaries.

<u>4171:</u> Audit Costs: This account includes the state program's prorated share of audit fees paid to an Independent Public Accountant (IPA). The procurement of an IPA is necessary to satisfy the Federal Government's audit requirements. Costs for these services should be shared with all state and federal programs of LHA. Audit costs are to be absorbed within the ANUEL. The new Agreed Upon procedures (AUP) audit costs for state-assisted public housing programs should also be included in this account.

<u>4180:</u> <u>Penalties and Interest:</u> Any expenses incurred from penalties, fees, and interest paid on delinquent accounts shall be included in this line item.

<u>4190: Administrative Other</u>: This account is provided for recording the cost of administrative items for which no specific amount is prescribed in this 4100 group of accounts. It includes, but is not limited to, the cost of such items as: reports and accounting forms; stationery and other office supplies; postage; telephone services; messenger service; rental of office space; advertising for bids; publications; membership dues; collection agency & court costs, training costs; management fees, and fiscal agent fees.

<u>4191: Tenant Organization: LTO Funding by the LHA</u>. Upon request the LHA shall fund all LTOs in a city or town at the annual rate of \$6.00 per state-aided public housing unit occupied or available for occupancy by residents represented by such LTO(s) or an annual total of \$500.00 prorated among all such LTO(s), whichever is more. For more information on the creation and funding of LTOs see 760 CMR 6.09.

Authorities which operate computer learning centers, which are funded by the state consolidated budget or by other sources (which are typically recorded in line #3691 as "Other Revenue Retained", should budget the cost of the centers on this line.

<u>4310: Water:</u> This account should be charged with the cost of water and sewer charges purchased for all purposes.

<u>4320: Electricity</u>: This account should be charged with the total cost of electricity purchased for all purposes. Many LHAs have entered into Net Meter Credit Power Purchase Agreements (PPA's). In these deals, an LHA executes a contract with a solar power developer who constructs and owns an off- site solar electricitygenerating site. In exchange for contracting to purchase a percentage of the solar power produced, the LHA receives a credit on its utility electric bill for each KWH purchased or in some cases receives a direct cash payment from their utility company. Please ensure that the amount charged to this account is the total cost of electricity BEFORE any reductions due to the receipt of net meter credits.

<u>4330: Gas:</u> This account should be charged with the cost of gas (natural, artificial, or liquefied) purchased for all purposes.

<u>4340:</u> Fuel: This account should be charged with the cost of coal, fuel oil, steam purchased, and any other fuels (except electricity and gas) used in connection with Local Housing Authority operation of plants for the heating of space or water supplied to tenants as a part of rent.

<u>4360: Net Meter Utility Debit/Energy Conservation:</u> This account is to be charged with costs incurred for energy conservation measures.

<u>4390:</u> Other Utilities: This account should be charged with the cost of utilities which are not provided for in accounts 4310 through 4360. In addition, for all quarterly or year-end operating statements 9/30/20 or later, and all budgets 6/30/21 or later, please use this line to record the total net meter credits earned as reported in Line 4392, MINUS the Solar Operator Costs reported in Line 4391, with the result expressed as a positive number. For example, if you reported -\$20,000 in Net Meter Utility Credits in Line 4392 and \$15,000 in Solar Operator Costs in Line 4391, you would subtract the \$15,000 reported on Line 4391 from the -\$20,000 reported on Line 4392, and post the remainder of \$5,000 on Line 4360, as a positive number. This number essentially represents the "net" savings the LHA earned from its net meter credit contract.

<u>4391: Solar Operator Costs:</u> Many LHAs have entered into Net Meter Credit Power Purchase Agreements (PPA's). In these deals, an LHA executes a contract with a solar power developer who constructs and owns an off-site solar electricity-generating site. The LHA makes regular (usually monthly) payments to the developer for its contracted share of the solar electricity produced by the site. Those payments should be entered in this account.

<u>4392: Net Meter Utility Credit (Negative Amount):</u> As noted in account #4391 above, many LHAs have executed Net Meter Credit Power Purchase Agreements (PPA's). In exchange for contracting to purchase a percentage of the solar power produced, the LHA receives a credit on its utility electric bill for each KWH purchased from the developer, which reduces the balance on its electric bill, or, in some cases, the credits are paid in cash to the LHA by the utility company. The total gross amount of the net meter credits that appear on the LHA's utility bills should be carried in this account and entered as a negative number. In cases where credits are paid in cash to the Host LHA, the net balance after paying out the amounts due the participating housing authorities, should also be carried in this account and entered as a negative number.

<u>4410:</u> Maintenance Labor: This account should be charged with the gross salaries and wages, or applicable portions thereof, for LHA personnel engaged in the routine maintenance of the project.

<u>4420:</u> <u>Materials & Supplies</u>: This account should be charged with the cost of materials, supplies, and expendable equipment used in connection with the routine maintenance of the project. This includes the operation and maintenance of automotive and other movable equipment, and the cost of materials, supplies, and expendable equipment used in connection with operating services such as janitorial services, elevator services, extermination of rodents and household pests, and rubbish and garbage collection.

<u>4430: Contract Costs:</u> This account should be charged with contract costs (i.e. the cost of services for labor, materials, and supplies furnished by a firm or by persons other than Local Authority employees) incurred in connection with the routine maintenance of the project, including the maintenance of automotive and other movable equipment. This account should also be charged with contract costs incurred in connection with such operating services as janitorial services, fire alarm and elevator service, extermination of rodents and household pests, rubbish and garbage collection, snow removal, landscape services, oil burner maintenance, etc.

<u>4510:</u> Insurance: Includes the total amount of premiums charged all forms of insurance. Fire and extended coverage, crime, and general liability are handled by DHCD on a statewide basis. All other necessary insurance policies include: Workers' Compensation, boiler, vehicle liability and owner, etc.

4520: Payments in Lieu of Taxes:

This account should be charged with all payments in lieu of taxes accruing to a municipality or other local taxing body.

<u>4540:</u> Employee Benefits: This account should be charged with local housing authority contributions to employee benefit plans such as pension, retirement, and health and welfare plans. It should also be charged with administrative expenses paid to the State or other public agencies in connection with a retirement plan, if such payment is required by State Law, and with Trustee's fees paid in connection with a private retirement plan, if such payment is required under the retirement plan contract.

Employee benefits are based upon a given percentage of the total payroll; therefore, the total amount approved in this account will be based on the approved budgeted salaries representing the state's fair share.

<u>4541: Employee Benefits - GASB 45: This line covers "</u>Other Post-Employment Benefits" (OPEB). Of the total benefits offered by employers to attract and retain qualified employees, some benefits, including salaries and active-employee healthcare are taken while the employees are in active service, whereas other benefits, including post-employment healthcare and other OPEB are taken after the employees' services have ended. Nevertheless, both types of benefits constitute compensation for employee services. In accordance with required accounting practices, this amount is not projected in the budget (and is therefore blank) but the estimated future costs of this item is carried in the operating statement.

<u>4542: Pension Expense – GASB 68:</u> The primary objective of GASB 68 Statement is to improve accounting and financial reporting for pension costs. It also improves information provided by state and local governmental employers about financial support for pensions that is provided by other entities. As with account 4541 above, in accordance with required accounting practices, this amount is not projected in the budget (and is therefore blank) but the estimated future costs of this item is carried in the operating statement.

<u>4570:</u> Collection Loss: The balance in this account represents the estimated expense to cover unexpected losses for tenant rents. Note: Do not include losses from fraud/retroactive balances here. Report them in Account 4571 – Collection Loss – Fraud/Retroactive.

<u>4571: Collection Loss – Fraud/Retroactive:</u> The balance in this account represents the estimated expense to cover unexpected losses for tenant rents due to unreported income, i.e. fraud/retroactive balances.

<u>4580:</u> Interest Expense: The debit balance in this account represents the interest expense paid and accrued on loans and notes payable. This debt can be from operating borrowings or capital borrowings.

<u>4590:</u> Other General Expense: This account represents the cost of all items of general expenses for which no specific account is prescribed in the general group of accounts.

<u>4610:</u> Extraordinary Maintenance – Non-Capitalized: This account should be debited with all *costs* (labor, materials and supplies, expendable equipment (such as many tools or routine repair parts), and contract work) of repairs, replacements (but not replacements of non-expendable equipment), and rehabilitation of such a substantial nature that the work is clearly not a part of the routine maintenance and operating program. The items charged to this account should not increase the useful life or value of the asset being repaired. These items are not capitalized and are not added as an increase to fixed assets at the time of completion. Nor are these items depreciated. An example of this would be scheduled repainting of apartments.

<u>4611: Equipment Purchases – Non-Capitalized:</u> This account should be debited with the costs of equipment that does not meet the LHA's criteria for capitalization. Because these items are being expended when paid, they should not be categorized as a fixed asset and therefore will not be depreciated. These items include stoves, refrigerators, small tools, most computers and software, etc.

The budget is a planning tool and as our portfolio ages it is essential that LHAs evaluate their properties annually and plan for extraordinary maintenance. To that end DHCD very strongly recommends that for all 400-1 operating budgets, depending on the age of the portfolio and condition, LHAs spend between \$100 and \$500 a year per unit in Extraordinary Maintenance, Equipment Purchases, Replacement of Equipment, and Betterments & Additions to ensure that the aging public housing stock is preserved.

<u>4715:</u> Housing Assistance Payments: This account should be debited with all housing assistance payments paid to landlords for the MRVP program on a monthly basis.

<u>4801: Depreciation Expense:</u> This account should be debited with annual fixed asset depreciation expenses as determined by the LHA's capitalization policy.

<u>7520: Replacement of Equipment – Capitalized:</u> This account should be debited with the acquisition cost (only the net cash amount) of non-expendable equipment purchased as a replacement of equipment of substantially the same kind. These items, such as vehicles, computers, or furniture, meet the LHA's criteria for capitalization and will also be added to fixed assets and therefore depreciated over the useful life.

<u>7540: Betterments & Additions – Capitalized:</u> This account should be debited with the acquisition cost (only the net cash amount) of non-expendable equipment and major non-routine repairs that are classified as a betterment or addition. These items meet the LHA's criteria for capitalization and will also be added to fixed

assets and therefore depreciated over the useful life of the asset. Examples are: major roof replacement, structural repairs such as siding, or major paving work.

In accordance with GAAP accounting, inventory purchases (Replacement of Equipment and Betterments & Additions) are distinguished between capitalized and non-capitalized items. Any inventory or equipment purchase greater than \$5,000 is required by DHCD to be capitalized, inventoried and depreciated. Any inventory or equipment purchase costing \$1,000 to \$4,999 should be inventoried by LHA staff for control purposes only but is not subject to capitalization or depreciation, it is, however, required to be expensed when the items are paid for. An LHA's inventory listing should include both capitalized and non-capitalized items of \$1,000 and more, as well as all refrigerators and stoves of any value. All items that appear on the inventory listing should be tagged with a unique identification number, and all refrigerators and stoves (regardless of value) should be tagged. LHAs may adopt a capitalization policy that capitalizes inventory purchases at a lesser amount than the \$5,000 requirement (i.e. \$1,000 - \$4,999); however, no capitalization policy can have an amount higher than \$5,000. Any inventory or equipment purchases costing \$0 to \$999 are to be expensed when paid for.

Narrative Responses to the Performance Management Review (PMR) Findings

The Performance Management Review conducted by the Department of Housing and Community Development (DHCD) for the 2024 LHA fiscal year resulted in the following ratings. Criteria which received a 'Corrective Action' rating show both a reason for the rating and a response by the LHA. The reason indicates Kingston Housing Authority's understanding of why they received the rating, while the responses describe their goals and the means by which they will meet or improve upon the performance-based assessment standards established by DHCD in the PMR. When the PMR rating is 'Operational Guidance', the LHA may have responded, but was not required to.

Category: Management

Criterion: Occupancy Rate - the percentage of units that are occupied on monthly report. Rating: No Findings

Criterion: Tenant Accounts Receivable (TAR) - the percentage of uncollected rent and related charges owed by tenants to the local housing authority (LHA), out of the total amount of rent and related costs charged to tenants. Rating: No Findings

Criterion: Certifications and Reporting Submissions - timely submission of statements and certifications Rating: Operational Guidance

Criterion: Completion of mandatory online board member training Rating:

Criterion: Annual Plan Submitted - Annual Plan (AP) submitted on time

Rating: No Findings

Criterion: Staff completed relevant certifications or trainings Rating: No Findings

Category: Financial

Criterion: Adjusted Net Income - a measure of overspending or underspending. Rating: No Findings

Criterion: Current Operating Reserve as a percentage of total maximum reserve level. Rating: No Findings

Category: Capital Planning

Criterion: Timely spending of capital funds awarded under the Formula Funding program Rating: Corrective Action

Reason: NA

Response: NA

Category: CHAMP

Criterion: Paper applications are available, received and entered into CHAMP Rating: No Findings

Criterion: Vacancies are recorded correctly and occupied using CHAMP Rating: No Findings

Category: Facility Management - Inspection Standards and Practices

Criterion: 100% of units inspected during FYE under review **Rating: No Findings**

Criterion: Unit inspection reports create, track, and report work orders for inspection repairs, and inspection WOs completed within 30 days or add to DM / CIP Rating: No Findings

Criterion: Unit inspection reports accurately reflect necessary repairs Rating: No Findings

Category: Facility Management - Vacancy Turnover Standards and Practices

Criterion: Work orders created for every vacancy and completed within 30 days (or waiver requested) Rating: No Findings

Criterion: Vacancy turnover work orders accurately reflect necessary repairs Rating: No Findings

Category: Facility Management - Preventive Maintenance Standards and Practices

Criterion: LHA Preventive Maintenance Plan accurately reflects all necessary work to maximize life of LHA components **Rating: No Findings**

Category: Facility Management - Work Order Types and Systems

Criterion: All emergency work orders are created, tracked, reported and completed within 48 hours Rating: No Findings

Criterion: All requested work orders are created, tracked, reported and completed within 14 days or added to DM/CIP Rating: Corrective Action

Reason: NA

Response: NA

Explanation of PMR Criteria Ratings

CRITERION	DESCRIPTION
Management	
Occupancy Rate	 The rating is calculated using the following formula: (Total Number of Occupied units on Monthly Report divided by (Total Number of Units Minus Units that Received a Waiver Minus Number of Units Vacant less than 30 days on Monthly Report) "No Findings": Occupancy Rate is at or above 98% Operational Guidance: Occupancy rate is at 95% up to 97.9% Corrective Action: Adjusted occupancy rate is less than 95%
Tenant Accounts Receivable (TAR)	 This criterion calculates the percentage of uncollected rent and related charges owed by starting with the amount reported by the LHA, as uncollected balances for the TAR (Account 1122 from the Balance Sheet) minus Normal Repayment Agreements* divided by Shelter (Tenant) Rent (account 3110 from the Operating Statement) "No Findings" : At or below 2% "Operational Guidance": More than 2% , but less than 5% "Corrective Action": 5% or more
Certifications and Reporting Submissions	 Housing authorities are required to submit 4 quarterly vacancy certifications by end of the month following quarter end; 4 quarterly operating statements and 4 Tenant Accounts Receivable (TAR) reports within 60 days of quarter end. "No Findings": At least 11 of the required 12 reports were submitted and at least 9 were submitted on time. "Operational Guidance": Less than 11 of the required 12 reports were submitted and/or less than 9 were submitted on time.
Board Member Training	 Percentage of board members that have completed the mandatory online board member training. "No Findings" : 80% or more completed training "Operational Guidance" : 60-79.9% completed training "Corrective Action" : <60 % completed training
Staff Certifications and Training	 Each LHA must have at least one staff member complete a relevant certification or training During the fiscal year. The number of required trainings varies by LHA size. No Findings: LHAs completed the required number of trainings Corrective Action: LHAs have not completed any trainings
Annual Plan (AP) Submitted	 Housing authorities are required to submit an annual plan every year. "No Findings" =Submitted on time "Operational Guidance" =Up to 45 days late "Corrective Action" =More than 45 days late

CRITERION	DESCRIPTION
СНАМР	
Paper applications	 Paper applications are available, received and entered into CHAMP No Findings: Paper applications are available; And paper applications are date and time stamped correctly; And 90% of new paper applications are entered into CHAMP within 15 calendar days of date/time stamp; And 2% or less of new paper applications are entered more than 30 days after date/time stamp Operational Guidance: Paper applications are available; And paper applications are date and time stamped and entered correctly; And 75% - 89% of new paper applications are entered into CHAMP within 15 calendar days; And 3% - 5% of new paper applications are entered more than 30 days after date/time stamp Corrective Action: Paper applications are not available; Or the LHA has failed to date and time stamp paper applications and/or failed to enter them correctly; Or Less than 75% of new paper applications are entered into CHAMP within 15 calendar days of date/time stamp; Or more than 5% of new paper applications are entered more than 30 days after date/time stamp; Or more than 5% of new paper applications are entered more than 30 days after date stamp; Or more than 5% of new paper applications are entered more than 30 days after date/time stamp; Or more than 5% of new paper applications are entered more than 30 days after date/time stamp; Or more than 5% of new paper applications are entered more than 30 days after
Vacancies occupied using CHAMP	 Vacancies are recorded correctly and occupied using CHAMP No Findings: All vacancies during the fiscal year are recorded in DHCD's Housing Applications Vacancy System within 30 days; And the housed Applicant ID and Pull List ID match between DHCD's Housing Applications Vacancy System and CHAMP for unit occupied during the fiscal year, excluding administrative transfers; And 25% or less of occupied units have data entry errors Operational Guidance: All vacancies during the fiscal year are recorded in DHCD's Housing Applications Vacancy System, all vacancies are not recorded within 30 days; Or the Housed Applicant ID and Pull List ID match between DHCD's Housing Applications Vacancy System and CHAMP for units occupied during the fiscal year, excluding administrative transfers; And greater than 25% of occupied units have data entry errors Corrective Action: All vacancies during the fiscal year are not recorded in DHCD's Housing Applications Vacancy System; Or the Housed Applicant ID and Pull List ID do not match (or data is missing) between DHCD's Housing Applications Vacancy System and CHAMP for units occupied during the fiscal year, excluding administrative transfers

CRITERION	DESCRIPTION
Financial	
Adjusted Net Income	The Adjusted Net Income criterion calculation starts with an LHA's Net Income and subtracts Depreciation, GASB 45 (Retirement Costs), GASB 68 (Retirement Costs), Extraordinary Maintenance (maintenance expense outside of routine/ordinary expenses), and Equipment Purchases – Non Capitalized. This Adjusted Net Income amount is then divided by the Total Expenses of the LHA. If this Adjusted Net Income amount is positive, it means underspending and if it is negative it means overspending. Underspending Rating: • "No Findings" : 0 to 9.9% • "Operational Guidance": 10 to 14.9% • "Corrective Action": 15% or higher Overspending Rating: • "No Findings" : 0 to -4.9% • "Operational Guidance": -5% to -9.9% • "Corrective Action": -10% or below
Operating Reserves	 Current Operating Reserve as a percentage of total maximum reserve level. Appropriate reserve level is buffer against any unforeseen events or expenditures. "No Findings" :35%+ of maximum operating reserve "Operational Guidance": 20% to 34.9% of maximum operating reserve "Corrective Action": <20% of maximum operating reserve
Capital Planning	
Capital Spending	 Under the Formula Funding Program (FF), authorities receive undesignated funds to spend on projects in their Capital Improvement Plan. They are rated on the percentage of available funds they have spent over a three-year period "No Findings" = at least 80% "Operational Guidance" = At least 50% "Corrective Action" = Less than 50%

CRITERION	DESCRIPTION
Health & Safety	
Health & safety violations	DHCD has observed conditions at the LHA's developments and reported health and safety violations. The LHA has certified the number of corrected violations in each category.
Facility Management – Inspection Standards and Practices 100% Unit Inspections	 All units inspected at LHA during FY under review No Findings: 100% of units inspected Corrective Action: Less than 100% of units inspected
LHA Inspections Reports/Work Orders	 Unit inspection reports create, track, and report work orders for inspection repairs, and inspection WOs completed within 30 days or add to DM/CIP No Findings: All inspection work orders/lease violations are created, tracked, and reported; And non-health and safety work orders for inspection repairs/lease violations are completed within 30 days or added to DM/CIP; And health and safety work orders for inspection repairs/lease violations are addressed within 48 hours Operational Guidance: All health and safety inspection work orders/lease violations are created, tracked, reported and completed within 48 hours; And LHA fail to create, track, or report no more than 1 or 2 (based on LHA size) non-EHS (exigent health and safety) deficiencies; Or LHA failed to complete any non-EHS work orders/lease violations appropriately Corrective Action: Any EHS work orders/lease violations not created, tracked, reported, or completed; Or 1 of the following: LHA failed to create, track or report (small LHA); b) More than 2 non-EHS deficiencies (Medium/Large)
Accuracy of LHA Inspections	 Unit inspection reports accurately reflect necessary repairs No Findings: c.667 unit has less than 2 EHS deficiencies and c.200/705 unit has less than 3 EHS deficiencies Operational Guidance: c.667 unit has 2 EHS deficiencies or c.200/705 has 3 EHS deficiencies Corrective Action: c.667 has equal to or greater than 3 EHS deficiencies or c.200/705 unit has equal to or greater than 4 EHS deficiencies
Facility Management – Vacancy Turnover Standards and Practices	

CRITERION	DESCRIPTION
Vacancy Turnover Work Orders	 Work orders created for every vacancy and completed within 30 days (or waiver requested) No Findings: Vacancy work orders are created, tracked and reported for every unit and reflect all work in unit; And Vacancy work orders are Maintenance Ready in <=30 days for c.667 units or <=45 days for c.200/705 units or have approved waiver Operational Guidance: Vacancy work orders are created, tracked and reported for every unit; And work orders do not reflect all work completed in unit; Or vacancy work orders are Maintenance Ready in 31-45 days for c.667 and 46-60 days for c.200/705 and no approved waiver Corrective Action: Vacancy work orders are not created, tracked and reported for every unit; Or vacancy work orders are Maintenance Ready in 31-45 days for c.667 and 46-60 days for c.200/705 and no approved waiver
Accuracy and Standard of Vacancy Turnovers	 Vacancy turnover work orders accurately reflect necessary repairs No Findings: c.667 unit less than 2 EHS deficiencies and c.200/705 less than 3 EHS deficiencies Operational Guidance: c.667 2 EHS deficiencies or c.200/705 3 EHS deficiencies Corrective Action: c.667 equal to or greater than 3 EHS deficiencies or c.200/705 equal to or greater than 4 EHS deficiencies
Facility Management – Preventative Maintenance Standards and Practices	
LHA Preventative Maintenance Schedule Accuracy and Implementation of Preventative Schedules	 LHA preventative maintenance schedule accurately reflects all necessary work to maximize the life of LHA components No Findings: c.667 unit less than 2 EHS deficiencies and c.200/705 less than 3 EHS deficiencies Operational Guidance: c.667 2 EHS deficiencies or c.200/705 3 EHS deficiencies Corrective Action: c.667 equal to or greater than 3 EHS deficiencies or c.200/705 equal to or greater than 4 EHS deficiencies
Work Order Types and Systems	
Emergency Work Orders	 All emergency work orders are created, tracked, reported and completed within 48 hours No Findings: All emergency work orders under review are created, tracked, reported and completed within 48 hours Operational Guidance: All emergency work orders completed within 48 hours; Less than 100% but greater than or equal to 80% of work orders under review are correctly created, tracked and reported administratively

CRITERION	DESCRIPTION
	 Corrective Action: Not all emergency work orders are completed within 48 hours; Or less than 80% of work orders under review are correctly created, tracked and reported administratively
Requested Work	All requested work orders are created, tracked, reported and completed
Orders	within 14 days or added to DM/CIP
	 No Findings: All requested work orders under review are created,
	tracked, and reported; All work is complete within 14 days or added to DM/CIP
	 Operational Guidance: All requested work orders completed within
	14 days or added to DM/CIP; And less than 100% of work orders under review are correctly created, tracked and reported
	Corrective Action: Not all requested work orders are completed within 14
	days or added to DM/CIP

Policies

The following policies are currently in force at the Kingston Housing Authority:

Policy	Last Ratified by Board Vote	Notes
*Rent Collection Policy	11/08/2004	-
*Personnel Policy	05/13/1991	-
*Capitalization Policy	11/08/2004	-
*Procurement Policy	11/14/2016	-
*Grievance Policy	02/09/2004	-
Records Conservation and Disposal Policy	09/16/2014	-
Pet Policy	03/01/2013	-
Community Room Use	09/02/2013	-
Anti-Discriminatory Harassment Policy	09/16/2014	-
Travel Policy	05/15/2013	-
Emergency Response Plan	08/18/2013	-
Language Access Plan	01/10/2023	
Reasonable Accommodations Policy	01/10/2023	
Fair Housing Marketing Plan	01/10/2023	

* Starred policies are required by DHCD. Policies without a "Latest Revision" date are not yet in force.

The list of policies has been provided by the LHA and has not been verified by DHCD.

<u>Waivers</u>

AP-2026-Kingston Housing Authorit-01167 has no current waivers from the regulations of the Department of Housing and Community Development (DHCD).

Attachments

The following items have been uploaded as attachments to this Annual Plan.

Due to the COVID-19 emergency, on-site Performance Management Review (PMR) assessments by the Facilities Management Specialists were cancelled for the December fiscal year end housing authorities. Therefore, the Facility Management categories have been omitted from the PMR document.

- No Public Comment
- Cover sheet for tenant satisfaction surveys
- Tenant Satisfaction Survey 667 Program
- Performance Management Review

15 Hillcrest Road, Kingston, MA 02364



Telephone (781) 585-8028

Public Hearing December 23, 2024

The public hearing was held through a remote session on Monday December 23, 2024. The hearing commenced at 10 a.m. and remained in session until 10:15 a.m. There were no attendees for comment.

Resident Surveys – Background

Since 2016 DHCD has been working with the Center for Survey Research (CSR) at the University of Massachusetts Boston to survey residents in the state public housing units it oversees. The surveys are confidential, mailed directly to residents, and returned to CSR by mail (or, starting in 2019, completed on-line). CSR surveys residents of elderly/disabled units (also known as Chapter 667) and family units (also known as Chapter 200 and Chapter 705).

During each round all units are mailed surveys, with one exception: in the case of the twelve housing authorities with more than 225 c.200 family units, a randomly selected group of 225 units was surveyed at each housing authority. This group was determined to be large enough to generate statistically useful results. In both rounds, responses from c.200 and c.705 residents are always combined.

Round One Surveys (2016 – 2018)

In Round One of the surveys, CSR surveyed residents of elderly/disabled units (c.667) in three groups in the Fall of 2016, 2017 and 2018. CSR surveyed residents of family units (c.705 and c.200) in the Spring of 2016. (Note: there are many more c.667 units, so they were broken down into three groups).

Round Two Surveys (2019 – 2022)

Round Two of the surveys began in 2019. CSR surveyed about one-third of the elderly/disabled units in Fall 2019, Fall 2021, and Fall 2022. CSR surveyed all family units in Fall 2020.

Round Three Surveys (2023 - 2027)

Round Three of the surveys began in 2023. CSR surveyed about one-third of the elderly/disabled units and one-third of family units in Fall 2023.

Kingston Housing Authority

Chapter 667 Housing Summary 2019 – 2022

DHCD is working with the Center for Survey Research at the University of Massachusetts Boston to survey residents in the housing units it oversees.

Fall 2019:

• Surveys were sent to 6955 housing units (Chapter 667). 3352 surveys were filled out and returned.

Fall 2021:

• Surveys were sent to 8350 housing units (Chapter 667). 3787 surveys were filled out and returned.

Fall 2022:

- Surveys were sent to 9118 housing units (Chapter 667). 3951 surveys were filled out and returned.
- In the **Kingston Housing Authority**, surveys were sent to a total of **48** Kingston housing units (Chapter 667); **25** surveys were completed.

This report provides some information about how the residents from the **Kingston Housing Authority** who answered the survey responded. It compares their answers to those from residents in the entire state and to those from small LHAs in Southeastern Massachusetts. These small LHAs in Southeastern Massachusetts include: Acushnet, Bourne, Brewster, Bridgewater, Carver, Chatham, Dartmouth, Dennis, Dighton, Duxbury, East Bridgewater, Easton, Falmouth, Foxborough, Halifax, Hanson, Harwich, Kingston, Mansfield, Marshfield, Mashpee, Mattapoisett, Middleborough, Nantucket, Norfolk, Norton, Orleans, Pembroke, Plainville, Provincetown, Sandwich, Seekonk, Somerset, Swansea, Taunton, Wareham, West Bridgewater, Westport, Whitman, Wrentham, and Yarmouth.

Communication

• **Communication with management:** Residents were asked about how they interacted with their Housing Authorities in this peer group in the last 12 months. The table below shows what percentage of residents said they did each of the following:

	Kingston Housing Authority	Small LHAs in Southeast MA *	Entire State
Felt they were usually or always treated with courtesy and respect when they contacted management	96%	85%	83%
Knew the Executive Director held a meeting with residents	17%	41%	42%

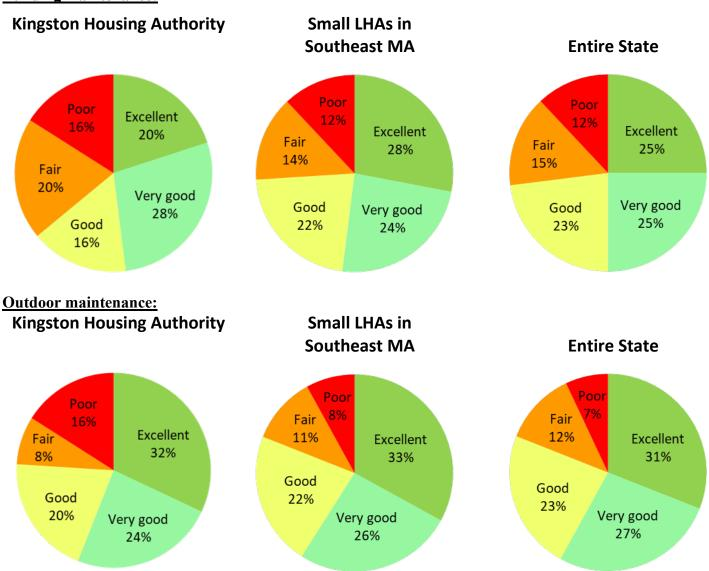
^{*} Small LHAs in Southeastern Massachusetts: Acushnet, Bourne, Brewster, Bridgewater, Carver, Chatham, Dartmouth, Dennis, Dighton, Duxbury, East Bridgewater, Easton, Falmouth, Foxborough, Halifax, Hanson, Harwich, Kingston, Mansfield, Marshfield, Mashpee, Mattapoisett, Middleborough, Nantucket, Norfolk, Norton, Orleans, Pembroke, Plainville, Provincetown, Sandwich, Seekonk, Somerset, Swansea, Taunton, Wareham, West Bridgewater, Westport, Whitman, Wrentham, and Yarmouth.

Maintenance and Repair

• **Communication with maintenance staff:** Residents were asked about their interactions with the Kingston Housing Authority maintenance staff in the last 12 months.

	Kingston Housing Authority	Small LHAs in Southeast MA	Entire State
Felt they were treated with courtesy and respect when they contacted maintenance	96%	91%	87%
Were contacted by the Housing Authority before entering their apartment	100%	92%	91%

• **Overall maintenance** Respondents were asked how they would they rate overall building maintenance (such as clean halls and stairways and having lights and elevators that work) and outdoor space maintenance (such as litter removal and clear walkways) in the last 12 months.



Building maintenance:

• Heating and Water Problems: About one-third of respondents had a problem with their heating and about three-quarters had a plumbing problem in the last 12 months.

	Kingston Housing Authority	Small LHAs in Southeast MA	Entire State
Had any heating problem	32%	41%	37%
Had any water problem	72%	58%	58%

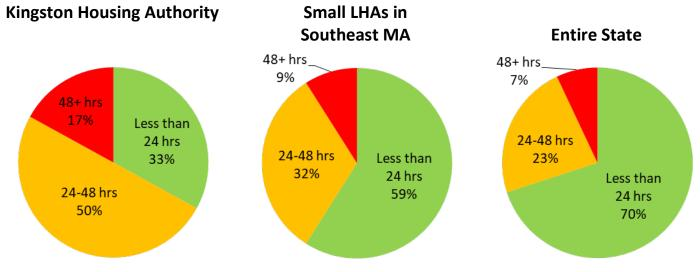
• Heating Problems

How many times did residents completely lose heat?

The chart below shows how many times respondents had completely lost heat in the last 12 months. The green part of the bars shows what percentage of residents did not have the problem at all. The yellow shows who had the problem one time. The orange shows those who had the problem 2-3 times. And the red shows those who had the problem 4 or more times in the last 12 months.



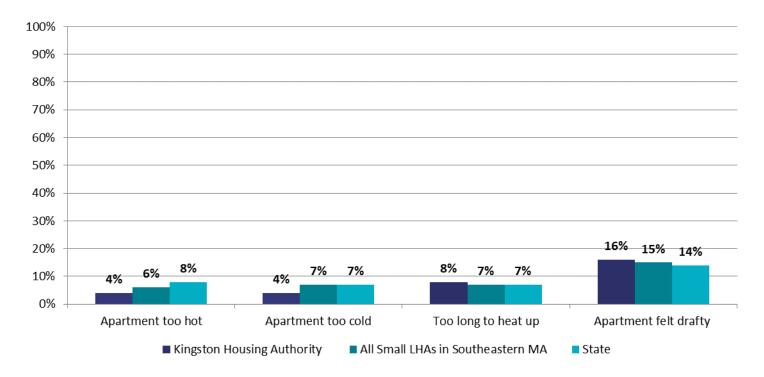
How long did it usually take for heat to come back on? For those respondents who reported completely losing heat, we asked how long it usually took for the heat to come back on – less than 24 hours, 24 - 48 hours, or more than 48 hours.



• Other Heating Problems

In the last 12 months did residents have other heating problems?

The chart below shows what percentage of residents experienced other heating problems in the last 12 months.



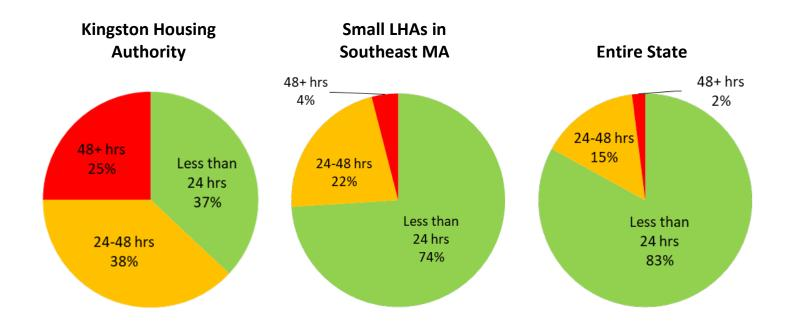
• Water or Plumbing Problems

How many times did residents have no hot water in their apartment?

The chart below shows how many times respondents did not have no hot water in their apartment in the last 12 months. The green part of the bars shows what percentage of residents did not have the problem at all. The yellow shows who had the problem one time. The orange shows those who had the problem 2-3 times. And the red shows those who had the problem 4 or more times in the last 12 months.



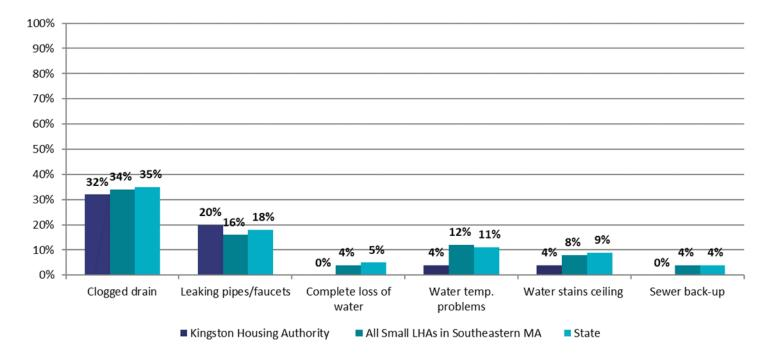
How long did it usually take for hot water to come back on? For those respondents who reported not having hot water in their apartment, we asked how long it usually took for hot water to come back on – less than 24 hours, 24 - 48 hours, or more than 48 hours.



• Other Water or Plumbing Problems

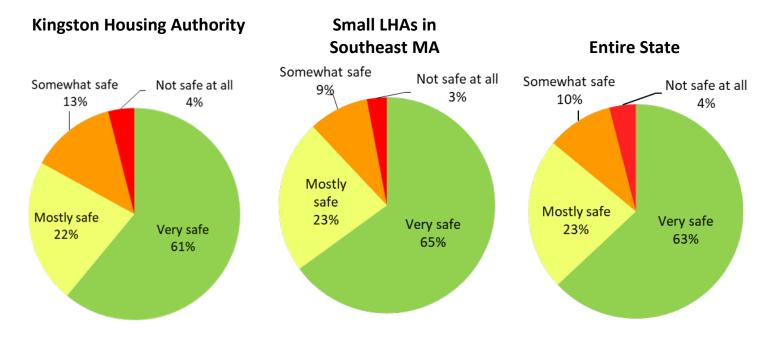
In the last 12 months did residents have other water or plumbing problems?

The chart below shows how many times respondents had other water or plumbing problems in the last 12 months.

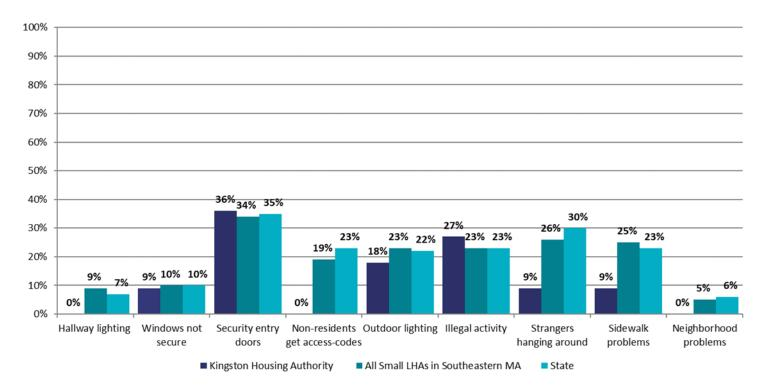


Safety

Respondents were asked how safe they felt in their development. The charts below show what percentage of residents said they felt "very safe", "mostly" safe, "somewhat safe", or "not safe at all" in their development in the last 12 months.

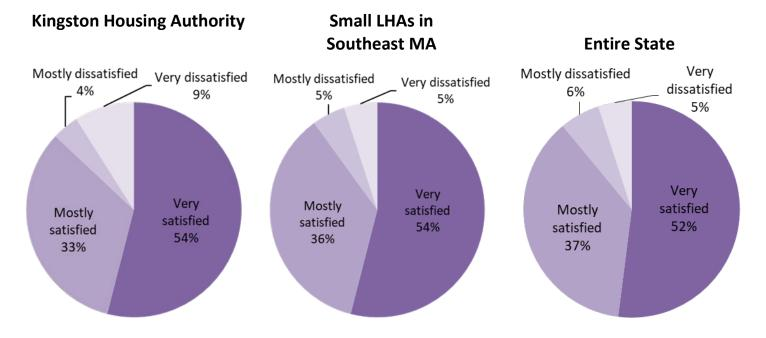


Reasons why respondents felt unsafe in their development: Respondents were asked why they felt unsafe in their development. This chart shows what specific concerns respondents mentioned.



Overall Satisfaction

Respondents were asked about their overall satisfaction living in their development. The chart below shows what percentage of people said they were "very satisfied", "mostly satisfied", "mostly dissatisfied", or "very dissatisfied".



KINGSTON HOUSING AUTHORITY

Performance Management Review (PMR) Report

Fiscal Year End 3/31/2024

*For a detailed report of the Performance Management Review (PMR), please contact the Local Housing Authority

Executive Office of Housing and Livable Communities (EOHLC) PMR Desk Audit Ratings Summary Official Published PMR Record

For a detailed report of the Performance Management Review (PMR), please contact the Local Housing Authority

	J			
Housing Authority	KINGSTON HOUSING AUTHORITY			
Fiscal Year Ending	Mar 2024			
Housing Management Spec	cialist		Kim Gomez	
Facilities Management Spe	cialist		Bob Arsenault	
Criteria		Score	Rating	
		Manag	jement	
	c.667	c.705	c.200	Cumulative
Occupancy Rate	No Findings	Not Applicable	Not Applicable	No Findings
	c.667	c.705	c.200	Cumulative
Tenant Accounts Receivable (TAR)	No Findings	Not Applicable	Not Applicable	No Findings
Board Member Training		Correctiv	ve Action	
Certifications and Reporting Submissions		Operationa	al Guidance	
Annual Plan	Annual Plan No Findings			
	Financial			
Adjusted Net Income	No Findings			
Operating Reserves	No Findings			

EXECUTIVE OFFICE OF HOUSING AND LIVABLE COMMUNITIES (EOHLC) Staff Certification & Training Rating		
LHA Name	KINGSTON HOUSING AUTHORITY	
FYE	Mar 2024	
HMS Name	Kim Gomez	
FMS Name	Bob Arsenault	
Criteria	Rating	
Staff Certification and Training	No Findings	

EXECUTIVE OFFICE OF HOUSING AND LIVABLE COMMUNITIES (EOHLC)		
CFA Submission		
LHA Name	KINGSTON HOUSING AUTHORITY	
FYE	Mar 2024	
HMS Name	Kim Gomez	
FMS Name	Bob Arsenault	

CFA Submission (Planning Year)

Rating: Not Applicable

EXECUTIVE OFFICE OF HOUSING AND LIVABLE COMMUNITIES (EOHLC) PMR Desk Audit Recommendations Report LHA Name KINGSTON HOUSING AUTHORITY

FYE	Mar 2024
HMS Name	Kim Gomez
FMS Name	Bob Arsenault

Occupancy

Rating All: No Findings Rating 667: No Findings Rating 705: Not Applicable Rating 200: Not Applicable

1. No Recommendations

Tenant Accounts Receivable (TAR)

Rating All: No Findings Rating 667: No Findings Rating 705: Not Applicable Rating 200: Not Applicable

1. No Recommendations

Board Member Training

Rating: Corrective Action

1. Ensure you update the board attendance application with the most recent board members, and their term dates.

- 2. Ensure each board member has a unique email for the board member training.
- 3. Provide computer guidance as needed to help board members complete the training.
- 4. If needed, please see PHN 2017-05

Certifications and Reporting Submissions

Rating: Operational Guidance

- 1. Submit all four quarters of Tenants Accounts Receivables (TAR) application within 60 days of quarter end.
- 2. Set a recurring appointment in your email calendar for help remembering reporting dates and deadlines.
- 3. 12.31.23 TAR was not submitted.

Annual Plan Submission

Rating: No Findings

1. No Recommendations

Adjusted Net Income/Revenue

Rating: No Findings

Revenue

1. No Recommendations

Expense

Salaries

1. No Recommendations

Legal

1. No Recommendations

Utilities

1. No Recommendations

Maintenance

1. No Recommendations

Other

1. No Recommendations

Operating Reserve

Rating: No Findings

1. No Recommendations

CHAMP Close	Out Report
LHA Name	KINGSTON HOUSING AUTHORITY
FYE	Mar 2024
HMS Name	Kim Gomez
FMS Name	Bob Arsenault
IAMP Criteria 1a	
ating: No Findings	
commendations: 1. No Recommendations	
HAMP Criteria 1b	
ating: No Findings	
ecommendations: 1. No Recommendations	
HAMP Criteria 1c	
ating: No Findings	
ecommendations: 1. No Recommendations	
HAMP Criteria 2a	
ating: No Findings	
ecommendations: 1. No Recommendations	
HAMP Criteria 2b	
ating: No Findings	
ecommendations: 1. No Recommendations	

Rating: No Findings

CHAMP Criteria 3b (Planning Year)

Rating: Not Applicable

Recommendations: 1. No Recommendations

CHAMP Criteria 3c (Planning Year)

Rating: Not Applicable

EXECUTIVE OFFICE OF HOUSING AND LIVABLE COMMUNITIES (EOHLC) PMR Physical Condition Report

For any questions on your FMS PMR Ratings, please contact your FMS.

LHA Name	KINGSTON HOUSING AUTHORITY
FYE	Mar 2024
HMS Name	Kim Gomez
FMS Name	Bob Arsenault

Criteria 1: 100% of units inspected during FYE under review

Rating: No Findings

Recommendations: 1. No Recommendations

Criteria 2: Unit inspection Reports create, track, and report Work Orders for inspection repairs, and Work Orders are completed within 30 days or added to DM/CIP

Rating: No Findings

Recommendations: 1. No Recommendations

Criteria 3: Unit Inspection Reports accurately reflect necessary repairs

Rating: No Findings

Recommendations: 1. No Recommendations

Criteria 4: Work Orders created for every vacancy and completed within 30 days (or waiver requested)

Rating: No Findings

Recommendations: 1. No Recommendations

Criteria 5: Vacancy Turnover Work Orders accurately reflect necessary repairs

Rating: No Findings

Recommendations: 1. No Recommendations

Criteria 6: LHA Preventive Maintenance Plan accurately reflects all necessary work to maximize life of LHA components

Rating: No Findings

Criteria 7: All emergency work orders are created, tracked, reported and completed within 48 hours

Rating: No Findings

Recommendations: 1. No Recommendations

Criteria 8: All requested work orders are created, tracked, reported and completed within 14 days or added to DM/CIP

Rating: Corrective Action

Recommendations: 1. Train staff on work order types and how to input them into your work order system/If you use web-based software, reach out to your vendor for training/training materials/changes to the software See Handout K + Software Handouts (M, N, or O) If Applicable

- 2. Contact your FMS for Technical Assistance
- 3. Many emergencies miscategorized as requested.

4. Train staff on work order types and how to input them into your work order system/If you use web-based software, reach out to your vendor for training/training materials/changes to the software See Handout K + Software Handouts (M, N, or O) If Applicable

- 5. Contact your FMS for Technical Assistance
- 6. Many emergencies miscategorized as requested.

Health & Safety Deficiencies

Inspection reports were provided to the LHA at the time of the EOHLC site visit. There were no Health and Safety deficiencies identified during the PMR Inspection.